

Global Electric Fairway Mower Market Growth 2024-2030

https://marketpublishers.com/r/G07331F2E558EN.html

Date: June 2024

Pages: 109

Price: US\$ 3,660.00 (Single User License)

ID: G07331F2E558EN

Abstracts

The report requires updating with new data and is sent in 48 hours after order is placed.

According to our LPI (LP Information) latest study, the global Electric Fairway Mower market size was valued at US\$ million in 2023. With growing demand in downstream market, the Electric Fairway Mower is forecast to a readjusted size of US\$ million by 2030 with a CAGR of % during review period.

The research report highlights the growth potential of the global Electric Fairway Mower market. Electric Fairway Mower are expected to show stable growth in the future market. However, product differentiation, reducing costs, and supply chain optimization remain crucial for the widespread adoption of Electric Fairway Mower. Market players need to invest in research and development, forge strategic partnerships, and align their offerings with evolving consumer preferences to capitalize on the immense opportunities presented by the Electric Fairway Mower market.

Key Features:

The report on Electric Fairway Mower market reflects various aspects and provide valuable insights into the industry.

Market Size and Growth: The research report provide an overview of the current size and growth of the Electric Fairway Mower market. It may include historical data, market segmentation by Type (e.g., Less than 2m, 2m-3m), and regional breakdowns.

Market Drivers and Challenges: The report can identify and analyse the factors driving the growth of the Electric Fairway Mower market, such as government regulations,



environmental concerns, technological advancements, and changing consumer preferences. It can also highlight the challenges faced by the industry, including infrastructure limitations, range anxiety, and high upfront costs.

Competitive Landscape: The research report provides analysis of the competitive landscape within the Electric Fairway Mower market. It includes profiles of key players, their market share, strategies, and product offerings. The report can also highlight emerging players and their potential impact on the market.

Technological Developments: The research report can delve into the latest technological developments in the Electric Fairway Mower industry. This include advancements in Electric Fairway Mower technology, Electric Fairway Mower new entrants, Electric Fairway Mower new investment, and other innovations that are shaping the future of Electric Fairway Mower.

Downstream Procumbent Preference: The report can shed light on customer procumbent behaviour and adoption trends in the Electric Fairway Mower market. It includes factors influencing customer 'purchasing decisions, preferences for Electric Fairway Mower product.

Government Policies and Incentives: The research report analyse the impact of government policies and incentives on the Electric Fairway Mower market. This may include an assessment of regulatory frameworks, subsidies, tax incentives, and other measures aimed at promoting Electric Fairway Mower market. The report also evaluates the effectiveness of these policies in driving market growth.

Environmental Impact and Sustainability: The research report assess the environmental impact and sustainability aspects of the Electric Fairway Mower market.

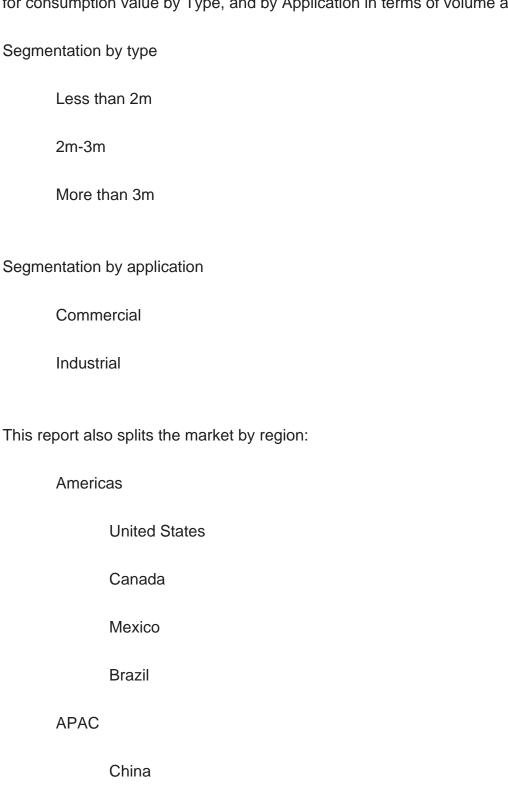
Market Forecasts and Future Outlook: Based on the analysis conducted, the research report provide market forecasts and outlook for the Electric Fairway Mower industry. This includes projections of market size, growth rates, regional trends, and predictions on technological advancements and policy developments.

Recommendations and Opportunities: The report conclude with recommendations for industry stakeholders, policymakers, and investors. It highlights potential opportunities for market players to capitalize on emerging trends, overcome challenges, and contribute to the growth and development of the Electric Fairway Mower market.



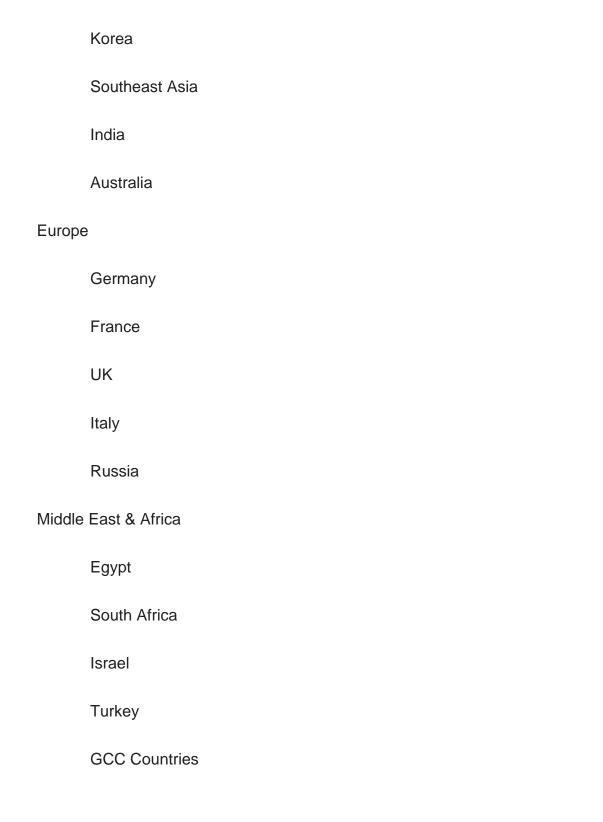
Market Segmentation:

Electric Fairway Mower market is split by Type and by Application. For the period 2019-2030, the growth among segments provides accurate calculations and forecasts for consumption value by Type, and by Application in terms of volume and value.



Japan

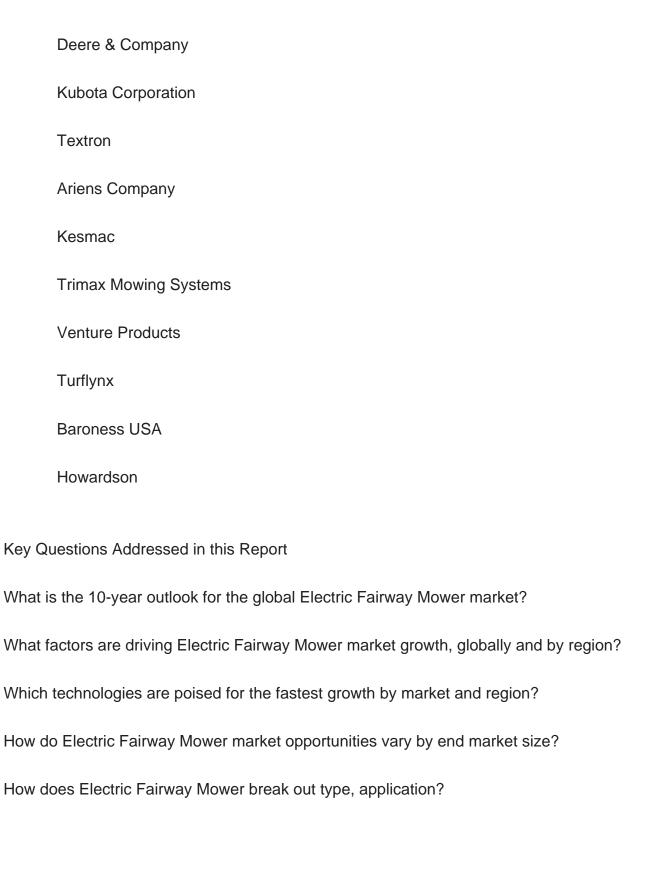




The below companies that are profiled have been selected based on inputs gathered from primary experts and analyzing the company's coverage, product portfolio, its market penetration.

The Toro Company







Contents

1 SCOPE OF THE REPORT

- 1.1 Market Introduction
- 1.2 Years Considered
- 1.3 Research Objectives
- 1.4 Market Research Methodology
- 1.5 Research Process and Data Source
- 1.6 Economic Indicators
- 1.7 Currency Considered
- 1.8 Market Estimation Caveats

2 EXECUTIVE SUMMARY

- 2.1 World Market Overview
 - 2.1.1 Global Electric Fairway Mower Annual Sales 2019-2030
- 2.1.2 World Current & Future Analysis for Electric Fairway Mower by Geographic Region, 2019, 2023 & 2030
- 2.1.3 World Current & Future Analysis for Electric Fairway Mower by Country/Region, 2019, 2023 & 2030
- 2.2 Electric Fairway Mower Segment by Type
 - 2.2.1 Less than 2m
 - 2.2.2 2m-3m
 - 2.2.3 More than 3m
- 2.3 Electric Fairway Mower Sales by Type
 - 2.3.1 Global Electric Fairway Mower Sales Market Share by Type (2019-2024)
 - 2.3.2 Global Electric Fairway Mower Revenue and Market Share by Type (2019-2024)
 - 2.3.3 Global Electric Fairway Mower Sale Price by Type (2019-2024)
- 2.4 Electric Fairway Mower Segment by Application
 - 2.4.1 Commercial
 - 2.4.2 Industrial
- 2.5 Electric Fairway Mower Sales by Application
 - 2.5.1 Global Electric Fairway Mower Sale Market Share by Application (2019-2024)
- 2.5.2 Global Electric Fairway Mower Revenue and Market Share by Application (2019-2024)
 - 2.5.3 Global Electric Fairway Mower Sale Price by Application (2019-2024)

3 GLOBAL ELECTRIC FAIRWAY MOWER BY COMPANY



- 3.1 Global Electric Fairway Mower Breakdown Data by Company
 - 3.1.1 Global Electric Fairway Mower Annual Sales by Company (2019-2024)
 - 3.1.2 Global Electric Fairway Mower Sales Market Share by Company (2019-2024)
- 3.2 Global Electric Fairway Mower Annual Revenue by Company (2019-2024)
 - 3.2.1 Global Electric Fairway Mower Revenue by Company (2019-2024)
 - 3.2.2 Global Electric Fairway Mower Revenue Market Share by Company (2019-2024)
- 3.3 Global Electric Fairway Mower Sale Price by Company
- 3.4 Key Manufacturers Electric Fairway Mower Producing Area Distribution, Sales Area, Product Type
 - 3.4.1 Key Manufacturers Electric Fairway Mower Product Location Distribution
 - 3.4.2 Players Electric Fairway Mower Products Offered
- 3.5 Market Concentration Rate Analysis
 - 3.5.1 Competition Landscape Analysis
 - 3.5.2 Concentration Ratio (CR3, CR5 and CR10) & (2019-2024)
- 3.6 New Products and Potential Entrants
- 3.7 Mergers & Acquisitions, Expansion

4 WORLD HISTORIC REVIEW FOR ELECTRIC FAIRWAY MOWER BY GEOGRAPHIC REGION

- 4.1 World Historic Electric Fairway Mower Market Size by Geographic Region (2019-2024)
 - 4.1.1 Global Electric Fairway Mower Annual Sales by Geographic Region (2019-2024)
- 4.1.2 Global Electric Fairway Mower Annual Revenue by Geographic Region (2019-2024)
- 4.2 World Historic Electric Fairway Mower Market Size by Country/Region (2019-2024)
- 4.2.1 Global Electric Fairway Mower Annual Sales by Country/Region (2019-2024)
- 4.2.2 Global Electric Fairway Mower Annual Revenue by Country/Region (2019-2024)
- 4.3 Americas Electric Fairway Mower Sales Growth
- 4.4 APAC Electric Fairway Mower Sales Growth
- 4.5 Europe Electric Fairway Mower Sales Growth
- 4.6 Middle East & Africa Electric Fairway Mower Sales Growth

5 AMERICAS

- 5.1 Americas Electric Fairway Mower Sales by Country
- 5.1.1 Americas Electric Fairway Mower Sales by Country (2019-2024)
- 5.1.2 Americas Electric Fairway Mower Revenue by Country (2019-2024)



- 5.2 Americas Electric Fairway Mower Sales by Type
- 5.3 Americas Electric Fairway Mower Sales by Application
- 5.4 United States
- 5.5 Canada
- 5.6 Mexico
- 5.7 Brazil

6 APAC

- 6.1 APAC Electric Fairway Mower Sales by Region
- 6.1.1 APAC Electric Fairway Mower Sales by Region (2019-2024)
- 6.1.2 APAC Electric Fairway Mower Revenue by Region (2019-2024)
- 6.2 APAC Electric Fairway Mower Sales by Type
- 6.3 APAC Electric Fairway Mower Sales by Application
- 6.4 China
- 6.5 Japan
- 6.6 South Korea
- 6.7 Southeast Asia
- 6.8 India
- 6.9 Australia
- 6.10 China Taiwan

7 EUROPE

- 7.1 Europe Electric Fairway Mower by Country
 - 7.1.1 Europe Electric Fairway Mower Sales by Country (2019-2024)
 - 7.1.2 Europe Electric Fairway Mower Revenue by Country (2019-2024)
- 7.2 Europe Electric Fairway Mower Sales by Type
- 7.3 Europe Electric Fairway Mower Sales by Application
- 7.4 Germany
- 7.5 France
- 7.6 UK
- 7.7 Italy
- 7.8 Russia

8 MIDDLE EAST & AFRICA

- 8.1 Middle East & Africa Electric Fairway Mower by Country
 - 8.1.1 Middle East & Africa Electric Fairway Mower Sales by Country (2019-2024)



- 8.1.2 Middle East & Africa Electric Fairway Mower Revenue by Country (2019-2024)
- 8.2 Middle East & Africa Electric Fairway Mower Sales by Type
- 8.3 Middle East & Africa Electric Fairway Mower Sales by Application
- 8.4 Egypt
- 8.5 South Africa
- 8.6 Israel
- 8.7 Turkey
- 8.8 GCC Countries

9 MARKET DRIVERS, CHALLENGES AND TRENDS

- 9.1 Market Drivers & Growth Opportunities
- 9.2 Market Challenges & Risks
- 9.3 Industry Trends

10 MANUFACTURING COST STRUCTURE ANALYSIS

- 10.1 Raw Material and Suppliers
- 10.2 Manufacturing Cost Structure Analysis of Electric Fairway Mower
- 10.3 Manufacturing Process Analysis of Electric Fairway Mower
- 10.4 Industry Chain Structure of Electric Fairway Mower

11 MARKETING, DISTRIBUTORS AND CUSTOMER

- 11.1 Sales Channel
 - 11.1.1 Direct Channels
 - 11.1.2 Indirect Channels
- 11.2 Electric Fairway Mower Distributors
- 11.3 Electric Fairway Mower Customer

12 WORLD FORECAST REVIEW FOR ELECTRIC FAIRWAY MOWER BY GEOGRAPHIC REGION

- 12.1 Global Electric Fairway Mower Market Size Forecast by Region
 - 12.1.1 Global Electric Fairway Mower Forecast by Region (2025-2030)
- 12.1.2 Global Electric Fairway Mower Annual Revenue Forecast by Region (2025-2030)
- 12.2 Americas Forecast by Country
- 12.3 APAC Forecast by Region



- 12.4 Europe Forecast by Country
- 12.5 Middle East & Africa Forecast by Country
- 12.6 Global Electric Fairway Mower Forecast by Type
- 12.7 Global Electric Fairway Mower Forecast by Application

13 KEY PLAYERS ANALYSIS

- 13.1 The Toro Company
 - 13.1.1 The Toro Company Company Information
- 13.1.2 The Toro Company Electric Fairway Mower Product Portfolios and

Specifications

- 13.1.3 The Toro Company Electric Fairway Mower Sales, Revenue, Price and Gross Margin (2019-2024)
 - 13.1.4 The Toro Company Main Business Overview
 - 13.1.5 The Toro Company Latest Developments
- 13.2 Deere & Company
 - 13.2.1 Deere & Company Company Information
 - 13.2.2 Deere & Company Electric Fairway Mower Product Portfolios and

Specifications

- 13.2.3 Deere & Company Electric Fairway Mower Sales, Revenue, Price and Gross Margin (2019-2024)
 - 13.2.4 Deere & Company Main Business Overview
 - 13.2.5 Deere & Company Latest Developments
- 13.3 Kubota Corporation
 - 13.3.1 Kubota Corporation Company Information
- 13.3.2 Kubota Corporation Electric Fairway Mower Product Portfolios and

Specifications

- 13.3.3 Kubota Corporation Electric Fairway Mower Sales, Revenue, Price and Gross Margin (2019-2024)
 - 13.3.4 Kubota Corporation Main Business Overview
 - 13.3.5 Kubota Corporation Latest Developments
- 13.4 Textron
 - 13.4.1 Textron Company Information
 - 13.4.2 Textron Electric Fairway Mower Product Portfolios and Specifications
- 13.4.3 Textron Electric Fairway Mower Sales, Revenue, Price and Gross Margin (2019-2024)
 - 13.4.4 Textron Main Business Overview
 - 13.4.5 Textron Latest Developments
- 13.5 Ariens Company



- 13.5.1 Ariens Company Company Information
- 13.5.2 Ariens Company Electric Fairway Mower Product Portfolios and Specifications
- 13.5.3 Ariens Company Electric Fairway Mower Sales, Revenue, Price and Gross Margin (2019-2024)
 - 13.5.4 Ariens Company Main Business Overview
 - 13.5.5 Ariens Company Latest Developments
- 13.6 Kesmac
 - 13.6.1 Kesmac Company Information
 - 13.6.2 Kesmac Electric Fairway Mower Product Portfolios and Specifications
- 13.6.3 Kesmac Electric Fairway Mower Sales, Revenue, Price and Gross Margin (2019-2024)
 - 13.6.4 Kesmac Main Business Overview
 - 13.6.5 Kesmac Latest Developments
- 13.7 Trimax Mowing Systems
 - 13.7.1 Trimax Mowing Systems Company Information
- 13.7.2 Trimax Mowing Systems Electric Fairway Mower Product Portfolios and Specifications
- 13.7.3 Trimax Mowing Systems Electric Fairway Mower Sales, Revenue, Price and Gross Margin (2019-2024)
 - 13.7.4 Trimax Mowing Systems Main Business Overview
 - 13.7.5 Trimax Mowing Systems Latest Developments
- 13.8 Venture Products
 - 13.8.1 Venture Products Company Information
 - 13.8.2 Venture Products Electric Fairway Mower Product Portfolios and Specifications
- 13.8.3 Venture Products Electric Fairway Mower Sales, Revenue, Price and Gross Margin (2019-2024)
 - 13.8.4 Venture Products Main Business Overview
 - 13.8.5 Venture Products Latest Developments
- 13.9 Turflynx
 - 13.9.1 Turflynx Company Information
 - 13.9.2 Turflynx Electric Fairway Mower Product Portfolios and Specifications
- 13.9.3 Turflynx Electric Fairway Mower Sales, Revenue, Price and Gross Margin (2019-2024)
 - 13.9.4 Turflynx Main Business Overview
 - 13.9.5 Turflynx Latest Developments
- 13.10 Baroness USA
 - 13.10.1 Baroness USA Company Information
- 13.10.2 Baroness USA Electric Fairway Mower Product Portfolios and Specifications
- 13.10.3 Baroness USA Electric Fairway Mower Sales, Revenue, Price and Gross



Margin (2019-2024)

- 13.10.4 Baroness USA Main Business Overview
- 13.10.5 Baroness USA Latest Developments
- 13.11 Howardson
 - 13.11.1 Howardson Company Information
 - 13.11.2 Howardson Electric Fairway Mower Product Portfolios and Specifications
- 13.11.3 Howardson Electric Fairway Mower Sales, Revenue, Price and Gross Margin (2019-2024)
 - 13.11.4 Howardson Main Business Overview
 - 13.11.5 Howardson Latest Developments

14 RESEARCH FINDINGS AND CONCLUSION



List Of Tables

LIST OF TABLES

- Table 1. Electric Fairway Mower Annual Sales CAGR by Geographic Region (2019,
- 2023 & 2030) & (\$ millions)
- Table 2. Electric Fairway Mower Annual Sales CAGR by Country/Region (2019, 2023 &
- 2030) & (\$ millions)
- Table 3. Major Players of Less than 2m
- Table 4. Major Players of 2m-3m
- Table 5. Major Players of More than 3m
- Table 6. Global Electric Fairway Mower Sales by Type (2019-2024) & (K Units)
- Table 7. Global Electric Fairway Mower Sales Market Share by Type (2019-2024)
- Table 8. Global Electric Fairway Mower Revenue by Type (2019-2024) & (\$ million)
- Table 9. Global Electric Fairway Mower Revenue Market Share by Type (2019-2024)
- Table 10. Global Electric Fairway Mower Sale Price by Type (2019-2024) & (USD/Unit)
- Table 11. Global Electric Fairway Mower Sales by Application (2019-2024) & (K Units)
- Table 12. Global Electric Fairway Mower Sales Market Share by Application (2019-2024)
- Table 13. Global Electric Fairway Mower Revenue by Application (2019-2024)
- Table 14. Global Electric Fairway Mower Revenue Market Share by Application (2019-2024)
- Table 15. Global Electric Fairway Mower Sale Price by Application (2019-2024) & (USD/Unit)
- Table 16. Global Electric Fairway Mower Sales by Company (2019-2024) & (K Units)
- Table 17. Global Electric Fairway Mower Sales Market Share by Company (2019-2024)
- Table 18. Global Electric Fairway Mower Revenue by Company (2019-2024) (\$ Millions)
- Table 19. Global Electric Fairway Mower Revenue Market Share by Company (2019-2024)
- Table 20. Global Electric Fairway Mower Sale Price by Company (2019-2024) & (USD/Unit)
- Table 21. Key Manufacturers Electric Fairway Mower Producing Area Distribution and Sales Area
- Table 22. Players Electric Fairway Mower Products Offered
- Table 23. Electric Fairway Mower Concentration Ratio (CR3, CR5 and CR10) & (2019-2024)
- Table 24. New Products and Potential Entrants
- Table 25. Mergers & Acquisitions, Expansion
- Table 26. Global Electric Fairway Mower Sales by Geographic Region (2019-2024) & (K



Units)

- Table 27. Global Electric Fairway Mower Sales Market Share Geographic Region (2019-2024)
- Table 28. Global Electric Fairway Mower Revenue by Geographic Region (2019-2024) & (\$ millions)
- Table 29. Global Electric Fairway Mower Revenue Market Share by Geographic Region (2019-2024)
- Table 30. Global Electric Fairway Mower Sales by Country/Region (2019-2024) & (K Units)
- Table 31. Global Electric Fairway Mower Sales Market Share by Country/Region (2019-2024)
- Table 32. Global Electric Fairway Mower Revenue by Country/Region (2019-2024) & (\$ millions)
- Table 33. Global Electric Fairway Mower Revenue Market Share by Country/Region (2019-2024)
- Table 34. Americas Electric Fairway Mower Sales by Country (2019-2024) & (K Units)
- Table 35. Americas Electric Fairway Mower Sales Market Share by Country (2019-2024)
- Table 36. Americas Electric Fairway Mower Revenue by Country (2019-2024) & (\$ Millions)
- Table 37. Americas Electric Fairway Mower Revenue Market Share by Country (2019-2024)
- Table 38. Americas Electric Fairway Mower Sales by Type (2019-2024) & (K Units)
- Table 39. Americas Electric Fairway Mower Sales by Application (2019-2024) & (K Units)
- Table 40. APAC Electric Fairway Mower Sales by Region (2019-2024) & (K Units)
- Table 41. APAC Electric Fairway Mower Sales Market Share by Region (2019-2024)
- Table 42. APAC Electric Fairway Mower Revenue by Region (2019-2024) & (\$ Millions)
- Table 43. APAC Electric Fairway Mower Revenue Market Share by Region (2019-2024)
- Table 44. APAC Electric Fairway Mower Sales by Type (2019-2024) & (K Units)
- Table 45. APAC Electric Fairway Mower Sales by Application (2019-2024) & (K Units)
- Table 46. Europe Electric Fairway Mower Sales by Country (2019-2024) & (K Units)
- Table 47. Europe Electric Fairway Mower Sales Market Share by Country (2019-2024)
- Table 48. Europe Electric Fairway Mower Revenue by Country (2019-2024) & (\$ Millions)
- Table 49. Europe Electric Fairway Mower Revenue Market Share by Country (2019-2024)
- Table 50. Europe Electric Fairway Mower Sales by Type (2019-2024) & (K Units)
- Table 51. Europe Electric Fairway Mower Sales by Application (2019-2024) & (K Units)



- Table 52. Middle East & Africa Electric Fairway Mower Sales by Country (2019-2024) & (K Units)
- Table 53. Middle East & Africa Electric Fairway Mower Sales Market Share by Country (2019-2024)
- Table 54. Middle East & Africa Electric Fairway Mower Revenue by Country (2019-2024) & (\$ Millions)
- Table 55. Middle East & Africa Electric Fairway Mower Revenue Market Share by Country (2019-2024)
- Table 56. Middle East & Africa Electric Fairway Mower Sales by Type (2019-2024) & (K Units)
- Table 57. Middle East & Africa Electric Fairway Mower Sales by Application (2019-2024) & (K Units)
- Table 58. Key Market Drivers & Growth Opportunities of Electric Fairway Mower
- Table 59. Key Market Challenges & Risks of Electric Fairway Mower
- Table 60. Key Industry Trends of Electric Fairway Mower
- Table 61. Electric Fairway Mower Raw Material
- Table 62. Key Suppliers of Raw Materials
- Table 63. Electric Fairway Mower Distributors List
- Table 64. Electric Fairway Mower Customer List
- Table 65. Global Electric Fairway Mower Sales Forecast by Region (2025-2030) & (K Units)
- Table 66. Global Electric Fairway Mower Revenue Forecast by Region (2025-2030) & (\$ millions)
- Table 67. Americas Electric Fairway Mower Sales Forecast by Country (2025-2030) & (K Units)
- Table 68. Americas Electric Fairway Mower Revenue Forecast by Country (2025-2030) & (\$ millions)
- Table 69. APAC Electric Fairway Mower Sales Forecast by Region (2025-2030) & (K Units)
- Table 70. APAC Electric Fairway Mower Revenue Forecast by Region (2025-2030) & (\$ millions)
- Table 71. Europe Electric Fairway Mower Sales Forecast by Country (2025-2030) & (K Units)
- Table 72. Europe Electric Fairway Mower Revenue Forecast by Country (2025-2030) & (\$ millions)
- Table 73. Middle East & Africa Electric Fairway Mower Sales Forecast by Country (2025-2030) & (K Units)
- Table 74. Middle East & Africa Electric Fairway Mower Revenue Forecast by Country (2025-2030) & (\$ millions)



Table 75. Global Electric Fairway Mower Sales Forecast by Type (2025-2030) & (K Units)

Table 76. Global Electric Fairway Mower Revenue Forecast by Type (2025-2030) & (\$ Millions)

Table 77. Global Electric Fairway Mower Sales Forecast by Application (2025-2030) & (K Units)

Table 78. Global Electric Fairway Mower Revenue Forecast by Application (2025-2030) & (\$ Millions)

Table 79. The Toro Company Basic Information, Electric Fairway Mower Manufacturing Base, Sales Area and Its Competitors

Table 80. The Toro Company Electric Fairway Mower Product Portfolios and Specifications

Table 81. The Toro Company Electric Fairway Mower Sales (K Units), Revenue (\$ Million), Price (USD/Unit) and Gross Margin (2019-2024)

Table 82. The Toro Company Main Business

Table 83. The Toro Company Latest Developments

Table 84. Deere & Company Basic Information, Electric Fairway Mower Manufacturing Base, Sales Area and Its Competitors

Table 85. Deere & Company Electric Fairway Mower Product Portfolios and Specifications

Table 86. Deere & Company Electric Fairway Mower Sales (K Units), Revenue (\$ Million), Price (USD/Unit) and Gross Margin (2019-2024)

Table 87. Deere & Company Main Business

Table 88. Deere & Company Latest Developments

Table 89. Kubota Corporation Basic Information, Electric Fairway Mower Manufacturing Base, Sales Area and Its Competitors

Table 90. Kubota Corporation Electric Fairway Mower Product Portfolios and Specifications

Table 91. Kubota Corporation Electric Fairway Mower Sales (K Units), Revenue (\$ Million), Price (USD/Unit) and Gross Margin (2019-2024)

Table 92. Kubota Corporation Main Business

Table 93. Kubota Corporation Latest Developments

Table 94. Textron Basic Information, Electric Fairway Mower Manufacturing Base, Sales Area and Its Competitors

Table 95. Textron Electric Fairway Mower Product Portfolios and Specifications

Table 96. Textron Electric Fairway Mower Sales (K Units), Revenue (\$ Million), Price (USD/Unit) and Gross Margin (2019-2024)

Table 97. Textron Main Business

Table 98. Textron Latest Developments



Table 99. Ariens Company Basic Information, Electric Fairway Mower Manufacturing Base, Sales Area and Its Competitors

Table 100. Ariens Company Electric Fairway Mower Product Portfolios and Specifications

Table 101. Ariens Company Electric Fairway Mower Sales (K Units), Revenue (\$ Million), Price (USD/Unit) and Gross Margin (2019-2024)

Table 102. Ariens Company Main Business

Table 103. Ariens Company Latest Developments

Table 104. Kesmac Basic Information, Electric Fairway Mower Manufacturing Base, Sales Area and Its Competitors

Table 105. Kesmac Electric Fairway Mower Product Portfolios and Specifications

Table 106. Kesmac Electric Fairway Mower Sales (K Units), Revenue (\$ Million), Price (USD/Unit) and Gross Margin (2019-2024)

Table 107. Kesmac Main Business

Table 108. Kesmac Latest Developments

Table 109. Trimax Mowing Systems Basic Information, Electric Fairway Mower Manufacturing Base, Sales Area and Its Competitors

Table 110. Trimax Mowing Systems Electric Fairway Mower Product Portfolios and Specifications

Table 111. Trimax Mowing Systems Electric Fairway Mower Sales (K Units), Revenue (\$ Million), Price (USD/Unit) and Gross Margin (2019-2024)

Table 112. Trimax Mowing Systems Main Business

Table 113. Trimax Mowing Systems Latest Developments

Table 114. Venture Products Basic Information, Electric Fairway Mower Manufacturing Base, Sales Area and Its Competitors

Table 115. Venture Products Electric Fairway Mower Product Portfolios and Specifications

Table 116. Venture Products Electric Fairway Mower Sales (K Units), Revenue (\$ Million), Price (USD/Unit) and Gross Margin (2019-2024)

Table 117. Venture Products Main Business

Table 118. Venture Products Latest Developments

Table 119. Turflynx Basic Information, Electric Fairway Mower Manufacturing Base,

Sales Area and Its Competitors

Table 120. Turflynx Electric Fairway Mower Product Portfolios and Specifications

Table 121. Turflynx Electric Fairway Mower Sales (K Units), Revenue (\$ Million), Price (USD/Unit) and Gross Margin (2019-2024)

Table 122. Turflynx Main Business

Table 123. Turflynx Latest Developments

Table 124. Baroness USA Basic Information, Electric Fairway Mower Manufacturing



Base, Sales Area and Its Competitors

Table 125. Baroness USA Electric Fairway Mower Product Portfolios and Specifications

Table 126. Baroness USA Electric Fairway Mower Sales (K Units), Revenue (\$ Million),

Price (USD/Unit) and Gross Margin (2019-2024)

Table 127. Baroness USA Main Business

Table 128. Baroness USA Latest Developments

Table 129. Howardson Basic Information, Electric Fairway Mower Manufacturing Base,

Sales Area and Its Competitors

Table 130. Howardson Electric Fairway Mower Product Portfolios and Specifications

Table 131. Howardson Electric Fairway Mower Sales (K Units), Revenue (\$ Million),

Price (USD/Unit) and Gross Margin (2019-2024)

Table 132. Howardson Main Business

Table 133. Howardson Latest Developments



List Of Figures

LIST OF FIGURES

- Figure 1. Picture of Electric Fairway Mower
- Figure 2. Electric Fairway Mower Report Years Considered
- Figure 3. Research Objectives
- Figure 4. Research Methodology
- Figure 5. Research Process and Data Source
- Figure 6. Global Electric Fairway Mower Sales Growth Rate 2019-2030 (K Units)
- Figure 7. Global Electric Fairway Mower Revenue Growth Rate 2019-2030 (\$ Millions)
- Figure 8. Electric Fairway Mower Sales by Region (2019, 2023 & 2030) & (\$ Millions)
- Figure 9. Product Picture of Less than 2m
- Figure 10. Product Picture of 2m-3m
- Figure 11. Product Picture of More than 3m
- Figure 12. Global Electric Fairway Mower Sales Market Share by Type in 2023
- Figure 13. Global Electric Fairway Mower Revenue Market Share by Type (2019-2024)
- Figure 14. Electric Fairway Mower Consumed in Commercial
- Figure 15. Global Electric Fairway Mower Market: Commercial (2019-2024) & (K Units)
- Figure 16. Electric Fairway Mower Consumed in Industrial
- Figure 17. Global Electric Fairway Mower Market: Industrial (2019-2024) & (K Units)
- Figure 18. Global Electric Fairway Mower Sales Market Share by Application (2023)
- Figure 19. Global Electric Fairway Mower Revenue Market Share by Application in 2023
- Figure 20. Electric Fairway Mower Sales Market by Company in 2023 (K Units)
- Figure 21. Global Electric Fairway Mower Sales Market Share by Company in 2023
- Figure 22. Electric Fairway Mower Revenue Market by Company in 2023 (\$ Million)
- Figure 23. Global Electric Fairway Mower Revenue Market Share by Company in 2023
- Figure 24. Global Electric Fairway Mower Sales Market Share by Geographic Region (2019-2024)
- Figure 25. Global Electric Fairway Mower Revenue Market Share by Geographic Region in 2023
- Figure 26. Americas Electric Fairway Mower Sales 2019-2024 (K Units)
- Figure 27. Americas Electric Fairway Mower Revenue 2019-2024 (\$ Millions)
- Figure 28. APAC Electric Fairway Mower Sales 2019-2024 (K Units)
- Figure 29. APAC Electric Fairway Mower Revenue 2019-2024 (\$ Millions)
- Figure 30. Europe Electric Fairway Mower Sales 2019-2024 (K Units)
- Figure 31. Europe Electric Fairway Mower Revenue 2019-2024 (\$ Millions)
- Figure 32. Middle East & Africa Electric Fairway Mower Sales 2019-2024 (K Units)
- Figure 33. Middle East & Africa Electric Fairway Mower Revenue 2019-2024 (\$ Millions)



- Figure 34. Americas Electric Fairway Mower Sales Market Share by Country in 2023
- Figure 35. Americas Electric Fairway Mower Revenue Market Share by Country in 2023
- Figure 36. Americas Electric Fairway Mower Sales Market Share by Type (2019-2024)
- Figure 37. Americas Electric Fairway Mower Sales Market Share by Application (2019-2024)
- Figure 38. United States Electric Fairway Mower Revenue Growth 2019-2024 (\$ Millions)
- Figure 39. Canada Electric Fairway Mower Revenue Growth 2019-2024 (\$ Millions)
- Figure 40. Mexico Electric Fairway Mower Revenue Growth 2019-2024 (\$ Millions)
- Figure 41. Brazil Electric Fairway Mower Revenue Growth 2019-2024 (\$ Millions)
- Figure 42. APAC Electric Fairway Mower Sales Market Share by Region in 2023
- Figure 43. APAC Electric Fairway Mower Revenue Market Share by Regions in 2023
- Figure 44. APAC Electric Fairway Mower Sales Market Share by Type (2019-2024)
- Figure 45. APAC Electric Fairway Mower Sales Market Share by Application (2019-2024)
- Figure 46. China Electric Fairway Mower Revenue Growth 2019-2024 (\$ Millions)
- Figure 47. Japan Electric Fairway Mower Revenue Growth 2019-2024 (\$ Millions)
- Figure 48. South Korea Electric Fairway Mower Revenue Growth 2019-2024 (\$ Millions)
- Figure 49. Southeast Asia Electric Fairway Mower Revenue Growth 2019-2024 (\$ Millions)
- Figure 50. India Electric Fairway Mower Revenue Growth 2019-2024 (\$ Millions)
- Figure 51. Australia Electric Fairway Mower Revenue Growth 2019-2024 (\$ Millions)
- Figure 52. China Taiwan Electric Fairway Mower Revenue Growth 2019-2024 (\$ Millions)
- Figure 53. Europe Electric Fairway Mower Sales Market Share by Country in 2023
- Figure 54. Europe Electric Fairway Mower Revenue Market Share by Country in 2023
- Figure 55. Europe Electric Fairway Mower Sales Market Share by Type (2019-2024)
- Figure 56. Europe Electric Fairway Mower Sales Market Share by Application (2019-2024)
- Figure 57. Germany Electric Fairway Mower Revenue Growth 2019-2024 (\$ Millions)
- Figure 58. France Electric Fairway Mower Revenue Growth 2019-2024 (\$ Millions)
- Figure 59. UK Electric Fairway Mower Revenue Growth 2019-2024 (\$ Millions)
- Figure 60. Italy Electric Fairway Mower Revenue Growth 2019-2024 (\$ Millions)
- Figure 61. Russia Electric Fairway Mower Revenue Growth 2019-2024 (\$ Millions)
- Figure 62. Middle East & Africa Electric Fairway Mower Sales Market Share by Country in 2023
- Figure 63. Middle East & Africa Electric Fairway Mower Revenue Market Share by Country in 2023
- Figure 64. Middle East & Africa Electric Fairway Mower Sales Market Share by Type



(2019-2024)

Figure 65. Middle East & Africa Electric Fairway Mower Sales Market Share by Application (2019-2024)

Figure 66. Egypt Electric Fairway Mower Revenue Growth 2019-2024 (\$ Millions)

Figure 67. South Africa Electric Fairway Mower Revenue Growth 2019-2024 (\$ Millions)

Figure 68. Israel Electric Fairway Mower Revenue Growth 2019-2024 (\$ Millions)

Figure 69. Turkey Electric Fairway Mower Revenue Growth 2019-2024 (\$ Millions)

Figure 70. GCC Country Electric Fairway Mower Revenue Growth 2019-2024 (\$ Millions)

Figure 71. Manufacturing Cost Structure Analysis of Electric Fairway Mower in 2023

Figure 72. Manufacturing Process Analysis of Electric Fairway Mower

Figure 73. Industry Chain Structure of Electric Fairway Mower

Figure 74. Channels of Distribution

Figure 75. Global Electric Fairway Mower Sales Market Forecast by Region (2025-2030)

Figure 76. Global Electric Fairway Mower Revenue Market Share Forecast by Region (2025-2030)

Figure 77. Global Electric Fairway Mower Sales Market Share Forecast by Type (2025-2030)

Figure 78. Global Electric Fairway Mower Revenue Market Share Forecast by Type (2025-2030)

Figure 79. Global Electric Fairway Mower Sales Market Share Forecast by Application (2025-2030)

Figure 80. Global Electric Fairway Mower Revenue Market Share Forecast by Application (2025-2030)



I would like to order

Product name: Global Electric Fairway Mower Market Growth 2024-2030
Product link: https://marketpublishers.com/r/G07331F2E558EN.html

Price: US\$ 3,660.00 (Single User License / Electronic Delivery)

If you want to order Corporate License or Hard Copy, please, contact our Customer

Service:

info@marketpublishers.com

Payment

To pay by Credit Card (Visa, MasterCard, American Express, PayPal), please, click button on product page https://marketpublishers.com/r/G07331F2E558EN.html

To pay by Wire Transfer, please, fill in your contact details in the form below:

First name:	
Last name:	
Email:	
Company:	
Address:	
City:	
Zip code:	
Country:	
Tel:	
Fax:	
Your message:	
	**All fields are required
	Custumer signature

Please, note that by ordering from marketpublishers.com you are agreeing to our Terms & Conditions at https://marketpublishers.com/docs/terms.html

To place an order via fax simply print this form, fill in the information below and fax the completed form to +44 20 7900 3970