

Global Elderflower Tea Bag Market Growth 2023-2029

https://marketpublishers.com/r/G6C269BF273FEN.html

Date: October 2023

Pages: 120

Price: US\$ 3,660.00 (Single User License)

ID: G6C269BF273FEN

Abstracts

The report requires updating with new data and is sent in 48 hours after order is placed.

According to our LPI (LP Information) latest study, the global Elderflower Tea Bag market size was valued at US\$ 86 million in 2022. With growing demand in downstream market, the Elderflower Tea Bag is forecast to a readjusted size of US\$ 117.9 million by 2029 with a CAGR of 4.6% during review period.

The research report highlights the growth potential of the global Elderflower Tea Bag market. Elderflower Tea Bag are expected to show stable growth in the future market. However, product differentiation, reducing costs, and supply chain optimization remain crucial for the widespread adoption of Elderflower Tea Bag. Market players need to invest in research and development, forge strategic partnerships, and align their offerings with evolving consumer preferences to capitalize on the immense opportunities presented by the Elderflower Tea Bag market.

Elderflower tea bags are part of the wider trend toward natural and herbal remedies for health and wellness. They are gaining popularity due to their potential health benefits and pleasant taste. The market for elderflower products is driven by consumer interest in natural and organic ingredients, and it may continue to expand with new product formulations and the promotion of elderflower as a wellness beverage.

Key Features:

The report on Elderflower Tea Bag market reflects various aspects and provide valuable insights into the industry.

Market Size and Growth: The research report provide an overview of the current size and growth of the Elderflower Tea Bag market. It may include historical data, market



segmentation by Type (e.g., Organic, Traditional), and regional breakdowns.

Market Drivers and Challenges: The report can identify and analyse the factors driving the growth of the Elderflower Tea Bag market, such as government regulations, environmental concerns, technological advancements, and changing consumer preferences. It can also highlight the challenges faced by the industry, including infrastructure limitations, range anxiety, and high upfront costs.

Competitive Landscape: The research report provides analysis of the competitive landscape within the Elderflower Tea Bag market. It includes profiles of key players, their market share, strategies, and product offerings. The report can also highlight emerging players and their potential impact on the market.

Technological Developments: The research report can delve into the latest technological developments in the Elderflower Tea Bag industry. This include advancements in Elderflower Tea Bag technology, Elderflower Tea Bag new entrants, Elderflower Tea Bag new investment, and other innovations that are shaping the future of Elderflower Tea Bag.

Downstream Procumbent Preference: The report can shed light on customer procumbent behaviour and adoption trends in the Elderflower Tea Bag market. It includes factors influencing customer ' purchasing decisions, preferences for Elderflower Tea Bag product.

Government Policies and Incentives: The research report analyse the impact of government policies and incentives on the Elderflower Tea Bag market. This may include an assessment of regulatory frameworks, subsidies, tax incentives, and other measures aimed at promoting Elderflower Tea Bag market. The report also evaluates the effectiveness of these policies in driving market growth.

Environmental Impact and Sustainability: The research report assess the environmental impact and sustainability aspects of the Elderflower Tea Bag market.

Market Forecasts and Future Outlook: Based on the analysis conducted, the research report provide market forecasts and outlook for the Elderflower Tea Bag industry. This includes projections of market size, growth rates, regional trends, and predictions on technological advancements and policy developments.

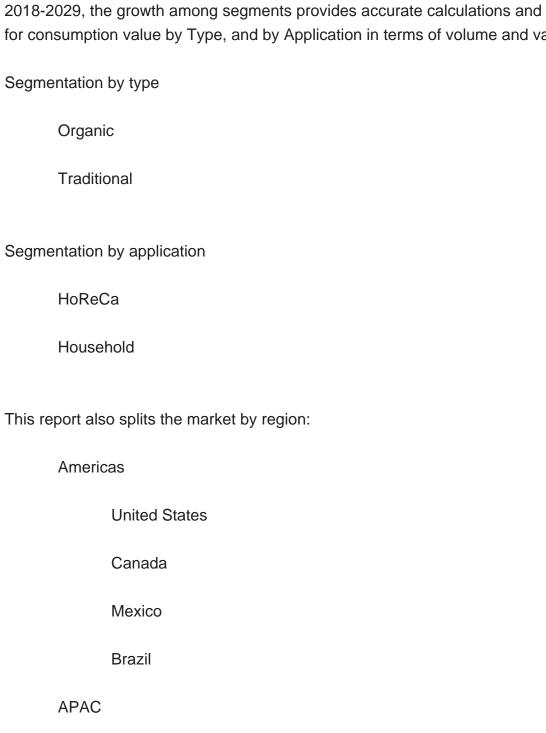
Recommendations and Opportunities: The report conclude with recommendations for



industry stakeholders, policymakers, and investors. It highlights potential opportunities for market players to capitalize on emerging trends, overcome challenges, and contribute to the growth and development of the Elderflower Tea Bag market.

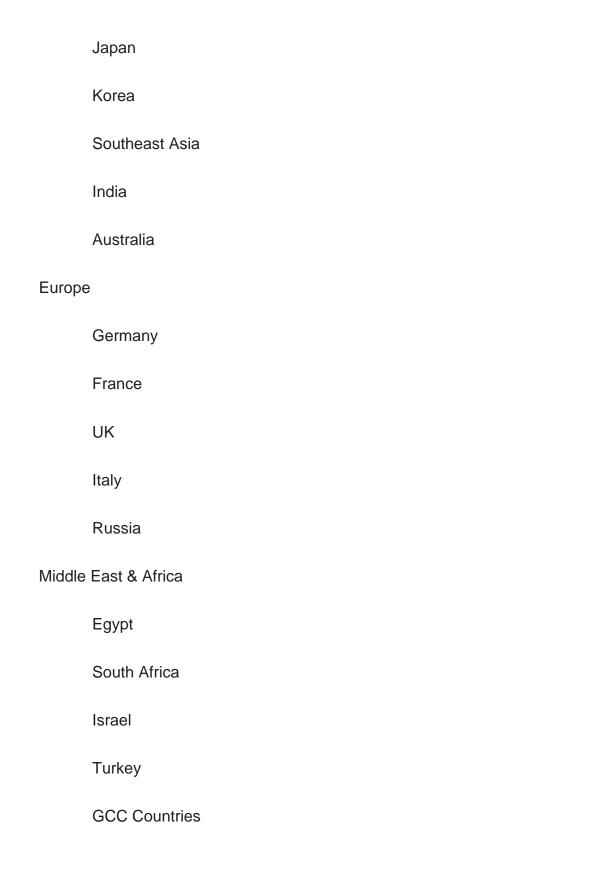
Market Segmentation:

Elderflower Tea Bag market is split by Type and by Application. For the period 2018-2029, the growth among segments provides accurate calculations and forecasts for consumption value by Type, and by Application in terms of volume and value.



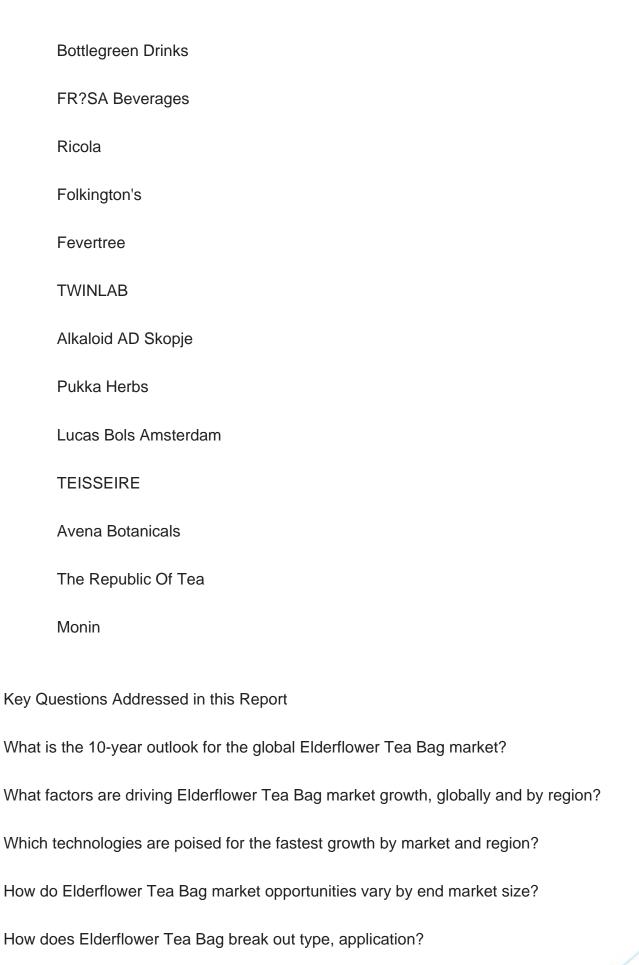
China





The below companies that are profiled have been selected based on inputs gathered from primary experts and analyzing the company's coverage, product portfolio, its market penetration.







Contents

1 SCOPE OF THE REPORT

- 1.1 Market Introduction
- 1.2 Years Considered
- 1.3 Research Objectives
- 1.4 Market Research Methodology
- 1.5 Research Process and Data Source
- 1.6 Economic Indicators
- 1.7 Currency Considered
- 1.8 Market Estimation Caveats

2 EXECUTIVE SUMMARY

- 2.1 World Market Overview
 - 2.1.1 Global Elderflower Tea Bag Annual Sales 2018-2029
- 2.1.2 World Current & Future Analysis for Elderflower Tea Bag by Geographic Region, 2018, 2022 & 2029
- 2.1.3 World Current & Future Analysis for Elderflower Tea Bag by Country/Region, 2018, 2022 & 2029
- 2.2 Elderflower Tea Bag Segment by Type
 - 2.2.1 Organic
 - 2.2.2 Traditional
- 2.3 Elderflower Tea Bag Sales by Type
 - 2.3.1 Global Elderflower Tea Bag Sales Market Share by Type (2018-2023)
 - 2.3.2 Global Elderflower Tea Bag Revenue and Market Share by Type (2018-2023)
 - 2.3.3 Global Elderflower Tea Bag Sale Price by Type (2018-2023)
- 2.4 Elderflower Tea Bag Segment by Application
 - 2.4.1 HoReCa
 - 2.4.2 Household
- 2.5 Elderflower Tea Bag Sales by Application
 - 2.5.1 Global Elderflower Tea Bag Sale Market Share by Application (2018-2023)
- 2.5.2 Global Elderflower Tea Bag Revenue and Market Share by Application (2018-2023)
 - 2.5.3 Global Elderflower Tea Bag Sale Price by Application (2018-2023)

3 GLOBAL ELDERFLOWER TEA BAG BY COMPANY



- 3.1 Global Elderflower Tea Bag Breakdown Data by Company
 - 3.1.1 Global Elderflower Tea Bag Annual Sales by Company (2018-2023)
 - 3.1.2 Global Elderflower Tea Bag Sales Market Share by Company (2018-2023)
- 3.2 Global Elderflower Tea Bag Annual Revenue by Company (2018-2023)
 - 3.2.1 Global Elderflower Tea Bag Revenue by Company (2018-2023)
 - 3.2.2 Global Elderflower Tea Bag Revenue Market Share by Company (2018-2023)
- 3.3 Global Elderflower Tea Bag Sale Price by Company
- 3.4 Key Manufacturers Elderflower Tea Bag Producing Area Distribution, Sales Area, Product Type
- 3.4.1 Key Manufacturers Elderflower Tea Bag Product Location Distribution
- 3.4.2 Players Elderflower Tea Bag Products Offered
- 3.5 Market Concentration Rate Analysis
 - 3.5.1 Competition Landscape Analysis
 - 3.5.2 Concentration Ratio (CR3, CR5 and CR10) & (2018-2023)
- 3.6 New Products and Potential Entrants
- 3.7 Mergers & Acquisitions, Expansion

4 WORLD HISTORIC REVIEW FOR ELDERFLOWER TEA BAG BY GEOGRAPHIC REGION

- 4.1 World Historic Elderflower Tea Bag Market Size by Geographic Region (2018-2023)
- 4.1.1 Global Elderflower Tea Bag Annual Sales by Geographic Region (2018-2023)
- 4.1.2 Global Elderflower Tea Bag Annual Revenue by Geographic Region (2018-2023)
- 4.2 World Historic Elderflower Tea Bag Market Size by Country/Region (2018-2023)
 - 4.2.1 Global Elderflower Tea Bag Annual Sales by Country/Region (2018-2023)
 - 4.2.2 Global Elderflower Tea Bag Annual Revenue by Country/Region (2018-2023)
- 4.3 Americas Elderflower Tea Bag Sales Growth
- 4.4 APAC Elderflower Tea Bag Sales Growth
- 4.5 Europe Elderflower Tea Bag Sales Growth
- 4.6 Middle East & Africa Elderflower Tea Bag Sales Growth

5 AMERICAS

- 5.1 Americas Elderflower Tea Bag Sales by Country
 - 5.1.1 Americas Elderflower Tea Bag Sales by Country (2018-2023)
 - 5.1.2 Americas Elderflower Tea Bag Revenue by Country (2018-2023)
- 5.2 Americas Elderflower Tea Bag Sales by Type
- 5.3 Americas Elderflower Tea Bag Sales by Application
- 5.4 United States



- 5.5 Canada
- 5.6 Mexico
- 5.7 Brazil

6 APAC

- 6.1 APAC Elderflower Tea Bag Sales by Region
 - 6.1.1 APAC Elderflower Tea Bag Sales by Region (2018-2023)
 - 6.1.2 APAC Elderflower Tea Bag Revenue by Region (2018-2023)
- 6.2 APAC Elderflower Tea Bag Sales by Type
- 6.3 APAC Elderflower Tea Bag Sales by Application
- 6.4 China
- 6.5 Japan
- 6.6 South Korea
- 6.7 Southeast Asia
- 6.8 India
- 6.9 Australia
- 6.10 China Taiwan

7 EUROPE

- 7.1 Europe Elderflower Tea Bag by Country
- 7.1.1 Europe Elderflower Tea Bag Sales by Country (2018-2023)
- 7.1.2 Europe Elderflower Tea Bag Revenue by Country (2018-2023)
- 7.2 Europe Elderflower Tea Bag Sales by Type
- 7.3 Europe Elderflower Tea Bag Sales by Application
- 7.4 Germany
- 7.5 France
- 7.6 UK
- 7.7 Italy
- 7.8 Russia

8 MIDDLE EAST & AFRICA

- 8.1 Middle East & Africa Elderflower Tea Bag by Country
 - 8.1.1 Middle East & Africa Elderflower Tea Bag Sales by Country (2018-2023)
 - 8.1.2 Middle East & Africa Elderflower Tea Bag Revenue by Country (2018-2023)
- 8.2 Middle East & Africa Elderflower Tea Bag Sales by Type
- 8.3 Middle East & Africa Elderflower Tea Bag Sales by Application



- 8.4 Egypt
- 8.5 South Africa
- 8.6 Israel
- 8.7 Turkey
- 8.8 GCC Countries

9 MARKET DRIVERS, CHALLENGES AND TRENDS

- 9.1 Market Drivers & Growth Opportunities
- 9.2 Market Challenges & Risks
- 9.3 Industry Trends

10 MANUFACTURING COST STRUCTURE ANALYSIS

- 10.1 Raw Material and Suppliers
- 10.2 Manufacturing Cost Structure Analysis of Elderflower Tea Bag
- 10.3 Manufacturing Process Analysis of Elderflower Tea Bag
- 10.4 Industry Chain Structure of Elderflower Tea Bag

11 MARKETING, DISTRIBUTORS AND CUSTOMER

- 11.1 Sales Channel
 - 11.1.1 Direct Channels
- 11.1.2 Indirect Channels
- 11.2 Elderflower Tea Bag Distributors
- 11.3 Elderflower Tea Bag Customer

12 WORLD FORECAST REVIEW FOR ELDERFLOWER TEA BAG BY GEOGRAPHIC REGION

- 12.1 Global Elderflower Tea Bag Market Size Forecast by Region
- 12.1.1 Global Elderflower Tea Bag Forecast by Region (2024-2029)
- 12.1.2 Global Elderflower Tea Bag Annual Revenue Forecast by Region (2024-2029)
- 12.2 Americas Forecast by Country
- 12.3 APAC Forecast by Region
- 12.4 Europe Forecast by Country
- 12.5 Middle East & Africa Forecast by Country
- 12.6 Global Elderflower Tea Bag Forecast by Type
- 12.7 Global Elderflower Tea Bag Forecast by Application



13 KEY PLAYERS ANALYSIS

- 13.1 Bottlegreen Drinks
 - 13.1.1 Bottlegreen Drinks Company Information
 - 13.1.2 Bottlegreen Drinks Elderflower Tea Bag Product Portfolios and Specifications
- 13.1.3 Bottlegreen Drinks Elderflower Tea Bag Sales, Revenue, Price and Gross Margin (2018-2023)
 - 13.1.4 Bottlegreen Drinks Main Business Overview
 - 13.1.5 Bottlegreen Drinks Latest Developments
- 13.2 FR?SA Beverages
 - 13.2.1 FR?SA Beverages Company Information
 - 13.2.2 FR?SA Beverages Elderflower Tea Bag Product Portfolios and Specifications
- 13.2.3 FR?SA Beverages Elderflower Tea Bag Sales, Revenue, Price and Gross Margin (2018-2023)
 - 13.2.4 FR?SA Beverages Main Business Overview
 - 13.2.5 FR?SA Beverages Latest Developments
- 13.3 Ricola
 - 13.3.1 Ricola Company Information
 - 13.3.2 Ricola Elderflower Tea Bag Product Portfolios and Specifications
- 13.3.3 Ricola Elderflower Tea Bag Sales, Revenue, Price and Gross Margin (2018-2023)
 - 13.3.4 Ricola Main Business Overview
 - 13.3.5 Ricola Latest Developments
- 13.4 Folkington's
 - 13.4.1 Folkington's Company Information
 - 13.4.2 Folkington's Elderflower Tea Bag Product Portfolios and Specifications
- 13.4.3 Folkington's Elderflower Tea Bag Sales, Revenue, Price and Gross Margin (2018-2023)
 - 13.4.4 Folkington's Main Business Overview
 - 13.4.5 Folkington's Latest Developments
- 13.5 Fevertree
 - 13.5.1 Fevertree Company Information
 - 13.5.2 Fevertree Elderflower Tea Bag Product Portfolios and Specifications
- 13.5.3 Fevertree Elderflower Tea Bag Sales, Revenue, Price and Gross Margin (2018-2023)
 - 13.5.4 Fevertree Main Business Overview
 - 13.5.5 Fevertree Latest Developments
- 13.6 TWINLAB



- 13.6.1 TWINLAB Company Information
- 13.6.2 TWINLAB Elderflower Tea Bag Product Portfolios and Specifications
- 13.6.3 TWINLAB Elderflower Tea Bag Sales, Revenue, Price and Gross Margin (2018-2023)
 - 13.6.4 TWINLAB Main Business Overview
 - 13.6.5 TWINLAB Latest Developments
- 13.7 Alkaloid AD Skopje
 - 13.7.1 Alkaloid AD Skopje Company Information
 - 13.7.2 Alkaloid AD Skopje Elderflower Tea Bag Product Portfolios and Specifications
- 13.7.3 Alkaloid AD Skopje Elderflower Tea Bag Sales, Revenue, Price and Gross Margin (2018-2023)
 - 13.7.4 Alkaloid AD Skopje Main Business Overview
- 13.7.5 Alkaloid AD Skopje Latest Developments
- 13.8 Pukka Herbs
 - 13.8.1 Pukka Herbs Company Information
 - 13.8.2 Pukka Herbs Elderflower Tea Bag Product Portfolios and Specifications
- 13.8.3 Pukka Herbs Elderflower Tea Bag Sales, Revenue, Price and Gross Margin (2018-2023)
 - 13.8.4 Pukka Herbs Main Business Overview
 - 13.8.5 Pukka Herbs Latest Developments
- 13.9 Lucas Bols Amsterdam
 - 13.9.1 Lucas Bols Amsterdam Company Information
- 13.9.2 Lucas Bols Amsterdam Elderflower Tea Bag Product Portfolios and Specifications
- 13.9.3 Lucas Bols Amsterdam Elderflower Tea Bag Sales, Revenue, Price and Gross Margin (2018-2023)
 - 13.9.4 Lucas Bols Amsterdam Main Business Overview
 - 13.9.5 Lucas Bols Amsterdam Latest Developments
- 13.10 TEISSEIRE
 - 13.10.1 TEISSEIRE Company Information
 - 13.10.2 TEISSEIRE Elderflower Tea Bag Product Portfolios and Specifications
- 13.10.3 TEISSEIRE Elderflower Tea Bag Sales, Revenue, Price and Gross Margin (2018-2023)
 - 13.10.4 TEISSEIRE Main Business Overview
 - 13.10.5 TEISSEIRE Latest Developments
- 13.11 Avena Botanicals
 - 13.11.1 Avena Botanicals Company Information
 - 13.11.2 Avena Botanicals Elderflower Tea Bag Product Portfolios and Specifications
- 13.11.3 Avena Botanicals Elderflower Tea Bag Sales, Revenue, Price and Gross



Margin (2018-2023)

- 13.11.4 Avena Botanicals Main Business Overview
- 13.11.5 Avena Botanicals Latest Developments
- 13.12 The Republic Of Tea
 - 13.12.1 The Republic Of Tea Company Information
- 13.12.2 The Republic Of Tea Elderflower Tea Bag Product Portfolios and

Specifications

- 13.12.3 The Republic Of Tea Elderflower Tea Bag Sales, Revenue, Price and Gross Margin (2018-2023)
 - 13.12.4 The Republic Of Tea Main Business Overview
 - 13.12.5 The Republic Of Tea Latest Developments
- 13.13 Monin
- 13.13.1 Monin Company Information
- 13.13.2 Monin Elderflower Tea Bag Product Portfolios and Specifications
- 13.13.3 Monin Elderflower Tea Bag Sales, Revenue, Price and Gross Margin (2018-2023)
 - 13.13.4 Monin Main Business Overview
 - 13.13.5 Monin Latest Developments

14 RESEARCH FINDINGS AND CONCLUSION



List Of Tables

LIST OF TABLES

- Table 1. Elderflower Tea Bag Annual Sales CAGR by Geographic Region (2018, 2022
- & 2029) & (\$ millions)
- Table 2. Elderflower Tea Bag Annual Sales CAGR by Country/Region (2018, 2022 &
- 2029) & (\$ millions)
- Table 3. Major Players of Organic
- Table 4. Major Players of Traditional
- Table 5. Global Elderflower Tea Bag Sales by Type (2018-2023) & (K Units)
- Table 6. Global Elderflower Tea Bag Sales Market Share by Type (2018-2023)
- Table 7. Global Elderflower Tea Bag Revenue by Type (2018-2023) & (\$ million)
- Table 8. Global Elderflower Tea Bag Revenue Market Share by Type (2018-2023)
- Table 9. Global Elderflower Tea Bag Sale Price by Type (2018-2023) & (US\$/Unit)
- Table 10. Global Elderflower Tea Bag Sales by Application (2018-2023) & (K Units)
- Table 11. Global Elderflower Tea Bag Sales Market Share by Application (2018-2023)
- Table 12. Global Elderflower Tea Bag Revenue by Application (2018-2023)
- Table 13. Global Elderflower Tea Bag Revenue Market Share by Application (2018-2023)
- Table 14. Global Elderflower Tea Bag Sale Price by Application (2018-2023) & (US\$/Unit)
- Table 15. Global Elderflower Tea Bag Sales by Company (2018-2023) & (K Units)
- Table 16. Global Elderflower Tea Bag Sales Market Share by Company (2018-2023)
- Table 17. Global Elderflower Tea Bag Revenue by Company (2018-2023) (\$ Millions)
- Table 18. Global Elderflower Tea Bag Revenue Market Share by Company (2018-2023)
- Table 19. Global Elderflower Tea Bag Sale Price by Company (2018-2023) & (US\$/Unit)
- Table 20. Key Manufacturers Elderflower Tea Bag Producing Area Distribution and Sales Area
- Table 21. Players Elderflower Tea Bag Products Offered
- Table 22. Elderflower Tea Bag Concentration Ratio (CR3, CR5 and CR10) & (2018-2023)
- Table 23. New Products and Potential Entrants
- Table 24. Mergers & Acquisitions, Expansion
- Table 25. Global Elderflower Tea Bag Sales by Geographic Region (2018-2023) & (K Units)
- Table 26. Global Elderflower Tea Bag Sales Market Share Geographic Region (2018-2023)



- Table 27. Global Elderflower Tea Bag Revenue by Geographic Region (2018-2023) & (\$ millions)
- Table 28. Global Elderflower Tea Bag Revenue Market Share by Geographic Region (2018-2023)
- Table 29. Global Elderflower Tea Bag Sales by Country/Region (2018-2023) & (K Units)
- Table 30. Global Elderflower Tea Bag Sales Market Share by Country/Region (2018-2023)
- Table 31. Global Elderflower Tea Bag Revenue by Country/Region (2018-2023) & (\$ millions)
- Table 32. Global Elderflower Tea Bag Revenue Market Share by Country/Region (2018-2023)
- Table 33. Americas Elderflower Tea Bag Sales by Country (2018-2023) & (K Units)
- Table 34. Americas Elderflower Tea Bag Sales Market Share by Country (2018-2023)
- Table 35. Americas Elderflower Tea Bag Revenue by Country (2018-2023) & (\$ Millions)
- Table 36. Americas Elderflower Tea Bag Revenue Market Share by Country (2018-2023)
- Table 37. Americas Elderflower Tea Bag Sales by Type (2018-2023) & (K Units)
- Table 38. Americas Elderflower Tea Bag Sales by Application (2018-2023) & (K Units)
- Table 39. APAC Elderflower Tea Bag Sales by Region (2018-2023) & (K Units)
- Table 40. APAC Elderflower Tea Bag Sales Market Share by Region (2018-2023)
- Table 41. APAC Elderflower Tea Bag Revenue by Region (2018-2023) & (\$ Millions)
- Table 42. APAC Elderflower Tea Bag Revenue Market Share by Region (2018-2023)
- Table 43. APAC Elderflower Tea Bag Sales by Type (2018-2023) & (K Units)
- Table 44. APAC Elderflower Tea Bag Sales by Application (2018-2023) & (K Units)
- Table 45. Europe Elderflower Tea Bag Sales by Country (2018-2023) & (K Units)
- Table 46. Europe Elderflower Tea Bag Sales Market Share by Country (2018-2023)
- Table 47. Europe Elderflower Tea Bag Revenue by Country (2018-2023) & (\$ Millions)
- Table 48. Europe Elderflower Tea Bag Revenue Market Share by Country (2018-2023)
- Table 49. Europe Elderflower Tea Bag Sales by Type (2018-2023) & (K Units)
- Table 50. Europe Elderflower Tea Bag Sales by Application (2018-2023) & (K Units)
- Table 51. Middle East & Africa Elderflower Tea Bag Sales by Country (2018-2023) & (K Units)
- Table 52. Middle East & Africa Elderflower Tea Bag Sales Market Share by Country (2018-2023)
- Table 53. Middle East & Africa Elderflower Tea Bag Revenue by Country (2018-2023) & (\$ Millions)
- Table 54. Middle East & Africa Elderflower Tea Bag Revenue Market Share by Country (2018-2023)



- Table 55. Middle East & Africa Elderflower Tea Bag Sales by Type (2018-2023) & (K Units)
- Table 56. Middle East & Africa Elderflower Tea Bag Sales by Application (2018-2023) & (K Units)
- Table 57. Key Market Drivers & Growth Opportunities of Elderflower Tea Bag
- Table 58. Key Market Challenges & Risks of Elderflower Tea Bag
- Table 59. Key Industry Trends of Elderflower Tea Bag
- Table 60. Elderflower Tea Bag Raw Material
- Table 61. Key Suppliers of Raw Materials
- Table 62. Elderflower Tea Bag Distributors List
- Table 63. Elderflower Tea Bag Customer List
- Table 64. Global Elderflower Tea Bag Sales Forecast by Region (2024-2029) & (K Units)
- Table 65. Global Elderflower Tea Bag Revenue Forecast by Region (2024-2029) & (\$ millions)
- Table 66. Americas Elderflower Tea Bag Sales Forecast by Country (2024-2029) & (K Units)
- Table 67. Americas Elderflower Tea Bag Revenue Forecast by Country (2024-2029) & (\$ millions)
- Table 68. APAC Elderflower Tea Bag Sales Forecast by Region (2024-2029) & (K Units)
- Table 69. APAC Elderflower Tea Bag Revenue Forecast by Region (2024-2029) & (\$ millions)
- Table 70. Europe Elderflower Tea Bag Sales Forecast by Country (2024-2029) & (K Units)
- Table 71. Europe Elderflower Tea Bag Revenue Forecast by Country (2024-2029) & (\$ millions)
- Table 72. Middle East & Africa Elderflower Tea Bag Sales Forecast by Country (2024-2029) & (K Units)
- Table 73. Middle East & Africa Elderflower Tea Bag Revenue Forecast by Country (2024-2029) & (\$ millions)
- Table 74. Global Elderflower Tea Bag Sales Forecast by Type (2024-2029) & (K Units)
- Table 75. Global Elderflower Tea Bag Revenue Forecast by Type (2024-2029) & (\$ Millions)
- Table 76. Global Elderflower Tea Bag Sales Forecast by Application (2024-2029) & (K Units)
- Table 77. Global Elderflower Tea Bag Revenue Forecast by Application (2024-2029) & (\$ Millions)
- Table 78. Bottlegreen Drinks Basic Information, Elderflower Tea Bag Manufacturing



Base, Sales Area and Its Competitors

Table 79. Bottlegreen Drinks Elderflower Tea Bag Product Portfolios and Specifications

Table 80. Bottlegreen Drinks Elderflower Tea Bag Sales (K Units), Revenue (\$ Million),

Price (US\$/Unit) and Gross Margin (2018-2023)

Table 81. Bottlegreen Drinks Main Business

Table 82. Bottlegreen Drinks Latest Developments

Table 83. FR?SA Beverages Basic Information, Elderflower Tea Bag Manufacturing

Base, Sales Area and Its Competitors

Table 84. FR?SA Beverages Elderflower Tea Bag Product Portfolios and Specifications

Table 85. FR?SA Beverages Elderflower Tea Bag Sales (K Units), Revenue (\$ Million),

Price (US\$/Unit) and Gross Margin (2018-2023)

Table 86. FR?SA Beverages Main Business

Table 87. FR?SA Beverages Latest Developments

Table 88. Ricola Basic Information, Elderflower Tea Bag Manufacturing Base, Sales

Area and Its Competitors

Table 89. Ricola Elderflower Tea Bag Product Portfolios and Specifications

Table 90. Ricola Elderflower Tea Bag Sales (K Units), Revenue (\$ Million), Price

(US\$/Unit) and Gross Margin (2018-2023)

Table 91. Ricola Main Business

Table 92. Ricola Latest Developments

Table 93. Folkington's Basic Information, Elderflower Tea Bag Manufacturing Base,

Sales Area and Its Competitors

Table 94. Folkington's Elderflower Tea Bag Product Portfolios and Specifications

Table 95. Folkington's Elderflower Tea Bag Sales (K Units), Revenue (\$ Million), Price

(US\$/Unit) and Gross Margin (2018-2023)

Table 96. Folkington's Main Business

Table 97. Folkington's Latest Developments

Table 98. Fevertree Basic Information, Elderflower Tea Bag Manufacturing Base, Sales

Area and Its Competitors

Table 99. Fevertree Elderflower Tea Bag Product Portfolios and Specifications

Table 100. Fevertree Elderflower Tea Bag Sales (K Units), Revenue (\$ Million), Price

(US\$/Unit) and Gross Margin (2018-2023)

Table 101. Fevertree Main Business

Table 102. Fevertree Latest Developments

Table 103. TWINLAB Basic Information, Elderflower Tea Bag Manufacturing Base,

Sales Area and Its Competitors

Table 104. TWINLAB Elderflower Tea Bag Product Portfolios and Specifications

Table 105. TWINLAB Elderflower Tea Bag Sales (K Units), Revenue (\$ Million), Price

(US\$/Unit) and Gross Margin (2018-2023)



Table 106. TWINLAB Main Business

Table 107. TWINLAB Latest Developments

Table 108. Alkaloid AD Skopje Basic Information, Elderflower Tea Bag Manufacturing

Base, Sales Area and Its Competitors

Table 109. Alkaloid AD Skopje Elderflower Tea Bag Product Portfolios and

Specifications

Table 110. Alkaloid AD Skopje Elderflower Tea Bag Sales (K Units), Revenue (\$

Million), Price (US\$/Unit) and Gross Margin (2018-2023)

Table 111. Alkaloid AD Skopje Main Business

Table 112. Alkaloid AD Skopje Latest Developments

Table 113. Pukka Herbs Basic Information, Elderflower Tea Bag Manufacturing Base,

Sales Area and Its Competitors

Table 114. Pukka Herbs Elderflower Tea Bag Product Portfolios and Specifications

Table 115. Pukka Herbs Elderflower Tea Bag Sales (K Units), Revenue (\$ Million),

Price (US\$/Unit) and Gross Margin (2018-2023)

Table 116. Pukka Herbs Main Business

Table 117. Pukka Herbs Latest Developments

Table 118. Lucas Bols Amsterdam Basic Information, Elderflower Tea Bag

Manufacturing Base, Sales Area and Its Competitors

Table 119. Lucas Bols Amsterdam Elderflower Tea Bag Product Portfolios and

Specifications

Table 120. Lucas Bols Amsterdam Elderflower Tea Bag Sales (K Units), Revenue (\$

Million), Price (US\$/Unit) and Gross Margin (2018-2023)

Table 121. Lucas Bols Amsterdam Main Business

Table 122. Lucas Bols Amsterdam Latest Developments

Table 123. TEISSEIRE Basic Information, Elderflower Tea Bag Manufacturing Base,

Sales Area and Its Competitors

Table 124. TEISSEIRE Elderflower Tea Bag Product Portfolios and Specifications

Table 125. TEISSEIRE Elderflower Tea Bag Sales (K Units), Revenue (\$ Million), Price

(US\$/Unit) and Gross Margin (2018-2023)

Table 126. TEISSEIRE Main Business

Table 127. TEISSEIRE Latest Developments

Table 128. Avena Botanicals Basic Information, Elderflower Tea Bag Manufacturing

Base, Sales Area and Its Competitors

Table 129. Avena Botanicals Elderflower Tea Bag Product Portfolios and Specifications

Table 130. Avena Botanicals Elderflower Tea Bag Sales (K Units), Revenue (\$ Million),

Price (US\$/Unit) and Gross Margin (2018-2023)

Table 131. Avena Botanicals Main Business

Table 132. Avena Botanicals Latest Developments



Table 133. The Republic Of Tea Basic Information, Elderflower Tea Bag Manufacturing Base, Sales Area and Its Competitors

Table 134. The Republic Of Tea Elderflower Tea Bag Product Portfolios and Specifications

Table 135. The Republic Of Tea Elderflower Tea Bag Sales (K Units), Revenue (\$ Million), Price (US\$/Unit) and Gross Margin (2018-2023)

Table 136. The Republic Of Tea Main Business

Table 137. The Republic Of Tea Latest Developments

Table 138. Monin Basic Information, Elderflower Tea Bag Manufacturing Base, Sales Area and Its Competitors

Table 139. Monin Elderflower Tea Bag Product Portfolios and Specifications

Table 140. Monin Elderflower Tea Bag Sales (K Units), Revenue (\$ Million), Price (US\$/Unit) and Gross Margin (2018-2023)

Table 141. Monin Main Business

Table 142. Monin Latest Developments



List Of Figures

LIST OF FIGURES

- Figure 1. Picture of Elderflower Tea Bag
- Figure 2. Elderflower Tea Bag Report Years Considered
- Figure 3. Research Objectives
- Figure 4. Research Methodology
- Figure 5. Research Process and Data Source
- Figure 6. Global Elderflower Tea Bag Sales Growth Rate 2018-2029 (K Units)
- Figure 7. Global Elderflower Tea Bag Revenue Growth Rate 2018-2029 (\$ Millions)
- Figure 8. Elderflower Tea Bag Sales by Region (2018, 2022 & 2029) & (\$ Millions)
- Figure 9. Product Picture of Organic
- Figure 10. Product Picture of Traditional
- Figure 11. Global Elderflower Tea Bag Sales Market Share by Type in 2022
- Figure 12. Global Elderflower Tea Bag Revenue Market Share by Type (2018-2023)
- Figure 13. Elderflower Tea Bag Consumed in HoReCa
- Figure 14. Global Elderflower Tea Bag Market: HoReCa (2018-2023) & (K Units)
- Figure 15. Elderflower Tea Bag Consumed in Household
- Figure 16. Global Elderflower Tea Bag Market: Household (2018-2023) & (K Units)
- Figure 17. Global Elderflower Tea Bag Sales Market Share by Application (2022)
- Figure 18. Global Elderflower Tea Bag Revenue Market Share by Application in 2022
- Figure 19. Elderflower Tea Bag Sales Market by Company in 2022 (K Units)
- Figure 20. Global Elderflower Tea Bag Sales Market Share by Company in 2022
- Figure 21. Elderflower Tea Bag Revenue Market by Company in 2022 (\$ Million)
- Figure 22. Global Elderflower Tea Bag Revenue Market Share by Company in 2022
- Figure 23. Global Elderflower Tea Bag Sales Market Share by Geographic Region (2018-2023)
- Figure 24. Global Elderflower Tea Bag Revenue Market Share by Geographic Region in 2022
- Figure 25. Americas Elderflower Tea Bag Sales 2018-2023 (K Units)
- Figure 26. Americas Elderflower Tea Bag Revenue 2018-2023 (\$ Millions)
- Figure 27. APAC Elderflower Tea Bag Sales 2018-2023 (K Units)
- Figure 28. APAC Elderflower Tea Bag Revenue 2018-2023 (\$ Millions)
- Figure 29. Europe Elderflower Tea Bag Sales 2018-2023 (K Units)
- Figure 30. Europe Elderflower Tea Bag Revenue 2018-2023 (\$ Millions)
- Figure 31. Middle East & Africa Elderflower Tea Bag Sales 2018-2023 (K Units)
- Figure 32. Middle East & Africa Elderflower Tea Bag Revenue 2018-2023 (\$ Millions)
- Figure 33. Americas Elderflower Tea Bag Sales Market Share by Country in 2022



- Figure 34. Americas Elderflower Tea Bag Revenue Market Share by Country in 2022
- Figure 35. Americas Elderflower Tea Bag Sales Market Share by Type (2018-2023)
- Figure 36. Americas Elderflower Tea Bag Sales Market Share by Application (2018-2023)
- Figure 37. United States Elderflower Tea Bag Revenue Growth 2018-2023 (\$ Millions)
- Figure 38. Canada Elderflower Tea Bag Revenue Growth 2018-2023 (\$ Millions)
- Figure 39. Mexico Elderflower Tea Bag Revenue Growth 2018-2023 (\$ Millions)
- Figure 40. Brazil Elderflower Tea Bag Revenue Growth 2018-2023 (\$ Millions)
- Figure 41. APAC Elderflower Tea Bag Sales Market Share by Region in 2022
- Figure 42. APAC Elderflower Tea Bag Revenue Market Share by Regions in 2022
- Figure 43. APAC Elderflower Tea Bag Sales Market Share by Type (2018-2023)
- Figure 44. APAC Elderflower Tea Bag Sales Market Share by Application (2018-2023)
- Figure 45. China Elderflower Tea Bag Revenue Growth 2018-2023 (\$ Millions)
- Figure 46. Japan Elderflower Tea Bag Revenue Growth 2018-2023 (\$ Millions)
- Figure 47. South Korea Elderflower Tea Bag Revenue Growth 2018-2023 (\$ Millions)
- Figure 48. Southeast Asia Elderflower Tea Bag Revenue Growth 2018-2023 (\$ Millions)
- Figure 49. India Elderflower Tea Bag Revenue Growth 2018-2023 (\$ Millions)
- Figure 50. Australia Elderflower Tea Bag Revenue Growth 2018-2023 (\$ Millions)
- Figure 51. China Taiwan Elderflower Tea Bag Revenue Growth 2018-2023 (\$ Millions)
- Figure 52. Europe Elderflower Tea Bag Sales Market Share by Country in 2022
- Figure 53. Europe Elderflower Tea Bag Revenue Market Share by Country in 2022
- Figure 54. Europe Elderflower Tea Bag Sales Market Share by Type (2018-2023)
- Figure 55. Europe Elderflower Tea Bag Sales Market Share by Application (2018-2023)
- Figure 56. Germany Elderflower Tea Bag Revenue Growth 2018-2023 (\$ Millions)
- Figure 57. France Elderflower Tea Bag Revenue Growth 2018-2023 (\$ Millions)
- Figure 58. UK Elderflower Tea Bag Revenue Growth 2018-2023 (\$ Millions)
- Figure 59. Italy Elderflower Tea Bag Revenue Growth 2018-2023 (\$ Millions)
- Figure 60. Russia Elderflower Tea Bag Revenue Growth 2018-2023 (\$ Millions)
- Figure 61. Middle East & Africa Elderflower Tea Bag Sales Market Share by Country in 2022
- Figure 62. Middle East & Africa Elderflower Tea Bag Revenue Market Share by Country in 2022
- Figure 63. Middle East & Africa Elderflower Tea Bag Sales Market Share by Type (2018-2023)
- Figure 64. Middle East & Africa Elderflower Tea Bag Sales Market Share by Application (2018-2023)
- Figure 65. Egypt Elderflower Tea Bag Revenue Growth 2018-2023 (\$ Millions)
- Figure 66. South Africa Elderflower Tea Bag Revenue Growth 2018-2023 (\$ Millions)
- Figure 67. Israel Elderflower Tea Bag Revenue Growth 2018-2023 (\$ Millions)



- Figure 68. Turkey Elderflower Tea Bag Revenue Growth 2018-2023 (\$ Millions)
- Figure 69. GCC Country Elderflower Tea Bag Revenue Growth 2018-2023 (\$ Millions)
- Figure 70. Manufacturing Cost Structure Analysis of Elderflower Tea Bag in 2022
- Figure 71. Manufacturing Process Analysis of Elderflower Tea Bag
- Figure 72. Industry Chain Structure of Elderflower Tea Bag
- Figure 73. Channels of Distribution
- Figure 74. Global Elderflower Tea Bag Sales Market Forecast by Region (2024-2029)
- Figure 75. Global Elderflower Tea Bag Revenue Market Share Forecast by Region (2024-2029)
- Figure 76. Global Elderflower Tea Bag Sales Market Share Forecast by Type (2024-2029)
- Figure 77. Global Elderflower Tea Bag Revenue Market Share Forecast by Type (2024-2029)
- Figure 78. Global Elderflower Tea Bag Sales Market Share Forecast by Application (2024-2029)
- Figure 79. Global Elderflower Tea Bag Revenue Market Share Forecast by Application (2024-2029)



I would like to order

Product name: Global Elderflower Tea Bag Market Growth 2023-2029
Product link: https://marketpublishers.com/r/G6C269BF273FEN.html

Price: US\$ 3,660.00 (Single User License / Electronic Delivery)

If you want to order Corporate License or Hard Copy, please, contact our Customer

Service:

info@marketpublishers.com

Payment

To pay by Credit Card (Visa, MasterCard, American Express, PayPal), please, click button on product page https://marketpublishers.com/r/G6C269BF273FEN.html

To pay by Wire Transfer, please, fill in your contact details in the form below:

First name:	
Last name:	
Email:	
Company:	
Address:	
City:	
Zip code:	
Country:	
Tel:	
Fax:	
Your message:	
	**All fields are required
	Custumer signature

& Conditions at https://marketpublishers.com/docs/terms.html

Please, note that by ordering from marketpublishers.com you are agreeing to our Terms

To place an order via fax simply print this form, fill in the information below and fax the completed form to +44 20 7900 3970