

# Global Elastomeric House Paint Market Growth 2023-2029

https://marketpublishers.com/r/G3191755CE39EN.html

Date: August 2023

Pages: 128

Price: US\$ 3,660.00 (Single User License)

ID: G3191755CE39EN

#### **Abstracts**

The report requires updating with new data and is sent in 48 hours after order is placed.

According to our (LP Info Research) latest study, the global Elastomeric House Paint market size was valued at US\$ million in 2022. With growing demand in downstream market and recovery from influence of COVID-19 and the Russia-Ukraine War, the Elastomeric House Paint is forecast to a readjusted size of US\$ million by 2029 with a CAGR of % during review period.

The research report highlights the growth potential of the global Elastomeric House Paint market. With recovery from influence of COVID-19 and the Russia-Ukraine War, Elastomeric House Paint are expected to show stable growth in the future market. However, product differentiation, reducing costs, and supply chain optimization remain crucial for the widespread adoption of Elastomeric House Paint. Market players need to invest in research and development, forge strategic partnerships, and align their offerings with evolving consumer preferences to capitalize on the immense opportunities presented by the Elastomeric House Paint market.

#### Key Features:

The report on Elastomeric House Paint market reflects various aspects and provide valuable insights into the industry.

Market Size and Growth: The research report provide an overview of the current size and growth of the Elastomeric House Paint market. It may include historical data, market segmentation by Type (e.g., Acrylic, Silicone), and regional breakdowns.



Market Drivers and Challenges: The report can identify and analyse the factors driving the growth of the Elastomeric House Paint market, such as government regulations, environmental concerns, technological advancements, and changing consumer preferences. It can also highlight the challenges faced by the industry, including infrastructure limitations, range anxiety, and high upfront costs.

Competitive Landscape: The research report provides analysis of the competitive landscape within the Elastomeric House Paint market. It includes profiles of key players, their market share, strategies, and product offerings. The report can also highlight emerging players and their potential impact on the market.

Technological Developments: The research report can delve into the latest technological developments in the Elastomeric House Paint industry. This include advancements in Elastomeric House Paint technology, Elastomeric House Paint new entrants, Elastomeric House Paint new investment, and other innovations that are shaping the future of Elastomeric House Paint.

Downstream Procumbent Preference: The report can shed light on customer procumbent behaviour and adoption trends in the Elastomeric House Paint market. It includes factors influencing customer 'purchasing decisions, preferences for Elastomeric House Paint product.

Government Policies and Incentives: The research report analyse the impact of government policies and incentives on the Elastomeric House Paint market. This may include an assessment of regulatory frameworks, subsidies, tax incentives, and other measures aimed at promoting Elastomeric House Paint market. The report also evaluates the effectiveness of these policies in driving market growth.

Environmental Impact and Sustainability: The research report assess the environmental impact and sustainability aspects of the Elastomeric House Paint market.

Market Forecasts and Future Outlook: Based on the analysis conducted, the research report provide market forecasts and outlook for the Elastomeric House Paint industry. This includes projections of market size, growth rates, regional trends, and predictions on technological advancements and policy developments.

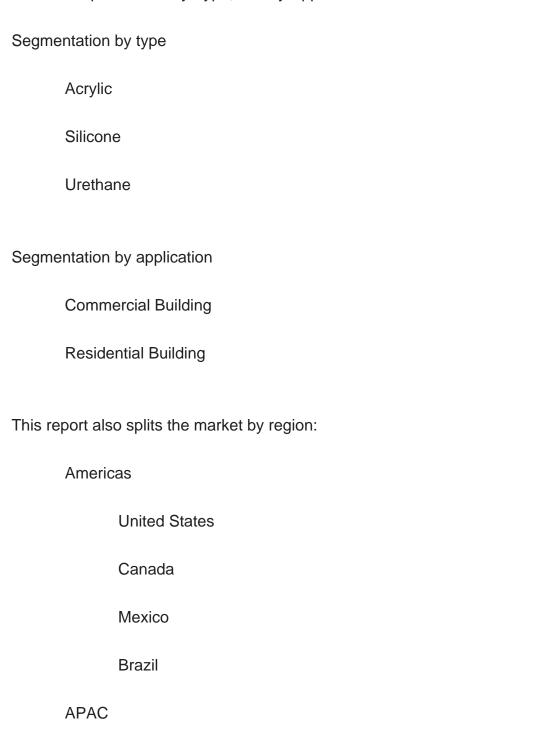
Recommendations and Opportunities: The report conclude with recommendations for industry stakeholders, policymakers, and investors. It highlights potential opportunities for market players to capitalize on emerging trends, overcome challenges, and



contribute to the growth and development of the Elastomeric House Paint market.

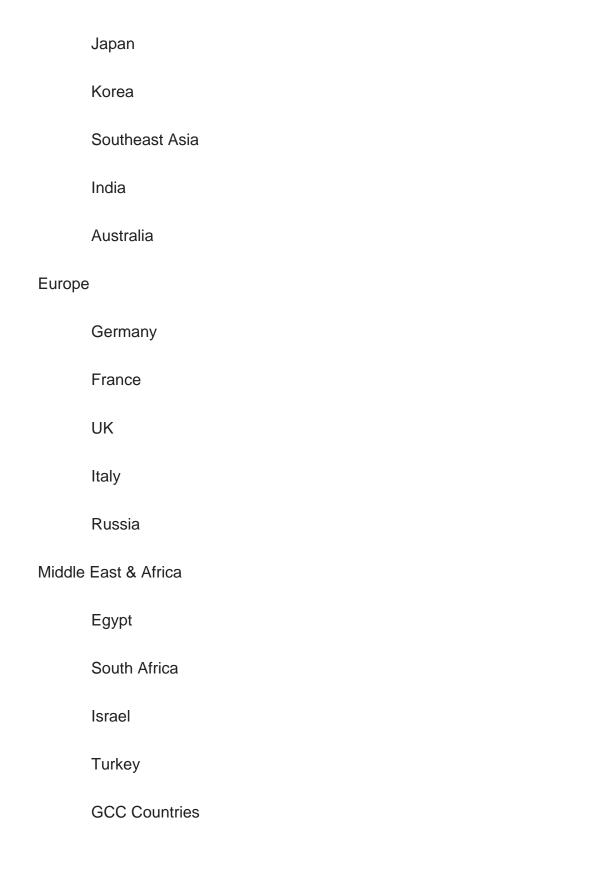
Market Segmentation:

Elastomeric House Paint market is split by Type and by Application. For the period 2018-2029, the growth among segments provides accurate calculations and forecasts for consumption value by Type, and by Application in terms of volume and value.



China





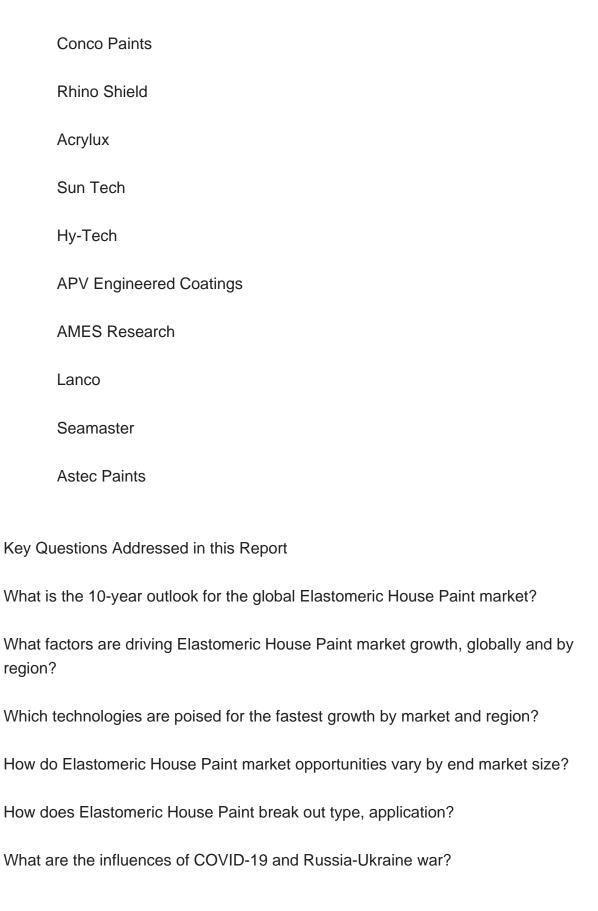
The below companies that are profiled have been selected based on inputs gathered from primary experts and analyzing the company's coverage, product portfolio, its market penetration.



Sherwin-Williams

Chorwin Williams
Behr
PPG
Benjamin Moore
Dunn-Edwards
Benjamim Moore
Rodda
Life Specialty Coating
San Marco
Dunn Edwards
Valspar
Sherwin Williams
PPG Paints
Gardner Coatings
Nippon Paint
Glidden
Davies Paints
Dryvit
IMPA
Constro Chem







#### **Contents**

#### 1 SCOPE OF THE REPORT

- 1.1 Market Introduction
- 1.2 Years Considered
- 1.3 Research Objectives
- 1.4 Market Research Methodology
- 1.5 Research Process and Data Source
- 1.6 Economic Indicators
- 1.7 Currency Considered
- 1.8 Market Estimation Caveats

#### **2 EXECUTIVE SUMMARY**

- 2.1 World Market Overview
  - 2.1.1 Global Elastomeric House Paint Annual Sales 2018-2029
- 2.1.2 World Current & Future Analysis for Elastomeric House Paint by Geographic Region, 2018, 2022 & 2029
- 2.1.3 World Current & Future Analysis for Elastomeric House Paint by Country/Region, 2018, 2022 & 2029
- 2.2 Elastomeric House Paint Segment by Type
  - 2.2.1 Acrylic
  - 2.2.2 Silicone
  - 2.2.3 Urethane
- 2.3 Elastomeric House Paint Sales by Type
  - 2.3.1 Global Elastomeric House Paint Sales Market Share by Type (2018-2023)
- 2.3.2 Global Elastomeric House Paint Revenue and Market Share by Type (2018-2023)
  - 2.3.3 Global Elastomeric House Paint Sale Price by Type (2018-2023)
- 2.4 Elastomeric House Paint Segment by Application
  - 2.4.1 Commercial Building
  - 2.4.2 Residential Building
- 2.5 Elastomeric House Paint Sales by Application
  - 2.5.1 Global Elastomeric House Paint Sale Market Share by Application (2018-2023)
- 2.5.2 Global Elastomeric House Paint Revenue and Market Share by Application (2018-2023)
- 2.5.3 Global Elastomeric House Paint Sale Price by Application (2018-2023)



#### 3 GLOBAL ELASTOMERIC HOUSE PAINT BY COMPANY

- 3.1 Global Elastomeric House Paint Breakdown Data by Company
  - 3.1.1 Global Elastomeric House Paint Annual Sales by Company (2018-2023)
  - 3.1.2 Global Elastomeric House Paint Sales Market Share by Company (2018-2023)
- 3.2 Global Elastomeric House Paint Annual Revenue by Company (2018-2023)
  - 3.2.1 Global Elastomeric House Paint Revenue by Company (2018-2023)
- 3.2.2 Global Elastomeric House Paint Revenue Market Share by Company (2018-2023)
- 3.3 Global Elastomeric House Paint Sale Price by Company
- 3.4 Key Manufacturers Elastomeric House Paint Producing Area Distribution, Sales Area, Product Type
  - 3.4.1 Key Manufacturers Elastomeric House Paint Product Location Distribution
  - 3.4.2 Players Elastomeric House Paint Products Offered
- 3.5 Market Concentration Rate Analysis
  - 3.5.1 Competition Landscape Analysis
  - 3.5.2 Concentration Ratio (CR3, CR5 and CR10) & (2018-2023)
- 3.6 New Products and Potential Entrants
- 3.7 Mergers & Acquisitions, Expansion

# 4 WORLD HISTORIC REVIEW FOR ELASTOMERIC HOUSE PAINT BY GEOGRAPHIC REGION

- 4.1 World Historic Elastomeric House Paint Market Size by Geographic Region (2018-2023)
- 4.1.1 Global Elastomeric House Paint Annual Sales by Geographic Region (2018-2023)
- 4.1.2 Global Elastomeric House Paint Annual Revenue by Geographic Region (2018-2023)
- 4.2 World Historic Elastomeric House Paint Market Size by Country/Region (2018-2023)
- 4.2.1 Global Elastomeric House Paint Annual Sales by Country/Region (2018-2023)
- 4.2.2 Global Elastomeric House Paint Annual Revenue by Country/Region (2018-2023)
- 4.3 Americas Elastomeric House Paint Sales Growth
- 4.4 APAC Elastomeric House Paint Sales Growth
- 4.5 Europe Elastomeric House Paint Sales Growth
- 4.6 Middle East & Africa Elastomeric House Paint Sales Growth

#### **5 AMERICAS**



- 5.1 Americas Elastomeric House Paint Sales by Country
  - 5.1.1 Americas Elastomeric House Paint Sales by Country (2018-2023)
  - 5.1.2 Americas Elastomeric House Paint Revenue by Country (2018-2023)
- 5.2 Americas Elastomeric House Paint Sales by Type
- 5.3 Americas Elastomeric House Paint Sales by Application
- 5.4 United States
- 5.5 Canada
- 5.6 Mexico
- 5.7 Brazil

#### 6 APAC

- 6.1 APAC Elastomeric House Paint Sales by Region
  - 6.1.1 APAC Elastomeric House Paint Sales by Region (2018-2023)
  - 6.1.2 APAC Elastomeric House Paint Revenue by Region (2018-2023)
- 6.2 APAC Elastomeric House Paint Sales by Type
- 6.3 APAC Elastomeric House Paint Sales by Application
- 6.4 China
- 6.5 Japan
- 6.6 South Korea
- 6.7 Southeast Asia
- 6.8 India
- 6.9 Australia
- 6.10 China Taiwan

#### **7 EUROPE**

- 7.1 Europe Elastomeric House Paint by Country
- 7.1.1 Europe Elastomeric House Paint Sales by Country (2018-2023)
- 7.1.2 Europe Elastomeric House Paint Revenue by Country (2018-2023)
- 7.2 Europe Elastomeric House Paint Sales by Type
- 7.3 Europe Elastomeric House Paint Sales by Application
- 7.4 Germany
- 7.5 France
- 7.6 UK
- 7.7 Italy
- 7.8 Russia



#### **8 MIDDLE EAST & AFRICA**

- 8.1 Middle East & Africa Elastomeric House Paint by Country
  - 8.1.1 Middle East & Africa Elastomeric House Paint Sales by Country (2018-2023)
- 8.1.2 Middle East & Africa Elastomeric House Paint Revenue by Country (2018-2023)
- 8.2 Middle East & Africa Elastomeric House Paint Sales by Type
- 8.3 Middle East & Africa Elastomeric House Paint Sales by Application
- 8.4 Egypt
- 8.5 South Africa
- 8.6 Israel
- 8.7 Turkey
- 8.8 GCC Countries

#### 9 MARKET DRIVERS, CHALLENGES AND TRENDS

- 9.1 Market Drivers & Growth Opportunities
- 9.2 Market Challenges & Risks
- 9.3 Industry Trends

#### 10 MANUFACTURING COST STRUCTURE ANALYSIS

- 10.1 Raw Material and Suppliers
- 10.2 Manufacturing Cost Structure Analysis of Elastomeric House Paint
- 10.3 Manufacturing Process Analysis of Elastomeric House Paint
- 10.4 Industry Chain Structure of Elastomeric House Paint

#### 11 MARKETING, DISTRIBUTORS AND CUSTOMER

- 11.1 Sales Channel
  - 11.1.1 Direct Channels
  - 11.1.2 Indirect Channels
- 11.2 Elastomeric House Paint Distributors
- 11.3 Elastomeric House Paint Customer

# 12 WORLD FORECAST REVIEW FOR ELASTOMERIC HOUSE PAINT BY GEOGRAPHIC REGION

- 12.1 Global Elastomeric House Paint Market Size Forecast by Region
- 12.1.1 Global Elastomeric House Paint Forecast by Region (2024-2029)



- 12.1.2 Global Elastomeric House Paint Annual Revenue Forecast by Region (2024-2029)
- 12.2 Americas Forecast by Country
- 12.3 APAC Forecast by Region
- 12.4 Europe Forecast by Country
- 12.5 Middle East & Africa Forecast by Country
- 12.6 Global Elastomeric House Paint Forecast by Type
- 12.7 Global Elastomeric House Paint Forecast by Application

#### 13 KEY PLAYERS ANALYSIS

- 13.1 Sherwin-Williams
  - 13.1.1 Sherwin-Williams Company Information
- 13.1.2 Sherwin-Williams Elastomeric House Paint Product Portfolios and

#### **Specifications**

- 13.1.3 Sherwin-Williams Elastomeric House Paint Sales, Revenue, Price and Gross Margin (2018-2023)
  - 13.1.4 Sherwin-Williams Main Business Overview
  - 13.1.5 Sherwin-Williams Latest Developments
- 13.2 Behr
  - 13.2.1 Behr Company Information
  - 13.2.2 Behr Elastomeric House Paint Product Portfolios and Specifications
- 13.2.3 Behr Elastomeric House Paint Sales, Revenue, Price and Gross Margin (2018-2023)
  - 13.2.4 Behr Main Business Overview
  - 13.2.5 Behr Latest Developments
- 13.3 PPG
  - 13.3.1 PPG Company Information
  - 13.3.2 PPG Elastomeric House Paint Product Portfolios and Specifications
- 13.3.3 PPG Elastomeric House Paint Sales, Revenue, Price and Gross Margin (2018-2023)
  - 13.3.4 PPG Main Business Overview
  - 13.3.5 PPG Latest Developments
- 13.4 Benjamin Moore
  - 13.4.1 Benjamin Moore Company Information
  - 13.4.2 Benjamin Moore Elastomeric House Paint Product Portfolios and Specifications
- 13.4.3 Benjamin Moore Elastomeric House Paint Sales, Revenue, Price and Gross Margin (2018-2023)
- 13.4.4 Benjamin Moore Main Business Overview



- 13.4.5 Benjamin Moore Latest Developments
- 13.5 Dunn-Edwards
  - 13.5.1 Dunn-Edwards Company Information
  - 13.5.2 Dunn-Edwards Elastomeric House Paint Product Portfolios and Specifications
- 13.5.3 Dunn-Edwards Elastomeric House Paint Sales, Revenue, Price and Gross Margin (2018-2023)
  - 13.5.4 Dunn-Edwards Main Business Overview
  - 13.5.5 Dunn-Edwards Latest Developments
- 13.6 Benjamim Moore
  - 13.6.1 Benjamim Moore Company Information
  - 13.6.2 Benjamim Moore Elastomeric House Paint Product Portfolios and Specifications
- 13.6.3 Benjamim Moore Elastomeric House Paint Sales, Revenue, Price and Gross Margin (2018-2023)
  - 13.6.4 Benjamim Moore Main Business Overview
  - 13.6.5 Benjamim Moore Latest Developments
- 13.7 Rodda
  - 13.7.1 Rodda Company Information
  - 13.7.2 Rodda Elastomeric House Paint Product Portfolios and Specifications
- 13.7.3 Rodda Elastomeric House Paint Sales, Revenue, Price and Gross Margin (2018-2023)
  - 13.7.4 Rodda Main Business Overview
  - 13.7.5 Rodda Latest Developments
- 13.8 Life Specialty Coating
  - 13.8.1 Life Specialty Coating Company Information
- 13.8.2 Life Specialty Coating Elastomeric House Paint Product Portfolios and Specifications
- 13.8.3 Life Specialty Coating Elastomeric House Paint Sales, Revenue, Price and Gross Margin (2018-2023)
  - 13.8.4 Life Specialty Coating Main Business Overview
  - 13.8.5 Life Specialty Coating Latest Developments
- 13.9 San Marco
  - 13.9.1 San Marco Company Information
  - 13.9.2 San Marco Elastomeric House Paint Product Portfolios and Specifications
- 13.9.3 San Marco Elastomeric House Paint Sales, Revenue, Price and Gross Margin (2018-2023)
  - 13.9.4 San Marco Main Business Overview
  - 13.9.5 San Marco Latest Developments
- 13.10 Dunn Edwards
- 13.10.1 Dunn Edwards Company Information



- 13.10.2 Dunn Edwards Elastomeric House Paint Product Portfolios and Specifications
- 13.10.3 Dunn Edwards Elastomeric House Paint Sales, Revenue, Price and Gross Margin (2018-2023)
  - 13.10.4 Dunn Edwards Main Business Overview
  - 13.10.5 Dunn Edwards Latest Developments
- 13.11 Valspar
  - 13.11.1 Valspar Company Information
  - 13.11.2 Valspar Elastomeric House Paint Product Portfolios and Specifications
- 13.11.3 Valspar Elastomeric House Paint Sales, Revenue, Price and Gross Margin (2018-2023)
  - 13.11.4 Valspar Main Business Overview
  - 13.11.5 Valspar Latest Developments
- 13.12 Sherwin Williams
  - 13.12.1 Sherwin Williams Company Information
- 13.12.2 Sherwin Williams Elastomeric House Paint Product Portfolios and

#### Specifications

- 13.12.3 Sherwin Williams Elastomeric House Paint Sales, Revenue, Price and Gross Margin (2018-2023)
  - 13.12.4 Sherwin Williams Main Business Overview
  - 13.12.5 Sherwin Williams Latest Developments
- 13.13 PPG Paints
  - 13.13.1 PPG Paints Company Information
  - 13.13.2 PPG Paints Elastomeric House Paint Product Portfolios and Specifications
- 13.13.3 PPG Paints Elastomeric House Paint Sales, Revenue, Price and Gross Margin (2018-2023)
  - 13.13.4 PPG Paints Main Business Overview
  - 13.13.5 PPG Paints Latest Developments
- 13.14 Gardner Coatings
  - 13.14.1 Gardner Coatings Company Information
  - 13.14.2 Gardner Coatings Elastomeric House Paint Product Portfolios and

#### **Specifications**

- 13.14.3 Gardner Coatings Elastomeric House Paint Sales, Revenue, Price and Gross Margin (2018-2023)
  - 13.14.4 Gardner Coatings Main Business Overview
  - 13.14.5 Gardner Coatings Latest Developments
- 13.15 Nippon Paint
  - 13.15.1 Nippon Paint Company Information
  - 13.15.2 Nippon Paint Elastomeric House Paint Product Portfolios and Specifications
  - 13.15.3 Nippon Paint Elastomeric House Paint Sales, Revenue, Price and Gross



#### Margin (2018-2023)

- 13.15.4 Nippon Paint Main Business Overview
- 13.15.5 Nippon Paint Latest Developments
- 13.16 Glidden
  - 13.16.1 Glidden Company Information
  - 13.16.2 Glidden Elastomeric House Paint Product Portfolios and Specifications
- 13.16.3 Glidden Elastomeric House Paint Sales, Revenue, Price and Gross Margin (2018-2023)
  - 13.16.4 Glidden Main Business Overview
  - 13.16.5 Glidden Latest Developments
- 13.17 Davies Paints
  - 13.17.1 Davies Paints Company Information
  - 13.17.2 Davies Paints Elastomeric House Paint Product Portfolios and Specifications
- 13.17.3 Davies Paints Elastomeric House Paint Sales, Revenue, Price and Gross Margin (2018-2023)
  - 13.17.4 Davies Paints Main Business Overview
  - 13.17.5 Davies Paints Latest Developments
- 13.18 Dryvit
  - 13.18.1 Dryvit Company Information
  - 13.18.2 Dryvit Elastomeric House Paint Product Portfolios and Specifications
- 13.18.3 Dryvit Elastomeric House Paint Sales, Revenue, Price and Gross Margin (2018-2023)
  - 13.18.4 Dryvit Main Business Overview
  - 13.18.5 Dryvit Latest Developments
- 13.19 IMPA
  - 13.19.1 IMPA Company Information
  - 13.19.2 IMPA Elastomeric House Paint Product Portfolios and Specifications
- 13.19.3 IMPA Elastomeric House Paint Sales, Revenue, Price and Gross Margin (2018-2023)
  - 13.19.4 IMPA Main Business Overview
  - 13.19.5 IMPA Latest Developments
- 13.20 Constro Chem
  - 13.20.1 Constro Chem Company Information
  - 13.20.2 Constro Chem Elastomeric House Paint Product Portfolios and Specifications
- 13.20.3 Constro Chem Elastomeric House Paint Sales, Revenue, Price and Gross
- Margin (2018-2023)
  - 13.20.4 Constro Chem Main Business Overview
  - 13.20.5 Constro Chem Latest Developments
- 13.21 Conco Paints



- 13.21.1 Conco Paints Company Information
- 13.21.2 Conco Paints Elastomeric House Paint Product Portfolios and Specifications
- 13.21.3 Conco Paints Elastomeric House Paint Sales, Revenue, Price and Gross Margin (2018-2023)
  - 13.21.4 Conco Paints Main Business Overview
  - 13.21.5 Conco Paints Latest Developments
- 13.22 Rhino Shield
  - 13.22.1 Rhino Shield Company Information
  - 13.22.2 Rhino Shield Elastomeric House Paint Product Portfolios and Specifications
- 13.22.3 Rhino Shield Elastomeric House Paint Sales, Revenue, Price and Gross Margin (2018-2023)
  - 13.22.4 Rhino Shield Main Business Overview
- 13.22.5 Rhino Shield Latest Developments
- 13.23 Acrylux
  - 13.23.1 Acrylux Company Information
  - 13.23.2 Acrylux Elastomeric House Paint Product Portfolios and Specifications
- 13.23.3 Acrylux Elastomeric House Paint Sales, Revenue, Price and Gross Margin (2018-2023)
  - 13.23.4 Acrylux Main Business Overview
  - 13.23.5 Acrylux Latest Developments
- 13.24 Sun Tech
  - 13.24.1 Sun Tech Company Information
  - 13.24.2 Sun Tech Elastomeric House Paint Product Portfolios and Specifications
- 13.24.3 Sun Tech Elastomeric House Paint Sales, Revenue, Price and Gross Margin (2018-2023)
  - 13.24.4 Sun Tech Main Business Overview
  - 13.24.5 Sun Tech Latest Developments
- 13.25 Hy-Tech
  - 13.25.1 Hy-Tech Company Information
  - 13.25.2 Hy-Tech Elastomeric House Paint Product Portfolios and Specifications
- 13.25.3 Hy-Tech Elastomeric House Paint Sales, Revenue, Price and Gross Margin (2018-2023)
  - 13.25.4 Hy-Tech Main Business Overview
  - 13.25.5 Hy-Tech Latest Developments
- 13.26 APV Engineered Coatings
  - 13.26.1 APV Engineered Coatings Company Information
- 13.26.2 APV Engineered Coatings Elastomeric House Paint Product Portfolios and Specifications
  - 13.26.3 APV Engineered Coatings Elastomeric House Paint Sales, Revenue, Price



#### and Gross Margin (2018-2023)

- 13.26.4 APV Engineered Coatings Main Business Overview
- 13.26.5 APV Engineered Coatings Latest Developments
- 13.27 AMES Research
- 13.27.1 AMES Research Company Information
- 13.27.2 AMES Research Elastomeric House Paint Product Portfolios and

#### Specifications

- 13.27.3 AMES Research Elastomeric House Paint Sales, Revenue, Price and Gross Margin (2018-2023)
  - 13.27.4 AMES Research Main Business Overview
  - 13.27.5 AMES Research Latest Developments
- 13.28 Lanco
  - 13.28.1 Lanco Company Information
  - 13.28.2 Lanco Elastomeric House Paint Product Portfolios and Specifications
- 13.28.3 Lanco Elastomeric House Paint Sales, Revenue, Price and Gross Margin (2018-2023)
  - 13.28.4 Lanco Main Business Overview
  - 13.28.5 Lanco Latest Developments
- 13.29 Seamaster
  - 13.29.1 Seamaster Company Information
  - 13.29.2 Seamaster Elastomeric House Paint Product Portfolios and Specifications
- 13.29.3 Seamaster Elastomeric House Paint Sales, Revenue, Price and Gross Margin (2018-2023)
  - 13.29.4 Seamaster Main Business Overview
  - 13.29.5 Seamaster Latest Developments
- 13.30 Astec Paints
  - 13.30.1 Astec Paints Company Information
  - 13.30.2 Astec Paints Elastomeric House Paint Product Portfolios and Specifications
- 13.30.3 Astec Paints Elastomeric House Paint Sales, Revenue, Price and Gross
- Margin (2018-2023)
  - 13.30.4 Astec Paints Main Business Overview
  - 13.30.5 Astec Paints Latest Developments

#### 14 RESEARCH FINDINGS AND CONCLUSION



#### **List Of Tables**

#### LIST OF TABLES

- Table 1. Elastomeric House Paint Annual Sales CAGR by Geographic Region (2018, 2022 & 2029) & (\$ millions)
- Table 2. Elastomeric House Paint Annual Sales CAGR by Country/Region (2018, 2022 & 2029) & (\$ millions)
- Table 3. Major Players of Acrylic
- Table 4. Major Players of Silicone
- Table 5. Major Players of Urethane
- Table 6. Global Elastomeric House Paint Sales by Type (2018-2023) & (Tons)
- Table 7. Global Elastomeric House Paint Sales Market Share by Type (2018-2023)
- Table 8. Global Elastomeric House Paint Revenue by Type (2018-2023) & (\$ million)
- Table 9. Global Elastomeric House Paint Revenue Market Share by Type (2018-2023)
- Table 10. Global Elastomeric House Paint Sale Price by Type (2018-2023) & (US\$/Ton)
- Table 11. Global Elastomeric House Paint Sales by Application (2018-2023) & (Tons)
- Table 12. Global Elastomeric House Paint Sales Market Share by Application (2018-2023)
- Table 13. Global Elastomeric House Paint Revenue by Application (2018-2023)
- Table 14. Global Elastomeric House Paint Revenue Market Share by Application (2018-2023)
- Table 15. Global Elastomeric House Paint Sale Price by Application (2018-2023) & (US\$/Ton)
- Table 16. Global Elastomeric House Paint Sales by Company (2018-2023) & (Tons)
- Table 17. Global Elastomeric House Paint Sales Market Share by Company (2018-2023)
- Table 18. Global Elastomeric House Paint Revenue by Company (2018-2023) (\$ Millions)
- Table 19. Global Elastomeric House Paint Revenue Market Share by Company (2018-2023)
- Table 20. Global Elastomeric House Paint Sale Price by Company (2018-2023) & (US\$/Ton)
- Table 21. Key Manufacturers Elastomeric House Paint Producing Area Distribution and Sales Area
- Table 22. Players Elastomeric House Paint Products Offered
- Table 23. Elastomeric House Paint Concentration Ratio (CR3, CR5 and CR10) & (2018-2023)
- Table 24. New Products and Potential Entrants



- Table 25. Mergers & Acquisitions, Expansion
- Table 26. Global Elastomeric House Paint Sales by Geographic Region (2018-2023) & (Tons)
- Table 27. Global Elastomeric House Paint Sales Market Share Geographic Region (2018-2023)
- Table 28. Global Elastomeric House Paint Revenue by Geographic Region (2018-2023) & (\$ millions)
- Table 29. Global Elastomeric House Paint Revenue Market Share by Geographic Region (2018-2023)
- Table 30. Global Elastomeric House Paint Sales by Country/Region (2018-2023) & (Tons)
- Table 31. Global Elastomeric House Paint Sales Market Share by Country/Region (2018-2023)
- Table 32. Global Elastomeric House Paint Revenue by Country/Region (2018-2023) & (\$ millions)
- Table 33. Global Elastomeric House Paint Revenue Market Share by Country/Region (2018-2023)
- Table 34. Americas Elastomeric House Paint Sales by Country (2018-2023) & (Tons)
- Table 35. Americas Elastomeric House Paint Sales Market Share by Country (2018-2023)
- Table 36. Americas Elastomeric House Paint Revenue by Country (2018-2023) & (\$ Millions)
- Table 37. Americas Elastomeric House Paint Revenue Market Share by Country (2018-2023)
- Table 38. Americas Elastomeric House Paint Sales by Type (2018-2023) & (Tons)
- Table 39. Americas Elastomeric House Paint Sales by Application (2018-2023) & (Tons)
- Table 40. APAC Elastomeric House Paint Sales by Region (2018-2023) & (Tons)
- Table 41. APAC Elastomeric House Paint Sales Market Share by Region (2018-2023)
- Table 42. APAC Elastomeric House Paint Revenue by Region (2018-2023) & (\$ Millions)
- Table 43. APAC Elastomeric House Paint Revenue Market Share by Region (2018-2023)
- Table 44. APAC Elastomeric House Paint Sales by Type (2018-2023) & (Tons)
- Table 45. APAC Elastomeric House Paint Sales by Application (2018-2023) & (Tons)
- Table 46. Europe Elastomeric House Paint Sales by Country (2018-2023) & (Tons)
- Table 47. Europe Elastomeric House Paint Sales Market Share by Country (2018-2023)
- Table 48. Europe Elastomeric House Paint Revenue by Country (2018-2023) & (\$ Millions)
- Table 49. Europe Elastomeric House Paint Revenue Market Share by Country



(2018-2023)

Table 50. Europe Elastomeric House Paint Sales by Type (2018-2023) & (Tons)

Table 51. Europe Elastomeric House Paint Sales by Application (2018-2023) & (Tons)

Table 52. Middle East & Africa Elastomeric House Paint Sales by Country (2018-2023) & (Tons)

Table 53. Middle East & Africa Elastomeric House Paint Sales Market Share by Country (2018-2023)

Table 54. Middle East & Africa Elastomeric House Paint Revenue by Country (2018-2023) & (\$ Millions)

Table 55. Middle East & Africa Elastomeric House Paint Revenue Market Share by Country (2018-2023)

Table 56. Middle East & Africa Elastomeric House Paint Sales by Type (2018-2023) & (Tons)

Table 57. Middle East & Africa Elastomeric House Paint Sales by Application (2018-2023) & (Tons)

Table 58. Key Market Drivers & Growth Opportunities of Elastomeric House Paint

Table 59. Key Market Challenges & Risks of Elastomeric House Paint

Table 60. Key Industry Trends of Elastomeric House Paint

Table 61. Elastomeric House Paint Raw Material

Table 62. Key Suppliers of Raw Materials

Table 63. Elastomeric House Paint Distributors List

Table 64. Elastomeric House Paint Customer List

Table 65. Global Elastomeric House Paint Sales Forecast by Region (2024-2029) & (Tons)

Table 66. Global Elastomeric House Paint Revenue Forecast by Region (2024-2029) & (\$ millions)

Table 67. Americas Elastomeric House Paint Sales Forecast by Country (2024-2029) & (Tons)

Table 68. Americas Elastomeric House Paint Revenue Forecast by Country (2024-2029) & (\$ millions)

Table 69. APAC Elastomeric House Paint Sales Forecast by Region (2024-2029) & (Tons)

Table 70. APAC Elastomeric House Paint Revenue Forecast by Region (2024-2029) & (\$ millions)

Table 71. Europe Elastomeric House Paint Sales Forecast by Country (2024-2029) & (Tons)

Table 72. Europe Elastomeric House Paint Revenue Forecast by Country (2024-2029) & (\$ millions)

Table 73. Middle East & Africa Elastomeric House Paint Sales Forecast by Country



(2024-2029) & (Tons)

Table 74. Middle East & Africa Elastomeric House Paint Revenue Forecast by Country (2024-2029) & (\$ millions)

Table 75. Global Elastomeric House Paint Sales Forecast by Type (2024-2029) & (Tons)

Table 76. Global Elastomeric House Paint Revenue Forecast by Type (2024-2029) & (\$ Millions)

Table 77. Global Elastomeric House Paint Sales Forecast by Application (2024-2029) & (Tons)

Table 78. Global Elastomeric House Paint Revenue Forecast by Application (2024-2029) & (\$ Millions)

Table 79. Sherwin-Williams Basic Information, Elastomeric House Paint Manufacturing Base, Sales Area and Its Competitors

Table 80. Sherwin-Williams Elastomeric House Paint Product Portfolios and Specifications

Table 81. Sherwin-Williams Elastomeric House Paint Sales (Tons), Revenue (\$ Million), Price (US\$/Ton) and Gross Margin (2018-2023)

Table 82. Sherwin-Williams Main Business

Table 83. Sherwin-Williams Latest Developments

Table 84. Behr Basic Information, Elastomeric House Paint Manufacturing Base, Sales Area and Its Competitors

Table 85. Behr Elastomeric House Paint Product Portfolios and Specifications

Table 86. Behr Elastomeric House Paint Sales (Tons), Revenue (\$ Million), Price (US\$/Ton) and Gross Margin (2018-2023)

Table 87. Behr Main Business

Table 88. Behr Latest Developments

Table 89. PPG Basic Information, Elastomeric House Paint Manufacturing Base, Sales Area and Its Competitors

Table 90. PPG Elastomeric House Paint Product Portfolios and Specifications

Table 91. PPG Elastomeric House Paint Sales (Tons), Revenue (\$ Million), Price (US\$/Ton) and Gross Margin (2018-2023)

Table 92. PPG Main Business

Table 93. PPG Latest Developments

Table 94. Benjamin Moore Basic Information, Elastomeric House Paint Manufacturing Base, Sales Area and Its Competitors

Table 95. Benjamin Moore Elastomeric House Paint Product Portfolios and Specifications

Table 96. Benjamin Moore Elastomeric House Paint Sales (Tons), Revenue (\$ Million), Price (US\$/Ton) and Gross Margin (2018-2023)



Table 97. Benjamin Moore Main Business

Table 98. Benjamin Moore Latest Developments

Table 99. Dunn-Edwards Basic Information, Elastomeric House Paint Manufacturing

Base, Sales Area and Its Competitors

Table 100. Dunn-Edwards Elastomeric House Paint Product Portfolios and Specifications

Table 101. Dunn-Edwards Elastomeric House Paint Sales (Tons), Revenue (\$ Million),

Price (US\$/Ton) and Gross Margin (2018-2023)

Table 102. Dunn-Edwards Main Business

Table 103. Dunn-Edwards Latest Developments

Table 104. Benjamim Moore Basic Information, Elastomeric House Paint Manufacturing

Base, Sales Area and Its Competitors

Table 105. Benjamim Moore Elastomeric House Paint Product Portfolios and Specifications

Table 106. Benjamim Moore Elastomeric House Paint Sales (Tons), Revenue (\$

Million), Price (US\$/Ton) and Gross Margin (2018-2023)

Table 107. Benjamim Moore Main Business

Table 108. Benjamim Moore Latest Developments

Table 109. Rodda Basic Information, Elastomeric House Paint Manufacturing Base,

Sales Area and Its Competitors

Table 110. Rodda Elastomeric House Paint Product Portfolios and Specifications

Table 111. Rodda Elastomeric House Paint Sales (Tons), Revenue (\$ Million), Price

(US\$/Ton) and Gross Margin (2018-2023)

Table 112. Rodda Main Business

Table 113. Rodda Latest Developments

Table 114. Life Specialty Coating Basic Information, Elastomeric House Paint

Manufacturing Base, Sales Area and Its Competitors

Table 115. Life Specialty Coating Elastomeric House Paint Product Portfolios and Specifications

Table 116. Life Specialty Coating Elastomeric House Paint Sales (Tons), Revenue (\$

Million), Price (US\$/Ton) and Gross Margin (2018-2023)

Table 117. Life Specialty Coating Main Business

Table 118. Life Specialty Coating Latest Developments

Table 119. San Marco Basic Information, Elastomeric House Paint Manufacturing Base,

Sales Area and Its Competitors

Table 120. San Marco Elastomeric House Paint Product Portfolios and Specifications

Table 121. San Marco Elastomeric House Paint Sales (Tons), Revenue (\$ Million),

Price (US\$/Ton) and Gross Margin (2018-2023)

Table 122. San Marco Main Business



Table 123. San Marco Latest Developments

Table 124. Dunn Edwards Basic Information, Elastomeric House Paint Manufacturing

Base, Sales Area and Its Competitors

Table 125. Dunn Edwards Elastomeric House Paint Product Portfolios and

**Specifications** 

Table 126. Dunn Edwards Elastomeric House Paint Sales (Tons), Revenue (\$ Million),

Price (US\$/Ton) and Gross Margin (2018-2023)

Table 127. Dunn Edwards Main Business

Table 128. Dunn Edwards Latest Developments

Table 129. Valspar Basic Information, Elastomeric House Paint Manufacturing Base,

Sales Area and Its Competitors

Table 130. Valspar Elastomeric House Paint Product Portfolios and Specifications

Table 131. Valspar Elastomeric House Paint Sales (Tons), Revenue (\$ Million), Price

(US\$/Ton) and Gross Margin (2018-2023)

Table 132. Valspar Main Business

Table 133. Valspar Latest Developments

Table 134. Sherwin Williams Basic Information, Elastomeric House Paint Manufacturing

Base, Sales Area and Its Competitors

Table 135. Sherwin Williams Elastomeric House Paint Product Portfolios and

**Specifications** 

Table 136. Sherwin Williams Elastomeric House Paint Sales (Tons), Revenue (\$

Million), Price (US\$/Ton) and Gross Margin (2018-2023)

Table 137. Sherwin Williams Main Business

Table 138. Sherwin Williams Latest Developments

Table 139. PPG Paints Basic Information, Elastomeric House Paint Manufacturing

Base, Sales Area and Its Competitors

Table 140. PPG Paints Elastomeric House Paint Product Portfolios and Specifications

Table 141. PPG Paints Elastomeric House Paint Sales (Tons), Revenue (\$ Million),

Price (US\$/Ton) and Gross Margin (2018-2023)

Table 142. PPG Paints Main Business

Table 143. PPG Paints Latest Developments

Table 144. Gardner Coatings Basic Information, Elastomeric House Paint

Manufacturing Base, Sales Area and Its Competitors

Table 145. Gardner Coatings Elastomeric House Paint Product Portfolios and

**Specifications** 

Table 146. Gardner Coatings Elastomeric House Paint Sales (Tons), Revenue (\$

Million), Price (US\$/Ton) and Gross Margin (2018-2023)

Table 147. Gardner Coatings Main Business

Table 148. Gardner Coatings Latest Developments



Table 149. Nippon Paint Basic Information, Elastomeric House Paint Manufacturing

Base, Sales Area and Its Competitors

Table 150. Nippon Paint Elastomeric House Paint Product Portfolios and Specifications

Table 151. Nippon Paint Elastomeric House Paint Sales (Tons), Revenue (\$ Million),

Price (US\$/Ton) and Gross Margin (2018-2023)

Table 152. Nippon Paint Main Business

Table 153. Nippon Paint Latest Developments

Table 154. Glidden Basic Information, Elastomeric House Paint Manufacturing Base,

Sales Area and Its Competitors

Table 155. Glidden Elastomeric House Paint Product Portfolios and Specifications

Table 156. Glidden Elastomeric House Paint Sales (Tons), Revenue (\$ Million), Price

(US\$/Ton) and Gross Margin (2018-2023)

Table 157. Glidden Main Business

Table 158. Glidden Latest Developments

Table 159. Davies Paints Basic Information, Elastomeric House Paint Manufacturing

Base, Sales Area and Its Competitors

Table 160. Davies Paints Elastomeric House Paint Product Portfolios and Specifications

Table 161. Davies Paints Elastomeric House Paint Sales (Tons), Revenue (\$ Million),

Price (US\$/Ton) and Gross Margin (2018-2023)

Table 162. Davies Paints Main Business

Table 163. Davies Paints Latest Developments

Table 164. Dryvit Basic Information, Elastomeric House Paint Manufacturing Base,

Sales Area and Its Competitors

Table 165. Dryvit Elastomeric House Paint Product Portfolios and Specifications

Table 166. Dryvit Elastomeric House Paint Sales (Tons), Revenue (\$ Million), Price

(US\$/Ton) and Gross Margin (2018-2023)

Table 167. Dryvit Main Business

Table 168. Dryvit Latest Developments

Table 169. IMPA Basic Information, Elastomeric House Paint Manufacturing Base,

Sales Area and Its Competitors

Table 170. IMPA Elastomeric House Paint Product Portfolios and Specifications

Table 171. IMPA Elastomeric House Paint Sales (Tons), Revenue (\$ Million), Price

(US\$/Ton) and Gross Margin (2018-2023)

Table 172. IMPA Main Business

Table 173. IMPA Latest Developments

Table 174. Constro Chem Basic Information, Elastomeric House Paint Manufacturing

Base, Sales Area and Its Competitors

Table 175. Constro Chem Elastomeric House Paint Product Portfolios and

Specifications



Table 176. Constro Chem Elastomeric House Paint Sales (Tons), Revenue (\$ Million),

Price (US\$/Ton) and Gross Margin (2018-2023)

Table 177. Constro Chem Main Business

Table 178. Constro Chem Latest Developments

Table 179. Conco Paints Basic Information, Elastomeric House Paint Manufacturing

Base, Sales Area and Its Competitors

Table 180. Conco Paints Elastomeric House Paint Product Portfolios and Specifications

Table 181. Conco Paints Elastomeric House Paint Sales (Tons), Revenue (\$ Million),

Price (US\$/Ton) and Gross Margin (2018-2023)

Table 182. Conco Paints Main Business

Table 183. Conco Paints Latest Developments

Table 184. Rhino Shield Basic Information, Elastomeric House Paint Manufacturing

Base, Sales Area and Its Competitors

Table 185. Rhino Shield Elastomeric House Paint Product Portfolios and Specifications

Table 186. Rhino Shield Elastomeric House Paint Sales (Tons), Revenue (\$ Million),

Price (US\$/Ton) and Gross Margin (2018-2023)

Table 187. Rhino Shield Main Business

Table 188. Rhino Shield Latest Developments

Table 189. Acrylux Basic Information, Elastomeric House Paint Manufacturing Base,

Sales Area and Its Competitors

Table 190. Acrylux Elastomeric House Paint Product Portfolios and Specifications

Table 191. Acrylux Elastomeric House Paint Sales (Tons), Revenue (\$ Million), Price

(US\$/Ton) and Gross Margin (2018-2023)

Table 192. Acrylux Main Business

Table 193. Acrylux Latest Developments

Table 194. Sun Tech Basic Information, Elastomeric House Paint Manufacturing Base,

Sales Area and Its Competitors

Table 195. Sun Tech Elastomeric House Paint Product Portfolios and Specifications

Table 196. Sun Tech Elastomeric House Paint Sales (Tons), Revenue (\$ Million), Price

(US\$/Ton) and Gross Margin (2018-2023)

Table 197. Sun Tech Main Business

Table 198. Sun Tech Latest Developments

Table 199. Hy-Tech Basic Information, Elastomeric House Paint Manufacturing Base,

Sales Area and Its Competitors

Table 200. Hy-Tech Elastomeric House Paint Product Portfolios and Specifications

Table 201. Hy-Tech Elastomeric House Paint Sales (Tons), Revenue (\$ Million), Price

(US\$/Ton) and Gross Margin (2018-2023)

Table 202. Hy-Tech Main Business

Table 203. Hy-Tech Latest Developments



Table 204. APV Engineered Coatings Basic Information, Elastomeric House Paint Manufacturing Base, Sales Area and Its Competitors

Table 205. APV Engineered Coatings Elastomeric House Paint Product Portfolios and Specifications

Table 206. APV Engineered Coatings Elastomeric House Paint Sales (Tons), Revenue (\$ Million), Price (US\$/Ton) and Gross Margin (2018-2023)

Table 207. APV Engineered Coatings Main Business

Table 208. APV Engineered Coatings Latest Developments

Table 209. AMES Research Basic Information, Elastomeric House Paint Manufacturing Base, Sales Area and Its Competitors

Table 210. AMES Research Elastomeric House Paint Product Portfolios and Specifications

Table 211. AMES Research Elastomeric House Paint Sales (Tons), Revenue (\$ Million), Price (US\$/Ton) and Gross Margin (2018-2023)

Table 212. AMES Research Main Business

Table 213. AMES Research Latest Developments

Table 214. Lanco Basic Information, Elastomeric House Paint Manufacturing Base,

Sales Area and Its Competitors

Table 215. Lanco Elastomeric House Paint Product Portfolios and Specifications

Table 216. Lanco Elastomeric House Paint Sales (Tons), Revenue (\$ Million), Price (US\$/Ton) and Gross Margin (2018-2023)

Table 217. Lanco Main Business

Table 218. Lanco Latest Developments

Table 219. Seamaster Basic Information, Elastomeric House Paint Manufacturing Base,

Sales Area and Its Competitors

Table 220. Seamaster Elastomeric House Paint Product Portfolios and Specifications

Table 221. Seamaster Elastomeric House Paint Sales (Tons), Revenue (\$ Million),

Price (US\$/Ton) and Gross Margin (2018-2023)

Table 222. Seamaster Main Business

Table 223. Seamaster Latest Developments

Table 224. Astec Paints Basic Information, Elastomeric House Paint Manufacturing

Base, Sales Area and Its Competitors

Table 225. Astec Paints Elastomeric House Paint Product Portfolios and Specifications

Table 226. Astec Paints Elastomeric House Paint Sales (Tons), Revenue (\$ Million),

Price (US\$/Ton) and Gross Margin (2018-2023)

Table 227. Astec Paints Main Business

Table 228. Astec Paints Latest Developments



### **List Of Figures**

#### **LIST OF FIGURES**

- Figure 1. Picture of Elastomeric House Paint
- Figure 2. Elastomeric House Paint Report Years Considered
- Figure 3. Research Objectives
- Figure 4. Research Methodology
- Figure 5. Research Process and Data Source
- Figure 6. Global Elastomeric House Paint Sales Growth Rate 2018-2029 (Tons)
- Figure 7. Global Elastomeric House Paint Revenue Growth Rate 2018-2029 (\$ Millions)
- Figure 8. Elastomeric House Paint Sales by Region (2018, 2022 & 2029) & (\$ Millions)
- Figure 9. Product Picture of Acrylic
- Figure 10. Product Picture of Silicone
- Figure 11. Product Picture of Urethane
- Figure 12. Global Elastomeric House Paint Sales Market Share by Type in 2022
- Figure 13. Global Elastomeric House Paint Revenue Market Share by Type (2018-2023)
- Figure 14. Elastomeric House Paint Consumed in Commercial Building
- Figure 15. Global Elastomeric House Paint Market: Commercial Building (2018-2023) & (Tons)
- Figure 16. Elastomeric House Paint Consumed in Residential Building
- Figure 17. Global Elastomeric House Paint Market: Residential Building (2018-2023) & (Tons)
- Figure 18. Global Elastomeric House Paint Sales Market Share by Application (2022)
- Figure 19. Global Elastomeric House Paint Revenue Market Share by Application in 2022
- Figure 20. Elastomeric House Paint Sales Market by Company in 2022 (Tons)
- Figure 21. Global Elastomeric House Paint Sales Market Share by Company in 2022
- Figure 22. Elastomeric House Paint Revenue Market by Company in 2022 (\$ Million)
- Figure 23. Global Elastomeric House Paint Revenue Market Share by Company in 2022
- Figure 24. Global Elastomeric House Paint Sales Market Share by Geographic Region (2018-2023)
- Figure 25. Global Elastomeric House Paint Revenue Market Share by Geographic Region in 2022
- Figure 26. Americas Elastomeric House Paint Sales 2018-2023 (Tons)
- Figure 27. Americas Elastomeric House Paint Revenue 2018-2023 (\$ Millions)
- Figure 28. APAC Elastomeric House Paint Sales 2018-2023 (Tons)
- Figure 29. APAC Elastomeric House Paint Revenue 2018-2023 (\$ Millions)



- Figure 30. Europe Elastomeric House Paint Sales 2018-2023 (Tons)
- Figure 31. Europe Elastomeric House Paint Revenue 2018-2023 (\$ Millions)
- Figure 32. Middle East & Africa Elastomeric House Paint Sales 2018-2023 (Tons)
- Figure 33. Middle East & Africa Elastomeric House Paint Revenue 2018-2023 (\$ Millions)
- Figure 34. Americas Elastomeric House Paint Sales Market Share by Country in 2022
- Figure 35. Americas Elastomeric House Paint Revenue Market Share by Country in 2022
- Figure 36. Americas Elastomeric House Paint Sales Market Share by Type (2018-2023)
- Figure 37. Americas Elastomeric House Paint Sales Market Share by Application (2018-2023)
- Figure 38. United States Elastomeric House Paint Revenue Growth 2018-2023 (\$ Millions)
- Figure 39. Canada Elastomeric House Paint Revenue Growth 2018-2023 (\$ Millions)
- Figure 40. Mexico Elastomeric House Paint Revenue Growth 2018-2023 (\$ Millions)
- Figure 41. Brazil Elastomeric House Paint Revenue Growth 2018-2023 (\$ Millions)
- Figure 42. APAC Elastomeric House Paint Sales Market Share by Region in 2022
- Figure 43. APAC Elastomeric House Paint Revenue Market Share by Regions in 2022
- Figure 44. APAC Elastomeric House Paint Sales Market Share by Type (2018-2023)
- Figure 45. APAC Elastomeric House Paint Sales Market Share by Application (2018-2023)
- Figure 46. China Elastomeric House Paint Revenue Growth 2018-2023 (\$ Millions)
- Figure 47. Japan Elastomeric House Paint Revenue Growth 2018-2023 (\$ Millions)
- Figure 48. South Korea Elastomeric House Paint Revenue Growth 2018-2023 (\$ Millions)
- Figure 49. Southeast Asia Elastomeric House Paint Revenue Growth 2018-2023 (\$ Millions)
- Figure 50. India Elastomeric House Paint Revenue Growth 2018-2023 (\$ Millions)
- Figure 51. Australia Elastomeric House Paint Revenue Growth 2018-2023 (\$ Millions)
- Figure 52. China Taiwan Elastomeric House Paint Revenue Growth 2018-2023 (\$ Millions)
- Figure 53. Europe Elastomeric House Paint Sales Market Share by Country in 2022
- Figure 54. Europe Elastomeric House Paint Revenue Market Share by Country in 2022
- Figure 55. Europe Elastomeric House Paint Sales Market Share by Type (2018-2023)
- Figure 56. Europe Elastomeric House Paint Sales Market Share by Application (2018-2023)
- Figure 57. Germany Elastomeric House Paint Revenue Growth 2018-2023 (\$ Millions)
- Figure 58. France Elastomeric House Paint Revenue Growth 2018-2023 (\$ Millions)
- Figure 59. UK Elastomeric House Paint Revenue Growth 2018-2023 (\$ Millions)



- Figure 60. Italy Elastomeric House Paint Revenue Growth 2018-2023 (\$ Millions)
- Figure 61. Russia Elastomeric House Paint Revenue Growth 2018-2023 (\$ Millions)
- Figure 62. Middle East & Africa Elastomeric House Paint Sales Market Share by Country in 2022
- Figure 63. Middle East & Africa Elastomeric House Paint Revenue Market Share by Country in 2022
- Figure 64. Middle East & Africa Elastomeric House Paint Sales Market Share by Type (2018-2023)
- Figure 65. Middle East & Africa Elastomeric House Paint Sales Market Share by Application (2018-2023)
- Figure 66. Egypt Elastomeric House Paint Revenue Growth 2018-2023 (\$ Millions)
- Figure 67. South Africa Elastomeric House Paint Revenue Growth 2018-2023 (\$ Millions)
- Figure 68. Israel Elastomeric House Paint Revenue Growth 2018-2023 (\$ Millions)
- Figure 69. Turkey Elastomeric House Paint Revenue Growth 2018-2023 (\$ Millions)
- Figure 70. GCC Country Elastomeric House Paint Revenue Growth 2018-2023 (\$ Millions)
- Figure 71. Manufacturing Cost Structure Analysis of Elastomeric House Paint in 2022
- Figure 72. Manufacturing Process Analysis of Elastomeric House Paint
- Figure 73. Industry Chain Structure of Elastomeric House Paint
- Figure 74. Channels of Distribution
- Figure 75. Global Elastomeric House Paint Sales Market Forecast by Region (2024-2029)
- Figure 76. Global Elastomeric House Paint Revenue Market Share Forecast by Region (2024-2029)
- Figure 77. Global Elastomeric House Paint Sales Market Share Forecast by Type (2024-2029)
- Figure 78. Global Elastomeric House Paint Revenue Market Share Forecast by Type (2024-2029)
- Figure 79. Global Elastomeric House Paint Sales Market Share Forecast by Application (2024-2029)
- Figure 80. Global Elastomeric House Paint Revenue Market Share Forecast by Application (2024-2029)



#### I would like to order

Product name: Global Elastomeric House Paint Market Growth 2023-2029

Product link: <a href="https://marketpublishers.com/r/G3191755CE39EN.html">https://marketpublishers.com/r/G3191755CE39EN.html</a>

Price: US\$ 3,660.00 (Single User License / Electronic Delivery)

If you want to order Corporate License or Hard Copy, please, contact our Customer

Service:

info@marketpublishers.com

### **Payment**

To pay by Credit Card (Visa, MasterCard, American Express, PayPal), please, click button on product page <a href="https://marketpublishers.com/r/G3191755CE39EN.html">https://marketpublishers.com/r/G3191755CE39EN.html</a>

To pay by Wire Transfer, please, fill in your contact details in the form below:

i iiot riairio.	
Last name:	
Email:	
Company:	
Address:	
City:	
Zip code:	
Country:	
Tel:	
Fax:	
Your message:	
	**All fields are required
	Custumer signature

Please, note that by ordering from marketpublishers.com you are agreeing to our Terms & Conditions at <a href="https://marketpublishers.com/docs/terms.html">https://marketpublishers.com/docs/terms.html</a>

To place an order via fax simply print this form, fill in the information below and fax the completed form to +44 20 7900 3970