

Global Elastomeric Coating Emulsion Market Growth 2023-2029

https://marketpublishers.com/r/GEBCDB791F2BEN.html

Date: October 2023

Pages: 128

Price: US\$ 3,660.00 (Single User License)

ID: GEBCDB791F2BEN

Abstracts

The report requires updating with new data and is sent in 48 hours after order is placed.

According to our LPI (LP Information) latest study, the global Elastomeric Coating Emulsion market size was valued at US\$ million in 2022. With growing demand in downstream market, the Elastomeric Coating Emulsion is forecast to a readjusted size of US\$ million by 2029 with a CAGR of % during review period.

The research report highlights the growth potential of the global Elastomeric Coating Emulsion market. Elastomeric Coating Emulsion are expected to show stable growth in the future market. However, product differentiation, reducing costs, and supply chain optimization remain crucial for the widespread adoption of Elastomeric Coating Emulsion. Market players need to invest in research and development, forge strategic partnerships, and align their offerings with evolving consumer preferences to capitalize on the immense opportunities presented by the Elastomeric Coating Emulsion market.

Elastomeric paint emulsions are water-based paints that typically consist of a polymer resin, additives, and pigments in the form of an emulsion. This coating is characterized by its excellent elasticity and ductility, which can adapt to different surface shapes and changes. It is also waterproof, weather-resistant, and has strong adhesion.

In the future, the elastic coating emulsion industry will pay more attention to environmental protection and sustainability. Manufacturers will seek to develop more water-based, low-VOC (volatile organic compound) coatings to reduce environmental impact and meet strict regulatory requirements. Market performance and functional requirements for elastomeric coating emulsions will continue to increase. This includes improved weather resistance, UV resistance, fire resistance and a wider temperature



range. Digital technology will play an important role in the production and application of elastomeric coating emulsions. Automated production and quality control systems will increase production efficiency, while digital tools such as virtual reality and artificial intelligence can be used in areas such as design and color matching. The development of new polymers and nanomaterials will lead to more innovative and high-performance elastomeric coating emulsions. These new materials may have stronger adhesion, better durability and lower cost. The market applications of elastic coating emulsions will be further diversified. In addition to the construction and automotive industries, electronic equipment, medical equipment, aerospace and other fields will also increase its use. In general, the elastic coating emulsion industry will face higher requirements in the future, but there will also be more opportunities to meet the needs of different fields. Environmental protection, high performance, digitalization and new materials will be the main development directions of this industry.

Key Features:

The report on Elastomeric Coating Emulsion market reflects various aspects and provide valuable insights into the industry.

Market Size and Growth: The research report provide an overview of the current size and growth of the Elastomeric Coating Emulsion market. It may include historical data, market segmentation by Type (e.g., Ordinary Elastic Topcoat Emulsion, High Performance Elastic Topcoat Emulsion), and regional breakdowns.

Market Drivers and Challenges: The report can identify and analyse the factors driving the growth of the Elastomeric Coating Emulsion market, such as government regulations, environmental concerns, technological advancements, and changing consumer preferences. It can also highlight the challenges faced by the industry, including infrastructure limitations, range anxiety, and high upfront costs.

Competitive Landscape: The research report provides analysis of the competitive landscape within the Elastomeric Coating Emulsion market. It includes profiles of key players, their market share, strategies, and product offerings. The report can also highlight emerging players and their potential impact on the market.

Technological Developments: The research report can delve into the latest technological developments in the Elastomeric Coating Emulsion industry. This include advancements in Elastomeric Coating Emulsion technology, Elastomeric Coating Emulsion new entrants, Elastomeric Coating Emulsion new investment, and other



innovations that are shaping the future of Elastomeric Coating Emulsion.

Downstream Procumbent Preference: The report can shed light on customer procumbent behaviour and adoption trends in the Elastomeric Coating Emulsion market. It includes factors influencing customer ' purchasing decisions, preferences for Elastomeric Coating Emulsion product.

Government Policies and Incentives: The research report analyse the impact of government policies and incentives on the Elastomeric Coating Emulsion market. This may include an assessment of regulatory frameworks, subsidies, tax incentives, and other measures aimed at promoting Elastomeric Coating Emulsion market. The report also evaluates the effectiveness of these policies in driving market growth.

Environmental Impact and Sustainability: The research report assess the environmental impact and sustainability aspects of the Elastomeric Coating Emulsion market.

Market Forecasts and Future Outlook: Based on the analysis conducted, the research report provide market forecasts and outlook for the Elastomeric Coating Emulsion industry. This includes projections of market size, growth rates, regional trends, and predictions on technological advancements and policy developments.

Recommendations and Opportunities: The report conclude with recommendations for industry stakeholders, policymakers, and investors. It highlights potential opportunities for market players to capitalize on emerging trends, overcome challenges, and contribute to the growth and development of the Elastomeric Coating Emulsion market.

Market Segmentation:

Elastomeric Coating Emulsion market is split by Type and by Application. For the period 2018-2029, the growth among segments provides accurate calculations and forecasts for consumption value by Type, and by Application in terms of volume and value.

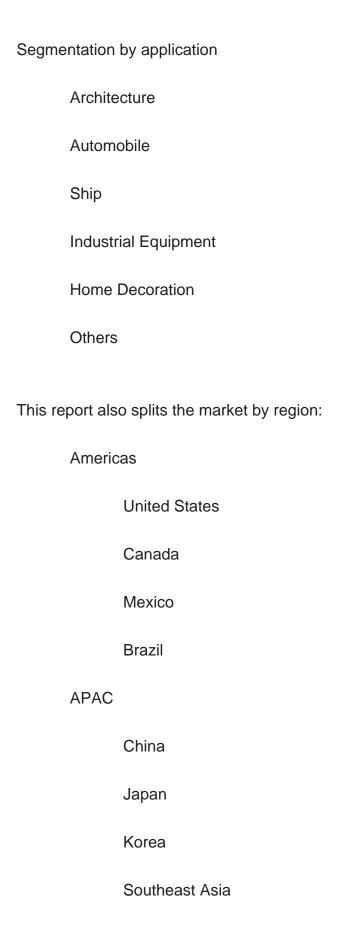
Segmentation by type

Ordinary Elastic Topcoat Emulsion

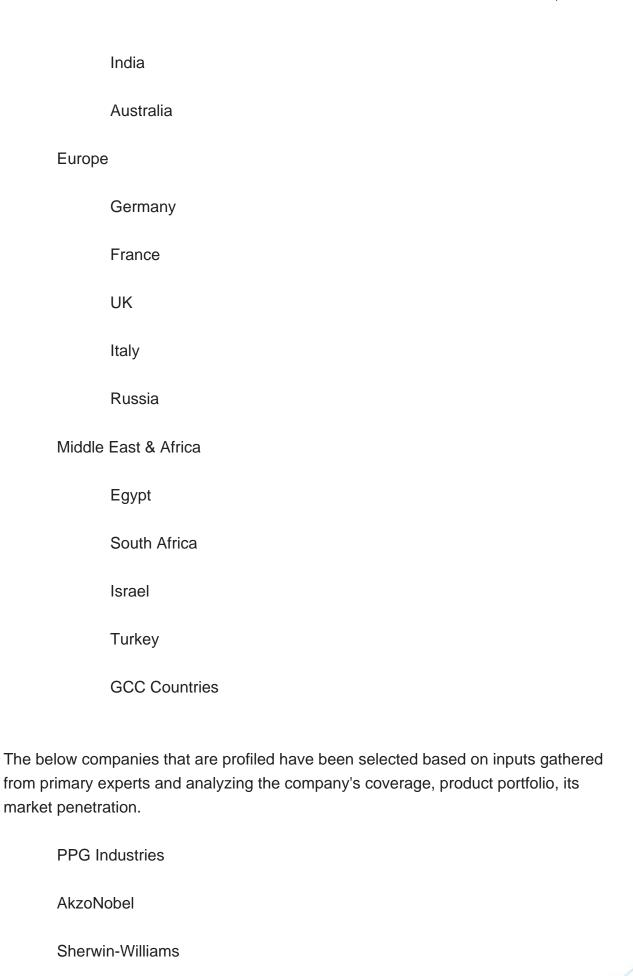
High Performance Elastic Topcoat Emulsion

Elastic Mid-Coat Lotion

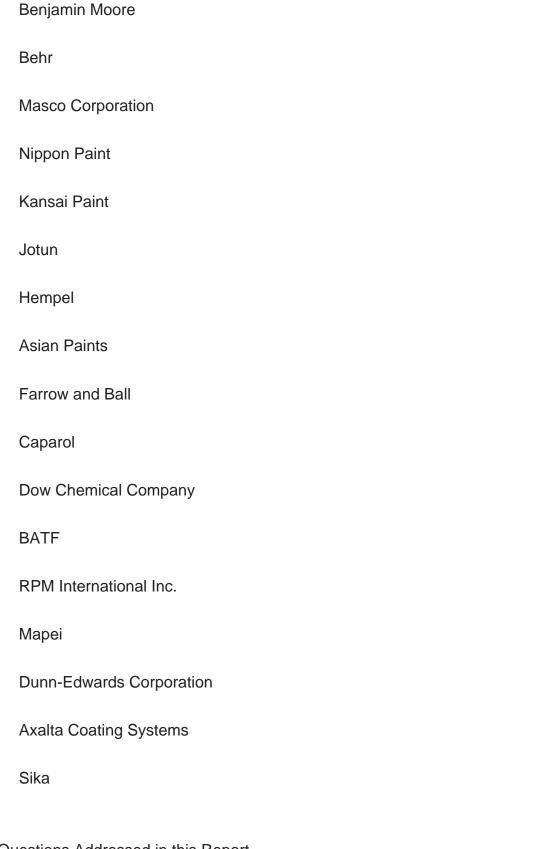












Key Questions Addressed in this Report

What is the 10-year outlook for the global Elastomeric Coating Emulsion market?



What factors are driving Elastomeric Coating Emulsion market growth, globally and by region?

Which technologies are poised for the fastest growth by market and region?

How do Elastomeric Coating Emulsion market opportunities vary by end market size?

How does Elastomeric Coating Emulsion break out type, application?



Contents

1 SCOPE OF THE REPORT

- 1.1 Market Introduction
- 1.2 Years Considered
- 1.3 Research Objectives
- 1.4 Market Research Methodology
- 1.5 Research Process and Data Source
- 1.6 Economic Indicators
- 1.7 Currency Considered
- 1.8 Market Estimation Caveats

2 EXECUTIVE SUMMARY

- 2.1 World Market Overview
 - 2.1.1 Global Elastomeric Coating Emulsion Annual Sales 2018-2029
- 2.1.2 World Current & Future Analysis for Elastomeric Coating Emulsion by Geographic Region, 2018, 2022 & 2029
- 2.1.3 World Current & Future Analysis for Elastomeric Coating Emulsion by Country/Region, 2018, 2022 & 2029
- 2.2 Elastomeric Coating Emulsion Segment by Type
 - 2.2.1 Ordinary Elastic Topcoat Emulsion
 - 2.2.2 High Performance Elastic Topcoat Emulsion
 - 2.2.3 Elastic Mid-Coat Lotion
- 2.3 Elastomeric Coating Emulsion Sales by Type
 - 2.3.1 Global Elastomeric Coating Emulsion Sales Market Share by Type (2018-2023)
- 2.3.2 Global Elastomeric Coating Emulsion Revenue and Market Share by Type (2018-2023)
 - 2.3.3 Global Elastomeric Coating Emulsion Sale Price by Type (2018-2023)
- 2.4 Elastomeric Coating Emulsion Segment by Application
 - 2.4.1 Architecture
 - 2.4.2 Automobile
 - 2.4.3 Ship
 - 2.4.4 Industrial Equipment
 - 2.4.5 Home Decoration
 - 2.4.6 Others
- 2.5 Elastomeric Coating Emulsion Sales by Application
 - 2.5.1 Global Elastomeric Coating Emulsion Sale Market Share by Application



(2018-2023)

- 2.5.2 Global Elastomeric Coating Emulsion Revenue and Market Share by Application (2018-2023)
 - 2.5.3 Global Elastomeric Coating Emulsion Sale Price by Application (2018-2023)

3 GLOBAL ELASTOMERIC COATING EMULSION BY COMPANY

- 3.1 Global Elastomeric Coating Emulsion Breakdown Data by Company
 - 3.1.1 Global Elastomeric Coating Emulsion Annual Sales by Company (2018-2023)
- 3.1.2 Global Elastomeric Coating Emulsion Sales Market Share by Company (2018-2023)
- 3.2 Global Elastomeric Coating Emulsion Annual Revenue by Company (2018-2023)
 - 3.2.1 Global Elastomeric Coating Emulsion Revenue by Company (2018-2023)
- 3.2.2 Global Elastomeric Coating Emulsion Revenue Market Share by Company (2018-2023)
- 3.3 Global Elastomeric Coating Emulsion Sale Price by Company
- 3.4 Key Manufacturers Elastomeric Coating Emulsion Producing Area Distribution, Sales Area, Product Type
 - 3.4.1 Key Manufacturers Elastomeric Coating Emulsion Product Location Distribution
 - 3.4.2 Players Elastomeric Coating Emulsion Products Offered
- 3.5 Market Concentration Rate Analysis
 - 3.5.1 Competition Landscape Analysis
 - 3.5.2 Concentration Ratio (CR3, CR5 and CR10) & (2018-2023)
- 3.6 New Products and Potential Entrants
- 3.7 Mergers & Acquisitions, Expansion

4 WORLD HISTORIC REVIEW FOR ELASTOMERIC COATING EMULSION BY GEOGRAPHIC REGION

- 4.1 World Historic Elastomeric Coating Emulsion Market Size by Geographic Region (2018-2023)
- 4.1.1 Global Elastomeric Coating Emulsion Annual Sales by Geographic Region (2018-2023)
- 4.1.2 Global Elastomeric Coating Emulsion Annual Revenue by Geographic Region (2018-2023)
- 4.2 World Historic Elastomeric Coating Emulsion Market Size by Country/Region (2018-2023)
- 4.2.1 Global Elastomeric Coating Emulsion Annual Sales by Country/Region (2018-2023)



- 4.2.2 Global Elastomeric Coating Emulsion Annual Revenue by Country/Region (2018-2023)
- 4.3 Americas Elastomeric Coating Emulsion Sales Growth
- 4.4 APAC Elastomeric Coating Emulsion Sales Growth
- 4.5 Europe Elastomeric Coating Emulsion Sales Growth
- 4.6 Middle East & Africa Elastomeric Coating Emulsion Sales Growth

5 AMERICAS

- 5.1 Americas Elastomeric Coating Emulsion Sales by Country
- 5.1.1 Americas Elastomeric Coating Emulsion Sales by Country (2018-2023)
- 5.1.2 Americas Elastomeric Coating Emulsion Revenue by Country (2018-2023)
- 5.2 Americas Elastomeric Coating Emulsion Sales by Type
- 5.3 Americas Elastomeric Coating Emulsion Sales by Application
- 5.4 United States
- 5.5 Canada
- 5.6 Mexico
- 5.7 Brazil

6 APAC

- 6.1 APAC Elastomeric Coating Emulsion Sales by Region
 - 6.1.1 APAC Elastomeric Coating Emulsion Sales by Region (2018-2023)
- 6.1.2 APAC Elastomeric Coating Emulsion Revenue by Region (2018-2023)
- 6.2 APAC Elastomeric Coating Emulsion Sales by Type
- 6.3 APAC Elastomeric Coating Emulsion Sales by Application
- 6.4 China
- 6.5 Japan
- 6.6 South Korea
- 6.7 Southeast Asia
- 6.8 India
- 6.9 Australia
- 6.10 China Taiwan

7 EUROPE

- 7.1 Europe Elastomeric Coating Emulsion by Country
 - 7.1.1 Europe Elastomeric Coating Emulsion Sales by Country (2018-2023)
 - 7.1.2 Europe Elastomeric Coating Emulsion Revenue by Country (2018-2023)



- 7.2 Europe Elastomeric Coating Emulsion Sales by Type
- 7.3 Europe Elastomeric Coating Emulsion Sales by Application
- 7.4 Germany
- 7.5 France
- 7.6 UK
- 7.7 Italy
- 7.8 Russia

8 MIDDLE EAST & AFRICA

- 8.1 Middle East & Africa Elastomeric Coating Emulsion by Country
- 8.1.1 Middle East & Africa Elastomeric Coating Emulsion Sales by Country (2018-2023)
- 8.1.2 Middle East & Africa Elastomeric Coating Emulsion Revenue by Country (2018-2023)
- 8.2 Middle East & Africa Elastomeric Coating Emulsion Sales by Type
- 8.3 Middle East & Africa Elastomeric Coating Emulsion Sales by Application
- 8.4 Egypt
- 8.5 South Africa
- 8.6 Israel
- 8.7 Turkey
- 8.8 GCC Countries

9 MARKET DRIVERS, CHALLENGES AND TRENDS

- 9.1 Market Drivers & Growth Opportunities
- 9.2 Market Challenges & Risks
- 9.3 Industry Trends

10 MANUFACTURING COST STRUCTURE ANALYSIS

- 10.1 Raw Material and Suppliers
- 10.2 Manufacturing Cost Structure Analysis of Elastomeric Coating Emulsion
- 10.3 Manufacturing Process Analysis of Elastomeric Coating Emulsion
- 10.4 Industry Chain Structure of Elastomeric Coating Emulsion

11 MARKETING, DISTRIBUTORS AND CUSTOMER

11.1 Sales Channel



- 11.1.1 Direct Channels
- 11.1.2 Indirect Channels
- 11.2 Elastomeric Coating Emulsion Distributors
- 11.3 Elastomeric Coating Emulsion Customer

12 WORLD FORECAST REVIEW FOR ELASTOMERIC COATING EMULSION BY GEOGRAPHIC REGION

- 12.1 Global Elastomeric Coating Emulsion Market Size Forecast by Region
 - 12.1.1 Global Elastomeric Coating Emulsion Forecast by Region (2024-2029)
- 12.1.2 Global Elastomeric Coating Emulsion Annual Revenue Forecast by Region (2024-2029)
- 12.2 Americas Forecast by Country
- 12.3 APAC Forecast by Region
- 12.4 Europe Forecast by Country
- 12.5 Middle East & Africa Forecast by Country
- 12.6 Global Elastomeric Coating Emulsion Forecast by Type
- 12.7 Global Elastomeric Coating Emulsion Forecast by Application

13 KEY PLAYERS ANALYSIS

- 13.1 PPG Industries
 - 13.1.1 PPG Industries Company Information
- 13.1.2 PPG Industries Elastomeric Coating Emulsion Product Portfolios and Specifications
- 13.1.3 PPG Industries Elastomeric Coating Emulsion Sales, Revenue, Price and Gross Margin (2018-2023)
 - 13.1.4 PPG Industries Main Business Overview
 - 13.1.5 PPG Industries Latest Developments
- 13.2 AkzoNobel
 - 13.2.1 AkzoNobel Company Information
- 13.2.2 AkzoNobel Elastomeric Coating Emulsion Product Portfolios and Specifications
- 13.2.3 AkzoNobel Elastomeric Coating Emulsion Sales, Revenue, Price and Gross Margin (2018-2023)
 - 13.2.4 AkzoNobel Main Business Overview
 - 13.2.5 AkzoNobel Latest Developments
- 13.3 Sherwin-Williams
 - 13.3.1 Sherwin-Williams Company Information
 - 13.3.2 Sherwin-Williams Elastomeric Coating Emulsion Product Portfolios and



Specifications

- 13.3.3 Sherwin-Williams Elastomeric Coating Emulsion Sales, Revenue, Price and Gross Margin (2018-2023)
 - 13.3.4 Sherwin-Williams Main Business Overview
 - 13.3.5 Sherwin-Williams Latest Developments
- 13.4 Benjamin Moore
 - 13.4.1 Benjamin Moore Company Information
- 13.4.2 Benjamin Moore Elastomeric Coating Emulsion Product Portfolios and Specifications
- 13.4.3 Benjamin Moore Elastomeric Coating Emulsion Sales, Revenue, Price and Gross Margin (2018-2023)
 - 13.4.4 Benjamin Moore Main Business Overview
 - 13.4.5 Benjamin Moore Latest Developments
- 13.5 Behr
 - 13.5.1 Behr Company Information
- 13.5.2 Behr Elastomeric Coating Emulsion Product Portfolios and Specifications
- 13.5.3 Behr Elastomeric Coating Emulsion Sales, Revenue, Price and Gross Margin (2018-2023)
 - 13.5.4 Behr Main Business Overview
 - 13.5.5 Behr Latest Developments
- 13.6 Masco Corporation
 - 13.6.1 Masco Corporation Company Information
- 13.6.2 Masco Corporation Elastomeric Coating Emulsion Product Portfolios and Specifications
- 13.6.3 Masco Corporation Elastomeric Coating Emulsion Sales, Revenue, Price and Gross Margin (2018-2023)
 - 13.6.4 Masco Corporation Main Business Overview
 - 13.6.5 Masco Corporation Latest Developments
- 13.7 Nippon Paint
 - 13.7.1 Nippon Paint Company Information
- 13.7.2 Nippon Paint Elastomeric Coating Emulsion Product Portfolios and Specifications
- 13.7.3 Nippon Paint Elastomeric Coating Emulsion Sales, Revenue, Price and Gross Margin (2018-2023)
 - 13.7.4 Nippon Paint Main Business Overview
 - 13.7.5 Nippon Paint Latest Developments
- 13.8 Kansai Paint
 - 13.8.1 Kansai Paint Company Information
 - 13.8.2 Kansai Paint Elastomeric Coating Emulsion Product Portfolios and



Specifications

- 13.8.3 Kansai Paint Elastomeric Coating Emulsion Sales, Revenue, Price and Gross Margin (2018-2023)
 - 13.8.4 Kansai Paint Main Business Overview
 - 13.8.5 Kansai Paint Latest Developments
- 13.9 Jotun
 - 13.9.1 Jotun Company Information
 - 13.9.2 Jotun Elastomeric Coating Emulsion Product Portfolios and Specifications
- 13.9.3 Jotun Elastomeric Coating Emulsion Sales, Revenue, Price and Gross Margin (2018-2023)
 - 13.9.4 Jotun Main Business Overview
 - 13.9.5 Jotun Latest Developments
- 13.10 Hempel
 - 13.10.1 Hempel Company Information
 - 13.10.2 Hempel Elastomeric Coating Emulsion Product Portfolios and Specifications
- 13.10.3 Hempel Elastomeric Coating Emulsion Sales, Revenue, Price and Gross Margin (2018-2023)
 - 13.10.4 Hempel Main Business Overview
 - 13.10.5 Hempel Latest Developments
- 13.11 Asian Paints
 - 13.11.1 Asian Paints Company Information
- 13.11.2 Asian Paints Elastomeric Coating Emulsion Product Portfolios and Specifications
- 13.11.3 Asian Paints Elastomeric Coating Emulsion Sales, Revenue, Price and Gross Margin (2018-2023)
 - 13.11.4 Asian Paints Main Business Overview
 - 13.11.5 Asian Paints Latest Developments
- 13.12 Farrow and Ball
 - 13.12.1 Farrow and Ball Company Information
- 13.12.2 Farrow and Ball Elastomeric Coating Emulsion Product Portfolios and Specifications
- 13.12.3 Farrow and Ball Elastomeric Coating Emulsion Sales, Revenue, Price and Gross Margin (2018-2023)
 - 13.12.4 Farrow and Ball Main Business Overview
 - 13.12.5 Farrow and Ball Latest Developments
- 13.13 Caparol
 - 13.13.1 Caparol Company Information
- 13.13.2 Caparol Elastomeric Coating Emulsion Product Portfolios and Specifications
- 13.13.3 Caparol Elastomeric Coating Emulsion Sales, Revenue, Price and Gross



- Margin (2018-2023)
 - 13.13.4 Caparol Main Business Overview
 - 13.13.5 Caparol Latest Developments
- 13.14 Dow Chemical Company
 - 13.14.1 Dow Chemical Company Company Information
- 13.14.2 Dow Chemical Company Elastomeric Coating Emulsion Product Portfolios and Specifications
- 13.14.3 Dow Chemical Company Elastomeric Coating Emulsion Sales, Revenue, Price and Gross Margin (2018-2023)
 - 13.14.4 Dow Chemical Company Main Business Overview
 - 13.14.5 Dow Chemical Company Latest Developments
- 13.15 BATE
 - 13.15.1 BATF Company Information
- 13.15.2 BATF Elastomeric Coating Emulsion Product Portfolios and Specifications
- 13.15.3 BATF Elastomeric Coating Emulsion Sales, Revenue, Price and Gross Margin (2018-2023)
 - 13.15.4 BATF Main Business Overview
 - 13.15.5 BATF Latest Developments
- 13.16 RPM International Inc.
- 13.16.1 RPM International Inc. Company Information
- 13.16.2 RPM International Inc. Elastomeric Coating Emulsion Product Portfolios and Specifications
- 13.16.3 RPM International Inc. Elastomeric Coating Emulsion Sales, Revenue, Price and Gross Margin (2018-2023)
 - 13.16.4 RPM International Inc. Main Business Overview
 - 13.16.5 RPM International Inc. Latest Developments
- 13.17 Mapei
 - 13.17.1 Mapei Company Information
 - 13.17.2 Mapei Elastomeric Coating Emulsion Product Portfolios and Specifications
- 13.17.3 Mapei Elastomeric Coating Emulsion Sales, Revenue, Price and Gross Margin (2018-2023)
 - 13.17.4 Mapei Main Business Overview
 - 13.17.5 Mapei Latest Developments
- 13.18 Dunn-Edwards Corporation
 - 13.18.1 Dunn-Edwards Corporation Company Information
- 13.18.2 Dunn-Edwards Corporation Elastomeric Coating Emulsion Product Portfolios and Specifications
- 13.18.3 Dunn-Edwards Corporation Elastomeric Coating Emulsion Sales, Revenue, Price and Gross Margin (2018-2023)



- 13.18.4 Dunn-Edwards Corporation Main Business Overview
- 13.18.5 Dunn-Edwards Corporation Latest Developments
- 13.19 Axalta Coating Systems
 - 13.19.1 Axalta Coating Systems Company Information
- 13.19.2 Axalta Coating Systems Elastomeric Coating Emulsion Product Portfolios and Specifications
- 13.19.3 Axalta Coating Systems Elastomeric Coating Emulsion Sales, Revenue, Price and Gross Margin (2018-2023)
 - 13.19.4 Axalta Coating Systems Main Business Overview
 - 13.19.5 Axalta Coating Systems Latest Developments
- 13.20 Sika
- 13.20.1 Sika Company Information
- 13.20.2 Sika Elastomeric Coating Emulsion Product Portfolios and Specifications
- 13.20.3 Sika Elastomeric Coating Emulsion Sales, Revenue, Price and Gross Margin (2018-2023)
 - 13.20.4 Sika Main Business Overview
 - 13.20.5 Sika Latest Developments

14 RESEARCH FINDINGS AND CONCLUSION



List Of Tables

LIST OF TABLES

- Table 1. Elastomeric Coating Emulsion Annual Sales CAGR by Geographic Region (2018, 2022 & 2029) & (\$ millions)
- Table 2. Elastomeric Coating Emulsion Annual Sales CAGR by Country/Region (2018, 2022 & 2029) & (\$ millions)
- Table 3. Major Players of Ordinary Elastic Topcoat Emulsion
- Table 4. Major Players of High Performance Elastic Topcoat Emulsion
- Table 5. Major Players of Elastic Mid-Coat Lotion
- Table 6. Global Elastomeric Coating Emulsion Sales by Type (2018-2023) & (Tons)
- Table 7. Global Elastomeric Coating Emulsion Sales Market Share by Type (2018-2023)
- Table 8. Global Elastomeric Coating Emulsion Revenue by Type (2018-2023) & (\$ million)
- Table 9. Global Elastomeric Coating Emulsion Revenue Market Share by Type (2018-2023)
- Table 10. Global Elastomeric Coating Emulsion Sale Price by Type (2018-2023) & (US\$/Ton)
- Table 11. Global Elastomeric Coating Emulsion Sales by Application (2018-2023) & (Tons)
- Table 12. Global Elastomeric Coating Emulsion Sales Market Share by Application (2018-2023)
- Table 13. Global Elastomeric Coating Emulsion Revenue by Application (2018-2023)
- Table 14. Global Elastomeric Coating Emulsion Revenue Market Share by Application (2018-2023)
- Table 15. Global Elastomeric Coating Emulsion Sale Price by Application (2018-2023) & (US\$/Ton)
- Table 16. Global Elastomeric Coating Emulsion Sales by Company (2018-2023) & (Tons)
- Table 17. Global Elastomeric Coating Emulsion Sales Market Share by Company (2018-2023)
- Table 18. Global Elastomeric Coating Emulsion Revenue by Company (2018-2023) (\$ Millions)
- Table 19. Global Elastomeric Coating Emulsion Revenue Market Share by Company (2018-2023)
- Table 20. Global Elastomeric Coating Emulsion Sale Price by Company (2018-2023) & (US\$/Ton)



- Table 21. Key Manufacturers Elastomeric Coating Emulsion Producing Area Distribution and Sales Area
- Table 22. Players Elastomeric Coating Emulsion Products Offered
- Table 23. Elastomeric Coating Emulsion Concentration Ratio (CR3, CR5 and CR10) & (2018-2023)
- Table 24. New Products and Potential Entrants
- Table 25. Mergers & Acquisitions, Expansion
- Table 26. Global Elastomeric Coating Emulsion Sales by Geographic Region (2018-2023) & (Tons)
- Table 27. Global Elastomeric Coating Emulsion Sales Market Share Geographic Region (2018-2023)
- Table 28. Global Elastomeric Coating Emulsion Revenue by Geographic Region (2018-2023) & (\$ millions)
- Table 29. Global Elastomeric Coating Emulsion Revenue Market Share by Geographic Region (2018-2023)
- Table 30. Global Elastomeric Coating Emulsion Sales by Country/Region (2018-2023) & (Tons)
- Table 31. Global Elastomeric Coating Emulsion Sales Market Share by Country/Region (2018-2023)
- Table 32. Global Elastomeric Coating Emulsion Revenue by Country/Region (2018-2023) & (\$ millions)
- Table 33. Global Elastomeric Coating Emulsion Revenue Market Share by Country/Region (2018-2023)
- Table 34. Americas Elastomeric Coating Emulsion Sales by Country (2018-2023) & (Tons)
- Table 35. Americas Elastomeric Coating Emulsion Sales Market Share by Country (2018-2023)
- Table 36. Americas Elastomeric Coating Emulsion Revenue by Country (2018-2023) & (\$ Millions)
- Table 37. Americas Elastomeric Coating Emulsion Revenue Market Share by Country (2018-2023)
- Table 38. Americas Elastomeric Coating Emulsion Sales by Type (2018-2023) & (Tons)
- Table 39. Americas Elastomeric Coating Emulsion Sales by Application (2018-2023) & (Tons)
- Table 40. APAC Elastomeric Coating Emulsion Sales by Region (2018-2023) & (Tons)
- Table 41. APAC Elastomeric Coating Emulsion Sales Market Share by Region (2018-2023)
- Table 42. APAC Elastomeric Coating Emulsion Revenue by Region (2018-2023) & (\$ Millions)



- Table 43. APAC Elastomeric Coating Emulsion Revenue Market Share by Region (2018-2023)
- Table 44. APAC Elastomeric Coating Emulsion Sales by Type (2018-2023) & (Tons)
- Table 45. APAC Elastomeric Coating Emulsion Sales by Application (2018-2023) & (Tons)
- Table 46. Europe Elastomeric Coating Emulsion Sales by Country (2018-2023) & (Tons)
- Table 47. Europe Elastomeric Coating Emulsion Sales Market Share by Country (2018-2023)
- Table 48. Europe Elastomeric Coating Emulsion Revenue by Country (2018-2023) & (\$ Millions)
- Table 49. Europe Elastomeric Coating Emulsion Revenue Market Share by Country (2018-2023)
- Table 50. Europe Elastomeric Coating Emulsion Sales by Type (2018-2023) & (Tons)
- Table 51. Europe Elastomeric Coating Emulsion Sales by Application (2018-2023) & (Tons)
- Table 52. Middle East & Africa Elastomeric Coating Emulsion Sales by Country (2018-2023) & (Tons)
- Table 53. Middle East & Africa Elastomeric Coating Emulsion Sales Market Share by Country (2018-2023)
- Table 54. Middle East & Africa Elastomeric Coating Emulsion Revenue by Country (2018-2023) & (\$ Millions)
- Table 55. Middle East & Africa Elastomeric Coating Emulsion Revenue Market Share by Country (2018-2023)
- Table 56. Middle East & Africa Elastomeric Coating Emulsion Sales by Type (2018-2023) & (Tons)
- Table 57. Middle East & Africa Elastomeric Coating Emulsion Sales by Application (2018-2023) & (Tons)
- Table 58. Key Market Drivers & Growth Opportunities of Elastomeric Coating Emulsion
- Table 59. Key Market Challenges & Risks of Elastomeric Coating Emulsion
- Table 60. Key Industry Trends of Elastomeric Coating Emulsion
- Table 61. Elastomeric Coating Emulsion Raw Material
- Table 62. Key Suppliers of Raw Materials
- Table 63. Elastomeric Coating Emulsion Distributors List
- Table 64. Elastomeric Coating Emulsion Customer List
- Table 65. Global Elastomeric Coating Emulsion Sales Forecast by Region (2024-2029) & (Tons)
- Table 66. Global Elastomeric Coating Emulsion Revenue Forecast by Region (2024-2029) & (\$ millions)



Table 67. Americas Elastomeric Coating Emulsion Sales Forecast by Country (2024-2029) & (Tons)

Table 68. Americas Elastomeric Coating Emulsion Revenue Forecast by Country (2024-2029) & (\$ millions)

Table 69. APAC Elastomeric Coating Emulsion Sales Forecast by Region (2024-2029) & (Tons)

Table 70. APAC Elastomeric Coating Emulsion Revenue Forecast by Region (2024-2029) & (\$ millions)

Table 71. Europe Elastomeric Coating Emulsion Sales Forecast by Country (2024-2029) & (Tons)

Table 72. Europe Elastomeric Coating Emulsion Revenue Forecast by Country (2024-2029) & (\$ millions)

Table 73. Middle East & Africa Elastomeric Coating Emulsion Sales Forecast by Country (2024-2029) & (Tons)

Table 74. Middle East & Africa Elastomeric Coating Emulsion Revenue Forecast by Country (2024-2029) & (\$ millions)

Table 75. Global Elastomeric Coating Emulsion Sales Forecast by Type (2024-2029) & (Tons)

Table 76. Global Elastomeric Coating Emulsion Revenue Forecast by Type (2024-2029) & (\$ Millions)

Table 77. Global Elastomeric Coating Emulsion Sales Forecast by Application (2024-2029) & (Tons)

Table 78. Global Elastomeric Coating Emulsion Revenue Forecast by Application (2024-2029) & (\$ Millions)

Table 79. PPG Industries Basic Information, Elastomeric Coating Emulsion Manufacturing Base, Sales Area and Its Competitors

Table 80. PPG Industries Elastomeric Coating Emulsion Product Portfolios and Specifications

Table 81. PPG Industries Elastomeric Coating Emulsion Sales (Tons), Revenue (\$ Million), Price (US\$/Ton) and Gross Margin (2018-2023)

Table 82. PPG Industries Main Business

Table 83. PPG Industries Latest Developments

Table 84. AkzoNobel Basic Information, Elastomeric Coating Emulsion Manufacturing Base, Sales Area and Its Competitors

Table 85. AkzoNobel Elastomeric Coating Emulsion Product Portfolios and Specifications

Table 86. AkzoNobel Elastomeric Coating Emulsion Sales (Tons), Revenue (\$ Million), Price (US\$/Ton) and Gross Margin (2018-2023)

Table 87. AkzoNobel Main Business



Table 88. AkzoNobel Latest Developments

Table 89. Sherwin-Williams Basic Information, Elastomeric Coating Emulsion

Manufacturing Base, Sales Area and Its Competitors

Table 90. Sherwin-Williams Elastomeric Coating Emulsion Product Portfolios and Specifications

Table 91. Sherwin-Williams Elastomeric Coating Emulsion Sales (Tons), Revenue (\$

Million), Price (US\$/Ton) and Gross Margin (2018-2023)

Table 92. Sherwin-Williams Main Business

Table 93. Sherwin-Williams Latest Developments

Table 94. Benjamin Moore Basic Information, Elastomeric Coating Emulsion

Manufacturing Base, Sales Area and Its Competitors

Table 95. Benjamin Moore Elastomeric Coating Emulsion Product Portfolios and Specifications

Table 96. Benjamin Moore Elastomeric Coating Emulsion Sales (Tons), Revenue (\$

Million), Price (US\$/Ton) and Gross Margin (2018-2023)

Table 97. Benjamin Moore Main Business

Table 98. Benjamin Moore Latest Developments

Table 99. Behr Basic Information, Elastomeric Coating Emulsion Manufacturing Base,

Sales Area and Its Competitors

Table 100. Behr Elastomeric Coating Emulsion Product Portfolios and Specifications

Table 101. Behr Elastomeric Coating Emulsion Sales (Tons), Revenue (\$ Million), Price

(US\$/Ton) and Gross Margin (2018-2023)

Table 102. Behr Main Business

Table 103. Behr Latest Developments

Table 104. Masco Corporation Basic Information, Elastomeric Coating Emulsion

Manufacturing Base, Sales Area and Its Competitors

Table 105. Masco Corporation Elastomeric Coating Emulsion Product Portfolios and

Specifications

Table 106. Masco Corporation Elastomeric Coating Emulsion Sales (Tons), Revenue (\$

Million), Price (US\$/Ton) and Gross Margin (2018-2023)

Table 107. Masco Corporation Main Business

Table 108. Masco Corporation Latest Developments

Table 109. Nippon Paint Basic Information, Elastomeric Coating Emulsion

Manufacturing Base, Sales Area and Its Competitors

Table 110. Nippon Paint Elastomeric Coating Emulsion Product Portfolios and

Specifications

Table 111. Nippon Paint Elastomeric Coating Emulsion Sales (Tons), Revenue (\$

Million), Price (US\$/Ton) and Gross Margin (2018-2023)

Table 112. Nippon Paint Main Business



Table 113. Nippon Paint Latest Developments

Table 114. Kansai Paint Basic Information, Elastomeric Coating Emulsion

Manufacturing Base, Sales Area and Its Competitors

Table 115. Kansai Paint Elastomeric Coating Emulsion Product Portfolios and Specifications

Table 116. Kansai Paint Elastomeric Coating Emulsion Sales (Tons), Revenue (\$

Million), Price (US\$/Ton) and Gross Margin (2018-2023)

Table 117. Kansai Paint Main Business

Table 118. Kansai Paint Latest Developments

Table 119. Jotun Basic Information, Elastomeric Coating Emulsion Manufacturing Base,

Sales Area and Its Competitors

Table 120. Jotun Elastomeric Coating Emulsion Product Portfolios and Specifications

Table 121. Jotun Elastomeric Coating Emulsion Sales (Tons), Revenue (\$ Million),

Price (US\$/Ton) and Gross Margin (2018-2023)

Table 122. Jotun Main Business

Table 123. Jotun Latest Developments

Table 124. Hempel Basic Information, Elastomeric Coating Emulsion Manufacturing

Base, Sales Area and Its Competitors

Table 125. Hempel Elastomeric Coating Emulsion Product Portfolios and Specifications

Table 126. Hempel Elastomeric Coating Emulsion Sales (Tons), Revenue (\$ Million),

Price (US\$/Ton) and Gross Margin (2018-2023)

Table 127. Hempel Main Business

Table 128. Hempel Latest Developments

Table 129. Asian Paints Basic Information, Elastomeric Coating Emulsion

Manufacturing Base, Sales Area and Its Competitors

Table 130. Asian Paints Elastomeric Coating Emulsion Product Portfolios and Specifications

Table 131. Asian Paints Elastomeric Coating Emulsion Sales (Tons), Revenue (\$

Million), Price (US\$/Ton) and Gross Margin (2018-2023)

Table 132. Asian Paints Main Business

Table 133. Asian Paints Latest Developments

Table 134. Farrow and Ball Basic Information, Elastomeric Coating Emulsion

Manufacturing Base, Sales Area and Its Competitors

Table 135. Farrow and Ball Elastomeric Coating Emulsion Product Portfolios and Specifications

Table 136. Farrow and Ball Elastomeric Coating Emulsion Sales (Tons), Revenue (\$

Million), Price (US\$/Ton) and Gross Margin (2018-2023)

Table 137. Farrow and Ball Main Business

Table 138. Farrow and Ball Latest Developments



Table 139. Caparol Basic Information, Elastomeric Coating Emulsion Manufacturing Base, Sales Area and Its Competitors

Table 140. Caparol Elastomeric Coating Emulsion Product Portfolios and Specifications

Table 141. Caparol Elastomeric Coating Emulsion Sales (Tons), Revenue (\$ Million),

Price (US\$/Ton) and Gross Margin (2018-2023)

Table 142. Caparol Main Business

Table 143. Caparol Latest Developments

Table 144. Dow Chemical Company Basic Information, Elastomeric Coating Emulsion Manufacturing Base, Sales Area and Its Competitors

Table 145. Dow Chemical Company Elastomeric Coating Emulsion Product Portfolios and Specifications

Table 146. Dow Chemical Company Elastomeric Coating Emulsion Sales (Tons),

Revenue (\$ Million), Price (US\$/Ton) and Gross Margin (2018-2023)

Table 147. Dow Chemical Company Main Business

Table 148. Dow Chemical Company Latest Developments

Table 149. BATF Basic Information, Elastomeric Coating Emulsion Manufacturing Base,

Sales Area and Its Competitors

Table 150. BATF Elastomeric Coating Emulsion Product Portfolios and Specifications

Table 151. BATF Elastomeric Coating Emulsion Sales (Tons), Revenue (\$ Million),

Price (US\$/Ton) and Gross Margin (2018-2023)

Table 152. BATF Main Business

Table 153. BATF Latest Developments

Table 154. RPM International Inc. Basic Information, Elastomeric Coating Emulsion Manufacturing Base, Sales Area and Its Competitors

Table 155. RPM International Inc. Elastomeric Coating Emulsion Product Portfolios and Specifications

Table 156. RPM International Inc. Elastomeric Coating Emulsion Sales (Tons),

Revenue (\$ Million), Price (US\$/Ton) and Gross Margin (2018-2023)

Table 157. RPM International Inc. Main Business

Table 158. RPM International Inc. Latest Developments

Table 159. Mapei Basic Information, Elastomeric Coating Emulsion Manufacturing

Base, Sales Area and Its Competitors

Table 160. Mapei Elastomeric Coating Emulsion Product Portfolios and Specifications

Table 161. Mapei Elastomeric Coating Emulsion Sales (Tons), Revenue (\$ Million),

Price (US\$/Ton) and Gross Margin (2018-2023)

Table 162. Mapei Main Business

Table 163. Mapei Latest Developments

Table 164. Dunn-Edwards Corporation Basic Information, Elastomeric Coating

Emulsion Manufacturing Base, Sales Area and Its Competitors



Table 165. Dunn-Edwards Corporation Elastomeric Coating Emulsion Product Portfolios and Specifications

Table 166. Dunn-Edwards Corporation Elastomeric Coating Emulsion Sales (Tons),

Revenue (\$ Million), Price (US\$/Ton) and Gross Margin (2018-2023)

Table 167. Dunn-Edwards Corporation Main Business

Table 168. Dunn-Edwards Corporation Latest Developments

Table 169. Axalta Coating Systems Basic Information, Elastomeric Coating Emulsion Manufacturing Base, Sales Area and Its Competitors

Table 170. Axalta Coating Systems Elastomeric Coating Emulsion Product Portfolios and Specifications

Table 171. Axalta Coating Systems Elastomeric Coating Emulsion Sales (Tons),

Revenue (\$ Million), Price (US\$/Ton) and Gross Margin (2018-2023)

Table 172. Axalta Coating Systems Main Business

Table 173. Axalta Coating Systems Latest Developments

Table 174. Sika Basic Information, Elastomeric Coating Emulsion Manufacturing Base,

Sales Area and Its Competitors

Table 175. Sika Elastomeric Coating Emulsion Product Portfolios and Specifications

Table 176. Sika Elastomeric Coating Emulsion Sales (Tons), Revenue (\$ Million), Price

(US\$/Ton) and Gross Margin (2018-2023)

Table 177. Sika Main Business

Table 178. Sika Latest Developments



List Of Figures

LIST OF FIGURES

- Figure 1. Picture of Elastomeric Coating Emulsion
- Figure 2. Elastomeric Coating Emulsion Report Years Considered
- Figure 3. Research Objectives
- Figure 4. Research Methodology
- Figure 5. Research Process and Data Source
- Figure 6. Global Elastomeric Coating Emulsion Sales Growth Rate 2018-2029 (Tons)
- Figure 7. Global Elastomeric Coating Emulsion Revenue Growth Rate 2018-2029 (\$ Millions)
- Figure 8. Elastomeric Coating Emulsion Sales by Region (2018, 2022 & 2029) & (\$ Millions)
- Figure 9. Product Picture of Ordinary Elastic Topcoat Emulsion
- Figure 10. Product Picture of High Performance Elastic Topcoat Emulsion
- Figure 11. Product Picture of Elastic Mid-Coat Lotion
- Figure 12. Global Elastomeric Coating Emulsion Sales Market Share by Type in 2022
- Figure 13. Global Elastomeric Coating Emulsion Revenue Market Share by Type (2018-2023)
- Figure 14. Elastomeric Coating Emulsion Consumed in Architecture
- Figure 15. Global Elastomeric Coating Emulsion Market: Architecture (2018-2023) & (Tons)
- Figure 16. Elastomeric Coating Emulsion Consumed in Automobile
- Figure 17. Global Elastomeric Coating Emulsion Market: Automobile (2018-2023) & (Tons)
- Figure 18. Elastomeric Coating Emulsion Consumed in Ship
- Figure 19. Global Elastomeric Coating Emulsion Market: Ship (2018-2023) & (Tons)
- Figure 20. Elastomeric Coating Emulsion Consumed in Industrial Equipment
- Figure 21. Global Elastomeric Coating Emulsion Market: Industrial Equipment (2018-2023) & (Tons)
- Figure 22. Elastomeric Coating Emulsion Consumed in Home Decoration
- Figure 23. Global Elastomeric Coating Emulsion Market: Home Decoration (2018-2023) & (Tons)
- Figure 24. Elastomeric Coating Emulsion Consumed in Others
- Figure 25. Global Elastomeric Coating Emulsion Market: Others (2018-2023) & (Tons)
- Figure 26. Global Elastomeric Coating Emulsion Sales Market Share by Application (2022)
- Figure 27. Global Elastomeric Coating Emulsion Revenue Market Share by Application



in 2022

- Figure 28. Elastomeric Coating Emulsion Sales Market by Company in 2022 (Tons)
- Figure 29. Global Elastomeric Coating Emulsion Sales Market Share by Company in 2022
- Figure 30. Elastomeric Coating Emulsion Revenue Market by Company in 2022 (\$ Million)
- Figure 31. Global Elastomeric Coating Emulsion Revenue Market Share by Company in 2022
- Figure 32. Global Elastomeric Coating Emulsion Sales Market Share by Geographic Region (2018-2023)
- Figure 33. Global Elastomeric Coating Emulsion Revenue Market Share by Geographic Region in 2022
- Figure 34. Americas Elastomeric Coating Emulsion Sales 2018-2023 (Tons)
- Figure 35. Americas Elastomeric Coating Emulsion Revenue 2018-2023 (\$ Millions)
- Figure 36. APAC Elastomeric Coating Emulsion Sales 2018-2023 (Tons)
- Figure 37. APAC Elastomeric Coating Emulsion Revenue 2018-2023 (\$ Millions)
- Figure 38. Europe Elastomeric Coating Emulsion Sales 2018-2023 (Tons)
- Figure 39. Europe Elastomeric Coating Emulsion Revenue 2018-2023 (\$ Millions)
- Figure 40. Middle East & Africa Elastomeric Coating Emulsion Sales 2018-2023 (Tons)
- Figure 41. Middle East & Africa Elastomeric Coating Emulsion Revenue 2018-2023 (\$ Millions)
- Figure 42. Americas Elastomeric Coating Emulsion Sales Market Share by Country in 2022
- Figure 43. Americas Elastomeric Coating Emulsion Revenue Market Share by Country in 2022
- Figure 44. Americas Elastomeric Coating Emulsion Sales Market Share by Type (2018-2023)
- Figure 45. Americas Elastomeric Coating Emulsion Sales Market Share by Application (2018-2023)
- Figure 46. United States Elastomeric Coating Emulsion Revenue Growth 2018-2023 (\$ Millions)
- Figure 47. Canada Elastomeric Coating Emulsion Revenue Growth 2018-2023 (\$ Millions)
- Figure 48. Mexico Elastomeric Coating Emulsion Revenue Growth 2018-2023 (\$ Millions)
- Figure 49. Brazil Elastomeric Coating Emulsion Revenue Growth 2018-2023 (\$ Millions)
- Figure 50. APAC Elastomeric Coating Emulsion Sales Market Share by Region in 2022
- Figure 51. APAC Elastomeric Coating Emulsion Revenue Market Share by Regions in 2022



- Figure 52. APAC Elastomeric Coating Emulsion Sales Market Share by Type (2018-2023)
- Figure 53. APAC Elastomeric Coating Emulsion Sales Market Share by Application (2018-2023)
- Figure 54. China Elastomeric Coating Emulsion Revenue Growth 2018-2023 (\$ Millions)
- Figure 55. Japan Elastomeric Coating Emulsion Revenue Growth 2018-2023 (\$ Millions)
- Figure 56. South Korea Elastomeric Coating Emulsion Revenue Growth 2018-2023 (\$ Millions)
- Figure 57. Southeast Asia Elastomeric Coating Emulsion Revenue Growth 2018-2023 (\$ Millions)
- Figure 58. India Elastomeric Coating Emulsion Revenue Growth 2018-2023 (\$ Millions)
- Figure 59. Australia Elastomeric Coating Emulsion Revenue Growth 2018-2023 (\$ Millions)
- Figure 60. China Taiwan Elastomeric Coating Emulsion Revenue Growth 2018-2023 (\$ Millions)
- Figure 61. Europe Elastomeric Coating Emulsion Sales Market Share by Country in 2022
- Figure 62. Europe Elastomeric Coating Emulsion Revenue Market Share by Country in 2022
- Figure 63. Europe Elastomeric Coating Emulsion Sales Market Share by Type (2018-2023)
- Figure 64. Europe Elastomeric Coating Emulsion Sales Market Share by Application (2018-2023)
- Figure 65. Germany Elastomeric Coating Emulsion Revenue Growth 2018-2023 (\$ Millions)
- Figure 66. France Elastomeric Coating Emulsion Revenue Growth 2018-2023 (\$ Millions)
- Figure 67. UK Elastomeric Coating Emulsion Revenue Growth 2018-2023 (\$ Millions)
- Figure 68. Italy Elastomeric Coating Emulsion Revenue Growth 2018-2023 (\$ Millions)
- Figure 69. Russia Elastomeric Coating Emulsion Revenue Growth 2018-2023 (\$ Millions)
- Figure 70. Middle East & Africa Elastomeric Coating Emulsion Sales Market Share by Country in 2022
- Figure 71. Middle East & Africa Elastomeric Coating Emulsion Revenue Market Share by Country in 2022
- Figure 72. Middle East & Africa Elastomeric Coating Emulsion Sales Market Share by Type (2018-2023)
- Figure 73. Middle East & Africa Elastomeric Coating Emulsion Sales Market Share by



Application (2018-2023)

Figure 74. Egypt Elastomeric Coating Emulsion Revenue Growth 2018-2023 (\$ Millions)

Figure 75. South Africa Elastomeric Coating Emulsion Revenue Growth 2018-2023 (\$ Millions)

Figure 76. Israel Elastomeric Coating Emulsion Revenue Growth 2018-2023 (\$ Millions)

Figure 77. Turkey Elastomeric Coating Emulsion Revenue Growth 2018-2023 (\$ Millions)

Figure 78. GCC Country Elastomeric Coating Emulsion Revenue Growth 2018-2023 (\$ Millions)

Figure 79. Manufacturing Cost Structure Analysis of Elastomeric Coating Emulsion in 2022

Figure 80. Manufacturing Process Analysis of Elastomeric Coating Emulsion

Figure 81. Industry Chain Structure of Elastomeric Coating Emulsion

Figure 82. Channels of Distribution

Figure 83. Global Elastomeric Coating Emulsion Sales Market Forecast by Region (2024-2029)

Figure 84. Global Elastomeric Coating Emulsion Revenue Market Share Forecast by Region (2024-2029)

Figure 85. Global Elastomeric Coating Emulsion Sales Market Share Forecast by Type (2024-2029)

Figure 86. Global Elastomeric Coating Emulsion Revenue Market Share Forecast by Type (2024-2029)

Figure 87. Global Elastomeric Coating Emulsion Sales Market Share Forecast by Application (2024-2029)

Figure 88. Global Elastomeric Coating Emulsion Revenue Market Share Forecast by Application (2024-2029)



I would like to order

Product name: Global Elastomeric Coating Emulsion Market Growth 2023-2029

Product link: https://marketpublishers.com/r/GEBCDB791F2BEN.html

Price: US\$ 3,660.00 (Single User License / Electronic Delivery)

If you want to order Corporate License or Hard Copy, please, contact our Customer

Service:

info@marketpublishers.com

Payment

To pay by Credit Card (Visa, MasterCard, American Express, PayPal), please, click button on product page https://marketpublishers.com/r/GEBCDB791F2BEN.html

To pay by Wire Transfer, please, fill in your contact details in the form below:

First name:		
Last name:		
Email:		
Company:		
Address:		
City:		
Zip code:		
Country:		
Tel:		
Fax:		
Your message:		
	**All fields are required	
	Custumer signature	

Please, note that by ordering from marketpublishers.com you are agreeing to our Terms & Conditions at https://marketpublishers.com/docs/terms.html

To place an order via fax simply print this form, fill in the information below and fax the completed form to +44 20 7900 3970