

Global E-Bike Lights Market Growth 2024-2030

https://marketpublishers.com/r/G9573BA53E1EN.html

Date: March 2024

Pages: 115

Price: US\$ 3,660.00 (Single User License)

ID: G9573BA53E1EN

Abstracts

The report requires updating with new data and is sent in 48 hours after order is placed.

According to our LPI (LP Information) latest study, the global E-Bike Lights market size was valued at US\$ million in 2023. With growing demand in downstream market, the E-Bike Lights is forecast to a readjusted size of US\$ million by 2030 with a CAGR of % during review period.

The research report highlights the growth potential of the global E-Bike Lights market. E-Bike Lights are expected to show stable growth in the future market. However, product differentiation, reducing costs, and supply chain optimization remain crucial for the widespread adoption of E-Bike Lights. Market players need to invest in research and development, forge strategic partnerships, and align their offerings with evolving consumer preferences to capitalize on the immense opportunities presented by the E-Bike Lights market.

E-Bike light includes front light and rear light in the e-bike to ensure the visibility on the road.

Key Features:

The report on E-Bike Lights market reflects various aspects and provide valuable insights into the industry.

Market Size and Growth: The research report provide an overview of the current size and growth of the E-Bike Lights market. It may include historical data, market segmentation by Type (e.g., Front Light, Rear Light), and regional breakdowns.

Market Drivers and Challenges: The report can identify and analyse the factors driving



the growth of the E-Bike Lights market, such as government regulations, environmental concerns, technological advancements, and changing consumer preferences. It can also highlight the challenges faced by the industry, including infrastructure limitations, range anxiety, and high upfront costs.

Competitive Landscape: The research report provides analysis of the competitive landscape within the E-Bike Lights market. It includes profiles of key players, their market share, strategies, and product offerings. The report can also highlight emerging players and their potential impact on the market.

Technological Developments: The research report can delve into the latest technological developments in the E-Bike Lights industry. This include advancements in E-Bike Lights technology, E-Bike Lights new entrants, E-Bike Lights new investment, and other innovations that are shaping the future of E-Bike Lights.

Downstream Procumbent Preference: The report can shed light on customer procumbent behaviour and adoption trends in the E-Bike Lights market. It includes factors influencing customer 'purchasing decisions, preferences for E-Bike Lights product.

Government Policies and Incentives: The research report analyse the impact of government policies and incentives on the E-Bike Lights market. This may include an assessment of regulatory frameworks, subsidies, tax incentives, and other measures aimed at promoting E-Bike Lights market. The report also evaluates the effectiveness of these policies in driving market growth.

Environmental Impact and Sustainability: The research report assess the environmental impact and sustainability aspects of the E-Bike Lights market.

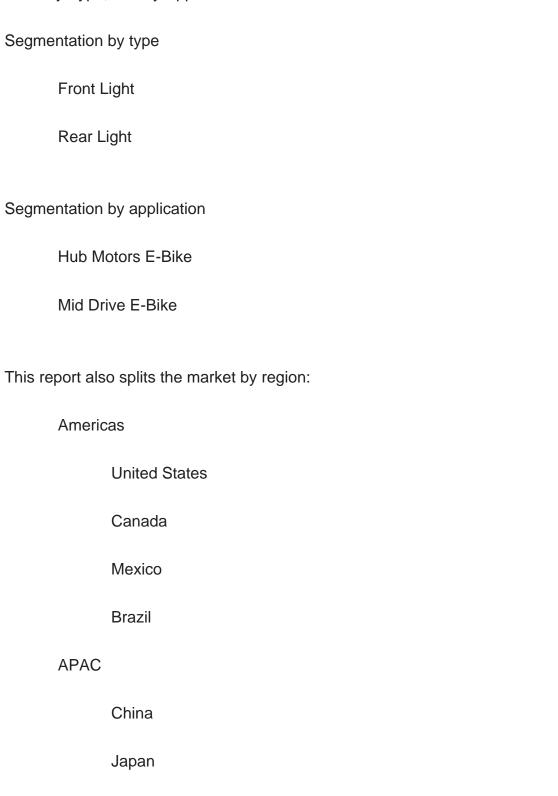
Market Forecasts and Future Outlook: Based on the analysis conducted, the research report provide market forecasts and outlook for the E-Bike Lights industry. This includes projections of market size, growth rates, regional trends, and predictions on technological advancements and policy developments.

Recommendations and Opportunities: The report conclude with recommendations for industry stakeholders, policymakers, and investors. It highlights potential opportunities for market players to capitalize on emerging trends, overcome challenges, and contribute to the growth and development of the E-Bike Lights market.




Market Segmentation:

E-Bike Lights market is split by Type and by Application. For the period 2019-2030, the growth among segments provides accurate calculations and forecasts for consumption value by Type, and by Application in terms of volume and value.



Korea



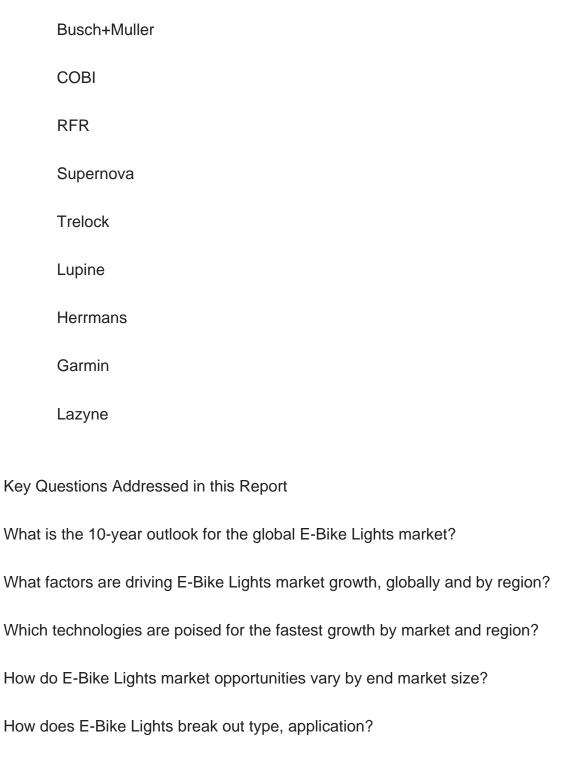


The below companies that are profiled have been selected based on inputs gathered from primary experts and analyzing the company's coverage, product portfolio, its market penetration.

Bosch

Axa







Contents

1 SCOPE OF THE REPORT

- 1.1 Market Introduction
- 1.2 Years Considered
- 1.3 Research Objectives
- 1.4 Market Research Methodology
- 1.5 Research Process and Data Source
- 1.6 Economic Indicators
- 1.7 Currency Considered
- 1.8 Market Estimation Caveats

2 EXECUTIVE SUMMARY

- 2.1 World Market Overview
 - 2.1.1 Global E-Bike Lights Annual Sales 2019-2030
- 2.1.2 World Current & Future Analysis for E-Bike Lights by Geographic Region, 2019, 2023 & 2030
- 2.1.3 World Current & Future Analysis for E-Bike Lights by Country/Region, 2019, 2023 & 2030
- 2.2 E-Bike Lights Segment by Type
 - 2.2.1 Front Light
 - 2.2.2 Rear Light
- 2.3 E-Bike Lights Sales by Type
 - 2.3.1 Global E-Bike Lights Sales Market Share by Type (2019-2024)
 - 2.3.2 Global E-Bike Lights Revenue and Market Share by Type (2019-2024)
 - 2.3.3 Global E-Bike Lights Sale Price by Type (2019-2024)
- 2.4 E-Bike Lights Segment by Application
 - 2.4.1 Hub Motors E-Bike
 - 2.4.2 Mid Drive E-Bike
- 2.5 E-Bike Lights Sales by Application
 - 2.5.1 Global E-Bike Lights Sale Market Share by Application (2019-2024)
 - 2.5.2 Global E-Bike Lights Revenue and Market Share by Application (2019-2024)
 - 2.5.3 Global E-Bike Lights Sale Price by Application (2019-2024)

3 GLOBAL E-BIKE LIGHTS BY COMPANY

3.1 Global E-Bike Lights Breakdown Data by Company



- 3.1.1 Global E-Bike Lights Annual Sales by Company (2019-2024)
- 3.1.2 Global E-Bike Lights Sales Market Share by Company (2019-2024)
- 3.2 Global E-Bike Lights Annual Revenue by Company (2019-2024)
 - 3.2.1 Global E-Bike Lights Revenue by Company (2019-2024)
- 3.2.2 Global E-Bike Lights Revenue Market Share by Company (2019-2024)
- 3.3 Global E-Bike Lights Sale Price by Company
- 3.4 Key Manufacturers E-Bike Lights Producing Area Distribution, Sales Area, Product Type
 - 3.4.1 Key Manufacturers E-Bike Lights Product Location Distribution
 - 3.4.2 Players E-Bike Lights Products Offered
- 3.5 Market Concentration Rate Analysis
 - 3.5.1 Competition Landscape Analysis
 - 3.5.2 Concentration Ratio (CR3, CR5 and CR10) & (2019-2024)
- 3.6 New Products and Potential Entrants
- 3.7 Mergers & Acquisitions, Expansion

4 WORLD HISTORIC REVIEW FOR E-BIKE LIGHTS BY GEOGRAPHIC REGION

- 4.1 World Historic E-Bike Lights Market Size by Geographic Region (2019-2024)
- 4.1.1 Global E-Bike Lights Annual Sales by Geographic Region (2019-2024)
- 4.1.2 Global E-Bike Lights Annual Revenue by Geographic Region (2019-2024)
- 4.2 World Historic E-Bike Lights Market Size by Country/Region (2019-2024)
 - 4.2.1 Global E-Bike Lights Annual Sales by Country/Region (2019-2024)
- 4.2.2 Global E-Bike Lights Annual Revenue by Country/Region (2019-2024)
- 4.3 Americas E-Bike Lights Sales Growth
- 4.4 APAC E-Bike Lights Sales Growth
- 4.5 Europe E-Bike Lights Sales Growth
- 4.6 Middle East & Africa E-Bike Lights Sales Growth

5 AMERICAS

- 5.1 Americas E-Bike Lights Sales by Country
 - 5.1.1 Americas E-Bike Lights Sales by Country (2019-2024)
 - 5.1.2 Americas E-Bike Lights Revenue by Country (2019-2024)
- 5.2 Americas E-Bike Lights Sales by Type
- 5.3 Americas E-Bike Lights Sales by Application
- 5.4 United States
- 5.5 Canada
- 5.6 Mexico



5.7 Brazil

6 APAC

- 6.1 APAC E-Bike Lights Sales by Region
 - 6.1.1 APAC E-Bike Lights Sales by Region (2019-2024)
 - 6.1.2 APAC E-Bike Lights Revenue by Region (2019-2024)
- 6.2 APAC E-Bike Lights Sales by Type
- 6.3 APAC E-Bike Lights Sales by Application
- 6.4 China
- 6.5 Japan
- 6.6 South Korea
- 6.7 Southeast Asia
- 6.8 India
- 6.9 Australia
- 6.10 China Taiwan

7 EUROPE

- 7.1 Europe E-Bike Lights by Country
 - 7.1.1 Europe E-Bike Lights Sales by Country (2019-2024)
 - 7.1.2 Europe E-Bike Lights Revenue by Country (2019-2024)
- 7.2 Europe E-Bike Lights Sales by Type
- 7.3 Europe E-Bike Lights Sales by Application
- 7.4 Germany
- 7.5 France
- 7.6 UK
- 7.7 Italy
- 7.8 Russia

8 MIDDLE EAST & AFRICA

- 8.1 Middle East & Africa E-Bike Lights by Country
 - 8.1.1 Middle East & Africa E-Bike Lights Sales by Country (2019-2024)
 - 8.1.2 Middle East & Africa E-Bike Lights Revenue by Country (2019-2024)
- 8.2 Middle East & Africa E-Bike Lights Sales by Type
- 8.3 Middle East & Africa E-Bike Lights Sales by Application
- 8.4 Egypt
- 8.5 South Africa



- 8.6 Israel
- 8.7 Turkey
- 8.8 GCC Countries

9 MARKET DRIVERS, CHALLENGES AND TRENDS

- 9.1 Market Drivers & Growth Opportunities
- 9.2 Market Challenges & Risks
- 9.3 Industry Trends

10 MANUFACTURING COST STRUCTURE ANALYSIS

- 10.1 Raw Material and Suppliers
- 10.2 Manufacturing Cost Structure Analysis of E-Bike Lights
- 10.3 Manufacturing Process Analysis of E-Bike Lights
- 10.4 Industry Chain Structure of E-Bike Lights

11 MARKETING, DISTRIBUTORS AND CUSTOMER

- 11.1 Sales Channel
 - 11.1.1 Direct Channels
 - 11.1.2 Indirect Channels
- 11.2 E-Bike Lights Distributors
- 11.3 E-Bike Lights Customer

12 WORLD FORECAST REVIEW FOR E-BIKE LIGHTS BY GEOGRAPHIC REGION

- 12.1 Global E-Bike Lights Market Size Forecast by Region
 - 12.1.1 Global E-Bike Lights Forecast by Region (2025-2030)
- 12.1.2 Global E-Bike Lights Annual Revenue Forecast by Region (2025-2030)
- 12.2 Americas Forecast by Country
- 12.3 APAC Forecast by Region
- 12.4 Europe Forecast by Country
- 12.5 Middle East & Africa Forecast by Country
- 12.6 Global E-Bike Lights Forecast by Type
- 12.7 Global E-Bike Lights Forecast by Application

13 KEY PLAYERS ANALYSIS



13.1 Bosch

- 13.1.1 Bosch Company Information
- 13.1.2 Bosch E-Bike Lights Product Portfolios and Specifications
- 13.1.3 Bosch E-Bike Lights Sales, Revenue, Price and Gross Margin (2019-2024)
- 13.1.4 Bosch Main Business Overview
- 13.1.5 Bosch Latest Developments

13.2 Axa

- 13.2.1 Axa Company Information
- 13.2.2 Axa E-Bike Lights Product Portfolios and Specifications
- 13.2.3 Axa E-Bike Lights Sales, Revenue, Price and Gross Margin (2019-2024)
- 13.2.4 Axa Main Business Overview
- 13.2.5 Axa Latest Developments
- 13.3 Busch+Muller
 - 13.3.1 Busch+Muller Company Information
 - 13.3.2 Busch+Muller E-Bike Lights Product Portfolios and Specifications
- 13.3.3 Busch+Muller E-Bike Lights Sales, Revenue, Price and Gross Margin (2019-2024)
 - 13.3.4 Busch+Muller Main Business Overview
 - 13.3.5 Busch+Muller Latest Developments

13.4 COBI

- 13.4.1 COBI Company Information
- 13.4.2 COBI E-Bike Lights Product Portfolios and Specifications
- 13.4.3 COBI E-Bike Lights Sales, Revenue, Price and Gross Margin (2019-2024)
- 13.4.4 COBI Main Business Overview
- 13.4.5 COBI Latest Developments

13.5 RFR

- 13.5.1 RFR Company Information
- 13.5.2 RFR E-Bike Lights Product Portfolios and Specifications
- 13.5.3 RFR E-Bike Lights Sales, Revenue, Price and Gross Margin (2019-2024)
- 13.5.4 RFR Main Business Overview
- 13.5.5 RFR Latest Developments

13.6 Supernova

- 13.6.1 Supernova Company Information
- 13.6.2 Supernova E-Bike Lights Product Portfolios and Specifications
- 13.6.3 Supernova E-Bike Lights Sales, Revenue, Price and Gross Margin (2019-2024)
- 13.6.4 Supernova Main Business Overview
- 13.6.5 Supernova Latest Developments
- 13.7 Trelock
- 13.7.1 Trelock Company Information



- 13.7.2 Trelock E-Bike Lights Product Portfolios and Specifications
- 13.7.3 Trelock E-Bike Lights Sales, Revenue, Price and Gross Margin (2019-2024)
- 13.7.4 Trelock Main Business Overview
- 13.7.5 Trelock Latest Developments
- 13.8 Lupine
 - 13.8.1 Lupine Company Information
 - 13.8.2 Lupine E-Bike Lights Product Portfolios and Specifications
 - 13.8.3 Lupine E-Bike Lights Sales, Revenue, Price and Gross Margin (2019-2024)
 - 13.8.4 Lupine Main Business Overview
- 13.8.5 Lupine Latest Developments
- 13.9 Herrmans
- 13.9.1 Herrmans Company Information
- 13.9.2 Herrmans E-Bike Lights Product Portfolios and Specifications
- 13.9.3 Herrmans E-Bike Lights Sales, Revenue, Price and Gross Margin (2019-2024)
- 13.9.4 Herrmans Main Business Overview
- 13.9.5 Herrmans Latest Developments
- 13.10 Garmin
 - 13.10.1 Garmin Company Information
 - 13.10.2 Garmin E-Bike Lights Product Portfolios and Specifications
 - 13.10.3 Garmin E-Bike Lights Sales, Revenue, Price and Gross Margin (2019-2024)
 - 13.10.4 Garmin Main Business Overview
- 13.10.5 Garmin Latest Developments
- 13.11 Lazyne
 - 13.11.1 Lazyne Company Information
 - 13.11.2 Lazyne E-Bike Lights Product Portfolios and Specifications
 - 13.11.3 Lazyne E-Bike Lights Sales, Revenue, Price and Gross Margin (2019-2024)
 - 13.11.4 Lazyne Main Business Overview
 - 13.11.5 Lazyne Latest Developments

14 RESEARCH FINDINGS AND CONCLUSION



List Of Tables

LIST OF TABLES

- Table 1. E-Bike Lights Annual Sales CAGR by Geographic Region (2019, 2023 & 2030) & (\$ millions)
- Table 2. E-Bike Lights Annual Sales CAGR by Country/Region (2019, 2023 & 2030) & (\$ millions)
- Table 3. Major Players of Front Light
- Table 4. Major Players of Rear Light
- Table 5. Global E-Bike Lights Sales by Type (2019-2024) & (K Units)
- Table 6. Global E-Bike Lights Sales Market Share by Type (2019-2024)
- Table 7. Global E-Bike Lights Revenue by Type (2019-2024) & (\$ million)
- Table 8. Global E-Bike Lights Revenue Market Share by Type (2019-2024)
- Table 9. Global E-Bike Lights Sale Price by Type (2019-2024) & (USD/Unit)
- Table 10. Global E-Bike Lights Sales by Application (2019-2024) & (K Units)
- Table 11. Global E-Bike Lights Sales Market Share by Application (2019-2024)
- Table 12. Global E-Bike Lights Revenue by Application (2019-2024)
- Table 13. Global E-Bike Lights Revenue Market Share by Application (2019-2024)
- Table 14. Global E-Bike Lights Sale Price by Application (2019-2024) & (USD/Unit)
- Table 15. Global E-Bike Lights Sales by Company (2019-2024) & (K Units)
- Table 16. Global E-Bike Lights Sales Market Share by Company (2019-2024)
- Table 17. Global E-Bike Lights Revenue by Company (2019-2024) (\$ Millions)
- Table 18. Global E-Bike Lights Revenue Market Share by Company (2019-2024)
- Table 19. Global E-Bike Lights Sale Price by Company (2019-2024) & (USD/Unit)
- Table 20. Key Manufacturers E-Bike Lights Producing Area Distribution and Sales Area
- Table 21. Players E-Bike Lights Products Offered
- Table 22. E-Bike Lights Concentration Ratio (CR3, CR5 and CR10) & (2019-2024)
- Table 23. New Products and Potential Entrants
- Table 24. Mergers & Acquisitions, Expansion
- Table 25. Global E-Bike Lights Sales by Geographic Region (2019-2024) & (K Units)
- Table 26. Global E-Bike Lights Sales Market Share Geographic Region (2019-2024)
- Table 27. Global E-Bike Lights Revenue by Geographic Region (2019-2024) & (\$ millions)
- Table 28. Global E-Bike Lights Revenue Market Share by Geographic Region (2019-2024)
- Table 29. Global E-Bike Lights Sales by Country/Region (2019-2024) & (K Units)
- Table 30. Global E-Bike Lights Sales Market Share by Country/Region (2019-2024)
- Table 31. Global E-Bike Lights Revenue by Country/Region (2019-2024) & (\$ millions)



- Table 32. Global E-Bike Lights Revenue Market Share by Country/Region (2019-2024)
- Table 33. Americas E-Bike Lights Sales by Country (2019-2024) & (K Units)
- Table 34. Americas E-Bike Lights Sales Market Share by Country (2019-2024)
- Table 35. Americas E-Bike Lights Revenue by Country (2019-2024) & (\$ Millions)
- Table 36. Americas E-Bike Lights Revenue Market Share by Country (2019-2024)
- Table 37. Americas E-Bike Lights Sales by Type (2019-2024) & (K Units)
- Table 38. Americas E-Bike Lights Sales by Application (2019-2024) & (K Units)
- Table 39. APAC E-Bike Lights Sales by Region (2019-2024) & (K Units)
- Table 40. APAC E-Bike Lights Sales Market Share by Region (2019-2024)
- Table 41. APAC E-Bike Lights Revenue by Region (2019-2024) & (\$ Millions)
- Table 42. APAC E-Bike Lights Revenue Market Share by Region (2019-2024)
- Table 43. APAC E-Bike Lights Sales by Type (2019-2024) & (K Units)
- Table 44. APAC E-Bike Lights Sales by Application (2019-2024) & (K Units)
- Table 45. Europe E-Bike Lights Sales by Country (2019-2024) & (K Units)
- Table 46. Europe E-Bike Lights Sales Market Share by Country (2019-2024)
- Table 47. Europe E-Bike Lights Revenue by Country (2019-2024) & (\$ Millions)
- Table 48. Europe E-Bike Lights Revenue Market Share by Country (2019-2024)
- Table 49. Europe E-Bike Lights Sales by Type (2019-2024) & (K Units)
- Table 50. Europe E-Bike Lights Sales by Application (2019-2024) & (K Units)
- Table 51. Middle East & Africa E-Bike Lights Sales by Country (2019-2024) & (K Units)
- Table 52. Middle East & Africa E-Bike Lights Sales Market Share by Country (2019-2024)
- Table 53. Middle East & Africa E-Bike Lights Revenue by Country (2019-2024) & (\$ Millions)
- Table 54. Middle East & Africa E-Bike Lights Revenue Market Share by Country (2019-2024)
- Table 55. Middle East & Africa E-Bike Lights Sales by Type (2019-2024) & (K Units)
- Table 56. Middle East & Africa E-Bike Lights Sales by Application (2019-2024) & (K Units)
- Table 57. Key Market Drivers & Growth Opportunities of E-Bike Lights
- Table 58. Key Market Challenges & Risks of E-Bike Lights
- Table 59. Key Industry Trends of E-Bike Lights
- Table 60. E-Bike Lights Raw Material
- Table 61. Key Suppliers of Raw Materials
- Table 62. E-Bike Lights Distributors List
- Table 63. E-Bike Lights Customer List
- Table 64. Global E-Bike Lights Sales Forecast by Region (2025-2030) & (K Units)
- Table 65. Global E-Bike Lights Revenue Forecast by Region (2025-2030) & (\$ millions)
- Table 66. Americas E-Bike Lights Sales Forecast by Country (2025-2030) & (K Units)



- Table 67. Americas E-Bike Lights Revenue Forecast by Country (2025-2030) & (\$ millions)
- Table 68. APAC E-Bike Lights Sales Forecast by Region (2025-2030) & (K Units)
- Table 69. APAC E-Bike Lights Revenue Forecast by Region (2025-2030) & (\$ millions)
- Table 70. Europe E-Bike Lights Sales Forecast by Country (2025-2030) & (K Units)
- Table 71. Europe E-Bike Lights Revenue Forecast by Country (2025-2030) & (\$ millions)
- Table 72. Middle East & Africa E-Bike Lights Sales Forecast by Country (2025-2030) & (K Units)
- Table 73. Middle East & Africa E-Bike Lights Revenue Forecast by Country (2025-2030) & (\$ millions)
- Table 74. Global E-Bike Lights Sales Forecast by Type (2025-2030) & (K Units)
- Table 75. Global E-Bike Lights Revenue Forecast by Type (2025-2030) & (\$ Millions)
- Table 76. Global E-Bike Lights Sales Forecast by Application (2025-2030) & (K Units)
- Table 77. Global E-Bike Lights Revenue Forecast by Application (2025-2030) & (\$ Millions)
- Table 78. Bosch Basic Information, E-Bike Lights Manufacturing Base, Sales Area and Its Competitors
- Table 79. Bosch E-Bike Lights Product Portfolios and Specifications
- Table 80. Bosch E-Bike Lights Sales (K Units), Revenue (\$ Million), Price (USD/Unit) and Gross Margin (2019-2024)
- Table 81. Bosch Main Business
- Table 82. Bosch Latest Developments
- Table 83. Axa Basic Information, E-Bike Lights Manufacturing Base, Sales Area and Its Competitors
- Table 84. Axa E-Bike Lights Product Portfolios and Specifications
- Table 85. Axa E-Bike Lights Sales (K Units), Revenue (\$ Million), Price (USD/Unit) and Gross Margin (2019-2024)
- Table 86. Axa Main Business
- Table 87. Axa Latest Developments
- Table 88. Busch+Muller Basic Information, E-Bike Lights Manufacturing Base, Sales Area and Its Competitors
- Table 89. Busch+Muller E-Bike Lights Product Portfolios and Specifications
- Table 90. Busch+Muller E-Bike Lights Sales (K Units), Revenue (\$ Million), Price (USD/Unit) and Gross Margin (2019-2024)
- Table 91. Busch+Muller Main Business
- Table 92. Busch+Muller Latest Developments
- Table 93. COBI Basic Information, E-Bike Lights Manufacturing Base, Sales Area and Its Competitors



Table 94. COBI E-Bike Lights Product Portfolios and Specifications

Table 95. COBI E-Bike Lights Sales (K Units), Revenue (\$ Million), Price (USD/Unit)

and Gross Margin (2019-2024)

Table 96. COBI Main Business

Table 97. COBI Latest Developments

Table 98. RFR Basic Information, E-Bike Lights Manufacturing Base, Sales Area and Its Competitors

Table 99. RFR E-Bike Lights Product Portfolios and Specifications

Table 100. RFR E-Bike Lights Sales (K Units), Revenue (\$ Million), Price (USD/Unit)

and Gross Margin (2019-2024)

Table 101. RFR Main Business

Table 102. RFR Latest Developments

Table 103. Supernova Basic Information, E-Bike Lights Manufacturing Base, Sales Area and Its Competitors

Table 104. Supernova E-Bike Lights Product Portfolios and Specifications

Table 105. Supernova E-Bike Lights Sales (K Units), Revenue (\$ Million), Price

(USD/Unit) and Gross Margin (2019-2024)

Table 106. Supernova Main Business

Table 107. Supernova Latest Developments

Table 108. Trelock Basic Information, E-Bike Lights Manufacturing Base, Sales Area and Its Competitors

Table 109. Trelock E-Bike Lights Product Portfolios and Specifications

Table 110. Trelock E-Bike Lights Sales (K Units), Revenue (\$ Million), Price (USD/Unit) and Gross Margin (2019-2024)

Table 111. Trelock Main Business

Table 112. Trelock Latest Developments

Table 113. Lupine Basic Information, E-Bike Lights Manufacturing Base, Sales Area and Its Competitors

Table 114. Lupine E-Bike Lights Product Portfolios and Specifications

Table 115. Lupine E-Bike Lights Sales (K Units), Revenue (\$ Million), Price (USD/Unit) and Gross Margin (2019-2024)

Table 116. Lupine Main Business

Table 117. Lupine Latest Developments

Table 118. Herrmans Basic Information, E-Bike Lights Manufacturing Base, Sales Area and Its Competitors

Table 119. Herrmans E-Bike Lights Product Portfolios and Specifications

Table 120. Herrmans E-Bike Lights Sales (K Units), Revenue (\$ Million), Price

(USD/Unit) and Gross Margin (2019-2024)

Table 121. Herrmans Main Business



Table 122. Herrmans Latest Developments

Table 123. Garmin Basic Information, E-Bike Lights Manufacturing Base, Sales Area and Its Competitors

Table 124. Garmin E-Bike Lights Product Portfolios and Specifications

Table 125. Garmin E-Bike Lights Sales (K Units), Revenue (\$ Million), Price (USD/Unit) and Gross Margin (2019-2024)

Table 126. Garmin Main Business

Table 127. Garmin Latest Developments

Table 128. Lazyne Basic Information, E-Bike Lights Manufacturing Base, Sales Area and Its Competitors

Table 129. Lazyne E-Bike Lights Product Portfolios and Specifications

Table 130. Lazyne E-Bike Lights Sales (K Units), Revenue (\$ Million), Price (USD/Unit) and Gross Margin (2019-2024)

Table 131. Lazyne Main Business

Table 132. Lazyne Latest Developments



List Of Figures

LIST OF FIGURES

- Figure 1. Picture of E-Bike Lights
- Figure 2. E-Bike Lights Report Years Considered
- Figure 3. Research Objectives
- Figure 4. Research Methodology
- Figure 5. Research Process and Data Source
- Figure 6. Global E-Bike Lights Sales Growth Rate 2019-2030 (K Units)
- Figure 7. Global E-Bike Lights Revenue Growth Rate 2019-2030 (\$ Millions)
- Figure 8. E-Bike Lights Sales by Region (2019, 2023 & 2030) & (\$ Millions)
- Figure 9. Product Picture of Front Light
- Figure 10. Product Picture of Rear Light
- Figure 11. Global E-Bike Lights Sales Market Share by Type in 2023
- Figure 12. Global E-Bike Lights Revenue Market Share by Type (2019-2024)
- Figure 13. E-Bike Lights Consumed in Hub Motors E-Bike
- Figure 14. Global E-Bike Lights Market: Hub Motors E-Bike (2019-2024) & (K Units)
- Figure 15. E-Bike Lights Consumed in Mid Drive E-Bike
- Figure 16. Global E-Bike Lights Market: Mid Drive E-Bike (2019-2024) & (K Units)
- Figure 17. Global E-Bike Lights Sales Market Share by Application (2023)
- Figure 18. Global E-Bike Lights Revenue Market Share by Application in 2023
- Figure 19. E-Bike Lights Sales Market by Company in 2023 (K Units)
- Figure 20. Global E-Bike Lights Sales Market Share by Company in 2023
- Figure 21. E-Bike Lights Revenue Market by Company in 2023 (\$ Million)
- Figure 22. Global E-Bike Lights Revenue Market Share by Company in 2023
- Figure 23. Global E-Bike Lights Sales Market Share by Geographic Region (2019-2024)
- Figure 24. Global E-Bike Lights Revenue Market Share by Geographic Region in 2023
- Figure 25. Americas E-Bike Lights Sales 2019-2024 (K Units)
- Figure 26. Americas E-Bike Lights Revenue 2019-2024 (\$ Millions)
- Figure 27. APAC E-Bike Lights Sales 2019-2024 (K Units)
- Figure 28. APAC E-Bike Lights Revenue 2019-2024 (\$ Millions)
- Figure 29. Europe E-Bike Lights Sales 2019-2024 (K Units)
- Figure 30. Europe E-Bike Lights Revenue 2019-2024 (\$ Millions)
- Figure 31. Middle East & Africa E-Bike Lights Sales 2019-2024 (K Units)
- Figure 32. Middle East & Africa E-Bike Lights Revenue 2019-2024 (\$ Millions)
- Figure 33. Americas E-Bike Lights Sales Market Share by Country in 2023
- Figure 34. Americas E-Bike Lights Revenue Market Share by Country in 2023
- Figure 35. Americas E-Bike Lights Sales Market Share by Type (2019-2024)



- Figure 36. Americas E-Bike Lights Sales Market Share by Application (2019-2024)
- Figure 37. United States E-Bike Lights Revenue Growth 2019-2024 (\$ Millions)
- Figure 38. Canada E-Bike Lights Revenue Growth 2019-2024 (\$ Millions)
- Figure 39. Mexico E-Bike Lights Revenue Growth 2019-2024 (\$ Millions)
- Figure 40. Brazil E-Bike Lights Revenue Growth 2019-2024 (\$ Millions)
- Figure 41. APAC E-Bike Lights Sales Market Share by Region in 2023
- Figure 42. APAC E-Bike Lights Revenue Market Share by Regions in 2023
- Figure 43. APAC E-Bike Lights Sales Market Share by Type (2019-2024)
- Figure 44. APAC E-Bike Lights Sales Market Share by Application (2019-2024)
- Figure 45. China E-Bike Lights Revenue Growth 2019-2024 (\$ Millions)
- Figure 46. Japan E-Bike Lights Revenue Growth 2019-2024 (\$ Millions)
- Figure 47. South Korea E-Bike Lights Revenue Growth 2019-2024 (\$ Millions)
- Figure 48. Southeast Asia E-Bike Lights Revenue Growth 2019-2024 (\$ Millions)
- Figure 49. India E-Bike Lights Revenue Growth 2019-2024 (\$ Millions)
- Figure 50. Australia E-Bike Lights Revenue Growth 2019-2024 (\$ Millions)
- Figure 51. China Taiwan E-Bike Lights Revenue Growth 2019-2024 (\$ Millions)
- Figure 52. Europe E-Bike Lights Sales Market Share by Country in 2023
- Figure 53. Europe E-Bike Lights Revenue Market Share by Country in 2023
- Figure 54. Europe E-Bike Lights Sales Market Share by Type (2019-2024)
- Figure 55. Europe E-Bike Lights Sales Market Share by Application (2019-2024)
- Figure 56. Germany E-Bike Lights Revenue Growth 2019-2024 (\$ Millions)
- Figure 57. France E-Bike Lights Revenue Growth 2019-2024 (\$ Millions)
- Figure 58. UK E-Bike Lights Revenue Growth 2019-2024 (\$ Millions)
- Figure 59. Italy E-Bike Lights Revenue Growth 2019-2024 (\$ Millions)
- Figure 60. Russia E-Bike Lights Revenue Growth 2019-2024 (\$ Millions)
- Figure 61. Middle East & Africa E-Bike Lights Sales Market Share by Country in 2023
- Figure 62. Middle East & Africa E-Bike Lights Revenue Market Share by Country in 2023
- Figure 63. Middle East & Africa E-Bike Lights Sales Market Share by Type (2019-2024)
- Figure 64. Middle East & Africa E-Bike Lights Sales Market Share by Application (2019-2024)
- Figure 65. Egypt E-Bike Lights Revenue Growth 2019-2024 (\$ Millions)
- Figure 66. South Africa E-Bike Lights Revenue Growth 2019-2024 (\$ Millions)
- Figure 67. Israel E-Bike Lights Revenue Growth 2019-2024 (\$ Millions)
- Figure 68. Turkey E-Bike Lights Revenue Growth 2019-2024 (\$ Millions)
- Figure 69. GCC Country E-Bike Lights Revenue Growth 2019-2024 (\$ Millions)
- Figure 70. Manufacturing Cost Structure Analysis of E-Bike Lights in 2023
- Figure 71. Manufacturing Process Analysis of E-Bike Lights
- Figure 72. Industry Chain Structure of E-Bike Lights



Figure 73. Channels of Distribution

Figure 74. Global E-Bike Lights Sales Market Forecast by Region (2025-2030)

Figure 75. Global E-Bike Lights Revenue Market Share Forecast by Region (2025-2030)

Figure 76. Global E-Bike Lights Sales Market Share Forecast by Type (2025-2030)

Figure 77. Global E-Bike Lights Revenue Market Share Forecast by Type (2025-2030)

Figure 78. Global E-Bike Lights Sales Market Share Forecast by Application (2025-2030)

Figure 79. Global E-Bike Lights Revenue Market Share Forecast by Application (2025-2030)



I would like to order

Product name: Global E-Bike Lights Market Growth 2024-2030

Product link: https://marketpublishers.com/r/G9573BA53E1EN.html

Price: US\$ 3,660.00 (Single User License / Electronic Delivery)

If you want to order Corporate License or Hard Copy, please, contact our Customer

Service:

info@marketpublishers.com

Payment

First name: Last name:

To pay by Credit Card (Visa, MasterCard, American Express, PayPal), please, click button on product page https://marketpublishers.com/r/G9573BA53E1EN.html

To pay by Wire Transfer, please, fill in your contact details in the form below:

Email:	
Company:	
Address:	
City:	
Zip code:	
Country:	
Tel:	
Fax:	
Your message:	
	**All fields are required
	Custumer signature

To place an order via fax simply print this form, fill in the information below and fax the completed form to +44 20 7900 3970

& Conditions at https://marketpublishers.com/docs/terms.html

Please, note that by ordering from marketpublishers.com you are agreeing to our Terms