

### Global Dual Link DVI Cable Market Growth 2023-2029

https://marketpublishers.com/r/GB6EC2CC8E67EN.html

Date: August 2023

Pages: 104

Price: US\$ 3,660.00 (Single User License)

ID: GB6EC2CC8E67EN

#### **Abstracts**

The report requires updating with new data and is sent in 48 hours after order is placed.

According to our (LP Info Research) latest study, the global Dual Link DVI Cable market size was valued at US\$ million in 2022. With growing demand in downstream market and recovery from influence of COVID-19 and the Russia-Ukraine War, the Dual Link DVI Cable is forecast to a readjusted size of US\$ million by 2029 with a CAGR of % during review period.

The research report highlights the growth potential of the global Dual Link DVI Cable market. With recovery from influence of COVID-19 and the Russia-Ukraine War, Dual Link DVI Cable are expected to show stable growth in the future market. However, product differentiation, reducing costs, and supply chain optimization remain crucial for the widespread adoption of Dual Link DVI Cable. Market players need to invest in research and development, forge strategic partnerships, and align their offerings with evolving consumer preferences to capitalize on the immense opportunities presented by the Dual Link DVI Cable market.

#### Key Features:

The report on Dual Link DVI Cable market reflects various aspects and provide valuable insights into the industry.

Market Size and Growth: The research report provide an overview of the current size and growth of the Dual Link DVI Cable market. It may include historical data, market segmentation by Type (e.g., Less than 3m, 3m to 5m), and regional breakdowns.

Market Drivers and Challenges: The report can identify and analyse the factors driving the growth of the Dual Link DVI Cable market, such as government regulations,



environmental concerns, technological advancements, and changing consumer preferences. It can also highlight the challenges faced by the industry, including infrastructure limitations, range anxiety, and high upfront costs.

Competitive Landscape: The research report provides analysis of the competitive landscape within the Dual Link DVI Cable market. It includes profiles of key players, their market share, strategies, and product offerings. The report can also highlight emerging players and their potential impact on the market.

Technological Developments: The research report can delve into the latest technological developments in the Dual Link DVI Cable industry. This include advancements in Dual Link DVI Cable technology, Dual Link DVI Cable new entrants, Dual Link DVI Cable new investment, and other innovations that are shaping the future of Dual Link DVI Cable.

Downstream Procumbent Preference: The report can shed light on customer procumbent behaviour and adoption trends in the Dual Link DVI Cable market. It includes factors influencing customer ' purchasing decisions, preferences for Dual Link DVI Cable product.

Government Policies and Incentives: The research report analyse the impact of government policies and incentives on the Dual Link DVI Cable market. This may include an assessment of regulatory frameworks, subsidies, tax incentives, and other measures aimed at promoting Dual Link DVI Cable market. The report also evaluates the effectiveness of these policies in driving market growth.

Environmental Impact and Sustainability: The research report assess the environmental impact and sustainability aspects of the Dual Link DVI Cable market.

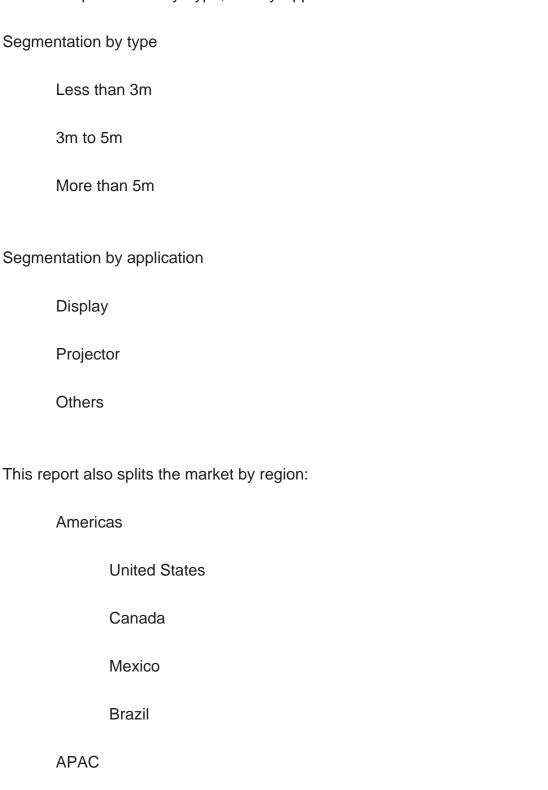
Market Forecasts and Future Outlook: Based on the analysis conducted, the research report provide market forecasts and outlook for the Dual Link DVI Cable industry. This includes projections of market size, growth rates, regional trends, and predictions on technological advancements and policy developments.

Recommendations and Opportunities: The report conclude with recommendations for industry stakeholders, policymakers, and investors. It highlights potential opportunities for market players to capitalize on emerging trends, overcome challenges, and contribute to the growth and development of the Dual Link DVI Cable market.



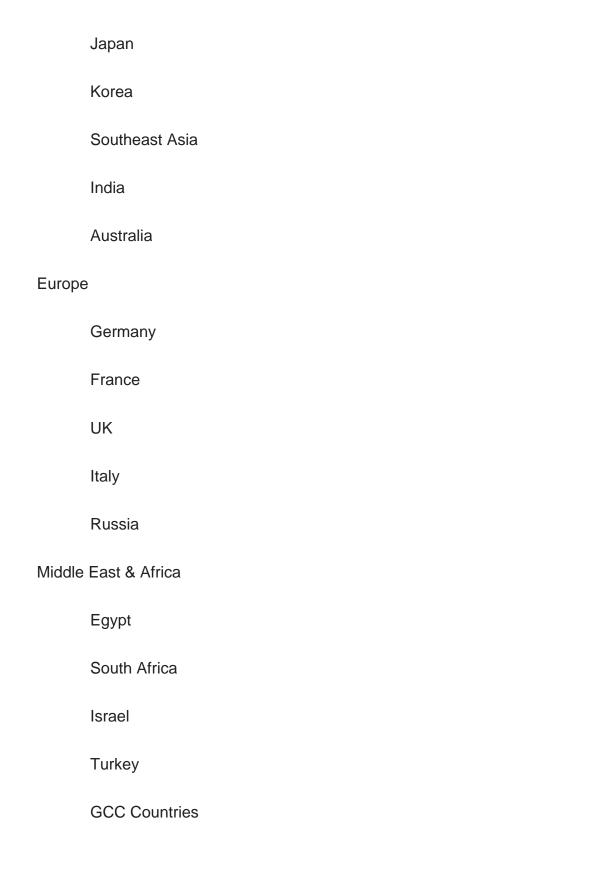
#### Market Segmentation:

Dual Link DVI Cable market is split by Type and by Application. For the period 2018-2029, the growth among segments provides accurate calculations and forecasts for consumption value by Type, and by Application in terms of volume and value.



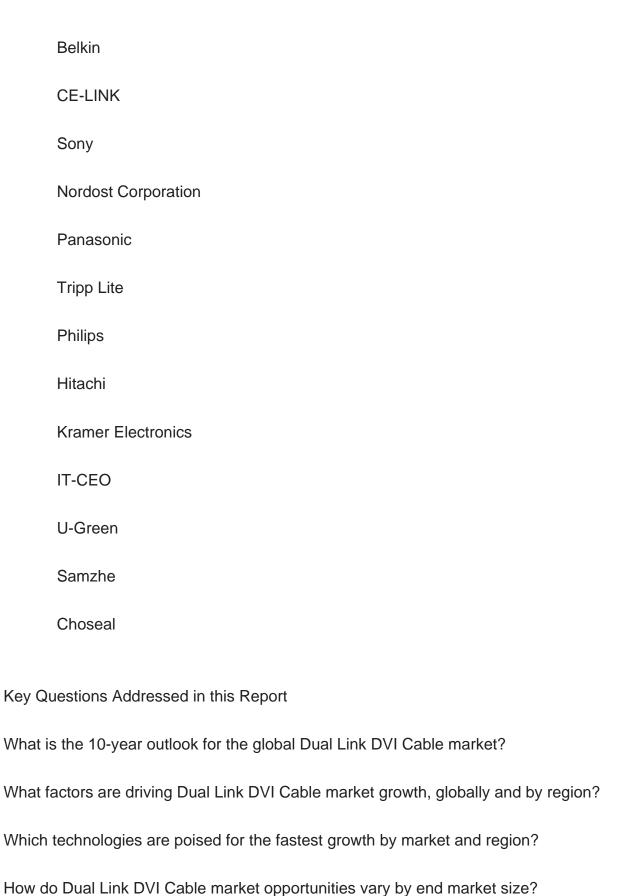
China





The below companies that are profiled have been selected based on inputs gathered from primary experts and analyzing the company's coverage, product portfolio, its market penetration.





How does Dual Link DVI Cable break out type, application?



What are the influences of COVID-19 and Russia-Ukraine war?



#### **Contents**

#### 1 SCOPE OF THE REPORT

- 1.1 Market Introduction
- 1.2 Years Considered
- 1.3 Research Objectives
- 1.4 Market Research Methodology
- 1.5 Research Process and Data Source
- 1.6 Economic Indicators
- 1.7 Currency Considered
- 1.8 Market Estimation Caveats

#### **2 EXECUTIVE SUMMARY**

- 2.1 World Market Overview
  - 2.1.1 Global Dual Link DVI Cable Annual Sales 2018-2029
- 2.1.2 World Current & Future Analysis for Dual Link DVI Cable by Geographic Region, 2018, 2022 & 2029
- 2.1.3 World Current & Future Analysis for Dual Link DVI Cable by Country/Region, 2018, 2022 & 2029
- 2.2 Dual Link DVI Cable Segment by Type
  - 2.2.1 Less than 3m
  - 2.2.2 3m to 5m
  - 2.2.3 More than 5m
- 2.3 Dual Link DVI Cable Sales by Type
- 2.3.1 Global Dual Link DVI Cable Sales Market Share by Type (2018-2023)
- 2.3.2 Global Dual Link DVI Cable Revenue and Market Share by Type (2018-2023)
- 2.3.3 Global Dual Link DVI Cable Sale Price by Type (2018-2023)
- 2.4 Dual Link DVI Cable Segment by Application
  - 2.4.1 Display
  - 2.4.2 Projector
  - 2.4.3 Others
- 2.5 Dual Link DVI Cable Sales by Application
  - 2.5.1 Global Dual Link DVI Cable Sale Market Share by Application (2018-2023)
- 2.5.2 Global Dual Link DVI Cable Revenue and Market Share by Application (2018-2023)
- 2.5.3 Global Dual Link DVI Cable Sale Price by Application (2018-2023)



#### 3 GLOBAL DUAL LINK DVI CABLE BY COMPANY

- 3.1 Global Dual Link DVI Cable Breakdown Data by Company
  - 3.1.1 Global Dual Link DVI Cable Annual Sales by Company (2018-2023)
  - 3.1.2 Global Dual Link DVI Cable Sales Market Share by Company (2018-2023)
- 3.2 Global Dual Link DVI Cable Annual Revenue by Company (2018-2023)
- 3.2.1 Global Dual Link DVI Cable Revenue by Company (2018-2023)
- 3.2.2 Global Dual Link DVI Cable Revenue Market Share by Company (2018-2023)
- 3.3 Global Dual Link DVI Cable Sale Price by Company
- 3.4 Key Manufacturers Dual Link DVI Cable Producing Area Distribution, Sales Area, Product Type
  - 3.4.1 Key Manufacturers Dual Link DVI Cable Product Location Distribution
  - 3.4.2 Players Dual Link DVI Cable Products Offered
- 3.5 Market Concentration Rate Analysis
  - 3.5.1 Competition Landscape Analysis
  - 3.5.2 Concentration Ratio (CR3, CR5 and CR10) & (2018-2023)
- 3.6 New Products and Potential Entrants
- 3.7 Mergers & Acquisitions, Expansion

# 4 WORLD HISTORIC REVIEW FOR DUAL LINK DVI CABLE BY GEOGRAPHIC REGION

- 4.1 World Historic Dual Link DVI Cable Market Size by Geographic Region (2018-2023)
- 4.1.1 Global Dual Link DVI Cable Annual Sales by Geographic Region (2018-2023)
- 4.1.2 Global Dual Link DVI Cable Annual Revenue by Geographic Region (2018-2023)
- 4.2 World Historic Dual Link DVI Cable Market Size by Country/Region (2018-2023)
  - 4.2.1 Global Dual Link DVI Cable Annual Sales by Country/Region (2018-2023)
- 4.2.2 Global Dual Link DVI Cable Annual Revenue by Country/Region (2018-2023)
- 4.3 Americas Dual Link DVI Cable Sales Growth
- 4.4 APAC Dual Link DVI Cable Sales Growth
- 4.5 Europe Dual Link DVI Cable Sales Growth
- 4.6 Middle East & Africa Dual Link DVI Cable Sales Growth

#### **5 AMERICAS**

- 5.1 Americas Dual Link DVI Cable Sales by Country
  - 5.1.1 Americas Dual Link DVI Cable Sales by Country (2018-2023)
  - 5.1.2 Americas Dual Link DVI Cable Revenue by Country (2018-2023)
- 5.2 Americas Dual Link DVI Cable Sales by Type



- 5.3 Americas Dual Link DVI Cable Sales by Application
- 5.4 United States
- 5.5 Canada
- 5.6 Mexico
- 5.7 Brazil

#### 6 APAC

- 6.1 APAC Dual Link DVI Cable Sales by Region
  - 6.1.1 APAC Dual Link DVI Cable Sales by Region (2018-2023)
  - 6.1.2 APAC Dual Link DVI Cable Revenue by Region (2018-2023)
- 6.2 APAC Dual Link DVI Cable Sales by Type
- 6.3 APAC Dual Link DVI Cable Sales by Application
- 6.4 China
- 6.5 Japan
- 6.6 South Korea
- 6.7 Southeast Asia
- 6.8 India
- 6.9 Australia
- 6.10 China Taiwan

#### **7 EUROPE**

- 7.1 Europe Dual Link DVI Cable by Country
  - 7.1.1 Europe Dual Link DVI Cable Sales by Country (2018-2023)
  - 7.1.2 Europe Dual Link DVI Cable Revenue by Country (2018-2023)
- 7.2 Europe Dual Link DVI Cable Sales by Type
- 7.3 Europe Dual Link DVI Cable Sales by Application
- 7.4 Germany
- 7.5 France
- 7.6 UK
- 7.7 Italy
- 7.8 Russia

#### **8 MIDDLE EAST & AFRICA**

- 8.1 Middle East & Africa Dual Link DVI Cable by Country
- 8.1.1 Middle East & Africa Dual Link DVI Cable Sales by Country (2018-2023)
- 8.1.2 Middle East & Africa Dual Link DVI Cable Revenue by Country (2018-2023)



- 8.2 Middle East & Africa Dual Link DVI Cable Sales by Type
- 8.3 Middle East & Africa Dual Link DVI Cable Sales by Application
- 8.4 Egypt
- 8.5 South Africa
- 8.6 Israel
- 8.7 Turkey
- 8.8 GCC Countries

#### 9 MARKET DRIVERS, CHALLENGES AND TRENDS

- 9.1 Market Drivers & Growth Opportunities
- 9.2 Market Challenges & Risks
- 9.3 Industry Trends

#### 10 MANUFACTURING COST STRUCTURE ANALYSIS

- 10.1 Raw Material and Suppliers
- 10.2 Manufacturing Cost Structure Analysis of Dual Link DVI Cable
- 10.3 Manufacturing Process Analysis of Dual Link DVI Cable
- 10.4 Industry Chain Structure of Dual Link DVI Cable

#### 11 MARKETING, DISTRIBUTORS AND CUSTOMER

- 11.1 Sales Channel
  - 11.1.1 Direct Channels
  - 11.1.2 Indirect Channels
- 11.2 Dual Link DVI Cable Distributors
- 11.3 Dual Link DVI Cable Customer

# 12 WORLD FORECAST REVIEW FOR DUAL LINK DVI CABLE BY GEOGRAPHIC REGION

- 12.1 Global Dual Link DVI Cable Market Size Forecast by Region
  - 12.1.1 Global Dual Link DVI Cable Forecast by Region (2024-2029)
  - 12.1.2 Global Dual Link DVI Cable Annual Revenue Forecast by Region (2024-2029)
- 12.2 Americas Forecast by Country
- 12.3 APAC Forecast by Region
- 12.4 Europe Forecast by Country
- 12.5 Middle East & Africa Forecast by Country



#### 12.6 Global Dual Link DVI Cable Forecast by Type

#### 12.7 Global Dual Link DVI Cable Forecast by Application

#### 13 KEY PLAYERS ANALYSIS

4	_			- 1		kin		
1	٠.	- 1	ĸ	$\sim$	11/	In		
- 1	. )	) <u> </u>	ı	<b>—</b>	ın			

- 13.1.1 Belkin Company Information
- 13.1.2 Belkin Dual Link DVI Cable Product Portfolios and Specifications
- 13.1.3 Belkin Dual Link DVI Cable Sales, Revenue, Price and Gross Margin (2018-2023)
  - 13.1.4 Belkin Main Business Overview
  - 13.1.5 Belkin Latest Developments
- 13.2 CE-LINK
  - 13.2.1 CE-LINK Company Information
  - 13.2.2 CE-LINK Dual Link DVI Cable Product Portfolios and Specifications
- 13.2.3 CE-LINK Dual Link DVI Cable Sales, Revenue, Price and Gross Margin (2018-2023)
  - 13.2.4 CE-LINK Main Business Overview
  - 13.2.5 CE-LINK Latest Developments

#### 13.3 Sony

- 13.3.1 Sony Company Information
- 13.3.2 Sony Dual Link DVI Cable Product Portfolios and Specifications
- 13.3.3 Sony Dual Link DVI Cable Sales, Revenue, Price and Gross Margin (2018-2023)
  - 13.3.4 Sony Main Business Overview
  - 13.3.5 Sony Latest Developments
- 13.4 Nordost Corporation
  - 13.4.1 Nordost Corporation Company Information
  - 13.4.2 Nordost Corporation Dual Link DVI Cable Product Portfolios and Specifications
- 13.4.3 Nordost Corporation Dual Link DVI Cable Sales, Revenue, Price and Gross Margin (2018-2023)
  - 13.4.4 Nordost Corporation Main Business Overview
  - 13.4.5 Nordost Corporation Latest Developments
- 13.5 Panasonic
  - 13.5.1 Panasonic Company Information
  - 13.5.2 Panasonic Dual Link DVI Cable Product Portfolios and Specifications
- 13.5.3 Panasonic Dual Link DVI Cable Sales, Revenue, Price and Gross Margin (2018-2023)
  - 13.5.4 Panasonic Main Business Overview



- 13.5.5 Panasonic Latest Developments
- 13.6 Tripp Lite
- 13.6.1 Tripp Lite Company Information
- 13.6.2 Tripp Lite Dual Link DVI Cable Product Portfolios and Specifications
- 13.6.3 Tripp Lite Dual Link DVI Cable Sales, Revenue, Price and Gross Margin (2018-2023)
  - 13.6.4 Tripp Lite Main Business Overview
  - 13.6.5 Tripp Lite Latest Developments
- 13.7 Philips
  - 13.7.1 Philips Company Information
  - 13.7.2 Philips Dual Link DVI Cable Product Portfolios and Specifications
- 13.7.3 Philips Dual Link DVI Cable Sales, Revenue, Price and Gross Margin (2018-2023)
  - 13.7.4 Philips Main Business Overview
  - 13.7.5 Philips Latest Developments
- 13.8 Hitachi
  - 13.8.1 Hitachi Company Information
  - 13.8.2 Hitachi Dual Link DVI Cable Product Portfolios and Specifications
- 13.8.3 Hitachi Dual Link DVI Cable Sales, Revenue, Price and Gross Margin (2018-2023)
  - 13.8.4 Hitachi Main Business Overview
  - 13.8.5 Hitachi Latest Developments
- 13.9 Kramer Electronics
  - 13.9.1 Kramer Electronics Company Information
  - 13.9.2 Kramer Electronics Dual Link DVI Cable Product Portfolios and Specifications
- 13.9.3 Kramer Electronics Dual Link DVI Cable Sales, Revenue, Price and Gross Margin (2018-2023)
  - 13.9.4 Kramer Electronics Main Business Overview
  - 13.9.5 Kramer Electronics Latest Developments
- 13.10 IT-CEO
  - 13.10.1 IT-CEO Company Information
  - 13.10.2 IT-CEO Dual Link DVI Cable Product Portfolios and Specifications
- 13.10.3 IT-CEO Dual Link DVI Cable Sales, Revenue, Price and Gross Margin (2018-2023)
  - 13.10.4 IT-CEO Main Business Overview
  - 13.10.5 IT-CEO Latest Developments
- 13.11 U-Green
  - 13.11.1 U-Green Company Information
  - 13.11.2 U-Green Dual Link DVI Cable Product Portfolios and Specifications



- 13.11.3 U-Green Dual Link DVI Cable Sales, Revenue, Price and Gross Margin (2018-2023)
  - 13.11.4 U-Green Main Business Overview
  - 13.11.5 U-Green Latest Developments
- 13.12 Samzhe
  - 13.12.1 Samzhe Company Information
  - 13.12.2 Samzhe Dual Link DVI Cable Product Portfolios and Specifications
- 13.12.3 Samzhe Dual Link DVI Cable Sales, Revenue, Price and Gross Margin (2018-2023)
  - 13.12.4 Samzhe Main Business Overview
  - 13.12.5 Samzhe Latest Developments
- 13.13 Choseal
  - 13.13.1 Choseal Company Information
  - 13.13.2 Choseal Dual Link DVI Cable Product Portfolios and Specifications
- 13.13.3 Choseal Dual Link DVI Cable Sales, Revenue, Price and Gross Margin (2018-2023)
  - 13.13.4 Choseal Main Business Overview
  - 13.13.5 Choseal Latest Developments

#### 14 RESEARCH FINDINGS AND CONCLUSION



#### **List Of Tables**

#### LIST OF TABLES

- Table 1. Dual Link DVI Cable Annual Sales CAGR by Geographic Region (2018, 2022
- & 2029) & (\$ millions)
- Table 2. Dual Link DVI Cable Annual Sales CAGR by Country/Region (2018, 2022 &
- 2029) & (\$ millions)
- Table 3. Major Players of Less than 3m
- Table 4. Major Players of 3m to 5m
- Table 5. Major Players of More than 5m
- Table 6. Global Dual Link DVI Cable Sales by Type (2018-2023) & (K Units)
- Table 7. Global Dual Link DVI Cable Sales Market Share by Type (2018-2023)
- Table 8. Global Dual Link DVI Cable Revenue by Type (2018-2023) & (\$ million)
- Table 9. Global Dual Link DVI Cable Revenue Market Share by Type (2018-2023)
- Table 10. Global Dual Link DVI Cable Sale Price by Type (2018-2023) & (US\$/Unit)
- Table 11. Global Dual Link DVI Cable Sales by Application (2018-2023) & (K Units)
- Table 12. Global Dual Link DVI Cable Sales Market Share by Application (2018-2023)
- Table 13. Global Dual Link DVI Cable Revenue by Application (2018-2023)
- Table 14. Global Dual Link DVI Cable Revenue Market Share by Application (2018-2023)
- Table 15. Global Dual Link DVI Cable Sale Price by Application (2018-2023) & (US\$/Unit)
- Table 16. Global Dual Link DVI Cable Sales by Company (2018-2023) & (K Units)
- Table 17. Global Dual Link DVI Cable Sales Market Share by Company (2018-2023)
- Table 18. Global Dual Link DVI Cable Revenue by Company (2018-2023) (\$ Millions)
- Table 19. Global Dual Link DVI Cable Revenue Market Share by Company (2018-2023)
- Table 20. Global Dual Link DVI Cable Sale Price by Company (2018-2023) & (US\$/Unit)
- Table 21. Key Manufacturers Dual Link DVI Cable Producing Area Distribution and Sales Area
- Table 22. Players Dual Link DVI Cable Products Offered
- Table 23. Dual Link DVI Cable Concentration Ratio (CR3, CR5 and CR10) & (2018-2023)
- Table 24. New Products and Potential Entrants
- Table 25. Mergers & Acquisitions, Expansion
- Table 26. Global Dual Link DVI Cable Sales by Geographic Region (2018-2023) & (K Units)
- Table 27. Global Dual Link DVI Cable Sales Market Share Geographic Region (2018-2023)



- Table 28. Global Dual Link DVI Cable Revenue by Geographic Region (2018-2023) & (\$ millions)
- Table 29. Global Dual Link DVI Cable Revenue Market Share by Geographic Region (2018-2023)
- Table 30. Global Dual Link DVI Cable Sales by Country/Region (2018-2023) & (K Units)
- Table 31. Global Dual Link DVI Cable Sales Market Share by Country/Region (2018-2023)
- Table 32. Global Dual Link DVI Cable Revenue by Country/Region (2018-2023) & (\$ millions)
- Table 33. Global Dual Link DVI Cable Revenue Market Share by Country/Region (2018-2023)
- Table 34. Americas Dual Link DVI Cable Sales by Country (2018-2023) & (K Units)
- Table 35. Americas Dual Link DVI Cable Sales Market Share by Country (2018-2023)
- Table 36. Americas Dual Link DVI Cable Revenue by Country (2018-2023) & (\$ Millions)
- Table 37. Americas Dual Link DVI Cable Revenue Market Share by Country (2018-2023)
- Table 38. Americas Dual Link DVI Cable Sales by Type (2018-2023) & (K Units)
- Table 39. Americas Dual Link DVI Cable Sales by Application (2018-2023) & (K Units)
- Table 40. APAC Dual Link DVI Cable Sales by Region (2018-2023) & (K Units)
- Table 41. APAC Dual Link DVI Cable Sales Market Share by Region (2018-2023)
- Table 42. APAC Dual Link DVI Cable Revenue by Region (2018-2023) & (\$ Millions)
- Table 43. APAC Dual Link DVI Cable Revenue Market Share by Region (2018-2023)
- Table 44. APAC Dual Link DVI Cable Sales by Type (2018-2023) & (K Units)
- Table 45. APAC Dual Link DVI Cable Sales by Application (2018-2023) & (K Units)
- Table 46. Europe Dual Link DVI Cable Sales by Country (2018-2023) & (K Units)
- Table 47. Europe Dual Link DVI Cable Sales Market Share by Country (2018-2023)
- Table 48. Europe Dual Link DVI Cable Revenue by Country (2018-2023) & (\$ Millions)
- Table 49. Europe Dual Link DVI Cable Revenue Market Share by Country (2018-2023)
- Table 50. Europe Dual Link DVI Cable Sales by Type (2018-2023) & (K Units)
- Table 51. Europe Dual Link DVI Cable Sales by Application (2018-2023) & (K Units)
- Table 52. Middle East & Africa Dual Link DVI Cable Sales by Country (2018-2023) & (K Units)
- Table 53. Middle East & Africa Dual Link DVI Cable Sales Market Share by Country (2018-2023)
- Table 54. Middle East & Africa Dual Link DVI Cable Revenue by Country (2018-2023) & (\$ Millions)
- Table 55. Middle East & Africa Dual Link DVI Cable Revenue Market Share by Country (2018-2023)



- Table 56. Middle East & Africa Dual Link DVI Cable Sales by Type (2018-2023) & (K Units)
- Table 57. Middle East & Africa Dual Link DVI Cable Sales by Application (2018-2023) & (K Units)
- Table 58. Key Market Drivers & Growth Opportunities of Dual Link DVI Cable
- Table 59. Key Market Challenges & Risks of Dual Link DVI Cable
- Table 60. Key Industry Trends of Dual Link DVI Cable
- Table 61. Dual Link DVI Cable Raw Material
- Table 62. Key Suppliers of Raw Materials
- Table 63. Dual Link DVI Cable Distributors List
- Table 64. Dual Link DVI Cable Customer List
- Table 65. Global Dual Link DVI Cable Sales Forecast by Region (2024-2029) & (K Units)
- Table 66. Global Dual Link DVI Cable Revenue Forecast by Region (2024-2029) & (\$ millions)
- Table 67. Americas Dual Link DVI Cable Sales Forecast by Country (2024-2029) & (K Units)
- Table 68. Americas Dual Link DVI Cable Revenue Forecast by Country (2024-2029) & (\$ millions)
- Table 69. APAC Dual Link DVI Cable Sales Forecast by Region (2024-2029) & (K Units)
- Table 70. APAC Dual Link DVI Cable Revenue Forecast by Region (2024-2029) & (\$ millions)
- Table 71. Europe Dual Link DVI Cable Sales Forecast by Country (2024-2029) & (K Units)
- Table 72. Europe Dual Link DVI Cable Revenue Forecast by Country (2024-2029) & (\$ millions)
- Table 73. Middle East & Africa Dual Link DVI Cable Sales Forecast by Country (2024-2029) & (K Units)
- Table 74. Middle East & Africa Dual Link DVI Cable Revenue Forecast by Country (2024-2029) & (\$ millions)
- Table 75. Global Dual Link DVI Cable Sales Forecast by Type (2024-2029) & (K Units)
- Table 76. Global Dual Link DVI Cable Revenue Forecast by Type (2024-2029) & (\$ Millions)
- Table 77. Global Dual Link DVI Cable Sales Forecast by Application (2024-2029) & (K Units)
- Table 78. Global Dual Link DVI Cable Revenue Forecast by Application (2024-2029) & (\$ Millions)
- Table 79. Belkin Basic Information, Dual Link DVI Cable Manufacturing Base, Sales



Area and Its Competitors

Table 80. Belkin Dual Link DVI Cable Product Portfolios and Specifications

Table 81. Belkin Dual Link DVI Cable Sales (K Units), Revenue (\$ Million), Price

(US\$/Unit) and Gross Margin (2018-2023)

Table 82. Belkin Main Business

Table 83. Belkin Latest Developments

Table 84. CE-LINK Basic Information, Dual Link DVI Cable Manufacturing Base, Sales

Area and Its Competitors

Table 85. CE-LINK Dual Link DVI Cable Product Portfolios and Specifications

Table 86. CE-LINK Dual Link DVI Cable Sales (K Units), Revenue (\$ Million), Price

(US\$/Unit) and Gross Margin (2018-2023)

Table 87. CE-LINK Main Business

Table 88. CE-LINK Latest Developments

Table 89. Sony Basic Information, Dual Link DVI Cable Manufacturing Base, Sales Area

and Its Competitors

Table 90. Sony Dual Link DVI Cable Product Portfolios and Specifications

Table 91. Sony Dual Link DVI Cable Sales (K Units), Revenue (\$ Million), Price

(US\$/Unit) and Gross Margin (2018-2023)

Table 92. Sony Main Business

Table 93. Sony Latest Developments

Table 94. Nordost Corporation Basic Information, Dual Link DVI Cable Manufacturing

Base, Sales Area and Its Competitors

Table 95. Nordost Corporation Dual Link DVI Cable Product Portfolios and

**Specifications** 

Table 96. Nordost Corporation Dual Link DVI Cable Sales (K Units), Revenue (\$

Million), Price (US\$/Unit) and Gross Margin (2018-2023)

Table 97. Nordost Corporation Main Business

Table 98. Nordost Corporation Latest Developments

Table 99. Panasonic Basic Information, Dual Link DVI Cable Manufacturing Base, Sales

Area and Its Competitors

Table 100. Panasonic Dual Link DVI Cable Product Portfolios and Specifications

Table 101. Panasonic Dual Link DVI Cable Sales (K Units), Revenue (\$ Million), Price

(US\$/Unit) and Gross Margin (2018-2023)

Table 102. Panasonic Main Business

Table 103. Panasonic Latest Developments

Table 104. Tripp Lite Basic Information, Dual Link DVI Cable Manufacturing Base, Sales

Area and Its Competitors

Table 105. Tripp Lite Dual Link DVI Cable Product Portfolios and Specifications

Table 106. Tripp Lite Dual Link DVI Cable Sales (K Units), Revenue (\$ Million), Price



(US\$/Unit) and Gross Margin (2018-2023)

Table 107. Tripp Lite Main Business

Table 108. Tripp Lite Latest Developments

Table 109. Philips Basic Information, Dual Link DVI Cable Manufacturing Base, Sales Area and Its Competitors

Table 110. Philips Dual Link DVI Cable Product Portfolios and Specifications

Table 111. Philips Dual Link DVI Cable Sales (K Units), Revenue (\$ Million), Price

(US\$/Unit) and Gross Margin (2018-2023)

Table 112. Philips Main Business

Table 113. Philips Latest Developments

Table 114. Hitachi Basic Information, Dual Link DVI Cable Manufacturing Base, Sales Area and Its Competitors

Table 115. Hitachi Dual Link DVI Cable Product Portfolios and Specifications

Table 116. Hitachi Dual Link DVI Cable Sales (K Units), Revenue (\$ Million), Price

(US\$/Unit) and Gross Margin (2018-2023)

Table 117. Hitachi Main Business

Table 118. Hitachi Latest Developments

Table 119. Kramer Electronics Basic Information, Dual Link DVI Cable Manufacturing

Base, Sales Area and Its Competitors

Table 120. Kramer Electronics Dual Link DVI Cable Product Portfolios and

Specifications

Table 121. Kramer Electronics Dual Link DVI Cable Sales (K Units), Revenue (\$

Million), Price (US\$/Unit) and Gross Margin (2018-2023)

Table 122. Kramer Electronics Main Business

Table 123. Kramer Electronics Latest Developments

Table 124. IT-CEO Basic Information, Dual Link DVI Cable Manufacturing Base, Sales

Area and Its Competitors

Table 125. IT-CEO Dual Link DVI Cable Product Portfolios and Specifications

Table 126. IT-CEO Dual Link DVI Cable Sales (K Units), Revenue (\$ Million), Price

(US\$/Unit) and Gross Margin (2018-2023)

Table 127. IT-CEO Main Business

Table 128. IT-CEO Latest Developments

Table 129. U-Green Basic Information, Dual Link DVI Cable Manufacturing Base, Sales

Area and Its Competitors

Table 130. U-Green Dual Link DVI Cable Product Portfolios and Specifications

Table 131. U-Green Dual Link DVI Cable Sales (K Units), Revenue (\$ Million), Price

(US\$/Unit) and Gross Margin (2018-2023)

Table 132. U-Green Main Business

Table 133. U-Green Latest Developments



Table 134. Samzhe Basic Information, Dual Link DVI Cable Manufacturing Base, Sales Area and Its Competitors

Table 135. Samzhe Dual Link DVI Cable Product Portfolios and Specifications

Table 136. Samzhe Dual Link DVI Cable Sales (K Units), Revenue (\$ Million), Price (US\$/Unit) and Gross Margin (2018-2023)

Table 137. Samzhe Main Business

Table 138. Samzhe Latest Developments

Table 139. Choseal Basic Information, Dual Link DVI Cable Manufacturing Base, Sales Area and Its Competitors

Table 140. Choseal Dual Link DVI Cable Product Portfolios and Specifications

Table 141. Choseal Dual Link DVI Cable Sales (K Units), Revenue (\$ Million), Price (US\$/Unit) and Gross Margin (2018-2023)

Table 142. Choseal Main Business

Table 143. Choseal Latest Developments



## **List Of Figures**

#### **LIST OF FIGURES**

- Figure 1. Picture of Dual Link DVI Cable
- Figure 2. Dual Link DVI Cable Report Years Considered
- Figure 3. Research Objectives
- Figure 4. Research Methodology
- Figure 5. Research Process and Data Source
- Figure 6. Global Dual Link DVI Cable Sales Growth Rate 2018-2029 (K Units)
- Figure 7. Global Dual Link DVI Cable Revenue Growth Rate 2018-2029 (\$ Millions)
- Figure 8. Dual Link DVI Cable Sales by Region (2018, 2022 & 2029) & (\$ Millions)
- Figure 9. Product Picture of Less than 3m
- Figure 10. Product Picture of 3m to 5m
- Figure 11. Product Picture of More than 5m
- Figure 12. Global Dual Link DVI Cable Sales Market Share by Type in 2022
- Figure 13. Global Dual Link DVI Cable Revenue Market Share by Type (2018-2023)
- Figure 14. Dual Link DVI Cable Consumed in Display
- Figure 15. Global Dual Link DVI Cable Market: Display (2018-2023) & (K Units)
- Figure 16. Dual Link DVI Cable Consumed in Projector
- Figure 17. Global Dual Link DVI Cable Market: Projector (2018-2023) & (K Units)
- Figure 18. Dual Link DVI Cable Consumed in Others
- Figure 19. Global Dual Link DVI Cable Market: Others (2018-2023) & (K Units)
- Figure 20. Global Dual Link DVI Cable Sales Market Share by Application (2022)
- Figure 21. Global Dual Link DVI Cable Revenue Market Share by Application in 2022
- Figure 22. Dual Link DVI Cable Sales Market by Company in 2022 (K Units)
- Figure 23. Global Dual Link DVI Cable Sales Market Share by Company in 2022
- Figure 24. Dual Link DVI Cable Revenue Market by Company in 2022 (\$ Million)
- Figure 25. Global Dual Link DVI Cable Revenue Market Share by Company in 2022
- Figure 26. Global Dual Link DVI Cable Sales Market Share by Geographic Region (2018-2023)
- Figure 27. Global Dual Link DVI Cable Revenue Market Share by Geographic Region in 2022
- Figure 28. Americas Dual Link DVI Cable Sales 2018-2023 (K Units)
- Figure 29. Americas Dual Link DVI Cable Revenue 2018-2023 (\$ Millions)
- Figure 30. APAC Dual Link DVI Cable Sales 2018-2023 (K Units)
- Figure 31. APAC Dual Link DVI Cable Revenue 2018-2023 (\$ Millions)
- Figure 32. Europe Dual Link DVI Cable Sales 2018-2023 (K Units)
- Figure 33. Europe Dual Link DVI Cable Revenue 2018-2023 (\$ Millions)



- Figure 34. Middle East & Africa Dual Link DVI Cable Sales 2018-2023 (K Units)
- Figure 35. Middle East & Africa Dual Link DVI Cable Revenue 2018-2023 (\$ Millions)
- Figure 36. Americas Dual Link DVI Cable Sales Market Share by Country in 2022
- Figure 37. Americas Dual Link DVI Cable Revenue Market Share by Country in 2022
- Figure 38. Americas Dual Link DVI Cable Sales Market Share by Type (2018-2023)
- Figure 39. Americas Dual Link DVI Cable Sales Market Share by Application (2018-2023)
- Figure 40. United States Dual Link DVI Cable Revenue Growth 2018-2023 (\$ Millions)
- Figure 41. Canada Dual Link DVI Cable Revenue Growth 2018-2023 (\$ Millions)
- Figure 42. Mexico Dual Link DVI Cable Revenue Growth 2018-2023 (\$ Millions)
- Figure 43. Brazil Dual Link DVI Cable Revenue Growth 2018-2023 (\$ Millions)
- Figure 44. APAC Dual Link DVI Cable Sales Market Share by Region in 2022
- Figure 45. APAC Dual Link DVI Cable Revenue Market Share by Regions in 2022
- Figure 46. APAC Dual Link DVI Cable Sales Market Share by Type (2018-2023)
- Figure 47. APAC Dual Link DVI Cable Sales Market Share by Application (2018-2023)
- Figure 48. China Dual Link DVI Cable Revenue Growth 2018-2023 (\$ Millions)
- Figure 49. Japan Dual Link DVI Cable Revenue Growth 2018-2023 (\$ Millions)
- Figure 50. South Korea Dual Link DVI Cable Revenue Growth 2018-2023 (\$ Millions)
- Figure 51. Southeast Asia Dual Link DVI Cable Revenue Growth 2018-2023 (\$ Millions)
- Figure 52. India Dual Link DVI Cable Revenue Growth 2018-2023 (\$ Millions)
- Figure 53. Australia Dual Link DVI Cable Revenue Growth 2018-2023 (\$ Millions)
- Figure 54. China Taiwan Dual Link DVI Cable Revenue Growth 2018-2023 (\$ Millions)
- Figure 55. Europe Dual Link DVI Cable Sales Market Share by Country in 2022
- Figure 56. Europe Dual Link DVI Cable Revenue Market Share by Country in 2022
- Figure 57. Europe Dual Link DVI Cable Sales Market Share by Type (2018-2023)
- Figure 58. Europe Dual Link DVI Cable Sales Market Share by Application (2018-2023)
- Figure 59. Germany Dual Link DVI Cable Revenue Growth 2018-2023 (\$ Millions)
- Figure 60. France Dual Link DVI Cable Revenue Growth 2018-2023 (\$ Millions)
- Figure 61. UK Dual Link DVI Cable Revenue Growth 2018-2023 (\$ Millions)
- Figure 62. Italy Dual Link DVI Cable Revenue Growth 2018-2023 (\$ Millions)
- Figure 63. Russia Dual Link DVI Cable Revenue Growth 2018-2023 (\$ Millions)
- Figure 64. Middle East & Africa Dual Link DVI Cable Sales Market Share by Country in 2022
- Figure 65. Middle East & Africa Dual Link DVI Cable Revenue Market Share by Country in 2022
- Figure 66. Middle East & Africa Dual Link DVI Cable Sales Market Share by Type (2018-2023)
- Figure 67. Middle East & Africa Dual Link DVI Cable Sales Market Share by Application (2018-2023)



- Figure 68. Egypt Dual Link DVI Cable Revenue Growth 2018-2023 (\$ Millions)
- Figure 69. South Africa Dual Link DVI Cable Revenue Growth 2018-2023 (\$ Millions)
- Figure 70. Israel Dual Link DVI Cable Revenue Growth 2018-2023 (\$ Millions)
- Figure 71. Turkey Dual Link DVI Cable Revenue Growth 2018-2023 (\$ Millions)
- Figure 72. GCC Country Dual Link DVI Cable Revenue Growth 2018-2023 (\$ Millions)
- Figure 73. Manufacturing Cost Structure Analysis of Dual Link DVI Cable in 2022
- Figure 74. Manufacturing Process Analysis of Dual Link DVI Cable
- Figure 75. Industry Chain Structure of Dual Link DVI Cable
- Figure 76. Channels of Distribution
- Figure 77. Global Dual Link DVI Cable Sales Market Forecast by Region (2024-2029)
- Figure 78. Global Dual Link DVI Cable Revenue Market Share Forecast by Region (2024-2029)
- Figure 79. Global Dual Link DVI Cable Sales Market Share Forecast by Type (2024-2029)
- Figure 80. Global Dual Link DVI Cable Revenue Market Share Forecast by Type (2024-2029)
- Figure 81. Global Dual Link DVI Cable Sales Market Share Forecast by Application (2024-2029)
- Figure 82. Global Dual Link DVI Cable Revenue Market Share Forecast by Application (2024-2029)



#### I would like to order

Product name: Global Dual Link DVI Cable Market Growth 2023-2029
Product link: <a href="https://marketpublishers.com/r/GB6EC2CC8E67EN.html">https://marketpublishers.com/r/GB6EC2CC8E67EN.html</a>

Price: US\$ 3,660.00 (Single User License / Electronic Delivery)

If you want to order Corporate License or Hard Copy, please, contact our Customer

Service:

info@marketpublishers.com

### **Payment**

To pay by Credit Card (Visa, MasterCard, American Express, PayPal), please, click button on product page <a href="https://marketpublishers.com/r/GB6EC2CC8E67EN.html">https://marketpublishers.com/r/GB6EC2CC8E67EN.html</a>

To pay by Wire Transfer, please, fill in your contact details in the form below:

First name:		
Last name:		
Email:		
Company:		
Address:		
City:		
Zip code:		
Country:		
Tel:		
Fax:		
Your message:		
	**All fields are required	
	Custumer signature	

Please, note that by ordering from marketpublishers.com you are agreeing to our Terms & Conditions at <a href="https://marketpublishers.com/docs/terms.html">https://marketpublishers.com/docs/terms.html</a>

To place an order via fax simply print this form, fill in the information below and fax the completed form to +44 20 7900 3970