

Global Dryer Fabrics Market Growth 2023-2029

https://marketpublishers.com/r/GF0C80552046EN.html

Date: October 2023

Pages: 106

Price: US\$ 3,660.00 (Single User License)

ID: GF0C80552046EN

Abstracts

The report requires updating with new data and is sent in 48 hours after order is placed.

According to our LPI (LP Information) latest study, the global Dryer Fabrics market size was valued at US\$ million in 2022. With growing demand in downstream market, the Dryer Fabrics is forecast to a readjusted size of US\$ million by 2029 with a CAGR of % during review period.

The research report highlights the growth potential of the global Dryer Fabrics market. Dryer Fabrics are expected to show stable growth in the future market. However, product differentiation, reducing costs, and supply chain optimization remain crucial for the widespread adoption of Dryer Fabrics. Market players need to invest in research and development, forge strategic partnerships, and align their offerings with evolving consumer preferences to capitalize on the immense opportunities presented by the Dryer Fabrics market.

Key Features:

The report on Dryer Fabrics market reflects various aspects and provide valuable insights into the industry.

Market Size and Growth: The research report provide an overview of the current size and growth of the Dryer Fabrics market. It may include historical data, market segmentation by Type (e.g., Woven Type, Needle Punched Type), and regional breakdowns.

Market Drivers and Challenges: The report can identify and analyse the factors driving the growth of the Dryer Fabrics market, such as government regulations, environmental concerns, technological advancements, and changing consumer preferences. It can



also highlight the challenges faced by the industry, including infrastructure limitations, range anxiety, and high upfront costs.

Competitive Landscape: The research report provides analysis of the competitive landscape within the Dryer Fabrics market. It includes profiles of key players, their market share, strategies, and product offerings. The report can also highlight emerging players and their potential impact on the market.

Technological Developments: The research report can delve into the latest technological developments in the Dryer Fabrics industry. This include advancements in Dryer Fabrics technology, Dryer Fabrics new entrants, Dryer Fabrics new investment, and other innovations that are shaping the future of Dryer Fabrics.

Downstream Procumbent Preference: The report can shed light on customer procumbent behaviour and adoption trends in the Dryer Fabrics market. It includes factors influencing customer 'purchasing decisions, preferences for Dryer Fabrics product.

Government Policies and Incentives: The research report analyse the impact of government policies and incentives on the Dryer Fabrics market. This may include an assessment of regulatory frameworks, subsidies, tax incentives, and other measures aimed at promoting Dryer Fabrics market. The report also evaluates the effectiveness of these policies in driving market growth.

Environmental Impact and Sustainability: The research report assess the environmental impact and sustainability aspects of the Dryer Fabrics market.

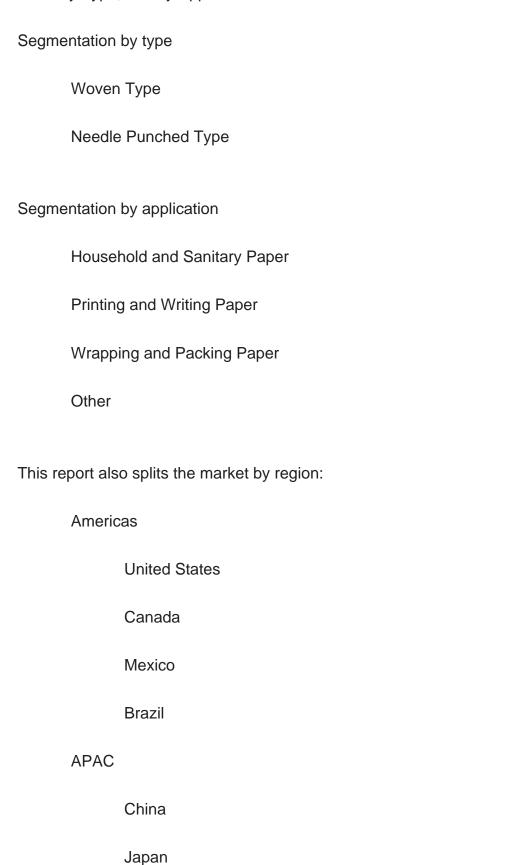
Market Forecasts and Future Outlook: Based on the analysis conducted, the research report provide market forecasts and outlook for the Dryer Fabrics industry. This includes projections of market size, growth rates, regional trends, and predictions on technological advancements and policy developments.

Recommendations and Opportunities: The report conclude with recommendations for industry stakeholders, policymakers, and investors. It highlights potential opportunities for market players to capitalize on emerging trends, overcome challenges, and contribute to the growth and development of the Dryer Fabrics market.

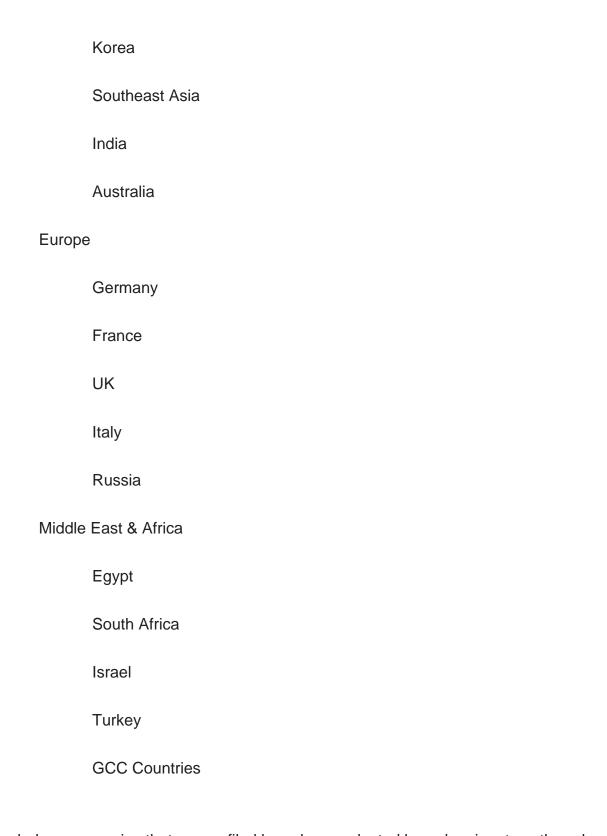
Market Segmentation:



Dryer Fabrics market is split by Type and by Application. For the period 2018-2029, the growth among segments provides accurate calculations and forecasts for consumption value by Type, and by Application in terms of volume and value.



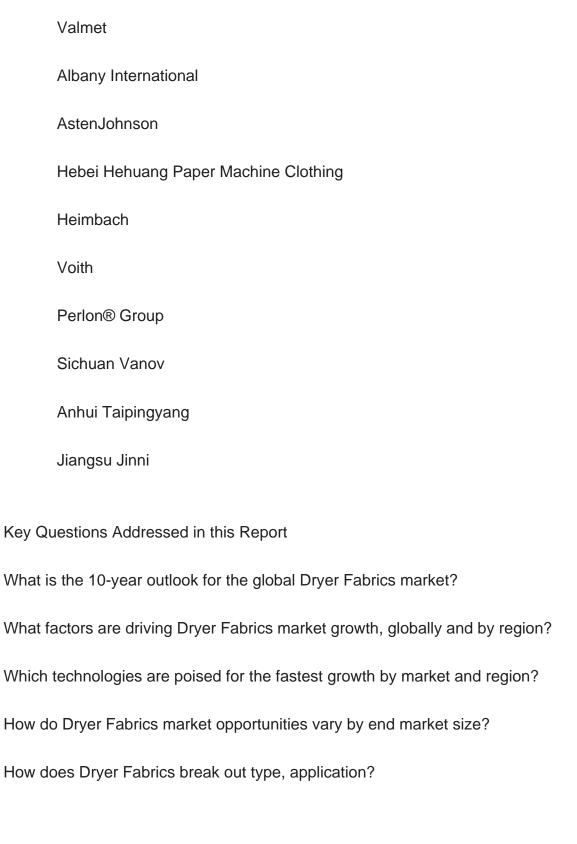




The below companies that are profiled have been selected based on inputs gathered from primary experts and analyzing the company's coverage, product portfolio, its market penetration.

ANDRITZ







Contents

1 SCOPE OF THE REPORT

- 1.1 Market Introduction
- 1.2 Years Considered
- 1.3 Research Objectives
- 1.4 Market Research Methodology
- 1.5 Research Process and Data Source
- 1.6 Economic Indicators
- 1.7 Currency Considered
- 1.8 Market Estimation Caveats

2 EXECUTIVE SUMMARY

- 2.1 World Market Overview
 - 2.1.1 Global Dryer Fabrics Annual Sales 2018-2029
- 2.1.2 World Current & Future Analysis for Dryer Fabrics by Geographic Region, 2018, 2022 & 2029
- 2.1.3 World Current & Future Analysis for Dryer Fabrics by Country/Region, 2018, 2022 & 2029
- 2.2 Dryer Fabrics Segment by Type
 - 2.2.1 Woven Type
 - 2.2.2 Needle Punched Type
- 2.3 Dryer Fabrics Sales by Type
 - 2.3.1 Global Dryer Fabrics Sales Market Share by Type (2018-2023)
 - 2.3.2 Global Dryer Fabrics Revenue and Market Share by Type (2018-2023)
 - 2.3.3 Global Dryer Fabrics Sale Price by Type (2018-2023)
- 2.4 Dryer Fabrics Segment by Application
 - 2.4.1 Household and Sanitary Paper
 - 2.4.2 Printing and Writing Paper
 - 2.4.3 Wrapping and Packing Paper
 - 2.4.4 Other
- 2.5 Dryer Fabrics Sales by Application
 - 2.5.1 Global Dryer Fabrics Sale Market Share by Application (2018-2023)
 - 2.5.2 Global Dryer Fabrics Revenue and Market Share by Application (2018-2023)
 - 2.5.3 Global Dryer Fabrics Sale Price by Application (2018-2023)

3 GLOBAL DRYER FABRICS BY COMPANY



- 3.1 Global Dryer Fabrics Breakdown Data by Company
 - 3.1.1 Global Dryer Fabrics Annual Sales by Company (2018-2023)
 - 3.1.2 Global Dryer Fabrics Sales Market Share by Company (2018-2023)
- 3.2 Global Dryer Fabrics Annual Revenue by Company (2018-2023)
 - 3.2.1 Global Dryer Fabrics Revenue by Company (2018-2023)
 - 3.2.2 Global Dryer Fabrics Revenue Market Share by Company (2018-2023)
- 3.3 Global Dryer Fabrics Sale Price by Company
- 3.4 Key Manufacturers Dryer Fabrics Producing Area Distribution, Sales Area, Product Type
 - 3.4.1 Key Manufacturers Dryer Fabrics Product Location Distribution
- 3.4.2 Players Dryer Fabrics Products Offered
- 3.5 Market Concentration Rate Analysis
 - 3.5.1 Competition Landscape Analysis
 - 3.5.2 Concentration Ratio (CR3, CR5 and CR10) & (2018-2023)
- 3.6 New Products and Potential Entrants
- 3.7 Mergers & Acquisitions, Expansion

4 WORLD HISTORIC REVIEW FOR DRYER FABRICS BY GEOGRAPHIC REGION

- 4.1 World Historic Dryer Fabrics Market Size by Geographic Region (2018-2023)
 - 4.1.1 Global Dryer Fabrics Annual Sales by Geographic Region (2018-2023)
- 4.1.2 Global Dryer Fabrics Annual Revenue by Geographic Region (2018-2023)
- 4.2 World Historic Dryer Fabrics Market Size by Country/Region (2018-2023)
 - 4.2.1 Global Dryer Fabrics Annual Sales by Country/Region (2018-2023)
- 4.2.2 Global Dryer Fabrics Annual Revenue by Country/Region (2018-2023)
- 4.3 Americas Dryer Fabrics Sales Growth
- 4.4 APAC Dryer Fabrics Sales Growth
- 4.5 Europe Dryer Fabrics Sales Growth
- 4.6 Middle East & Africa Dryer Fabrics Sales Growth

5 AMERICAS

- 5.1 Americas Dryer Fabrics Sales by Country
 - 5.1.1 Americas Dryer Fabrics Sales by Country (2018-2023)
 - 5.1.2 Americas Dryer Fabrics Revenue by Country (2018-2023)
- 5.2 Americas Dryer Fabrics Sales by Type
- 5.3 Americas Dryer Fabrics Sales by Application
- 5.4 United States



- 5.5 Canada
- 5.6 Mexico
- 5.7 Brazil

6 APAC

- 6.1 APAC Dryer Fabrics Sales by Region
 - 6.1.1 APAC Dryer Fabrics Sales by Region (2018-2023)
 - 6.1.2 APAC Dryer Fabrics Revenue by Region (2018-2023)
- 6.2 APAC Dryer Fabrics Sales by Type
- 6.3 APAC Dryer Fabrics Sales by Application
- 6.4 China
- 6.5 Japan
- 6.6 South Korea
- 6.7 Southeast Asia
- 6.8 India
- 6.9 Australia
- 6.10 China Taiwan

7 EUROPE

- 7.1 Europe Dryer Fabrics by Country
 - 7.1.1 Europe Dryer Fabrics Sales by Country (2018-2023)
- 7.1.2 Europe Dryer Fabrics Revenue by Country (2018-2023)
- 7.2 Europe Dryer Fabrics Sales by Type
- 7.3 Europe Dryer Fabrics Sales by Application
- 7.4 Germany
- 7.5 France
- 7.6 UK
- 7.7 Italy
- 7.8 Russia

8 MIDDLE EAST & AFRICA

- 8.1 Middle East & Africa Dryer Fabrics by Country
 - 8.1.1 Middle East & Africa Dryer Fabrics Sales by Country (2018-2023)
 - 8.1.2 Middle East & Africa Dryer Fabrics Revenue by Country (2018-2023)
- 8.2 Middle East & Africa Dryer Fabrics Sales by Type
- 8.3 Middle East & Africa Dryer Fabrics Sales by Application



- 8.4 Egypt
- 8.5 South Africa
- 8.6 Israel
- 8.7 Turkey
- 8.8 GCC Countries

9 MARKET DRIVERS, CHALLENGES AND TRENDS

- 9.1 Market Drivers & Growth Opportunities
- 9.2 Market Challenges & Risks
- 9.3 Industry Trends

10 MANUFACTURING COST STRUCTURE ANALYSIS

- 10.1 Raw Material and Suppliers
- 10.2 Manufacturing Cost Structure Analysis of Dryer Fabrics
- 10.3 Manufacturing Process Analysis of Dryer Fabrics
- 10.4 Industry Chain Structure of Dryer Fabrics

11 MARKETING, DISTRIBUTORS AND CUSTOMER

- 11.1 Sales Channel
 - 11.1.1 Direct Channels
 - 11.1.2 Indirect Channels
- 11.2 Dryer Fabrics Distributors
- 11.3 Dryer Fabrics Customer

12 WORLD FORECAST REVIEW FOR DRYER FABRICS BY GEOGRAPHIC REGION

- 12.1 Global Dryer Fabrics Market Size Forecast by Region
 - 12.1.1 Global Dryer Fabrics Forecast by Region (2024-2029)
- 12.1.2 Global Dryer Fabrics Annual Revenue Forecast by Region (2024-2029)
- 12.2 Americas Forecast by Country
- 12.3 APAC Forecast by Region
- 12.4 Europe Forecast by Country
- 12.5 Middle East & Africa Forecast by Country
- 12.6 Global Dryer Fabrics Forecast by Type
- 12.7 Global Dryer Fabrics Forecast by Application



13 KEY PLAYERS ANALYSIS

13.1 ANDRITZ

- 13.1.1 ANDRITZ Company Information
- 13.1.2 ANDRITZ Dryer Fabrics Product Portfolios and Specifications
- 13.1.3 ANDRITZ Dryer Fabrics Sales, Revenue, Price and Gross Margin (2018-2023)
- 13.1.4 ANDRITZ Main Business Overview
- 13.1.5 ANDRITZ Latest Developments
- 13.2 Valmet
 - 13.2.1 Valmet Company Information
 - 13.2.2 Valmet Dryer Fabrics Product Portfolios and Specifications
 - 13.2.3 Valmet Dryer Fabrics Sales, Revenue, Price and Gross Margin (2018-2023)
 - 13.2.4 Valmet Main Business Overview
 - 13.2.5 Valmet Latest Developments
- 13.3 Albany International
 - 13.3.1 Albany International Company Information
 - 13.3.2 Albany International Dryer Fabrics Product Portfolios and Specifications
- 13.3.3 Albany International Dryer Fabrics Sales, Revenue, Price and Gross Margin (2018-2023)
 - 13.3.4 Albany International Main Business Overview
 - 13.3.5 Albany International Latest Developments
- 13.4 AstenJohnson
 - 13.4.1 AstenJohnson Company Information
 - 13.4.2 AstenJohnson Dryer Fabrics Product Portfolios and Specifications
- 13.4.3 AstenJohnson Dryer Fabrics Sales, Revenue, Price and Gross Margin (2018-2023)
 - 13.4.4 AstenJohnson Main Business Overview
 - 13.4.5 AstenJohnson Latest Developments
- 13.5 Hebei Hehuang Paper Machine Clothing
 - 13.5.1 Hebei Hehuang Paper Machine Clothing Company Information
- 13.5.2 Hebei Hehuang Paper Machine Clothing Dryer Fabrics Product Portfolios and Specifications
- 13.5.3 Hebei Hehuang Paper Machine Clothing Dryer Fabrics Sales, Revenue, Price and Gross Margin (2018-2023)
 - 13.5.4 Hebei Hehuang Paper Machine Clothing Main Business Overview
 - 13.5.5 Hebei Hehuang Paper Machine Clothing Latest Developments
- 13.6 Heimbach
- 13.6.1 Heimbach Company Information



- 13.6.2 Heimbach Dryer Fabrics Product Portfolios and Specifications
- 13.6.3 Heimbach Dryer Fabrics Sales, Revenue, Price and Gross Margin (2018-2023)
- 13.6.4 Heimbach Main Business Overview
- 13.6.5 Heimbach Latest Developments
- 13.7 Voith
 - 13.7.1 Voith Company Information
 - 13.7.2 Voith Dryer Fabrics Product Portfolios and Specifications
 - 13.7.3 Voith Dryer Fabrics Sales, Revenue, Price and Gross Margin (2018-2023)
 - 13.7.4 Voith Main Business Overview
 - 13.7.5 Voith Latest Developments
- 13.8 Perlon® Group
- 13.8.1 Perlon® Group Company Information
- 13.8.2 Perlon® Group Dryer Fabrics Product Portfolios and Specifications
- 13.8.3 Perlon® Group Dryer Fabrics Sales, Revenue, Price and Gross Margin (2018-2023)
- 13.8.4 Perlon® Group Main Business Overview
- 13.8.5 Perlon® Group Latest Developments
- 13.9 Sichuan Vanov
 - 13.9.1 Sichuan Vanov Company Information
 - 13.9.2 Sichuan Vanov Dryer Fabrics Product Portfolios and Specifications
- 13.9.3 Sichuan Vanov Dryer Fabrics Sales, Revenue, Price and Gross Margin (2018-2023)
 - 13.9.4 Sichuan Vanov Main Business Overview
 - 13.9.5 Sichuan Vanov Latest Developments
- 13.10 Anhui Taipingyang
 - 13.10.1 Anhui Taipingyang Company Information
 - 13.10.2 Anhui Taipingyang Dryer Fabrics Product Portfolios and Specifications
- 13.10.3 Anhui Taipingyang Dryer Fabrics Sales, Revenue, Price and Gross Margin (2018-2023)
 - 13.10.4 Anhui Taipingyang Main Business Overview
 - 13.10.5 Anhui Taipingyang Latest Developments
- 13.11 Jiangsu Jinni
 - 13.11.1 Jiangsu Jinni Company Information
 - 13.11.2 Jiangsu Jinni Dryer Fabrics Product Portfolios and Specifications
- 13.11.3 Jiangsu Jinni Dryer Fabrics Sales, Revenue, Price and Gross Margin (2018-2023)
 - 13.11.4 Jiangsu Jinni Main Business Overview
 - 13.11.5 Jiangsu Jinni Latest Developments



14 RESEARCH FINDINGS AND CONCLUSION



List Of Tables

LIST OF TABLES

- Table 1. Dryer Fabrics Annual Sales CAGR by Geographic Region (2018, 2022 & 2029) & (\$ millions)
- Table 2. Dryer Fabrics Annual Sales CAGR by Country/Region (2018, 2022 & 2029) & (\$ millions)
- Table 3. Major Players of Woven Type
- Table 4. Major Players of Needle Punched Type
- Table 5. Global Dryer Fabrics Sales by Type (2018-2023) & (Tons)
- Table 6. Global Dryer Fabrics Sales Market Share by Type (2018-2023)
- Table 7. Global Dryer Fabrics Revenue by Type (2018-2023) & (\$ million)
- Table 8. Global Dryer Fabrics Revenue Market Share by Type (2018-2023)
- Table 9. Global Dryer Fabrics Sale Price by Type (2018-2023) & (US\$/Ton)
- Table 10. Global Dryer Fabrics Sales by Application (2018-2023) & (Tons)
- Table 11. Global Dryer Fabrics Sales Market Share by Application (2018-2023)
- Table 12. Global Dryer Fabrics Revenue by Application (2018-2023)
- Table 13. Global Dryer Fabrics Revenue Market Share by Application (2018-2023)
- Table 14. Global Dryer Fabrics Sale Price by Application (2018-2023) & (US\$/Ton)
- Table 15. Global Dryer Fabrics Sales by Company (2018-2023) & (Tons)
- Table 16. Global Dryer Fabrics Sales Market Share by Company (2018-2023)
- Table 17. Global Dryer Fabrics Revenue by Company (2018-2023) (\$ Millions)
- Table 18. Global Dryer Fabrics Revenue Market Share by Company (2018-2023)
- Table 19. Global Dryer Fabrics Sale Price by Company (2018-2023) & (US\$/Ton)
- Table 20. Key Manufacturers Dryer Fabrics Producing Area Distribution and Sales Area
- Table 21. Players Dryer Fabrics Products Offered
- Table 22. Dryer Fabrics Concentration Ratio (CR3, CR5 and CR10) & (2018-2023)
- Table 23. New Products and Potential Entrants
- Table 24. Mergers & Acquisitions, Expansion
- Table 25. Global Dryer Fabrics Sales by Geographic Region (2018-2023) & (Tons)
- Table 26. Global Dryer Fabrics Sales Market Share Geographic Region (2018-2023)
- Table 27. Global Dryer Fabrics Revenue by Geographic Region (2018-2023) & (\$ millions)
- Table 28. Global Dryer Fabrics Revenue Market Share by Geographic Region (2018-2023)
- Table 29. Global Dryer Fabrics Sales by Country/Region (2018-2023) & (Tons)
- Table 30. Global Dryer Fabrics Sales Market Share by Country/Region (2018-2023)
- Table 31. Global Dryer Fabrics Revenue by Country/Region (2018-2023) & (\$ millions)



- Table 32. Global Dryer Fabrics Revenue Market Share by Country/Region (2018-2023)
- Table 33. Americas Dryer Fabrics Sales by Country (2018-2023) & (Tons)
- Table 34. Americas Dryer Fabrics Sales Market Share by Country (2018-2023)
- Table 35. Americas Dryer Fabrics Revenue by Country (2018-2023) & (\$ Millions)
- Table 36. Americas Dryer Fabrics Revenue Market Share by Country (2018-2023)
- Table 37. Americas Dryer Fabrics Sales by Type (2018-2023) & (Tons)
- Table 38. Americas Dryer Fabrics Sales by Application (2018-2023) & (Tons)
- Table 39. APAC Dryer Fabrics Sales by Region (2018-2023) & (Tons)
- Table 40. APAC Dryer Fabrics Sales Market Share by Region (2018-2023)
- Table 41. APAC Dryer Fabrics Revenue by Region (2018-2023) & (\$ Millions)
- Table 42. APAC Dryer Fabrics Revenue Market Share by Region (2018-2023)
- Table 43. APAC Dryer Fabrics Sales by Type (2018-2023) & (Tons)
- Table 44. APAC Dryer Fabrics Sales by Application (2018-2023) & (Tons)
- Table 45. Europe Dryer Fabrics Sales by Country (2018-2023) & (Tons)
- Table 46. Europe Dryer Fabrics Sales Market Share by Country (2018-2023)
- Table 47. Europe Dryer Fabrics Revenue by Country (2018-2023) & (\$ Millions)
- Table 48. Europe Dryer Fabrics Revenue Market Share by Country (2018-2023)
- Table 49. Europe Dryer Fabrics Sales by Type (2018-2023) & (Tons)
- Table 50. Europe Dryer Fabrics Sales by Application (2018-2023) & (Tons)
- Table 51. Middle East & Africa Dryer Fabrics Sales by Country (2018-2023) & (Tons)
- Table 52. Middle East & Africa Dryer Fabrics Sales Market Share by Country (2018-2023)
- Table 53. Middle East & Africa Dryer Fabrics Revenue by Country (2018-2023) & (\$ Millions)
- Table 54. Middle East & Africa Dryer Fabrics Revenue Market Share by Country (2018-2023)
- Table 55. Middle East & Africa Dryer Fabrics Sales by Type (2018-2023) & (Tons)
- Table 56. Middle East & Africa Dryer Fabrics Sales by Application (2018-2023) & (Tons)
- Table 57. Key Market Drivers & Growth Opportunities of Dryer Fabrics
- Table 58. Key Market Challenges & Risks of Dryer Fabrics
- Table 59. Key Industry Trends of Dryer Fabrics
- Table 60. Dryer Fabrics Raw Material
- Table 61. Key Suppliers of Raw Materials
- Table 62. Dryer Fabrics Distributors List
- Table 63. Dryer Fabrics Customer List
- Table 64. Global Dryer Fabrics Sales Forecast by Region (2024-2029) & (Tons)
- Table 65. Global Dryer Fabrics Revenue Forecast by Region (2024-2029) & (\$ millions)
- Table 66. Americas Dryer Fabrics Sales Forecast by Country (2024-2029) & (Tons)
- Table 67. Americas Dryer Fabrics Revenue Forecast by Country (2024-2029) & (\$



millions)

- Table 68. APAC Dryer Fabrics Sales Forecast by Region (2024-2029) & (Tons)
- Table 69. APAC Dryer Fabrics Revenue Forecast by Region (2024-2029) & (\$ millions)
- Table 70. Europe Dryer Fabrics Sales Forecast by Country (2024-2029) & (Tons)
- Table 71. Europe Dryer Fabrics Revenue Forecast by Country (2024-2029) & (\$ millions)
- Table 72. Middle East & Africa Dryer Fabrics Sales Forecast by Country (2024-2029) & (Tons)
- Table 73. Middle East & Africa Dryer Fabrics Revenue Forecast by Country (2024-2029) & (\$ millions)
- Table 74. Global Dryer Fabrics Sales Forecast by Type (2024-2029) & (Tons)
- Table 75. Global Dryer Fabrics Revenue Forecast by Type (2024-2029) & (\$ Millions)
- Table 76. Global Dryer Fabrics Sales Forecast by Application (2024-2029) & (Tons)
- Table 77. Global Dryer Fabrics Revenue Forecast by Application (2024-2029) & (\$ Millions)
- Table 78. ANDRITZ Basic Information, Dryer Fabrics Manufacturing Base, Sales Area and Its Competitors
- Table 79. ANDRITZ Dryer Fabrics Product Portfolios and Specifications
- Table 80. ANDRITZ Dryer Fabrics Sales (Tons), Revenue (\$ Million), Price (US\$/Ton) and Gross Margin (2018-2023)
- Table 81. ANDRITZ Main Business
- Table 82. ANDRITZ Latest Developments
- Table 83. Valmet Basic Information, Dryer Fabrics Manufacturing Base, Sales Area and Its Competitors
- Table 84. Valmet Dryer Fabrics Product Portfolios and Specifications
- Table 85. Valmet Dryer Fabrics Sales (Tons), Revenue (\$ Million), Price (US\$/Ton) and Gross Margin (2018-2023)
- Table 86. Valmet Main Business
- Table 87. Valmet Latest Developments
- Table 88. Albany International Basic Information, Dryer Fabrics Manufacturing Base, Sales Area and Its Competitors
- Table 89. Albany International Dryer Fabrics Product Portfolios and Specifications
- Table 90. Albany International Dryer Fabrics Sales (Tons), Revenue (\$ Million), Price (US\$/Ton) and Gross Margin (2018-2023)
- Table 91. Albany International Main Business
- Table 92. Albany International Latest Developments
- Table 93. AstenJohnson Basic Information, Dryer Fabrics Manufacturing Base, Sales Area and Its Competitors
- Table 94. AstenJohnson Dryer Fabrics Product Portfolios and Specifications



Table 95. AstenJohnson Dryer Fabrics Sales (Tons), Revenue (\$ Million), Price (US\$/Ton) and Gross Margin (2018-2023)

Table 96. AstenJohnson Main Business

Table 97. AstenJohnson Latest Developments

Table 98. Hebei Hehuang Paper Machine Clothing Basic Information, Dryer Fabrics Manufacturing Base, Sales Area and Its Competitors

Table 99. Hebei Hehuang Paper Machine Clothing Dryer Fabrics Product Portfolios and Specifications

Table 100. Hebei Hehuang Paper Machine Clothing Dryer Fabrics Sales (Tons),

Revenue (\$ Million), Price (US\$/Ton) and Gross Margin (2018-2023)

Table 101. Hebei Hehuang Paper Machine Clothing Main Business

Table 102. Hebei Hehuang Paper Machine Clothing Latest Developments

Table 103. Heimbach Basic Information, Dryer Fabrics Manufacturing Base, Sales Area and Its Competitors

Table 104. Heimbach Dryer Fabrics Product Portfolios and Specifications

Table 105. Heimbach Dryer Fabrics Sales (Tons), Revenue (\$ Million), Price (US\$/Ton) and Gross Margin (2018-2023)

Table 106. Heimbach Main Business

Table 107. Heimbach Latest Developments

Table 108. Voith Basic Information, Dryer Fabrics Manufacturing Base, Sales Area and Its Competitors

Table 109. Voith Dryer Fabrics Product Portfolios and Specifications

Table 110. Voith Dryer Fabrics Sales (Tons), Revenue (\$ Million), Price (US\$/Ton) and Gross Margin (2018-2023)

Table 111. Voith Main Business

Table 112. Voith Latest Developments

Table 113. Perlon® Group Basic Information, Dryer Fabrics Manufacturing Base, Sales Area and Its Competitors

Table 114. Perlon® Group Dryer Fabrics Product Portfolios and Specifications

Table 115. Perlon® Group Dryer Fabrics Sales (Tons), Revenue (\$ Million), Price

(US\$/Ton) and Gross Margin (2018-2023)

Table 116. Perlon® Group Main Business

Table 117. Perlon® Group Latest Developments

Table 118. Sichuan Vanov Basic Information, Dryer Fabrics Manufacturing Base, Sales Area and Its Competitors

Table 119. Sichuan Vanov Dryer Fabrics Product Portfolios and Specifications

Table 120. Sichuan Vanov Dryer Fabrics Sales (Tons), Revenue (\$ Million), Price

(US\$/Ton) and Gross Margin (2018-2023)

Table 121. Sichuan Vanov Main Business



Table 122. Sichuan Vanov Latest Developments

Table 123. Anhui Taipingyang Basic Information, Dryer Fabrics Manufacturing Base,

Sales Area and Its Competitors

Table 124. Anhui Taipingyang Dryer Fabrics Product Portfolios and Specifications

Table 125. Anhui Taipingyang Dryer Fabrics Sales (Tons), Revenue (\$ Million), Price

(US\$/Ton) and Gross Margin (2018-2023)

Table 126. Anhui Taipingyang Main Business

Table 127. Anhui Taipingyang Latest Developments

Table 128. Jiangsu Jinni Basic Information, Dryer Fabrics Manufacturing Base, Sales

Area and Its Competitors

Table 129. Jiangsu Jinni Dryer Fabrics Product Portfolios and Specifications

Table 130. Jiangsu Jinni Dryer Fabrics Sales (Tons), Revenue (\$ Million), Price

(US\$/Ton) and Gross Margin (2018-2023)

Table 131. Jiangsu Jinni Main Business

Table 132. Jiangsu Jinni Latest Developments



List Of Figures

LIST OF FIGURES

- Figure 1. Picture of Dryer Fabrics
- Figure 2. Dryer Fabrics Report Years Considered
- Figure 3. Research Objectives
- Figure 4. Research Methodology
- Figure 5. Research Process and Data Source
- Figure 6. Global Dryer Fabrics Sales Growth Rate 2018-2029 (Tons)
- Figure 7. Global Dryer Fabrics Revenue Growth Rate 2018-2029 (\$ Millions)
- Figure 8. Dryer Fabrics Sales by Region (2018, 2022 & 2029) & (\$ Millions)
- Figure 9. Product Picture of Woven Type
- Figure 10. Product Picture of Needle Punched Type
- Figure 11. Global Dryer Fabrics Sales Market Share by Type in 2022
- Figure 12. Global Dryer Fabrics Revenue Market Share by Type (2018-2023)
- Figure 13. Dryer Fabrics Consumed in Household and Sanitary Paper
- Figure 14. Global Dryer Fabrics Market: Household and Sanitary Paper (2018-2023) & (Tons)
- Figure 15. Dryer Fabrics Consumed in Printing and Writing Paper
- Figure 16. Global Dryer Fabrics Market: Printing and Writing Paper (2018-2023) & (Tons)
- Figure 17. Dryer Fabrics Consumed in Wrapping and Packing Paper
- Figure 18. Global Dryer Fabrics Market: Wrapping and Packing Paper (2018-2023) & (Tons)
- Figure 19. Dryer Fabrics Consumed in Other
- Figure 20. Global Dryer Fabrics Market: Other (2018-2023) & (Tons)
- Figure 21. Global Dryer Fabrics Sales Market Share by Application (2022)
- Figure 22. Global Dryer Fabrics Revenue Market Share by Application in 2022
- Figure 23. Dryer Fabrics Sales Market by Company in 2022 (Tons)
- Figure 24. Global Dryer Fabrics Sales Market Share by Company in 2022
- Figure 25. Dryer Fabrics Revenue Market by Company in 2022 (\$ Million)
- Figure 26. Global Dryer Fabrics Revenue Market Share by Company in 2022
- Figure 27. Global Dryer Fabrics Sales Market Share by Geographic Region (2018-2023)
- Figure 28. Global Dryer Fabrics Revenue Market Share by Geographic Region in 2022
- Figure 29. Americas Dryer Fabrics Sales 2018-2023 (Tons)
- Figure 30. Americas Dryer Fabrics Revenue 2018-2023 (\$ Millions)
- Figure 31. APAC Dryer Fabrics Sales 2018-2023 (Tons)
- Figure 32. APAC Dryer Fabrics Revenue 2018-2023 (\$ Millions)



- Figure 33. Europe Dryer Fabrics Sales 2018-2023 (Tons)
- Figure 34. Europe Dryer Fabrics Revenue 2018-2023 (\$ Millions)
- Figure 35. Middle East & Africa Dryer Fabrics Sales 2018-2023 (Tons)
- Figure 36. Middle East & Africa Dryer Fabrics Revenue 2018-2023 (\$ Millions)
- Figure 37. Americas Dryer Fabrics Sales Market Share by Country in 2022
- Figure 38. Americas Dryer Fabrics Revenue Market Share by Country in 2022
- Figure 39. Americas Dryer Fabrics Sales Market Share by Type (2018-2023)
- Figure 40. Americas Dryer Fabrics Sales Market Share by Application (2018-2023)
- Figure 41. United States Dryer Fabrics Revenue Growth 2018-2023 (\$ Millions)
- Figure 42. Canada Dryer Fabrics Revenue Growth 2018-2023 (\$ Millions)
- Figure 43. Mexico Dryer Fabrics Revenue Growth 2018-2023 (\$ Millions)
- Figure 44. Brazil Dryer Fabrics Revenue Growth 2018-2023 (\$ Millions)
- Figure 45. APAC Dryer Fabrics Sales Market Share by Region in 2022
- Figure 46. APAC Dryer Fabrics Revenue Market Share by Regions in 2022
- Figure 47. APAC Dryer Fabrics Sales Market Share by Type (2018-2023)
- Figure 48. APAC Dryer Fabrics Sales Market Share by Application (2018-2023)
- Figure 49. China Dryer Fabrics Revenue Growth 2018-2023 (\$ Millions)
- Figure 50. Japan Dryer Fabrics Revenue Growth 2018-2023 (\$ Millions)
- Figure 51. South Korea Dryer Fabrics Revenue Growth 2018-2023 (\$ Millions)
- Figure 52. Southeast Asia Dryer Fabrics Revenue Growth 2018-2023 (\$ Millions)
- Figure 53. India Dryer Fabrics Revenue Growth 2018-2023 (\$ Millions)
- Figure 54. Australia Dryer Fabrics Revenue Growth 2018-2023 (\$ Millions)
- Figure 55. China Taiwan Dryer Fabrics Revenue Growth 2018-2023 (\$ Millions)
- Figure 56. Europe Dryer Fabrics Sales Market Share by Country in 2022
- Figure 57. Europe Dryer Fabrics Revenue Market Share by Country in 2022
- Figure 58. Europe Dryer Fabrics Sales Market Share by Type (2018-2023)
- Figure 59. Europe Dryer Fabrics Sales Market Share by Application (2018-2023)
- Figure 60. Germany Dryer Fabrics Revenue Growth 2018-2023 (\$ Millions)
- Figure 61. France Dryer Fabrics Revenue Growth 2018-2023 (\$ Millions)
- Figure 62. UK Dryer Fabrics Revenue Growth 2018-2023 (\$ Millions)
- Figure 63. Italy Dryer Fabrics Revenue Growth 2018-2023 (\$ Millions)
- Figure 64. Russia Dryer Fabrics Revenue Growth 2018-2023 (\$ Millions)
- Figure 65. Middle East & Africa Dryer Fabrics Sales Market Share by Country in 2022
- Figure 66. Middle East & Africa Dryer Fabrics Revenue Market Share by Country in 2022
- Figure 67. Middle East & Africa Dryer Fabrics Sales Market Share by Type (2018-2023)
- Figure 68. Middle East & Africa Dryer Fabrics Sales Market Share by Application (2018-2023)
- Figure 69. Egypt Dryer Fabrics Revenue Growth 2018-2023 (\$ Millions)



- Figure 70. South Africa Dryer Fabrics Revenue Growth 2018-2023 (\$ Millions)
- Figure 71. Israel Dryer Fabrics Revenue Growth 2018-2023 (\$ Millions)
- Figure 72. Turkey Dryer Fabrics Revenue Growth 2018-2023 (\$ Millions)
- Figure 73. GCC Country Dryer Fabrics Revenue Growth 2018-2023 (\$ Millions)
- Figure 74. Manufacturing Cost Structure Analysis of Dryer Fabrics in 2022
- Figure 75. Manufacturing Process Analysis of Dryer Fabrics
- Figure 76. Industry Chain Structure of Dryer Fabrics
- Figure 77. Channels of Distribution
- Figure 78. Global Dryer Fabrics Sales Market Forecast by Region (2024-2029)
- Figure 79. Global Dryer Fabrics Revenue Market Share Forecast by Region (2024-2029)
- Figure 80. Global Dryer Fabrics Sales Market Share Forecast by Type (2024-2029)
- Figure 81. Global Dryer Fabrics Revenue Market Share Forecast by Type (2024-2029)
- Figure 82. Global Dryer Fabrics Sales Market Share Forecast by Application (2024-2029)
- Figure 83. Global Dryer Fabrics Revenue Market Share Forecast by Application (2024-2029)



I would like to order

Product name: Global Dryer Fabrics Market Growth 2023-2029

Product link: https://marketpublishers.com/r/GF0C80552046EN.html

Price: US\$ 3,660.00 (Single User License / Electronic Delivery)

If you want to order Corporate License or Hard Copy, please, contact our Customer

Service:

info@marketpublishers.com

Payment

First name:

To pay by Credit Card (Visa, MasterCard, American Express, PayPal), please, click button on product page https://marketpublishers.com/r/GF0C80552046EN.html

To pay by Wire Transfer, please, fill in your contact details in the form below:

Last name:	
Email:	
Company:	
Address:	
City:	
Zip code:	
Country:	
Tel:	
Fax:	
Your message:	
	**All fields are required
	Custumer signature

Please, note that by ordering from marketpublishers.com you are agreeing to our Terms & Conditions at https://marketpublishers.com/docs/terms.html

To place an order via fax simply print this form, fill in the information below and fax the completed form to +44 20 7900 3970