

# Global Dry Pet Food Market Growth 2024-2030

https://marketpublishers.com/r/GABE0E2665B5EN.html

Date: March 2024

Pages: 154

Price: US\$ 3,660.00 (Single User License)

ID: GABE0E2665B5EN

# **Abstracts**

The report requires updating with new data and is sent in 48 hours after order is placed.

According to our LPI (LP Information) latest study, the global Dry Pet Food market size was valued at US\$ million in 2023. With growing demand in downstream market, the Dry Pet Food is forecast to a readjusted size of US\$ million by 2030 with a CAGR of % during review period.

The research report highlights the growth potential of the global Dry Pet Food market. Dry Pet Food are expected to show stable growth in the future market. However, product differentiation, reducing costs, and supply chain optimization remain crucial for the widespread adoption of Dry Pet Food. Market players need to invest in research and development, forge strategic partnerships, and align their offerings with evolving consumer preferences to capitalize on the immense opportunities presented by the Dry Pet Food market.

Pet medical care is the second largest segment in pet industry. In the UK, annual spending on veterinary and other pet services has risen from ?2.6bn in 2015 to ?4bn in 2021, a 54% increase in just six years. According to Vetnosis, the value of the global animal health industry will increase by 12% to \$38.3 billion in 2021. White Paper on China's Pet Healthy Consumption of JD shows that in 2023, there are 13.09 million pets entering middle age and old age. And pet aging is expected to be seen in the next few years. Changes in the age structure of pets will further bring about the development of the pet medical industry. According to the data of the 2022 China Pet Medical Industry White Paper, from the perspective of market size, the scale of China's pet medical market is about ?67.5 billion, accounting for about 22.5% of the entire pet industry. From the perspective of hospital operation time, pet hospitals within 5 years accounted for about 73%. About 11% of the pet hospitals have been in operation for more than 10 years. From the perspective of hospital turnover, nearly 40% of the hospitals have



increased their annual turnover year-on-year, and the growth rate is mainly within 394%.

# Key Features:

The report on Dry Pet Food market reflects various aspects and provide valuable insights into the industry.

Market Size and Growth: The research report provide an overview of the current size and growth of the Dry Pet Food market. It may include historical data, market segmentation by Type (e.g., Puppy/Kitten, Adult), and regional breakdowns.

Market Drivers and Challenges: The report can identify and analyse the factors driving the growth of the Dry Pet Food market, such as government regulations, environmental concerns, technological advancements, and changing consumer preferences. It can also highlight the challenges faced by the industry, including infrastructure limitations, range anxiety, and high upfront costs.

Competitive Landscape: The research report provides analysis of the competitive landscape within the Dry Pet Food market. It includes profiles of key players, their market share, strategies, and product offerings. The report can also highlight emerging players and their potential impact on the market.

Technological Developments: The research report can delve into the latest technological developments in the Dry Pet Food industry. This include advancements in Dry Pet Food technology, Dry Pet Food new entrants, Dry Pet Food new investment, and other innovations that are shaping the future of Dry Pet Food.

Downstream Procumbent Preference: The report can shed light on customer procumbent behaviour and adoption trends in the Dry Pet Food market. It includes factors influencing customer 'purchasing decisions, preferences for Dry Pet Food product.

Government Policies and Incentives: The research report analyse the impact of government policies and incentives on the Dry Pet Food market. This may include an assessment of regulatory frameworks, subsidies, tax incentives, and other measures aimed at promoting Dry Pet Food market. The report also evaluates the effectiveness of these policies in driving market growth.



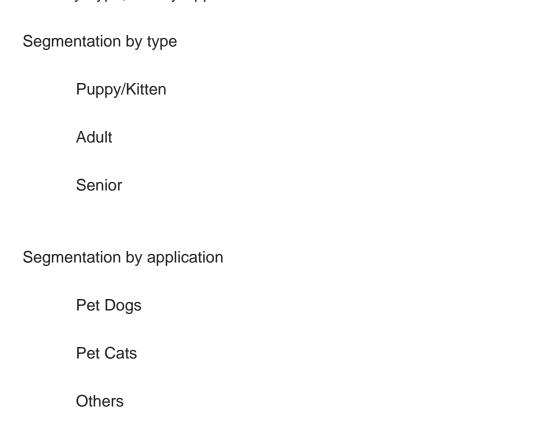
Environmental Impact and Sustainability: The research report assess the environmental impact and sustainability aspects of the Dry Pet Food market.

Market Forecasts and Future Outlook: Based on the analysis conducted, the research report provide market forecasts and outlook for the Dry Pet Food industry. This includes projections of market size, growth rates, regional trends, and predictions on technological advancements and policy developments.

Recommendations and Opportunities: The report conclude with recommendations for industry stakeholders, policymakers, and investors. It highlights potential opportunities for market players to capitalize on emerging trends, overcome challenges, and contribute to the growth and development of the Dry Pet Food market.

Market Segmentation:

Dry Pet Food market is split by Type and by Application. For the period 2019-2030, the growth among segments provides accurate calculations and forecasts for consumption value by Type, and by Application in terms of volume and value.



This report also splits the market by region:

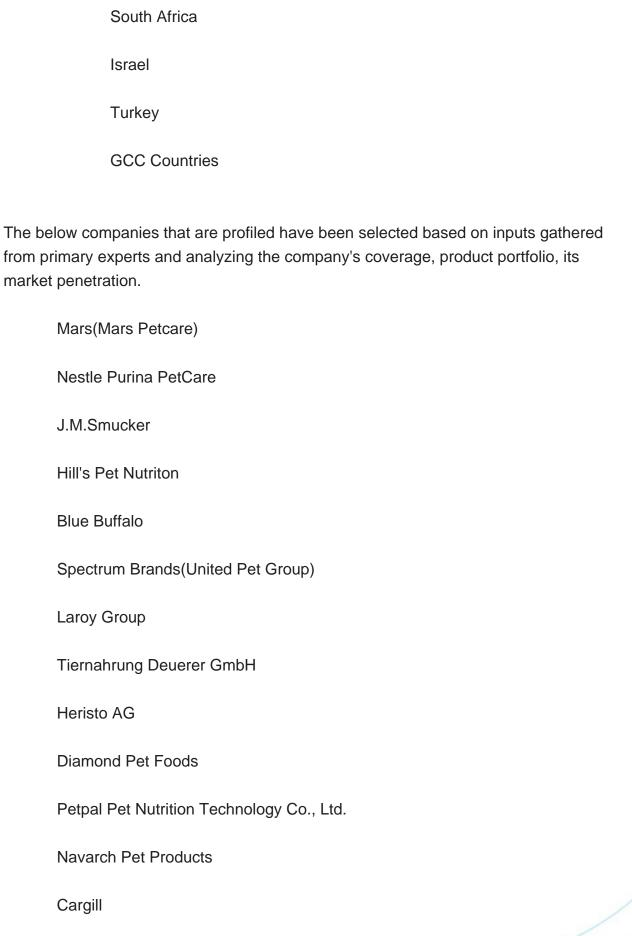


**Americas** 

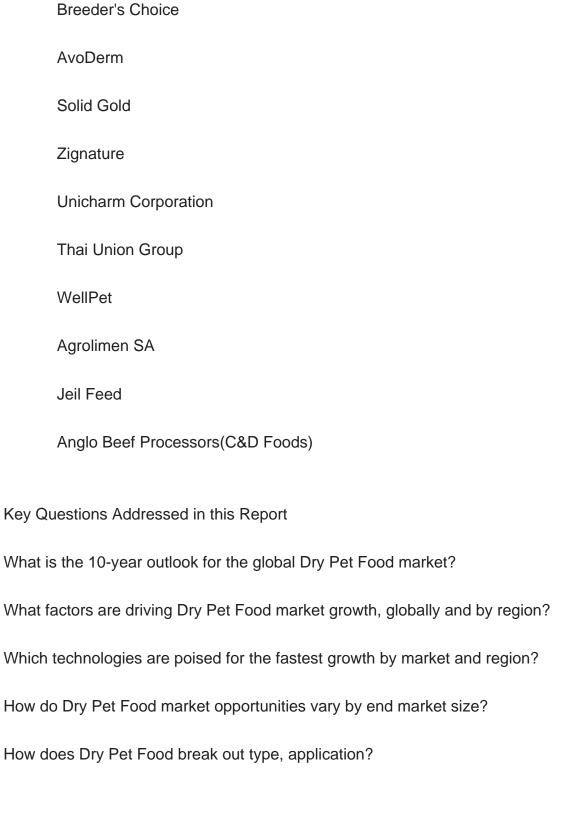
# **United States** Canada Mexico Brazil **APAC** China Japan Korea Southeast Asia India Australia Europe Germany France UK Italy Russia Middle East & Africa

Egypt











# **Contents**

#### 1 SCOPE OF THE REPORT

- 1.1 Market Introduction
- 1.2 Years Considered
- 1.3 Research Objectives
- 1.4 Market Research Methodology
- 1.5 Research Process and Data Source
- 1.6 Economic Indicators
- 1.7 Currency Considered
- 1.8 Market Estimation Caveats

## **2 EXECUTIVE SUMMARY**

- 2.1 World Market Overview
  - 2.1.1 Global Dry Pet Food Annual Sales 2019-2030
- 2.1.2 World Current & Future Analysis for Dry Pet Food by Geographic Region, 2019, 2023 & 2030
- 2.1.3 World Current & Future Analysis for Dry Pet Food by Country/Region, 2019, 2023 & 2030
- 2.2 Dry Pet Food Segment by Type
  - 2.2.1 Puppy/Kitten
  - 2.2.2 Adult
  - 2.2.3 Senior
- 2.3 Dry Pet Food Sales by Type
  - 2.3.1 Global Dry Pet Food Sales Market Share by Type (2019-2024)
  - 2.3.2 Global Dry Pet Food Revenue and Market Share by Type (2019-2024)
  - 2.3.3 Global Dry Pet Food Sale Price by Type (2019-2024)
- 2.4 Dry Pet Food Segment by Application
  - 2.4.1 Pet Dogs
  - 2.4.2 Pet Cats
  - 2.4.3 Others
- 2.5 Dry Pet Food Sales by Application
  - 2.5.1 Global Dry Pet Food Sale Market Share by Application (2019-2024)
  - 2.5.2 Global Dry Pet Food Revenue and Market Share by Application (2019-2024)
  - 2.5.3 Global Dry Pet Food Sale Price by Application (2019-2024)

# **3 GLOBAL DRY PET FOOD BY COMPANY**



- 3.1 Global Dry Pet Food Breakdown Data by Company
  - 3.1.1 Global Dry Pet Food Annual Sales by Company (2019-2024)
  - 3.1.2 Global Dry Pet Food Sales Market Share by Company (2019-2024)
- 3.2 Global Dry Pet Food Annual Revenue by Company (2019-2024)
  - 3.2.1 Global Dry Pet Food Revenue by Company (2019-2024)
  - 3.2.2 Global Dry Pet Food Revenue Market Share by Company (2019-2024)
- 3.3 Global Dry Pet Food Sale Price by Company
- 3.4 Key Manufacturers Dry Pet Food Producing Area Distribution, Sales Area, Product Type
  - 3.4.1 Key Manufacturers Dry Pet Food Product Location Distribution
  - 3.4.2 Players Dry Pet Food Products Offered
- 3.5 Market Concentration Rate Analysis
  - 3.5.1 Competition Landscape Analysis
  - 3.5.2 Concentration Ratio (CR3, CR5 and CR10) & (2019-2024)
- 3.6 New Products and Potential Entrants
- 3.7 Mergers & Acquisitions, Expansion

## 4 WORLD HISTORIC REVIEW FOR DRY PET FOOD BY GEOGRAPHIC REGION

- 4.1 World Historic Dry Pet Food Market Size by Geographic Region (2019-2024)
- 4.1.1 Global Dry Pet Food Annual Sales by Geographic Region (2019-2024)
- 4.1.2 Global Dry Pet Food Annual Revenue by Geographic Region (2019-2024)
- 4.2 World Historic Dry Pet Food Market Size by Country/Region (2019-2024)
  - 4.2.1 Global Dry Pet Food Annual Sales by Country/Region (2019-2024)
  - 4.2.2 Global Dry Pet Food Annual Revenue by Country/Region (2019-2024)
- 4.3 Americas Dry Pet Food Sales Growth
- 4.4 APAC Dry Pet Food Sales Growth
- 4.5 Europe Dry Pet Food Sales Growth
- 4.6 Middle East & Africa Dry Pet Food Sales Growth

## **5 AMERICAS**

- 5.1 Americas Dry Pet Food Sales by Country
  - 5.1.1 Americas Dry Pet Food Sales by Country (2019-2024)
  - 5.1.2 Americas Dry Pet Food Revenue by Country (2019-2024)
- 5.2 Americas Dry Pet Food Sales by Type
- 5.3 Americas Dry Pet Food Sales by Application
- 5.4 United States



- 5.5 Canada
- 5.6 Mexico
- 5.7 Brazil

#### 6 APAC

- 6.1 APAC Dry Pet Food Sales by Region
  - 6.1.1 APAC Dry Pet Food Sales by Region (2019-2024)
  - 6.1.2 APAC Dry Pet Food Revenue by Region (2019-2024)
- 6.2 APAC Dry Pet Food Sales by Type
- 6.3 APAC Dry Pet Food Sales by Application
- 6.4 China
- 6.5 Japan
- 6.6 South Korea
- 6.7 Southeast Asia
- 6.8 India
- 6.9 Australia
- 6.10 China Taiwan

## **7 EUROPE**

- 7.1 Europe Dry Pet Food by Country
  - 7.1.1 Europe Dry Pet Food Sales by Country (2019-2024)
  - 7.1.2 Europe Dry Pet Food Revenue by Country (2019-2024)
- 7.2 Europe Dry Pet Food Sales by Type
- 7.3 Europe Dry Pet Food Sales by Application
- 7.4 Germany
- 7.5 France
- 7.6 UK
- 7.7 Italy
- 7.8 Russia

# **8 MIDDLE EAST & AFRICA**

- 8.1 Middle East & Africa Dry Pet Food by Country
- 8.1.1 Middle East & Africa Dry Pet Food Sales by Country (2019-2024)
- 8.1.2 Middle East & Africa Dry Pet Food Revenue by Country (2019-2024)
- 8.2 Middle East & Africa Dry Pet Food Sales by Type
- 8.3 Middle East & Africa Dry Pet Food Sales by Application



- 8.4 Egypt
- 8.5 South Africa
- 8.6 Israel
- 8.7 Turkey
- 8.8 GCC Countries

# 9 MARKET DRIVERS, CHALLENGES AND TRENDS

- 9.1 Market Drivers & Growth Opportunities
- 9.2 Market Challenges & Risks
- 9.3 Industry Trends

## 10 MANUFACTURING COST STRUCTURE ANALYSIS

- 10.1 Raw Material and Suppliers
- 10.2 Manufacturing Cost Structure Analysis of Dry Pet Food
- 10.3 Manufacturing Process Analysis of Dry Pet Food
- 10.4 Industry Chain Structure of Dry Pet Food

# 11 MARKETING, DISTRIBUTORS AND CUSTOMER

- 11.1 Sales Channel
  - 11.1.1 Direct Channels
- 11.1.2 Indirect Channels
- 11.2 Dry Pet Food Distributors
- 11.3 Dry Pet Food Customer

### 12 WORLD FORECAST REVIEW FOR DRY PET FOOD BY GEOGRAPHIC REGION

- 12.1 Global Dry Pet Food Market Size Forecast by Region
  - 12.1.1 Global Dry Pet Food Forecast by Region (2025-2030)
- 12.1.2 Global Dry Pet Food Annual Revenue Forecast by Region (2025-2030)
- 12.2 Americas Forecast by Country
- 12.3 APAC Forecast by Region
- 12.4 Europe Forecast by Country
- 12.5 Middle East & Africa Forecast by Country
- 12.6 Global Dry Pet Food Forecast by Type
- 12.7 Global Dry Pet Food Forecast by Application



# 13 KEY PLAYERS ANALYSIS

- 13.1 Mars(Mars Petcare)
  - 13.1.1 Mars(Mars Petcare) Company Information
  - 13.1.2 Mars(Mars Petcare) Dry Pet Food Product Portfolios and Specifications
- 13.1.3 Mars(Mars Petcare) Dry Pet Food Sales, Revenue, Price and Gross Margin (2019-2024)
  - 13.1.4 Mars(Mars Petcare) Main Business Overview
  - 13.1.5 Mars(Mars Petcare) Latest Developments
- 13.2 Nestle Purina PetCare
  - 13.2.1 Nestle Purina PetCare Company Information
  - 13.2.2 Nestle Purina PetCare Dry Pet Food Product Portfolios and Specifications
- 13.2.3 Nestle Purina PetCare Dry Pet Food Sales, Revenue, Price and Gross Margin (2019-2024)
  - 13.2.4 Nestle Purina PetCare Main Business Overview
  - 13.2.5 Nestle Purina PetCare Latest Developments
- 13.3 J.M.Smucker
  - 13.3.1 J.M.Smucker Company Information
  - 13.3.2 J.M.Smucker Dry Pet Food Product Portfolios and Specifications
- 13.3.3 J.M.Smucker Dry Pet Food Sales, Revenue, Price and Gross Margin (2019-2024)
  - 13.3.4 J.M.Smucker Main Business Overview
  - 13.3.5 J.M.Smucker Latest Developments
- 13.4 Hill's Pet Nutriton
  - 13.4.1 Hill's Pet Nutriton Company Information
  - 13.4.2 Hill's Pet Nutriton Dry Pet Food Product Portfolios and Specifications
- 13.4.3 Hill's Pet Nutriton Dry Pet Food Sales, Revenue, Price and Gross Margin (2019-2024)
  - 13.4.4 Hill's Pet Nutriton Main Business Overview
  - 13.4.5 Hill's Pet Nutriton Latest Developments
- 13.5 Blue Buffalo
  - 13.5.1 Blue Buffalo Company Information
  - 13.5.2 Blue Buffalo Dry Pet Food Product Portfolios and Specifications
- 13.5.3 Blue Buffalo Dry Pet Food Sales, Revenue, Price and Gross Margin (2019-2024)
  - 13.5.4 Blue Buffalo Main Business Overview
  - 13.5.5 Blue Buffalo Latest Developments
- 13.6 Spectrum Brands(United Pet Group)
- 13.6.1 Spectrum Brands(United Pet Group) Company Information



- 13.6.2 Spectrum Brands(United Pet Group) Dry Pet Food Product Portfolios and Specifications
- 13.6.3 Spectrum Brands(United Pet Group) Dry Pet Food Sales, Revenue, Price and Gross Margin (2019-2024)
  - 13.6.4 Spectrum Brands(United Pet Group) Main Business Overview
  - 13.6.5 Spectrum Brands(United Pet Group) Latest Developments
- 13.7 Laroy Group
  - 13.7.1 Laroy Group Company Information
  - 13.7.2 Laroy Group Dry Pet Food Product Portfolios and Specifications
- 13.7.3 Laroy Group Dry Pet Food Sales, Revenue, Price and Gross Margin (2019-2024)
- 13.7.4 Laroy Group Main Business Overview
- 13.7.5 Laroy Group Latest Developments
- 13.8 Tiernahrung Deuerer GmbH
  - 13.8.1 Tiernahrung Deuerer GmbH Company Information
- 13.8.2 Tiernahrung Deuerer GmbH Dry Pet Food Product Portfolios and Specifications
- 13.8.3 Tiernahrung Deuerer GmbH Dry Pet Food Sales, Revenue, Price and Gross Margin (2019-2024)
  - 13.8.4 Tiernahrung Deuerer GmbH Main Business Overview
  - 13.8.5 Tiernahrung Deuerer GmbH Latest Developments
- 13.9 Heristo AG
  - 13.9.1 Heristo AG Company Information
  - 13.9.2 Heristo AG Dry Pet Food Product Portfolios and Specifications
  - 13.9.3 Heristo AG Dry Pet Food Sales, Revenue, Price and Gross Margin (2019-2024)
  - 13.9.4 Heristo AG Main Business Overview
  - 13.9.5 Heristo AG Latest Developments
- 13.10 Diamond Pet Foods
  - 13.10.1 Diamond Pet Foods Company Information
  - 13.10.2 Diamond Pet Foods Dry Pet Food Product Portfolios and Specifications
- 13.10.3 Diamond Pet Foods Dry Pet Food Sales, Revenue, Price and Gross Margin (2019-2024)
  - 13.10.4 Diamond Pet Foods Main Business Overview
  - 13.10.5 Diamond Pet Foods Latest Developments
- 13.11 Petpal Pet Nutrition Technology Co., Ltd.
  - 13.11.1 Petpal Pet Nutrition Technology Co., Ltd. Company Information
- 13.11.2 Petpal Pet Nutrition Technology Co., Ltd. Dry Pet Food Product Portfolios and Specifications
- 13.11.3 Petpal Pet Nutrition Technology Co., Ltd. Dry Pet Food Sales, Revenue, Price and Gross Margin (2019-2024)



- 13.11.4 Petpal Pet Nutrition Technology Co., Ltd. Main Business Overview
- 13.11.5 Petpal Pet Nutrition Technology Co., Ltd. Latest Developments
- 13.12 Navarch Pet Products
  - 13.12.1 Navarch Pet Products Company Information
  - 13.12.2 Navarch Pet Products Dry Pet Food Product Portfolios and Specifications
- 13.12.3 Navarch Pet Products Dry Pet Food Sales, Revenue, Price and Gross Margin (2019-2024)
  - 13.12.4 Navarch Pet Products Main Business Overview
  - 13.12.5 Navarch Pet Products Latest Developments
- 13.13 Cargill
  - 13.13.1 Cargill Company Information
  - 13.13.2 Cargill Dry Pet Food Product Portfolios and Specifications
  - 13.13.3 Cargill Dry Pet Food Sales, Revenue, Price and Gross Margin (2019-2024)
  - 13.13.4 Cargill Main Business Overview
  - 13.13.5 Cargill Latest Developments
- 13.14 Breeder's Choice
  - 13.14.1 Breeder's Choice Company Information
  - 13.14.2 Breeder's Choice Dry Pet Food Product Portfolios and Specifications
- 13.14.3 Breeder's Choice Dry Pet Food Sales, Revenue, Price and Gross Margin (2019-2024)
  - 13.14.4 Breeder's Choice Main Business Overview
  - 13.14.5 Breeder's Choice Latest Developments
- 13.15 AvoDerm
  - 13.15.1 AvoDerm Company Information
  - 13.15.2 AvoDerm Dry Pet Food Product Portfolios and Specifications
  - 13.15.3 AvoDerm Dry Pet Food Sales, Revenue, Price and Gross Margin (2019-2024)
  - 13.15.4 AvoDerm Main Business Overview
  - 13.15.5 AvoDerm Latest Developments
- 13.16 Solid Gold
  - 13.16.1 Solid Gold Company Information
  - 13.16.2 Solid Gold Dry Pet Food Product Portfolios and Specifications
- 13.16.3 Solid Gold Dry Pet Food Sales, Revenue, Price and Gross Margin (2019-2024)
  - 13.16.4 Solid Gold Main Business Overview
  - 13.16.5 Solid Gold Latest Developments
- 13.17 Zignature
  - 13.17.1 Zignature Company Information
  - 13.17.2 Zignature Dry Pet Food Product Portfolios and Specifications
  - 13.17.3 Zignature Dry Pet Food Sales, Revenue, Price and Gross Margin (2019-2024)



- 13.17.4 Zignature Main Business Overview
- 13.17.5 Zignature Latest Developments
- 13.18 Unicharm Corporation
  - 13.18.1 Unicharm Corporation Company Information
  - 13.18.2 Unicharm Corporation Dry Pet Food Product Portfolios and Specifications
- 13.18.3 Unicharm Corporation Dry Pet Food Sales, Revenue, Price and Gross Margin (2019-2024)
  - 13.18.4 Unicharm Corporation Main Business Overview
  - 13.18.5 Unicharm Corporation Latest Developments
- 13.19 Thai Union Group
  - 13.19.1 Thai Union Group Company Information
- 13.19.2 Thai Union Group Dry Pet Food Product Portfolios and Specifications
- 13.19.3 Thai Union Group Dry Pet Food Sales, Revenue, Price and Gross Margin (2019-2024)
  - 13.19.4 Thai Union Group Main Business Overview
  - 13.19.5 Thai Union Group Latest Developments
- 13.20 WellPet
  - 13.20.1 WellPet Company Information
  - 13.20.2 WellPet Dry Pet Food Product Portfolios and Specifications
  - 13.20.3 WellPet Dry Pet Food Sales, Revenue, Price and Gross Margin (2019-2024)
  - 13.20.4 WellPet Main Business Overview
- 13.20.5 WellPet Latest Developments
- 13.21 Agrolimen SA
  - 13.21.1 Agrolimen SA Company Information
  - 13.21.2 Agrolimen SA Dry Pet Food Product Portfolios and Specifications
- 13.21.3 Agrolimen SA Dry Pet Food Sales, Revenue, Price and Gross Margin (2019-2024)
  - 13.21.4 Agrolimen SA Main Business Overview
  - 13.21.5 Agrolimen SA Latest Developments
- 13.22 Jeil Feed
  - 13.22.1 Jeil Feed Company Information
  - 13.22.2 Jeil Feed Dry Pet Food Product Portfolios and Specifications
  - 13.22.3 Jeil Feed Dry Pet Food Sales, Revenue, Price and Gross Margin (2019-2024)
  - 13.22.4 Jeil Feed Main Business Overview
  - 13.22.5 Jeil Feed Latest Developments
- 13.23 Anglo Beef Processors(C&D Foods)
  - 13.23.1 Anglo Beef Processors(C&D Foods) Company Information
- 13.23.2 Anglo Beef Processors(C&D Foods) Dry Pet Food Product Portfolios and Specifications



13.23.3 Anglo Beef Processors(C&D Foods) Dry Pet Food Sales, Revenue, Price and Gross Margin (2019-2024)

13.23.4 Anglo Beef Processors(C&D Foods) Main Business Overview

13.23.5 Anglo Beef Processors(C&D Foods) Latest Developments

# 14 RESEARCH FINDINGS AND CONCLUSION



# **List Of Tables**

## LIST OF TABLES

- Table 1. Dry Pet Food Annual Sales CAGR by Geographic Region (2019, 2023 & 2030) & (\$ millions)
- Table 2. Dry Pet Food Annual Sales CAGR by Country/Region (2019, 2023 & 2030) & (\$ millions)
- Table 3. Major Players of Puppy/Kitten
- Table 4. Major Players of Adult
- Table 5. Major Players of Senior
- Table 6. Global Dry Pet Food Sales by Type (2019-2024) & (MT)
- Table 7. Global Dry Pet Food Sales Market Share by Type (2019-2024)
- Table 8. Global Dry Pet Food Revenue by Type (2019-2024) & (\$ million)
- Table 9. Global Dry Pet Food Revenue Market Share by Type (2019-2024)
- Table 10. Global Dry Pet Food Sale Price by Type (2019-2024) & (USD/MT)
- Table 11. Global Dry Pet Food Sales by Application (2019-2024) & (MT)
- Table 12. Global Dry Pet Food Sales Market Share by Application (2019-2024)
- Table 13. Global Dry Pet Food Revenue by Application (2019-2024)
- Table 14. Global Dry Pet Food Revenue Market Share by Application (2019-2024)
- Table 15. Global Dry Pet Food Sale Price by Application (2019-2024) & (USD/MT)
- Table 16. Global Dry Pet Food Sales by Company (2019-2024) & (MT)
- Table 17. Global Dry Pet Food Sales Market Share by Company (2019-2024)
- Table 18. Global Dry Pet Food Revenue by Company (2019-2024) (\$ Millions)
- Table 19. Global Dry Pet Food Revenue Market Share by Company (2019-2024)
- Table 20. Global Dry Pet Food Sale Price by Company (2019-2024) & (USD/MT)
- Table 21. Key Manufacturers Dry Pet Food Producing Area Distribution and Sales Area
- Table 22. Players Dry Pet Food Products Offered
- Table 23. Dry Pet Food Concentration Ratio (CR3, CR5 and CR10) & (2019-2024)
- Table 24. New Products and Potential Entrants
- Table 25. Mergers & Acquisitions, Expansion
- Table 26. Global Dry Pet Food Sales by Geographic Region (2019-2024) & (MT)
- Table 27. Global Dry Pet Food Sales Market Share Geographic Region (2019-2024)
- Table 28. Global Dry Pet Food Revenue by Geographic Region (2019-2024) & (\$ millions)
- Table 29. Global Dry Pet Food Revenue Market Share by Geographic Region (2019-2024)
- Table 30. Global Dry Pet Food Sales by Country/Region (2019-2024) & (MT)
- Table 31. Global Dry Pet Food Sales Market Share by Country/Region (2019-2024)



- Table 32. Global Dry Pet Food Revenue by Country/Region (2019-2024) & (\$ millions)
- Table 33. Global Dry Pet Food Revenue Market Share by Country/Region (2019-2024)
- Table 34. Americas Dry Pet Food Sales by Country (2019-2024) & (MT)
- Table 35. Americas Dry Pet Food Sales Market Share by Country (2019-2024)
- Table 36. Americas Dry Pet Food Revenue by Country (2019-2024) & (\$ Millions)
- Table 37. Americas Dry Pet Food Revenue Market Share by Country (2019-2024)
- Table 38. Americas Dry Pet Food Sales by Type (2019-2024) & (MT)
- Table 39. Americas Dry Pet Food Sales by Application (2019-2024) & (MT)
- Table 40. APAC Dry Pet Food Sales by Region (2019-2024) & (MT)
- Table 41. APAC Dry Pet Food Sales Market Share by Region (2019-2024)
- Table 42. APAC Dry Pet Food Revenue by Region (2019-2024) & (\$ Millions)
- Table 43. APAC Dry Pet Food Revenue Market Share by Region (2019-2024)
- Table 44. APAC Dry Pet Food Sales by Type (2019-2024) & (MT)
- Table 45. APAC Dry Pet Food Sales by Application (2019-2024) & (MT)
- Table 46. Europe Dry Pet Food Sales by Country (2019-2024) & (MT)
- Table 47. Europe Dry Pet Food Sales Market Share by Country (2019-2024)
- Table 48. Europe Dry Pet Food Revenue by Country (2019-2024) & (\$ Millions)
- Table 49. Europe Dry Pet Food Revenue Market Share by Country (2019-2024)
- Table 50. Europe Dry Pet Food Sales by Type (2019-2024) & (MT)
- Table 51. Europe Dry Pet Food Sales by Application (2019-2024) & (MT)
- Table 52. Middle East & Africa Dry Pet Food Sales by Country (2019-2024) & (MT)
- Table 53. Middle East & Africa Dry Pet Food Sales Market Share by Country (2019-2024)
- Table 54. Middle East & Africa Dry Pet Food Revenue by Country (2019-2024) & (\$ Millions)
- Table 55. Middle East & Africa Dry Pet Food Revenue Market Share by Country (2019-2024)
- Table 56. Middle East & Africa Dry Pet Food Sales by Type (2019-2024) & (MT)
- Table 57. Middle East & Africa Dry Pet Food Sales by Application (2019-2024) & (MT)
- Table 58. Key Market Drivers & Growth Opportunities of Dry Pet Food
- Table 59. Key Market Challenges & Risks of Dry Pet Food
- Table 60. Key Industry Trends of Dry Pet Food
- Table 61. Dry Pet Food Raw Material
- Table 62. Key Suppliers of Raw Materials
- Table 63. Dry Pet Food Distributors List
- Table 64. Dry Pet Food Customer List
- Table 65. Global Dry Pet Food Sales Forecast by Region (2025-2030) & (MT)
- Table 66. Global Dry Pet Food Revenue Forecast by Region (2025-2030) & (\$ millions)
- Table 67. Americas Dry Pet Food Sales Forecast by Country (2025-2030) & (MT)



- Table 68. Americas Dry Pet Food Revenue Forecast by Country (2025-2030) & (\$ millions)
- Table 69. APAC Dry Pet Food Sales Forecast by Region (2025-2030) & (MT)
- Table 70. APAC Dry Pet Food Revenue Forecast by Region (2025-2030) & (\$ millions)
- Table 71. Europe Dry Pet Food Sales Forecast by Country (2025-2030) & (MT)
- Table 72. Europe Dry Pet Food Revenue Forecast by Country (2025-2030) & (\$ millions)
- Table 73. Middle East & Africa Dry Pet Food Sales Forecast by Country (2025-2030) & (MT)
- Table 74. Middle East & Africa Dry Pet Food Revenue Forecast by Country (2025-2030) & (\$ millions)
- Table 75. Global Dry Pet Food Sales Forecast by Type (2025-2030) & (MT)
- Table 76. Global Dry Pet Food Revenue Forecast by Type (2025-2030) & (\$ Millions)
- Table 77. Global Dry Pet Food Sales Forecast by Application (2025-2030) & (MT)
- Table 78. Global Dry Pet Food Revenue Forecast by Application (2025-2030) & (\$ Millions)
- Table 79. Mars(Mars Petcare) Basic Information, Dry Pet Food Manufacturing Base, Sales Area and Its Competitors
- Table 80. Mars(Mars Petcare) Dry Pet Food Product Portfolios and Specifications
- Table 81. Mars(Mars Petcare) Dry Pet Food Sales (MT), Revenue (\$ Million), Price (USD/MT) and Gross Margin (2019-2024)
- Table 82. Mars(Mars Petcare) Main Business
- Table 83. Mars(Mars Petcare) Latest Developments
- Table 84. Nestle Purina PetCare Basic Information, Dry Pet Food Manufacturing Base, Sales Area and Its Competitors
- Table 85. Nestle Purina PetCare Dry Pet Food Product Portfolios and Specifications
- Table 86. Nestle Purina PetCare Dry Pet Food Sales (MT), Revenue (\$ Million), Price (USD/MT) and Gross Margin (2019-2024)
- Table 87. Nestle Purina PetCare Main Business
- Table 88. Nestle Purina PetCare Latest Developments
- Table 89. J.M.Smucker Basic Information, Dry Pet Food Manufacturing Base, Sales Area and Its Competitors
- Table 90. J.M.Smucker Dry Pet Food Product Portfolios and Specifications
- Table 91. J.M.Smucker Dry Pet Food Sales (MT), Revenue (\$ Million), Price (USD/MT) and Gross Margin (2019-2024)
- Table 92. J.M.Smucker Main Business
- Table 93. J.M.Smucker Latest Developments
- Table 94. Hill's Pet Nutriton Basic Information, Dry Pet Food Manufacturing Base, Sales Area and Its Competitors



Table 95. Hill's Pet Nutriton Dry Pet Food Product Portfolios and Specifications

Table 96. Hill's Pet Nutriton Dry Pet Food Sales (MT), Revenue (\$ Million), Price

(USD/MT) and Gross Margin (2019-2024)

Table 97. Hill's Pet Nutriton Main Business

Table 98. Hill's Pet Nutriton Latest Developments

Table 99. Blue Buffalo Basic Information, Dry Pet Food Manufacturing Base, Sales Area and Its Competitors

Table 100. Blue Buffalo Dry Pet Food Product Portfolios and Specifications

Table 101. Blue Buffalo Dry Pet Food Sales (MT), Revenue (\$ Million), Price (USD/MT) and Gross Margin (2019-2024)

Table 102. Blue Buffalo Main Business

Table 103. Blue Buffalo Latest Developments

Table 104. Spectrum Brands(United Pet Group) Basic Information, Dry Pet Food

Manufacturing Base, Sales Area and Its Competitors

Table 105. Spectrum Brands(United Pet Group) Dry Pet Food Product Portfolios and Specifications

Table 106. Spectrum Brands(United Pet Group) Dry Pet Food Sales (MT), Revenue (\$ Million), Price (USD/MT) and Gross Margin (2019-2024)

Table 107. Spectrum Brands(United Pet Group) Main Business

Table 108. Spectrum Brands(United Pet Group) Latest Developments

Table 109. Laroy Group Basic Information, Dry Pet Food Manufacturing Base, Sales Area and Its Competitors

Table 110. Laroy Group Dry Pet Food Product Portfolios and Specifications

Table 111. Laroy Group Dry Pet Food Sales (MT), Revenue (\$ Million), Price (USD/MT) and Gross Margin (2019-2024)

Table 112. Laroy Group Main Business

Table 113. Laroy Group Latest Developments

Table 114. Tiernahrung Deuerer GmbH Basic Information, Dry Pet Food Manufacturing Base, Sales Area and Its Competitors

Table 115. Tiernahrung Deuerer GmbH Dry Pet Food Product Portfolios and Specifications

Table 116. Tiernahrung Deuerer GmbH Dry Pet Food Sales (MT), Revenue (\$ Million),

Price (USD/MT) and Gross Margin (2019-2024)

Table 117. Tiernahrung Deuerer GmbH Main Business

Table 118. Tiernahrung Deuerer GmbH Latest Developments

Table 119. Heristo AG Basic Information, Dry Pet Food Manufacturing Base, Sales Area and Its Competitors

Table 120. Heristo AG Dry Pet Food Product Portfolios and Specifications

Table 121. Heristo AG Dry Pet Food Sales (MT), Revenue (\$ Million), Price (USD/MT)



and Gross Margin (2019-2024)

Table 122. Heristo AG Main Business

Table 123. Heristo AG Latest Developments

Table 124. Diamond Pet Foods Basic Information, Dry Pet Food Manufacturing Base,

Sales Area and Its Competitors

Table 125. Diamond Pet Foods Dry Pet Food Product Portfolios and Specifications

Table 126. Diamond Pet Foods Dry Pet Food Sales (MT), Revenue (\$ Million), Price

(USD/MT) and Gross Margin (2019-2024)

Table 127. Diamond Pet Foods Main Business

Table 128. Diamond Pet Foods Latest Developments

Table 129. Petpal Pet Nutrition Technology Co., Ltd. Basic Information, Dry Pet Food

Manufacturing Base, Sales Area and Its Competitors

Table 130. Petpal Pet Nutrition Technology Co., Ltd. Dry Pet Food Product Portfolios

and Specifications

Table 131. Petpal Pet Nutrition Technology Co., Ltd. Dry Pet Food Sales (MT),

Revenue (\$ Million), Price (USD/MT) and Gross Margin (2019-2024)

Table 132. Petpal Pet Nutrition Technology Co., Ltd. Main Business

Table 133. Petpal Pet Nutrition Technology Co., Ltd. Latest Developments

Table 134. Navarch Pet Products Basic Information, Dry Pet Food Manufacturing Base,

Sales Area and Its Competitors

Table 135. Navarch Pet Products Dry Pet Food Product Portfolios and Specifications

Table 136. Navarch Pet Products Dry Pet Food Sales (MT), Revenue (\$ Million), Price

(USD/MT) and Gross Margin (2019-2024)

Table 137. Navarch Pet Products Main Business

Table 138. Navarch Pet Products Latest Developments

Table 139. Cargill Basic Information, Dry Pet Food Manufacturing Base, Sales Area and

Its Competitors

Table 140. Cargill Dry Pet Food Product Portfolios and Specifications

Table 141. Cargill Dry Pet Food Sales (MT), Revenue (\$ Million), Price (USD/MT) and

Gross Margin (2019-2024)

Table 142. Cargill Main Business

Table 143. Cargill Latest Developments

Table 144. Breeder's Choice Basic Information, Dry Pet Food Manufacturing Base,

Sales Area and Its Competitors

Table 145. Breeder's Choice Dry Pet Food Product Portfolios and Specifications

Table 146. Breeder's Choice Dry Pet Food Sales (MT), Revenue (\$ Million), Price

(USD/MT) and Gross Margin (2019-2024)

Table 147. Breeder's Choice Main Business

Table 148. Breeder's Choice Latest Developments



Table 149. AvoDerm Basic Information, Dry Pet Food Manufacturing Base, Sales Area and Its Competitors

Table 150. AvoDerm Dry Pet Food Product Portfolios and Specifications

Table 151. AvoDerm Dry Pet Food Sales (MT), Revenue (\$ Million), Price (USD/MT) and Gross Margin (2019-2024)

Table 152. AvoDerm Main Business

Table 153. AvoDerm Latest Developments

Table 154. Solid Gold Basic Information, Dry Pet Food Manufacturing Base, Sales Area and Its Competitors

Table 155. Solid Gold Dry Pet Food Product Portfolios and Specifications

Table 156. Solid Gold Dry Pet Food Sales (MT), Revenue (\$ Million), Price (USD/MT) and Gross Margin (2019-2024)

Table 157. Solid Gold Main Business

Table 158. Solid Gold Latest Developments

Table 159. Zignature Basic Information, Dry Pet Food Manufacturing Base, Sales Area and Its Competitors

Table 160. Zignature Dry Pet Food Product Portfolios and Specifications

Table 161. Zignature Dry Pet Food Sales (MT), Revenue (\$ Million), Price (USD/MT) and Gross Margin (2019-2024)

Table 162. Zignature Main Business

Table 163. Zignature Latest Developments

Table 164. Unicharm Corporation Basic Information, Dry Pet Food Manufacturing Base, Sales Area and Its Competitors

Table 165. Unicharm Corporation Dry Pet Food Product Portfolios and Specifications

Table 166. Unicharm Corporation Dry Pet Food Sales (MT), Revenue (\$ Million), Price (USD/MT) and Gross Margin (2019-2024)

Table 167. Unicharm Corporation Main Business

Table 168. Unicharm Corporation Latest Developments

Table 169. Thai Union Group Basic Information, Dry Pet Food Manufacturing Base,

Sales Area and Its Competitors

Table 170. Thai Union Group Dry Pet Food Product Portfolios and Specifications

Table 171. Thai Union Group Dry Pet Food Sales (MT), Revenue (\$ Million), Price (USD/MT) and Gross Margin (2019-2024)

Table 172. Thai Union Group Main Business

Table 173. Thai Union Group Latest Developments

Table 174. WellPet Basic Information, Dry Pet Food Manufacturing Base, Sales Area and Its Competitors

Table 175. WellPet Dry Pet Food Product Portfolios and Specifications

Table 176. WellPet Dry Pet Food Sales (MT), Revenue (\$ Million), Price (USD/MT) and



Gross Margin (2019-2024)

Table 177. WellPet Main Business

Table 178. WellPet Latest Developments

Table 179. Agrolimen SA Basic Information, Dry Pet Food Manufacturing Base, Sales Area and Its Competitors

Table 180. Agrolimen SA Dry Pet Food Product Portfolios and Specifications

Table 181. Agrolimen SA Dry Pet Food Sales (MT), Revenue (\$ Million), Price

(USD/MT) and Gross Margin (2019-2024)

Table 182. Agrolimen SA Main Business

Table 183. Agrolimen SA Latest Developments

Table 184. Jeil Feed Basic Information, Dry Pet Food Manufacturing Base, Sales Area and Its Competitors

Table 185. Jeil Feed Dry Pet Food Product Portfolios and Specifications

Table 186. Jeil Feed Dry Pet Food Sales (MT), Revenue (\$ Million), Price (USD/MT) and Gross Margin (2019-2024)

Table 187. Jeil Feed Main Business

Table 188. Jeil Feed Latest Developments

Table 189. Anglo Beef Processors(C&D Foods) Basic Information, Dry Pet Food Manufacturing Base, Sales Area and Its Competitors

Table 190. Anglo Beef Processors(C&D Foods) Dry Pet Food Product Portfolios and Specifications

Table 191. Anglo Beef Processors(C&D Foods) Dry Pet Food Sales (MT), Revenue (\$ Million), Price (USD/MT) and Gross Margin (2019-2024)

Table 192. Anglo Beef Processors(C&D Foods) Main Business

Table 193. Anglo Beef Processors(C&D Foods) Latest Developments



# **List Of Figures**

## LIST OF FIGURES

- Figure 1. Picture of Dry Pet Food
- Figure 2. Dry Pet Food Report Years Considered
- Figure 3. Research Objectives
- Figure 4. Research Methodology
- Figure 5. Research Process and Data Source
- Figure 6. Global Dry Pet Food Sales Growth Rate 2019-2030 (MT)
- Figure 7. Global Dry Pet Food Revenue Growth Rate 2019-2030 (\$ Millions)
- Figure 8. Dry Pet Food Sales by Region (2019, 2023 & 2030) & (\$ Millions)
- Figure 9. Product Picture of Puppy/Kitten
- Figure 10. Product Picture of Adult
- Figure 11. Product Picture of Senior
- Figure 12. Global Dry Pet Food Sales Market Share by Type in 2023
- Figure 13. Global Dry Pet Food Revenue Market Share by Type (2019-2024)
- Figure 14. Dry Pet Food Consumed in Pet Dogs
- Figure 15. Global Dry Pet Food Market: Pet Dogs (2019-2024) & (MT)
- Figure 16. Dry Pet Food Consumed in Pet Cats
- Figure 17. Global Dry Pet Food Market: Pet Cats (2019-2024) & (MT)
- Figure 18. Dry Pet Food Consumed in Others
- Figure 19. Global Dry Pet Food Market: Others (2019-2024) & (MT)
- Figure 20. Global Dry Pet Food Sales Market Share by Application (2023)
- Figure 21. Global Dry Pet Food Revenue Market Share by Application in 2023
- Figure 22. Dry Pet Food Sales Market by Company in 2023 (MT)
- Figure 23. Global Dry Pet Food Sales Market Share by Company in 2023
- Figure 24. Dry Pet Food Revenue Market by Company in 2023 (\$ Million)
- Figure 25. Global Dry Pet Food Revenue Market Share by Company in 2023
- Figure 26. Global Dry Pet Food Sales Market Share by Geographic Region (2019-2024)
- Figure 27. Global Dry Pet Food Revenue Market Share by Geographic Region in 2023
- Figure 28. Americas Dry Pet Food Sales 2019-2024 (MT)
- Figure 29. Americas Dry Pet Food Revenue 2019-2024 (\$ Millions)
- Figure 30. APAC Dry Pet Food Sales 2019-2024 (MT)
- Figure 31. APAC Dry Pet Food Revenue 2019-2024 (\$ Millions)
- Figure 32. Europe Dry Pet Food Sales 2019-2024 (MT)
- Figure 33. Europe Dry Pet Food Revenue 2019-2024 (\$ Millions)
- Figure 34. Middle East & Africa Dry Pet Food Sales 2019-2024 (MT)
- Figure 35. Middle East & Africa Dry Pet Food Revenue 2019-2024 (\$ Millions)



- Figure 36. Americas Dry Pet Food Sales Market Share by Country in 2023
- Figure 37. Americas Dry Pet Food Revenue Market Share by Country in 2023
- Figure 38. Americas Dry Pet Food Sales Market Share by Type (2019-2024)
- Figure 39. Americas Dry Pet Food Sales Market Share by Application (2019-2024)
- Figure 40. United States Dry Pet Food Revenue Growth 2019-2024 (\$ Millions)
- Figure 41. Canada Dry Pet Food Revenue Growth 2019-2024 (\$ Millions)
- Figure 42. Mexico Dry Pet Food Revenue Growth 2019-2024 (\$ Millions)
- Figure 43. Brazil Dry Pet Food Revenue Growth 2019-2024 (\$ Millions)
- Figure 44. APAC Dry Pet Food Sales Market Share by Region in 2023
- Figure 45. APAC Dry Pet Food Revenue Market Share by Regions in 2023
- Figure 46. APAC Dry Pet Food Sales Market Share by Type (2019-2024)
- Figure 47. APAC Dry Pet Food Sales Market Share by Application (2019-2024)
- Figure 48. China Dry Pet Food Revenue Growth 2019-2024 (\$ Millions)
- Figure 49. Japan Dry Pet Food Revenue Growth 2019-2024 (\$ Millions)
- Figure 50. South Korea Dry Pet Food Revenue Growth 2019-2024 (\$ Millions)
- Figure 51. Southeast Asia Dry Pet Food Revenue Growth 2019-2024 (\$ Millions)
- Figure 52. India Dry Pet Food Revenue Growth 2019-2024 (\$ Millions)
- Figure 53. Australia Dry Pet Food Revenue Growth 2019-2024 (\$ Millions)
- Figure 54. China Taiwan Dry Pet Food Revenue Growth 2019-2024 (\$ Millions)
- Figure 55. Europe Dry Pet Food Sales Market Share by Country in 2023
- Figure 56. Europe Dry Pet Food Revenue Market Share by Country in 2023
- Figure 57. Europe Dry Pet Food Sales Market Share by Type (2019-2024)
- Figure 58. Europe Dry Pet Food Sales Market Share by Application (2019-2024)
- Figure 59. Germany Dry Pet Food Revenue Growth 2019-2024 (\$ Millions)
- Figure 60. France Dry Pet Food Revenue Growth 2019-2024 (\$ Millions)
- Figure 61. UK Dry Pet Food Revenue Growth 2019-2024 (\$ Millions)
- Figure 62. Italy Dry Pet Food Revenue Growth 2019-2024 (\$ Millions)
- Figure 63. Russia Dry Pet Food Revenue Growth 2019-2024 (\$ Millions)
- Figure 64. Middle East & Africa Dry Pet Food Sales Market Share by Country in 2023
- Figure 65. Middle East & Africa Dry Pet Food Revenue Market Share by Country in 2023
- Figure 66. Middle East & Africa Dry Pet Food Sales Market Share by Type (2019-2024)
- Figure 67. Middle East & Africa Dry Pet Food Sales Market Share by Application (2019-2024)
- Figure 68. Egypt Dry Pet Food Revenue Growth 2019-2024 (\$ Millions)
- Figure 69. South Africa Dry Pet Food Revenue Growth 2019-2024 (\$ Millions)
- Figure 70. Israel Dry Pet Food Revenue Growth 2019-2024 (\$ Millions)
- Figure 71. Turkey Dry Pet Food Revenue Growth 2019-2024 (\$ Millions)
- Figure 72. GCC Country Dry Pet Food Revenue Growth 2019-2024 (\$ Millions)



- Figure 73. Manufacturing Cost Structure Analysis of Dry Pet Food in 2023
- Figure 74. Manufacturing Process Analysis of Dry Pet Food
- Figure 75. Industry Chain Structure of Dry Pet Food
- Figure 76. Channels of Distribution
- Figure 77. Global Dry Pet Food Sales Market Forecast by Region (2025-2030)
- Figure 78. Global Dry Pet Food Revenue Market Share Forecast by Region (2025-2030)
- Figure 79. Global Dry Pet Food Sales Market Share Forecast by Type (2025-2030)
- Figure 80. Global Dry Pet Food Revenue Market Share Forecast by Type (2025-2030)
- Figure 81. Global Dry Pet Food Sales Market Share Forecast by Application (2025-2030)
- Figure 82. Global Dry Pet Food Revenue Market Share Forecast by Application (2025-2030)



# I would like to order

Product name: Global Dry Pet Food Market Growth 2024-2030

Product link: <a href="https://marketpublishers.com/r/GABE0E2665B5EN.html">https://marketpublishers.com/r/GABE0E2665B5EN.html</a>

Price: US\$ 3,660.00 (Single User License / Electronic Delivery)

If you want to order Corporate License or Hard Copy, please, contact our Customer

Service:

info@marketpublishers.com

# **Payment**

First name: Last name:

To pay by Credit Card (Visa, MasterCard, American Express, PayPal), please, click button on product page <a href="https://marketpublishers.com/r/GABE0E2665B5EN.html">https://marketpublishers.com/r/GABE0E2665B5EN.html</a>

To pay by Wire Transfer, please, fill in your contact details in the form below:

Email:	
Company:	
Address:	
City:	
Zip code:	
Country:	
Tel:	
Fax:	
Your message:	
	**All fields are required
	Custumer signature

Please, note that by ordering from marketpublishers.com you are agreeing to our Terms & Conditions at <a href="https://marketpublishers.com/docs/terms.html">https://marketpublishers.com/docs/terms.html</a>

To place an order via fax simply print this form, fill in the information below and fax the completed form to +44 20 7900 3970