

# Global Drone Countermeasures Gun Market Growth 2023-2029

https://marketpublishers.com/r/G7A1B85C1D2DEN.html

Date: December 2023

Pages: 146

Price: US\$ 3,660.00 (Single User License)

ID: G7A1B85C1D2DEN

#### **Abstracts**

The report requires updating with new data and is sent in 48 hours after order is placed.

According to our LPI (LP Information) latest study, the global Drone Countermeasures Gun market size was valued at US\$ million in 2022. With growing demand in downstream market, the Drone Countermeasures Gun is forecast to a readjusted size of US\$ million by 2029 with a CAGR of % during review period.

The research report highlights the growth potential of the global Drone Countermeasures Gun market. Drone Countermeasures Gun are expected to show stable growth in the future market. However, product differentiation, reducing costs, and supply chain optimization remain crucial for the widespread adoption of Drone Countermeasures Gun. Market players need to invest in research and development, forge strategic partnerships, and align their offerings with evolving consumer preferences to capitalize on the immense opportunities presented by the Drone Countermeasures Gun market.

Drone Countermeasures Gun is equipment used to counter the threat of drones.

#### Key Features:

The report on Drone Countermeasures Gun market reflects various aspects and provide valuable insights into the industry.

Market Size and Growth: The research report provide an overview of the current size and growth of the Drone Countermeasures Gun market. It may include historical data, market segmentation by Type (e.g., Laser Systems, Kinetic Systems), and regional



#### breakdowns.

Market Drivers and Challenges: The report can identify and analyse the factors driving the growth of the Drone Countermeasures Gun market, such as government regulations, environmental concerns, technological advancements, and changing consumer preferences. It can also highlight the challenges faced by the industry, including infrastructure limitations, range anxiety, and high upfront costs.

Competitive Landscape: The research report provides analysis of the competitive landscape within the Drone Countermeasures Gun market. It includes profiles of key players, their market share, strategies, and product offerings. The report can also highlight emerging players and their potential impact on the market.

Technological Developments: The research report can delve into the latest technological developments in the Drone Countermeasures Gun industry. This include advancements in Drone Countermeasures Gun technology, Drone Countermeasures Gun new entrants, Drone Countermeasures Gun new investment, and other innovations that are shaping the future of Drone Countermeasures Gun.

Downstream Procumbent Preference: The report can shed light on customer procumbent behaviour and adoption trends in the Drone Countermeasures Gun market. It includes factors influencing customer 'purchasing decisions, preferences for Drone Countermeasures Gun product.

Government Policies and Incentives: The research report analyse the impact of government policies and incentives on the Drone Countermeasures Gun market. This may include an assessment of regulatory frameworks, subsidies, tax incentives, and other measures aimed at promoting Drone Countermeasures Gun market. The report also evaluates the effectiveness of these policies in driving market growth.

Environmental Impact and Sustainability: The research report assess the environmental impact and sustainability aspects of the Drone Countermeasures Gun market.

Market Forecasts and Future Outlook: Based on the analysis conducted, the research report provide market forecasts and outlook for the Drone Countermeasures Gun industry. This includes projections of market size, growth rates, regional trends, and predictions on technological advancements and policy developments.

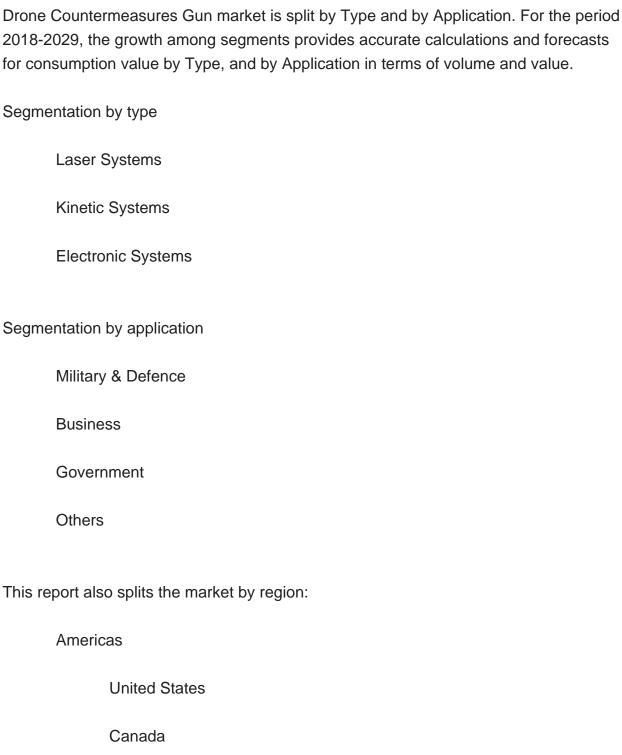
Recommendations and Opportunities: The report conclude with recommendations for



industry stakeholders, policymakers, and investors. It highlights potential opportunities for market players to capitalize on emerging trends, overcome challenges, and contribute to the growth and development of the Drone Countermeasures Gun market.

#### Market Segmentation:

2018-2029, the growth among segments provides accurate calculations and forecasts for consumption value by Type, and by Application in terms of volume and value.



Mexico



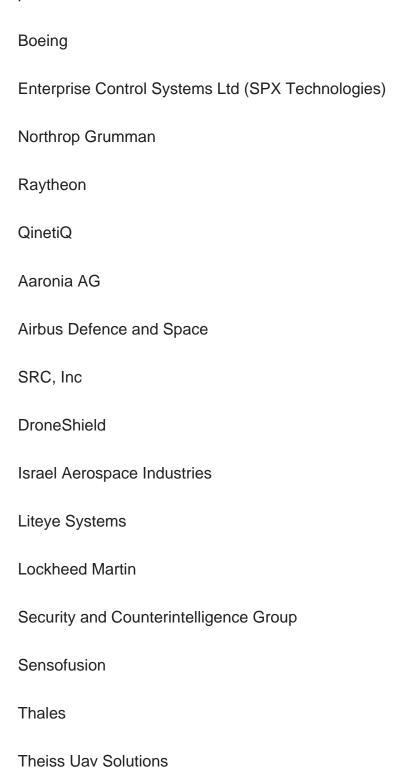
	Brazil	
APAC		
	China	
	Japan	
	Korea	
	Southeast Asia	
	India	
	Australia	
Europe		
	Germany	
	France	
	UK	
	Italy	
	Russia	
Middle East & Africa		
	Egypt	
	South Africa	
	Israel	
	<b>T</b> . 1 .	

Turkey

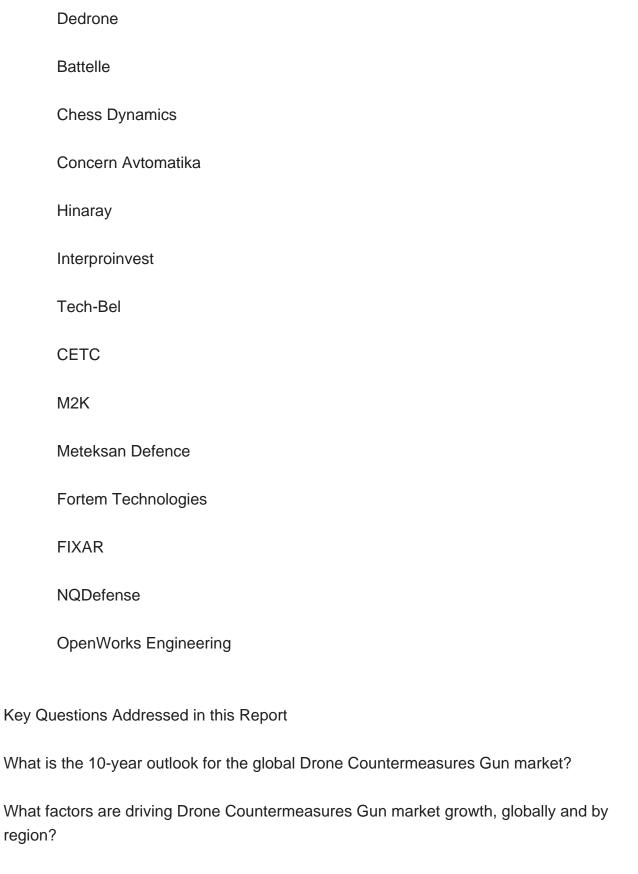


#### **GCC** Countries

The below companies that are profiled have been selected based on inputs gathered from primary experts and analyzing the company's coverage, product portfolio, its market penetration.







Global Drone Countermeasures Gun Market Growth 2023-2029

Which technologies are poised for the fastest growth by market and region?

How do Drone Countermeasures Gun market opportunities vary by end market size?



How does Drone Countermeasures Gun break out type, application?



#### **Contents**

#### 1 SCOPE OF THE REPORT

- 1.1 Market Introduction
- 1.2 Years Considered
- 1.3 Research Objectives
- 1.4 Market Research Methodology
- 1.5 Research Process and Data Source
- 1.6 Economic Indicators
- 1.7 Currency Considered
- 1.8 Market Estimation Caveats

#### **2 EXECUTIVE SUMMARY**

- 2.1 World Market Overview
  - 2.1.1 Global Drone Countermeasures Gun Annual Sales 2018-2029
- 2.1.2 World Current & Future Analysis for Drone Countermeasures Gun by Geographic Region, 2018, 2022 & 2029
- 2.1.3 World Current & Future Analysis for Drone Countermeasures Gun by Country/Region, 2018, 2022 & 2029
- 2.2 Drone Countermeasures Gun Segment by Type
  - 2.2.1 Laser Systems
  - 2.2.2 Kinetic Systems
  - 2.2.3 Electronic Systems
- 2.3 Drone Countermeasures Gun Sales by Type
- 2.3.1 Global Drone Countermeasures Gun Sales Market Share by Type (2018-2023)
- 2.3.2 Global Drone Countermeasures Gun Revenue and Market Share by Type (2018-2023)
  - 2.3.3 Global Drone Countermeasures Gun Sale Price by Type (2018-2023)
- 2.4 Drone Countermeasures Gun Segment by Application
  - 2.4.1 Military & Defence
  - 2.4.2 Business
  - 2.4.3 Government
  - 2.4.4 Others
- 2.5 Drone Countermeasures Gun Sales by Application
- 2.5.1 Global Drone Countermeasures Gun Sale Market Share by Application (2018-2023)
- 2.5.2 Global Drone Countermeasures Gun Revenue and Market Share by Application



(2018-2023)

2.5.3 Global Drone Countermeasures Gun Sale Price by Application (2018-2023)

#### **3 GLOBAL DRONE COUNTERMEASURES GUN BY COMPANY**

- 3.1 Global Drone Countermeasures Gun Breakdown Data by Company
  - 3.1.1 Global Drone Countermeasures Gun Annual Sales by Company (2018-2023)
- 3.1.2 Global Drone Countermeasures Gun Sales Market Share by Company (2018-2023)
- 3.2 Global Drone Countermeasures Gun Annual Revenue by Company (2018-2023)
  - 3.2.1 Global Drone Countermeasures Gun Revenue by Company (2018-2023)
- 3.2.2 Global Drone Countermeasures Gun Revenue Market Share by Company (2018-2023)
- 3.3 Global Drone Countermeasures Gun Sale Price by Company
- 3.4 Key Manufacturers Drone Countermeasures Gun Producing Area Distribution, Sales Area, Product Type
  - 3.4.1 Key Manufacturers Drone Countermeasures Gun Product Location Distribution
  - 3.4.2 Players Drone Countermeasures Gun Products Offered
- 3.5 Market Concentration Rate Analysis
  - 3.5.1 Competition Landscape Analysis
  - 3.5.2 Concentration Ratio (CR3, CR5 and CR10) & (2018-2023)
- 3.6 New Products and Potential Entrants
- 3.7 Mergers & Acquisitions, Expansion

# 4 WORLD HISTORIC REVIEW FOR DRONE COUNTERMEASURES GUN BY GEOGRAPHIC REGION

- 4.1 World Historic Drone Countermeasures Gun Market Size by Geographic Region (2018-2023)
- 4.1.1 Global Drone Countermeasures Gun Annual Sales by Geographic Region (2018-2023)
- 4.1.2 Global Drone Countermeasures Gun Annual Revenue by Geographic Region (2018-2023)
- 4.2 World Historic Drone Countermeasures Gun Market Size by Country/Region (2018-2023)
- 4.2.1 Global Drone Countermeasures Gun Annual Sales by Country/Region (2018-2023)
- 4.2.2 Global Drone Countermeasures Gun Annual Revenue by Country/Region (2018-2023)



- 4.3 Americas Drone Countermeasures Gun Sales Growth
- 4.4 APAC Drone Countermeasures Gun Sales Growth
- 4.5 Europe Drone Countermeasures Gun Sales Growth
- 4.6 Middle East & Africa Drone Countermeasures Gun Sales Growth

#### **5 AMERICAS**

- 5.1 Americas Drone Countermeasures Gun Sales by Country
  - 5.1.1 Americas Drone Countermeasures Gun Sales by Country (2018-2023)
- 5.1.2 Americas Drone Countermeasures Gun Revenue by Country (2018-2023)
- 5.2 Americas Drone Countermeasures Gun Sales by Type
- 5.3 Americas Drone Countermeasures Gun Sales by Application
- 5.4 United States
- 5.5 Canada
- 5.6 Mexico
- 5.7 Brazil

#### 6 APAC

- 6.1 APAC Drone Countermeasures Gun Sales by Region
  - 6.1.1 APAC Drone Countermeasures Gun Sales by Region (2018-2023)
  - 6.1.2 APAC Drone Countermeasures Gun Revenue by Region (2018-2023)
- 6.2 APAC Drone Countermeasures Gun Sales by Type
- 6.3 APAC Drone Countermeasures Gun Sales by Application
- 6.4 China
- 6.5 Japan
- 6.6 South Korea
- 6.7 Southeast Asia
- 6.8 India
- 6.9 Australia
- 6.10 China Taiwan

#### **7 EUROPE**

- 7.1 Europe Drone Countermeasures Gun by Country
- 7.1.1 Europe Drone Countermeasures Gun Sales by Country (2018-2023)
- 7.1.2 Europe Drone Countermeasures Gun Revenue by Country (2018-2023)
- 7.2 Europe Drone Countermeasures Gun Sales by Type
- 7.3 Europe Drone Countermeasures Gun Sales by Application



- 7.4 Germany
- 7.5 France
- 7.6 UK
- 7.7 Italy
- 7.8 Russia

#### **8 MIDDLE EAST & AFRICA**

- 8.1 Middle East & Africa Drone Countermeasures Gun by Country
- 8.1.1 Middle East & Africa Drone Countermeasures Gun Sales by Country (2018-2023)
- 8.1.2 Middle East & Africa Drone Countermeasures Gun Revenue by Country (2018-2023)
- 8.2 Middle East & Africa Drone Countermeasures Gun Sales by Type
- 8.3 Middle East & Africa Drone Countermeasures Gun Sales by Application
- 8.4 Egypt
- 8.5 South Africa
- 8.6 Israel
- 8.7 Turkey
- 8.8 GCC Countries

#### 9 MARKET DRIVERS, CHALLENGES AND TRENDS

- 9.1 Market Drivers & Growth Opportunities
- 9.2 Market Challenges & Risks
- 9.3 Industry Trends

#### 10 MANUFACTURING COST STRUCTURE ANALYSIS

- 10.1 Raw Material and Suppliers
- 10.2 Manufacturing Cost Structure Analysis of Drone Countermeasures Gun
- 10.3 Manufacturing Process Analysis of Drone Countermeasures Gun
- 10.4 Industry Chain Structure of Drone Countermeasures Gun

#### 11 MARKETING, DISTRIBUTORS AND CUSTOMER

- 11.1 Sales Channel
  - 11.1.1 Direct Channels
  - 11.1.2 Indirect Channels



- 11.2 Drone Countermeasures Gun Distributors
- 11.3 Drone Countermeasures Gun Customer

## 12 WORLD FORECAST REVIEW FOR DRONE COUNTERMEASURES GUN BY GEOGRAPHIC REGION

- 12.1 Global Drone Countermeasures Gun Market Size Forecast by Region
- 12.1.1 Global Drone Countermeasures Gun Forecast by Region (2024-2029)
- 12.1.2 Global Drone Countermeasures Gun Annual Revenue Forecast by Region (2024-2029)
- 12.2 Americas Forecast by Country
- 12.3 APAC Forecast by Region
- 12.4 Europe Forecast by Country
- 12.5 Middle East & Africa Forecast by Country
- 12.6 Global Drone Countermeasures Gun Forecast by Type
- 12.7 Global Drone Countermeasures Gun Forecast by Application

#### 13 KEY PLAYERS ANALYSIS

- 13.1 Boeing
  - 13.1.1 Boeing Company Information
  - 13.1.2 Boeing Drone Countermeasures Gun Product Portfolios and Specifications
- 13.1.3 Boeing Drone Countermeasures Gun Sales, Revenue, Price and Gross Margin (2018-2023)
  - 13.1.4 Boeing Main Business Overview
  - 13.1.5 Boeing Latest Developments
- 13.2 Enterprise Control Systems Ltd (SPX Technologies)
  - 13.2.1 Enterprise Control Systems Ltd (SPX Technologies) Company Information
- 13.2.2 Enterprise Control Systems Ltd (SPX Technologies) Drone Countermeasures Gun Product Portfolios and Specifications
- 13.2.3 Enterprise Control Systems Ltd (SPX Technologies) Drone Countermeasures Gun Sales, Revenue, Price and Gross Margin (2018-2023)
  - 13.2.4 Enterprise Control Systems Ltd (SPX Technologies) Main Business Overview
  - 13.2.5 Enterprise Control Systems Ltd (SPX Technologies) Latest Developments
- 13.3 Northrop Grumman
  - 13.3.1 Northrop Grumman Company Information
- 13.3.2 Northrop Grumman Drone Countermeasures Gun Product Portfolios and Specifications
  - 13.3.3 Northrop Grumman Drone Countermeasures Gun Sales, Revenue, Price and



#### Gross Margin (2018-2023)

- 13.3.4 Northrop Grumman Main Business Overview
- 13.3.5 Northrop Grumman Latest Developments
- 13.4 Raytheon
  - 13.4.1 Raytheon Company Information
- 13.4.2 Raytheon Drone Countermeasures Gun Product Portfolios and Specifications
- 13.4.3 Raytheon Drone Countermeasures Gun Sales, Revenue, Price and Gross Margin (2018-2023)
  - 13.4.4 Raytheon Main Business Overview
  - 13.4.5 Raytheon Latest Developments
- 13.5 QinetiQ
  - 13.5.1 QinetiQ Company Information
- 13.5.2 QinetiQ Drone Countermeasures Gun Product Portfolios and Specifications
- 13.5.3 QinetiQ Drone Countermeasures Gun Sales, Revenue, Price and Gross Margin (2018-2023)
  - 13.5.4 QinetiQ Main Business Overview
  - 13.5.5 QinetiQ Latest Developments
- 13.6 Aaronia AG
  - 13.6.1 Aaronia AG Company Information
  - 13.6.2 Aaronia AG Drone Countermeasures Gun Product Portfolios and Specifications
- 13.6.3 Aaronia AG Drone Countermeasures Gun Sales, Revenue, Price and Gross Margin (2018-2023)
  - 13.6.4 Aaronia AG Main Business Overview
  - 13.6.5 Aaronia AG Latest Developments
- 13.7 Airbus Defence and Space
  - 13.7.1 Airbus Defence and Space Company Information
- 13.7.2 Airbus Defence and Space Drone Countermeasures Gun Product Portfolios and Specifications
- 13.7.3 Airbus Defence and Space Drone Countermeasures Gun Sales, Revenue, Price and Gross Margin (2018-2023)
  - 13.7.4 Airbus Defence and Space Main Business Overview
  - 13.7.5 Airbus Defence and Space Latest Developments
- 13.8 SRC, Inc.
  - 13.8.1 SRC, Inc Company Information
  - 13.8.2 SRC, Inc Drone Countermeasures Gun Product Portfolios and Specifications
- 13.8.3 SRC, Inc Drone Countermeasures Gun Sales, Revenue, Price and Gross
- Margin (2018-2023)
  - 13.8.4 SRC, Inc Main Business Overview
  - 13.8.5 SRC, Inc Latest Developments



- 13.9 DroneShield
  - 13.9.1 DroneShield Company Information
- 13.9.2 DroneShield Drone Countermeasures Gun Product Portfolios and

#### **Specifications**

- 13.9.3 DroneShield Drone Countermeasures Gun Sales, Revenue, Price and Gross Margin (2018-2023)
  - 13.9.4 DroneShield Main Business Overview
  - 13.9.5 DroneShield Latest Developments
- 13.10 Israel Aerospace Industries
  - 13.10.1 Israel Aerospace Industries Company Information
- 13.10.2 Israel Aerospace Industries Drone Countermeasures Gun Product Portfolios and Specifications
- 13.10.3 Israel Aerospace Industries Drone Countermeasures Gun Sales, Revenue, Price and Gross Margin (2018-2023)
  - 13.10.4 Israel Aerospace Industries Main Business Overview
  - 13.10.5 Israel Aerospace Industries Latest Developments
- 13.11 Liteye Systems
  - 13.11.1 Liteye Systems Company Information
- 13.11.2 Liteye Systems Drone Countermeasures Gun Product Portfolios and Specifications
- 13.11.3 Liteye Systems Drone Countermeasures Gun Sales, Revenue, Price and Gross Margin (2018-2023)
  - 13.11.4 Liteye Systems Main Business Overview
  - 13.11.5 Liteye Systems Latest Developments
- 13.12 Lockheed Martin
  - 13.12.1 Lockheed Martin Company Information
- 13.12.2 Lockheed Martin Drone Countermeasures Gun Product Portfolios and Specifications
- 13.12.3 Lockheed Martin Drone Countermeasures Gun Sales, Revenue, Price and Gross Margin (2018-2023)
  - 13.12.4 Lockheed Martin Main Business Overview
  - 13.12.5 Lockheed Martin Latest Developments
- 13.13 Security and Counterintelligence Group
  - 13.13.1 Security and Counterintelligence Group Company Information
- 13.13.2 Security and Counterintelligence Group Drone Countermeasures Gun Product Portfolios and Specifications
- 13.13.3 Security and Counterintelligence Group Drone Countermeasures Gun Sales, Revenue, Price and Gross Margin (2018-2023)
  - 13.13.4 Security and Counterintelligence Group Main Business Overview



- 13.13.5 Security and Counterintelligence Group Latest Developments
- 13.14 Sensofusion
- 13.14.1 Sensofusion Company Information
- 13.14.2 Sensofusion Drone Countermeasures Gun Product Portfolios and Specifications
- 13.14.3 Sensofusion Drone Countermeasures Gun Sales, Revenue, Price and Gross Margin (2018-2023)
  - 13.14.4 Sensofusion Main Business Overview
  - 13.14.5 Sensofusion Latest Developments
- 13.15 Thales
  - 13.15.1 Thales Company Information
- 13.15.2 Thales Drone Countermeasures Gun Product Portfolios and Specifications
- 13.15.3 Thales Drone Countermeasures Gun Sales, Revenue, Price and Gross Margin (2018-2023)
  - 13.15.4 Thales Main Business Overview
  - 13.15.5 Thales Latest Developments
- 13.16 Theiss Uav Solutions
  - 13.16.1 Theiss Uav Solutions Company Information
- 13.16.2 Theiss Uav Solutions Drone Countermeasures Gun Product Portfolios and Specifications
- 13.16.3 Theiss Uav Solutions Drone Countermeasures Gun Sales, Revenue, Price and Gross Margin (2018-2023)
  - 13.16.4 Theiss Uav Solutions Main Business Overview
  - 13.16.5 Theiss Uav Solutions Latest Developments
- 13.17 Dedrone
  - 13.17.1 Dedrone Company Information
  - 13.17.2 Dedrone Drone Countermeasures Gun Product Portfolios and Specifications
- 13.17.3 Dedrone Drone Countermeasures Gun Sales, Revenue, Price and Gross Margin (2018-2023)
  - 13.17.4 Dedrone Main Business Overview
  - 13.17.5 Dedrone Latest Developments
- 13.18 Battelle
  - 13.18.1 Battelle Company Information
  - 13.18.2 Battelle Drone Countermeasures Gun Product Portfolios and Specifications
- 13.18.3 Battelle Drone Countermeasures Gun Sales, Revenue, Price and Gross
- Margin (2018-2023)
  - 13.18.4 Battelle Main Business Overview
  - 13.18.5 Battelle Latest Developments
- 13.19 Chess Dynamics



- 13.19.1 Chess Dynamics Company Information
- 13.19.2 Chess Dynamics Drone Countermeasures Gun Product Portfolios and Specifications
- 13.19.3 Chess Dynamics Drone Countermeasures Gun Sales, Revenue, Price and Gross Margin (2018-2023)
  - 13.19.4 Chess Dynamics Main Business Overview
  - 13.19.5 Chess Dynamics Latest Developments
- 13.20 Concern Avtomatika
  - 13.20.1 Concern Avtomatika Company Information
- 13.20.2 Concern Avtomatika Drone Countermeasures Gun Product Portfolios and Specifications
- 13.20.3 Concern Avtomatika Drone Countermeasures Gun Sales, Revenue, Price and Gross Margin (2018-2023)
  - 13.20.4 Concern Avtomatika Main Business Overview
  - 13.20.5 Concern Avtomatika Latest Developments
- 13.21 Hinaray
  - 13.21.1 Hinaray Company Information
  - 13.21.2 Hinaray Drone Countermeasures Gun Product Portfolios and Specifications
- 13.21.3 Hinaray Drone Countermeasures Gun Sales, Revenue, Price and Gross Margin (2018-2023)
  - 13.21.4 Hinaray Main Business Overview
  - 13.21.5 Hinaray Latest Developments
- 13.22 Interproinvest
  - 13.22.1 Interproinvest Company Information
- 13.22.2 Interproinvest Drone Countermeasures Gun Product Portfolios and Specifications
- 13.22.3 Interproinvest Drone Countermeasures Gun Sales, Revenue, Price and Gross Margin (2018-2023)
  - 13.22.4 Interproinvest Main Business Overview
  - 13.22.5 Interproinvest Latest Developments
- 13.23 Tech-Bel
  - 13.23.1 Tech-Bel Company Information
  - 13.23.2 Tech-Bel Drone Countermeasures Gun Product Portfolios and Specifications
- 13.23.3 Tech-Bel Drone Countermeasures Gun Sales, Revenue, Price and Gross
- Margin (2018-2023)
  - 13.23.4 Tech-Bel Main Business Overview
  - 13.23.5 Tech-Bel Latest Developments
- 13.24 CETC
- 13.24.1 CETC Company Information



- 13.24.2 CETC Drone Countermeasures Gun Product Portfolios and Specifications
- 13.24.3 CETC Drone Countermeasures Gun Sales, Revenue, Price and Gross Margin (2018-2023)
  - 13.24.4 CETC Main Business Overview
  - 13.24.5 CETC Latest Developments
- 13.25 M2K
  - 13.25.1 M2K Company Information
  - 13.25.2 M2K Drone Countermeasures Gun Product Portfolios and Specifications
- 13.25.3 M2K Drone Countermeasures Gun Sales, Revenue, Price and Gross Margin (2018-2023)
  - 13.25.4 M2K Main Business Overview
  - 13.25.5 M2K Latest Developments
- 13.26 Meteksan Defence
  - 13.26.1 Meteksan Defence Company Information
- 13.26.2 Meteksan Defence Drone Countermeasures Gun Product Portfolios and Specifications
- 13.26.3 Meteksan Defence Drone Countermeasures Gun Sales, Revenue, Price and Gross Margin (2018-2023)
  - 13.26.4 Meteksan Defence Main Business Overview
  - 13.26.5 Meteksan Defence Latest Developments
- 13.27 Fortem Technologies
  - 13.27.1 Fortem Technologies Company Information
- 13.27.2 Fortem Technologies Drone Countermeasures Gun Product Portfolios and Specifications
- 13.27.3 Fortem Technologies Drone Countermeasures Gun Sales, Revenue, Price and Gross Margin (2018-2023)
  - 13.27.4 Fortem Technologies Main Business Overview
  - 13.27.5 Fortem Technologies Latest Developments
- 13.28 FIXAR
  - 13.28.1 FIXAR Company Information
  - 13.28.2 FIXAR Drone Countermeasures Gun Product Portfolios and Specifications
- 13.28.3 FIXAR Drone Countermeasures Gun Sales, Revenue, Price and Gross Margin (2018-2023)
  - 13.28.4 FIXAR Main Business Overview
  - 13.28.5 FIXAR Latest Developments
- 13.29 NQDefense
  - 13.29.1 NQDefense Company Information
- 13.29.2 NQDefense Drone Countermeasures Gun Product Portfolios and



- 13.29.3 NQDefense Drone Countermeasures Gun Sales, Revenue, Price and Gross Margin (2018-2023)
  - 13.29.4 NQDefense Main Business Overview
  - 13.29.5 NQDefense Latest Developments
- 13.30 OpenWorks Engineering
  - 13.30.1 OpenWorks Engineering Company Information
- 13.30.2 OpenWorks Engineering Drone Countermeasures Gun Product Portfolios and Specifications
- 13.30.3 OpenWorks Engineering Drone Countermeasures Gun Sales, Revenue, Price and Gross Margin (2018-2023)
  - 13.30.4 OpenWorks Engineering Main Business Overview
  - 13.30.5 OpenWorks Engineering Latest Developments

#### 14 RESEARCH FINDINGS AND CONCLUSION



#### **List Of Tables**

#### LIST OF TABLES

- Table 1. Drone Countermeasures Gun Annual Sales CAGR by Geographic Region (2018, 2022 & 2029) & (\$ millions)
- Table 2. Drone Countermeasures Gun Annual Sales CAGR by Country/Region (2018, 2022 & 2029) & (\$ millions)
- Table 3. Major Players of Laser Systems
- Table 4. Major Players of Kinetic Systems
- Table 5. Major Players of Electronic Systems
- Table 6. Global Drone Countermeasures Gun Sales by Type (2018-2023) & (K Units)
- Table 7. Global Drone Countermeasures Gun Sales Market Share by Type (2018-2023)
- Table 8. Global Drone Countermeasures Gun Revenue by Type (2018-2023) & (\$million)
- Table 9. Global Drone Countermeasures Gun Revenue Market Share by Type (2018-2023)
- Table 10. Global Drone Countermeasures Gun Sale Price by Type (2018-2023) & (US\$/Unit)
- Table 11. Global Drone Countermeasures Gun Sales by Application (2018-2023) & (K Units)
- Table 12. Global Drone Countermeasures Gun Sales Market Share by Application (2018-2023)
- Table 13. Global Drone Countermeasures Gun Revenue by Application (2018-2023)
- Table 14. Global Drone Countermeasures Gun Revenue Market Share by Application (2018-2023)
- Table 15. Global Drone Countermeasures Gun Sale Price by Application (2018-2023) & (US\$/Unit)
- Table 16. Global Drone Countermeasures Gun Sales by Company (2018-2023) & (K Units)
- Table 17. Global Drone Countermeasures Gun Sales Market Share by Company (2018-2023)
- Table 18. Global Drone Countermeasures Gun Revenue by Company (2018-2023) (\$ Millions)
- Table 19. Global Drone Countermeasures Gun Revenue Market Share by Company (2018-2023)
- Table 20. Global Drone Countermeasures Gun Sale Price by Company (2018-2023) & (US\$/Unit)
- Table 21. Key Manufacturers Drone Countermeasures Gun Producing Area Distribution



- and Sales Area
- Table 22. Players Drone Countermeasures Gun Products Offered
- Table 23. Drone Countermeasures Gun Concentration Ratio (CR3, CR5 and CR10) & (2018-2023)
- Table 24. New Products and Potential Entrants
- Table 25. Mergers & Acquisitions, Expansion
- Table 26. Global Drone Countermeasures Gun Sales by Geographic Region (2018-2023) & (K Units)
- Table 27. Global Drone Countermeasures Gun Sales Market Share Geographic Region (2018-2023)
- Table 28. Global Drone Countermeasures Gun Revenue by Geographic Region (2018-2023) & (\$ millions)
- Table 29. Global Drone Countermeasures Gun Revenue Market Share by Geographic Region (2018-2023)
- Table 30. Global Drone Countermeasures Gun Sales by Country/Region (2018-2023) & (K Units)
- Table 31. Global Drone Countermeasures Gun Sales Market Share by Country/Region (2018-2023)
- Table 32. Global Drone Countermeasures Gun Revenue by Country/Region (2018-2023) & (\$ millions)
- Table 33. Global Drone Countermeasures Gun Revenue Market Share by Country/Region (2018-2023)
- Table 34. Americas Drone Countermeasures Gun Sales by Country (2018-2023) & (K Units)
- Table 35. Americas Drone Countermeasures Gun Sales Market Share by Country (2018-2023)
- Table 36. Americas Drone Countermeasures Gun Revenue by Country (2018-2023) & (\$ Millions)
- Table 37. Americas Drone Countermeasures Gun Revenue Market Share by Country (2018-2023)
- Table 38. Americas Drone Countermeasures Gun Sales by Type (2018-2023) & (K Units)
- Table 39. Americas Drone Countermeasures Gun Sales by Application (2018-2023) & (K Units)
- Table 40. APAC Drone Countermeasures Gun Sales by Region (2018-2023) & (K Units)
- Table 41. APAC Drone Countermeasures Gun Sales Market Share by Region (2018-2023)
- Table 42. APAC Drone Countermeasures Gun Revenue by Region (2018-2023) & (\$ Millions)



- Table 43. APAC Drone Countermeasures Gun Revenue Market Share by Region (2018-2023)
- Table 44. APAC Drone Countermeasures Gun Sales by Type (2018-2023) & (K Units)
- Table 45. APAC Drone Countermeasures Gun Sales by Application (2018-2023) & (K Units)
- Table 46. Europe Drone Countermeasures Gun Sales by Country (2018-2023) & (K Units)
- Table 47. Europe Drone Countermeasures Gun Sales Market Share by Country (2018-2023)
- Table 48. Europe Drone Countermeasures Gun Revenue by Country (2018-2023) & (\$ Millions)
- Table 49. Europe Drone Countermeasures Gun Revenue Market Share by Country (2018-2023)
- Table 50. Europe Drone Countermeasures Gun Sales by Type (2018-2023) & (K Units)
- Table 51. Europe Drone Countermeasures Gun Sales by Application (2018-2023) & (K Units)
- Table 52. Middle East & Africa Drone Countermeasures Gun Sales by Country (2018-2023) & (K Units)
- Table 53. Middle East & Africa Drone Countermeasures Gun Sales Market Share by Country (2018-2023)
- Table 54. Middle East & Africa Drone Countermeasures Gun Revenue by Country (2018-2023) & (\$ Millions)
- Table 55. Middle East & Africa Drone Countermeasures Gun Revenue Market Share by Country (2018-2023)
- Table 56. Middle East & Africa Drone Countermeasures Gun Sales by Type (2018-2023) & (K Units)
- Table 57. Middle East & Africa Drone Countermeasures Gun Sales by Application (2018-2023) & (K Units)
- Table 58. Key Market Drivers & Growth Opportunities of Drone Countermeasures Gun
- Table 59. Key Market Challenges & Risks of Drone Countermeasures Gun
- Table 60. Key Industry Trends of Drone Countermeasures Gun
- Table 61. Drone Countermeasures Gun Raw Material
- Table 62. Key Suppliers of Raw Materials
- Table 63. Drone Countermeasures Gun Distributors List
- Table 64. Drone Countermeasures Gun Customer List
- Table 65. Global Drone Countermeasures Gun Sales Forecast by Region (2024-2029) & (K Units)
- Table 66. Global Drone Countermeasures Gun Revenue Forecast by Region (2024-2029) & (\$ millions)



Table 67. Americas Drone Countermeasures Gun Sales Forecast by Country (2024-2029) & (K Units)

Table 68. Americas Drone Countermeasures Gun Revenue Forecast by Country (2024-2029) & (\$ millions)

Table 69. APAC Drone Countermeasures Gun Sales Forecast by Region (2024-2029) & (K Units)

Table 70. APAC Drone Countermeasures Gun Revenue Forecast by Region (2024-2029) & (\$ millions)

Table 71. Europe Drone Countermeasures Gun Sales Forecast by Country (2024-2029) & (K Units)

Table 72. Europe Drone Countermeasures Gun Revenue Forecast by Country (2024-2029) & (\$ millions)

Table 73. Middle East & Africa Drone Countermeasures Gun Sales Forecast by Country (2024-2029) & (K Units)

Table 74. Middle East & Africa Drone Countermeasures Gun Revenue Forecast by Country (2024-2029) & (\$ millions)

Table 75. Global Drone Countermeasures Gun Sales Forecast by Type (2024-2029) & (K Units)

Table 76. Global Drone Countermeasures Gun Revenue Forecast by Type (2024-2029) & (\$ Millions)

Table 77. Global Drone Countermeasures Gun Sales Forecast by Application (2024-2029) & (K Units)

Table 78. Global Drone Countermeasures Gun Revenue Forecast by Application (2024-2029) & (\$ Millions)

Table 79. Boeing Basic Information, Drone Countermeasures Gun Manufacturing Base, Sales Area and Its Competitors

Table 80. Boeing Drone Countermeasures Gun Product Portfolios and Specifications

Table 81. Boeing Drone Countermeasures Gun Sales (K Units), Revenue (\$ Million),

Price (US\$/Unit) and Gross Margin (2018-2023)

Table 82. Boeing Main Business

Table 83. Boeing Latest Developments

Table 84. Enterprise Control Systems Ltd (SPX Technologies) Basic Information, Drone Countermeasures Gun Manufacturing Base, Sales Area and Its Competitors

Table 85. Enterprise Control Systems Ltd (SPX Technologies) Drone Countermeasures Gun Product Portfolios and Specifications

Table 86. Enterprise Control Systems Ltd (SPX Technologies) Drone Countermeasures Gun Sales (K Units), Revenue (\$ Million), Price (US\$/Unit) and Gross Margin (2018-2023)

Table 87. Enterprise Control Systems Ltd (SPX Technologies) Main Business



Table 88. Enterprise Control Systems Ltd (SPX Technologies) Latest Developments

Table 89. Northrop Grumman Basic Information, Drone Countermeasures Gun

Manufacturing Base, Sales Area and Its Competitors

Table 90. Northrop Grumman Drone Countermeasures Gun Product Portfolios and Specifications

Table 91. Northrop Grumman Drone Countermeasures Gun Sales (K Units), Revenue (\$ Million), Price (US\$/Unit) and Gross Margin (2018-2023)

Table 92. Northrop Grumman Main Business

Table 93. Northrop Grumman Latest Developments

Table 94. Raytheon Basic Information, Drone Countermeasures Gun Manufacturing

Base, Sales Area and Its Competitors

Table 95. Raytheon Drone Countermeasures Gun Product Portfolios and Specifications

Table 96. Raytheon Drone Countermeasures Gun Sales (K Units), Revenue (\$ Million),

Price (US\$/Unit) and Gross Margin (2018-2023)

Table 97. Raytheon Main Business

Table 98. Raytheon Latest Developments

Table 99. QinetiQ Basic Information, Drone Countermeasures Gun Manufacturing Base,

Sales Area and Its Competitors

Table 100. QinetiQ Drone Countermeasures Gun Product Portfolios and Specifications

Table 101. QinetiQ Drone Countermeasures Gun Sales (K Units), Revenue (\$ Million),

Price (US\$/Unit) and Gross Margin (2018-2023)

Table 102. QinetiQ Main Business

Table 103. QinetiQ Latest Developments

Table 104. Aaronia AG Basic Information, Drone Countermeasures Gun Manufacturing

Base, Sales Area and Its Competitors

Table 105. Aaronia AG Drone Countermeasures Gun Product Portfolios and

**Specifications** 

Table 106. Aaronia AG Drone Countermeasures Gun Sales (K Units), Revenue (\$

Million), Price (US\$/Unit) and Gross Margin (2018-2023)

Table 107. Aaronia AG Main Business

Table 108. Aaronia AG Latest Developments

Table 109. Airbus Defence and Space Basic Information, Drone Countermeasures Gun

Manufacturing Base, Sales Area and Its Competitors

Table 110. Airbus Defence and Space Drone Countermeasures Gun Product Portfolios and Specifications

Table 111. Airbus Defence and Space Drone Countermeasures Gun Sales (K Units),

Revenue (\$ Million), Price (US\$/Unit) and Gross Margin (2018-2023)

Table 112. Airbus Defence and Space Main Business

Table 113. Airbus Defence and Space Latest Developments



Table 114. SRC, Inc Basic Information, Drone Countermeasures Gun Manufacturing Base, Sales Area and Its Competitors

Table 115. SRC, Inc Drone Countermeasures Gun Product Portfolios and Specifications

Table 116. SRC, Inc Drone Countermeasures Gun Sales (K Units), Revenue (\$ Million),

Price (US\$/Unit) and Gross Margin (2018-2023)

Table 117. SRC, Inc Main Business

Table 118. SRC, Inc Latest Developments

Table 119. DroneShield Basic Information, Drone Countermeasures Gun Manufacturing

Base, Sales Area and Its Competitors

Table 120. DroneShield Drone Countermeasures Gun Product Portfolios and Specifications

Table 121. DroneShield Drone Countermeasures Gun Sales (K Units), Revenue (\$

Million), Price (US\$/Unit) and Gross Margin (2018-2023)

Table 122. DroneShield Main Business

Table 123. DroneShield Latest Developments

Table 124. Israel Aerospace Industries Basic Information, Drone Countermeasures Gun Manufacturing Base, Sales Area and Its Competitors

Table 125. Israel Aerospace Industries Drone Countermeasures Gun Product Portfolios and Specifications

Table 126. Israel Aerospace Industries Drone Countermeasures Gun Sales (K Units),

Revenue (\$ Million), Price (US\$/Unit) and Gross Margin (2018-2023)

Table 127. Israel Aerospace Industries Main Business

Table 128. Israel Aerospace Industries Latest Developments

Table 129. Liteye Systems Basic Information, Drone Countermeasures Gun

Manufacturing Base, Sales Area and Its Competitors

Table 130. Liteye Systems Drone Countermeasures Gun Product Portfolios and Specifications

Table 131. Liteye Systems Drone Countermeasures Gun Sales (K Units), Revenue (\$

Million), Price (US\$/Unit) and Gross Margin (2018-2023)

Table 132. Liteye Systems Main Business

Table 133. Liteye Systems Latest Developments

Table 134. Lockheed Martin Basic Information, Drone Countermeasures Gun

Manufacturing Base, Sales Area and Its Competitors

Table 135. Lockheed Martin Drone Countermeasures Gun Product Portfolios and Specifications

Table 136. Lockheed Martin Drone Countermeasures Gun Sales (K Units), Revenue (\$

Million), Price (US\$/Unit) and Gross Margin (2018-2023)

Table 137. Lockheed Martin Main Business

Table 138. Lockheed Martin Latest Developments



Table 139. Security and Counterintelligence Group Basic Information, Drone

Countermeasures Gun Manufacturing Base, Sales Area and Its Competitors

Table 140. Security and Counterintelligence Group Drone Countermeasures Gun

Product Portfolios and Specifications

Table 141. Security and Counterintelligence Group Drone Countermeasures Gun Sales

(K Units), Revenue (\$ Million), Price (US\$/Unit) and Gross Margin (2018-2023)

Table 142. Security and Counterintelligence Group Main Business

Table 143. Security and Counterintelligence Group Latest Developments

Table 144. Sensofusion Basic Information, Drone Countermeasures Gun Manufacturing

Base, Sales Area and Its Competitors

Table 145. Sensofusion Drone Countermeasures Gun Product Portfolios and

Specifications

Table 146. Sensofusion Drone Countermeasures Gun Sales (K Units), Revenue (\$

Million), Price (US\$/Unit) and Gross Margin (2018-2023)

Table 147. Sensofusion Main Business

Table 148. Sensofusion Latest Developments

Table 149. Thales Basic Information, Drone Countermeasures Gun Manufacturing

Base, Sales Area and Its Competitors

Table 150. Thales Drone Countermeasures Gun Product Portfolios and Specifications

Table 151. Thales Drone Countermeasures Gun Sales (K Units), Revenue (\$ Million),

Price (US\$/Unit) and Gross Margin (2018-2023)

Table 152. Thales Main Business

Table 153. Thales Latest Developments

Table 154. Theiss Uav Solutions Basic Information, Drone Countermeasures Gun

Manufacturing Base, Sales Area and Its Competitors

Table 155. Theiss Uav Solutions Drone Countermeasures Gun Product Portfolios and

**Specifications** 

Table 156. Theiss Uav Solutions Drone Countermeasures Gun Sales (K Units),

Revenue (\$ Million), Price (US\$/Unit) and Gross Margin (2018-2023)

Table 157. Theiss Uav Solutions Main Business

Table 158. Theiss Uav Solutions Latest Developments

Table 159. Dedrone Basic Information, Drone Countermeasures Gun Manufacturing

Base, Sales Area and Its Competitors

Table 160. Dedrone Drone Countermeasures Gun Product Portfolios and Specifications

Table 161. Dedrone Drone Countermeasures Gun Sales (K Units), Revenue (\$ Million),

Price (US\$/Unit) and Gross Margin (2018-2023)

Table 162. Dedrone Main Business

Table 163. Dedrone Latest Developments

Table 164. Battelle Basic Information, Drone Countermeasures Gun Manufacturing



Base, Sales Area and Its Competitors

Table 165. Battelle Drone Countermeasures Gun Product Portfolios and Specifications

Table 166. Battelle Drone Countermeasures Gun Sales (K Units), Revenue (\$ Million),

Price (US\$/Unit) and Gross Margin (2018-2023)

Table 167. Battelle Main Business

Table 168. Battelle Latest Developments

Table 169. Chess Dynamics Basic Information, Drone Countermeasures Gun

Manufacturing Base, Sales Area and Its Competitors

Table 170. Chess Dynamics Drone Countermeasures Gun Product Portfolios and Specifications

Table 171. Chess Dynamics Drone Countermeasures Gun Sales (K Units), Revenue (\$

Million), Price (US\$/Unit) and Gross Margin (2018-2023)

Table 172. Chess Dynamics Main Business

Table 173. Chess Dynamics Latest Developments

Table 174. Concern Avtomatika Basic Information, Drone Countermeasures Gun

Manufacturing Base, Sales Area and Its Competitors

Table 175. Concern Avtomatika Drone Countermeasures Gun Product Portfolios and Specifications

Table 176. Concern Avtomatika Drone Countermeasures Gun Sales (K Units), Revenue

(\$ Million), Price (US\$/Unit) and Gross Margin (2018-2023)

Table 177. Concern Avtomatika Main Business

Table 178. Concern Avtomatika Latest Developments

Table 179. Hinaray Basic Information, Drone Countermeasures Gun Manufacturing

Base, Sales Area and Its Competitors

Table 180. Hinaray Drone Countermeasures Gun Product Portfolios and Specifications

Table 181. Hinaray Drone Countermeasures Gun Sales (K Units), Revenue (\$ Million),

Price (US\$/Unit) and Gross Margin (2018-2023)

Table 182. Hinaray Main Business

Table 183. Hinaray Latest Developments

Table 184. Interproinvest Basic Information, Drone Countermeasures Gun

Manufacturing Base, Sales Area and Its Competitors

Table 185. Interproinvest Drone Countermeasures Gun Product Portfolios and

Specifications

Table 186. Interproinvest Drone Countermeasures Gun Sales (K Units), Revenue (\$

Million), Price (US\$/Unit) and Gross Margin (2018-2023)

Table 187. Interproinvest Main Business

Table 188. Interproinvest Latest Developments

Table 189. Tech-Bel Basic Information, Drone Countermeasures Gun Manufacturing

Base, Sales Area and Its Competitors



Table 190. Tech-Bel Drone Countermeasures Gun Product Portfolios and Specifications

Table 191. Tech-Bel Drone Countermeasures Gun Sales (K Units), Revenue (\$ Million),

Price (US\$/Unit) and Gross Margin (2018-2023)

Table 192. Tech-Bel Main Business

Table 193. Tech-Bel Latest Developments

Table 194. CETC Basic Information, Drone Countermeasures Gun Manufacturing Base,

Sales Area and Its Competitors

Table 195. CETC Drone Countermeasures Gun Product Portfolios and Specifications

Table 196. CETC Drone Countermeasures Gun Sales (K Units), Revenue (\$ Million),

Price (US\$/Unit) and Gross Margin (2018-2023)

Table 197. CETC Main Business

Table 198. CETC Latest Developments

Table 199. M2K Basic Information, Drone Countermeasures Gun Manufacturing Base,

Sales Area and Its Competitors

Table 200. M2K Drone Countermeasures Gun Product Portfolios and Specifications

Table 201. M2K Drone Countermeasures Gun Sales (K Units), Revenue (\$ Million),

Price (US\$/Unit) and Gross Margin (2018-2023)

Table 202. M2K Main Business

Table 203. M2K Latest Developments

Table 204. Meteksan Defence Basic Information, Drone Countermeasures Gun

Manufacturing Base, Sales Area and Its Competitors

Table 205. Meteksan Defence Drone Countermeasures Gun Product Portfolios and Specifications

Table 206. Meteksan Defence Drone Countermeasures Gun Sales (K Units), Revenue

(\$ Million), Price (US\$/Unit) and Gross Margin (2018-2023)

Table 207. Meteksan Defence Main Business

Table 208. Meteksan Defence Latest Developments

Table 209. Fortem Technologies Basic Information, Drone Countermeasures Gun

Manufacturing Base, Sales Area and Its Competitors

Table 210. Fortem Technologies Drone Countermeasures Gun Product Portfolios and Specifications

Table 211. Fortem Technologies Drone Countermeasures Gun Sales (K Units),

Revenue (\$ Million), Price (US\$/Unit) and Gross Margin (2018-2023)

Table 212. Fortem Technologies Main Business

Table 213. Fortem Technologies Latest Developments

Table 214. FIXAR Basic Information, Drone Countermeasures Gun Manufacturing

Base, Sales Area and Its Competitors

Table 215. FIXAR Drone Countermeasures Gun Product Portfolios and Specifications

Table 216. FIXAR Drone Countermeasures Gun Sales (K Units), Revenue (\$ Million),



Price (US\$/Unit) and Gross Margin (2018-2023)

Table 217. FIXAR Main Business

Table 218. FIXAR Latest Developments

Table 219. NQDefense Basic Information, Drone Countermeasures Gun Manufacturing

Base, Sales Area and Its Competitors

Table 220. NQDefense Drone Countermeasures Gun Product Portfolios and Specifications

Table 221. NQDefense Drone Countermeasures Gun Sales (K Units), Revenue (\$

Million), Price (US\$/Unit) and Gross Margin (2018-2023)

Table 222. NQDefense Main Business

Table 223. NQDefense Latest Developments

Table 224. OpenWorks Engineering Basic Information, Drone Countermeasures Gun

Manufacturing Base, Sales Area and Its Competitors

Table 225. OpenWorks Engineering Drone Countermeasures Gun Product Portfolios and Specifications

Table 226. OpenWorks Engineering Drone Countermeasures Gun Sales (K Units),

Revenue (\$ Million), Price (US\$/Unit) and Gross Margin (2018-2023)

Table 227. OpenWorks Engineering Main Business

Table 228. OpenWorks Engineering Latest Developments



### **List Of Figures**

#### LIST OF FIGURES

- Figure 1. Picture of Drone Countermeasures Gun
- Figure 2. Drone Countermeasures Gun Report Years Considered
- Figure 3. Research Objectives
- Figure 4. Research Methodology
- Figure 5. Research Process and Data Source
- Figure 6. Global Drone Countermeasures Gun Sales Growth Rate 2018-2029 (K Units)
- Figure 7. Global Drone Countermeasures Gun Revenue Growth Rate 2018-2029 (\$ Millions)
- Figure 8. Drone Countermeasures Gun Sales by Region (2018, 2022 & 2029) & (\$ Millions)
- Figure 9. Product Picture of Laser Systems
- Figure 10. Product Picture of Kinetic Systems
- Figure 11. Product Picture of Electronic Systems
- Figure 12. Global Drone Countermeasures Gun Sales Market Share by Type in 2022
- Figure 13. Global Drone Countermeasures Gun Revenue Market Share by Type (2018-2023)
- Figure 14. Drone Countermeasures Gun Consumed in Military & Defence
- Figure 15. Global Drone Countermeasures Gun Market: Military & Defence (2018-2023) & (K Units)
- Figure 16. Drone Countermeasures Gun Consumed in Business
- Figure 17. Global Drone Countermeasures Gun Market: Business (2018-2023) & (K Units)
- Figure 18. Drone Countermeasures Gun Consumed in Government
- Figure 19. Global Drone Countermeasures Gun Market: Government (2018-2023) & (K Units)
- Figure 20. Drone Countermeasures Gun Consumed in Others
- Figure 21. Global Drone Countermeasures Gun Market: Others (2018-2023) & (K Units)
- Figure 22. Global Drone Countermeasures Gun Sales Market Share by Application (2022)
- Figure 23. Global Drone Countermeasures Gun Revenue Market Share by Application in 2022
- Figure 24. Drone Countermeasures Gun Sales Market by Company in 2022 (K Units)
- Figure 25. Global Drone Countermeasures Gun Sales Market Share by Company in 2022
- Figure 26. Drone Countermeasures Gun Revenue Market by Company in 2022 (\$



#### Million)

- Figure 27. Global Drone Countermeasures Gun Revenue Market Share by Company in 2022
- Figure 28. Global Drone Countermeasures Gun Sales Market Share by Geographic Region (2018-2023)
- Figure 29. Global Drone Countermeasures Gun Revenue Market Share by Geographic Region in 2022
- Figure 30. Americas Drone Countermeasures Gun Sales 2018-2023 (K Units)
- Figure 31. Americas Drone Countermeasures Gun Revenue 2018-2023 (\$ Millions)
- Figure 32. APAC Drone Countermeasures Gun Sales 2018-2023 (K Units)
- Figure 33. APAC Drone Countermeasures Gun Revenue 2018-2023 (\$ Millions)
- Figure 34. Europe Drone Countermeasures Gun Sales 2018-2023 (K Units)
- Figure 35. Europe Drone Countermeasures Gun Revenue 2018-2023 (\$ Millions)
- Figure 36. Middle East & Africa Drone Countermeasures Gun Sales 2018-2023 (K Units)
- Figure 37. Middle East & Africa Drone Countermeasures Gun Revenue 2018-2023 (\$ Millions)
- Figure 38. Americas Drone Countermeasures Gun Sales Market Share by Country in 2022
- Figure 39. Americas Drone Countermeasures Gun Revenue Market Share by Country in 2022
- Figure 40. Americas Drone Countermeasures Gun Sales Market Share by Type (2018-2023)
- Figure 41. Americas Drone Countermeasures Gun Sales Market Share by Application (2018-2023)
- Figure 42. United States Drone Countermeasures Gun Revenue Growth 2018-2023 (\$ Millions)
- Figure 43. Canada Drone Countermeasures Gun Revenue Growth 2018-2023 (\$ Millions)
- Figure 44. Mexico Drone Countermeasures Gun Revenue Growth 2018-2023 (\$ Millions)
- Figure 45. Brazil Drone Countermeasures Gun Revenue Growth 2018-2023 (\$ Millions)
- Figure 46. APAC Drone Countermeasures Gun Sales Market Share by Region in 2022
- Figure 47. APAC Drone Countermeasures Gun Revenue Market Share by Regions in 2022
- Figure 48. APAC Drone Countermeasures Gun Sales Market Share by Type (2018-2023)
- Figure 49. APAC Drone Countermeasures Gun Sales Market Share by Application (2018-2023)



- Figure 50. China Drone Countermeasures Gun Revenue Growth 2018-2023 (\$ Millions)
- Figure 51. Japan Drone Countermeasures Gun Revenue Growth 2018-2023 (\$ Millions)
- Figure 52. South Korea Drone Countermeasures Gun Revenue Growth 2018-2023 (\$ Millions)
- Figure 53. Southeast Asia Drone Countermeasures Gun Revenue Growth 2018-2023 (\$ Millions)
- Figure 54. India Drone Countermeasures Gun Revenue Growth 2018-2023 (\$ Millions)
- Figure 55. Australia Drone Countermeasures Gun Revenue Growth 2018-2023 (\$ Millions)
- Figure 56. China Taiwan Drone Countermeasures Gun Revenue Growth 2018-2023 (\$ Millions)
- Figure 57. Europe Drone Countermeasures Gun Sales Market Share by Country in 2022
- Figure 58. Europe Drone Countermeasures Gun Revenue Market Share by Country in 2022
- Figure 59. Europe Drone Countermeasures Gun Sales Market Share by Type (2018-2023)
- Figure 60. Europe Drone Countermeasures Gun Sales Market Share by Application (2018-2023)
- Figure 61. Germany Drone Countermeasures Gun Revenue Growth 2018-2023 (\$ Millions)
- Figure 62. France Drone Countermeasures Gun Revenue Growth 2018-2023 (\$ Millions)
- Figure 63. UK Drone Countermeasures Gun Revenue Growth 2018-2023 (\$ Millions)
- Figure 64. Italy Drone Countermeasures Gun Revenue Growth 2018-2023 (\$ Millions)
- Figure 65. Russia Drone Countermeasures Gun Revenue Growth 2018-2023 (\$ Millions)
- Figure 66. Middle East & Africa Drone Countermeasures Gun Sales Market Share by Country in 2022
- Figure 67. Middle East & Africa Drone Countermeasures Gun Revenue Market Share by Country in 2022
- Figure 68. Middle East & Africa Drone Countermeasures Gun Sales Market Share by Type (2018-2023)
- Figure 69. Middle East & Africa Drone Countermeasures Gun Sales Market Share by Application (2018-2023)
- Figure 70. Egypt Drone Countermeasures Gun Revenue Growth 2018-2023 (\$ Millions)
- Figure 71. South Africa Drone Countermeasures Gun Revenue Growth 2018-2023 (\$ Millions)
- Figure 72. Israel Drone Countermeasures Gun Revenue Growth 2018-2023 (\$ Millions)



Figure 73. Turkey Drone Countermeasures Gun Revenue Growth 2018-2023 (\$ Millions)

Figure 74. GCC Country Drone Countermeasures Gun Revenue Growth 2018-2023 (\$ Millions)

Figure 75. Manufacturing Cost Structure Analysis of Drone Countermeasures Gun in 2022

Figure 76. Manufacturing Process Analysis of Drone Countermeasures Gun

Figure 77. Industry Chain Structure of Drone Countermeasures Gun

Figure 78. Channels of Distribution

Figure 79. Global Drone Countermeasures Gun Sales Market Forecast by Region (2024-2029)

Figure 80. Global Drone Countermeasures Gun Revenue Market Share Forecast by Region (2024-2029)

Figure 81. Global Drone Countermeasures Gun Sales Market Share Forecast by Type (2024-2029)

Figure 82. Global Drone Countermeasures Gun Revenue Market Share Forecast by Type (2024-2029)

Figure 83. Global Drone Countermeasures Gun Sales Market Share Forecast by Application (2024-2029)

Figure 84. Global Drone Countermeasures Gun Revenue Market Share Forecast by Application (2024-2029)



#### I would like to order

Product name: Global Drone Countermeasures Gun Market Growth 2023-2029

Product link: <a href="https://marketpublishers.com/r/G7A1B85C1D2DEN.html">https://marketpublishers.com/r/G7A1B85C1D2DEN.html</a>

Price: US\$ 3,660.00 (Single User License / Electronic Delivery)

If you want to order Corporate License or Hard Copy, please, contact our Customer

Service:

info@marketpublishers.com

### **Payment**

To pay by Credit Card (Visa, MasterCard, American Express, PayPal), please, click button on product page <a href="https://marketpublishers.com/r/G7A1B85C1D2DEN.html">https://marketpublishers.com/r/G7A1B85C1D2DEN.html</a>

To pay by Wire Transfer, please, fill in your contact details in the form below:

First name:	
Last name:	
Email:	
Company:	
Address:	
City:	
Zip code:	
Country:	
Tel:	
Fax:	
Your message:	
	**All fields are required
	Custumer signature

Please, note that by ordering from marketpublishers.com you are agreeing to our Terms & Conditions at <a href="https://marketpublishers.com/docs/terms.html">https://marketpublishers.com/docs/terms.html</a>

To place an order via fax simply print this form, fill in the information below and fax the completed form to +44 20 7900 3970