

Global Distilled Water Market Growth 2024-2030

https://marketpublishers.com/r/G4CD5B365CC9EN.html

Date: February 2024

Pages: 92

Price: US\$ 3,660.00 (Single User License)

ID: G4CD5B365CC9EN

Abstracts

The report requires updating with new data and is sent in 48 hours after order is placed.

According to our LPI (LP Information) latest study, the global Distilled Water market size was valued at US\$ million in 2023. With growing demand in downstream market, the Distilled Water is forecast to a readjusted size of US\$ million by 2030 with a CAGR of % during review period.

The research report highlights the growth potential of the global Distilled Water market. Distilled Water are expected to show stable growth in the future market. However, product differentiation, reducing costs, and supply chain optimization remain crucial for the widespread adoption of Distilled Water. Market players need to invest in research and development, forge strategic partnerships, and align their offerings with evolving consumer preferences to capitalize on the immense opportunities presented by the Distilled Water market.

Distilled water is purified water that has no minerals, salts, or organic materials.

Key Features:

The report on Distilled Water market reflects various aspects and provide valuable insights into the industry.

Market Size and Growth: The research report provide an overview of the current size and growth of the Distilled Water market. It may include historical data, market segmentation by Type (e.g., Pharmaceutical Grade, Industrial Grade), and regional breakdowns.

Market Drivers and Challenges: The report can identify and analyse the factors driving



the growth of the Distilled Water market, such as government regulations, environmental concerns, technological advancements, and changing consumer preferences. It can also highlight the challenges faced by the industry, including infrastructure limitations, range anxiety, and high upfront costs.

Competitive Landscape: The research report provides analysis of the competitive landscape within the Distilled Water market. It includes profiles of key players, their market share, strategies, and product offerings. The report can also highlight emerging players and their potential impact on the market.

Technological Developments: The research report can delve into the latest technological developments in the Distilled Water industry. This include advancements in Distilled Water technology, Distilled Water new entrants, Distilled Water new investment, and other innovations that are shaping the future of Distilled Water.

Downstream Procumbent Preference: The report can shed light on customer procumbent behaviour and adoption trends in the Distilled Water market. It includes factors influencing customer ' purchasing decisions, preferences for Distilled Water product.

Government Policies and Incentives: The research report analyse the impact of government policies and incentives on the Distilled Water market. This may include an assessment of regulatory frameworks, subsidies, tax incentives, and other measures aimed at promoting Distilled Water market. The report also evaluates the effectiveness of these policies in driving market growth.

Environmental Impact and Sustainability: The research report assess the environmental impact and sustainability aspects of the Distilled Water market.

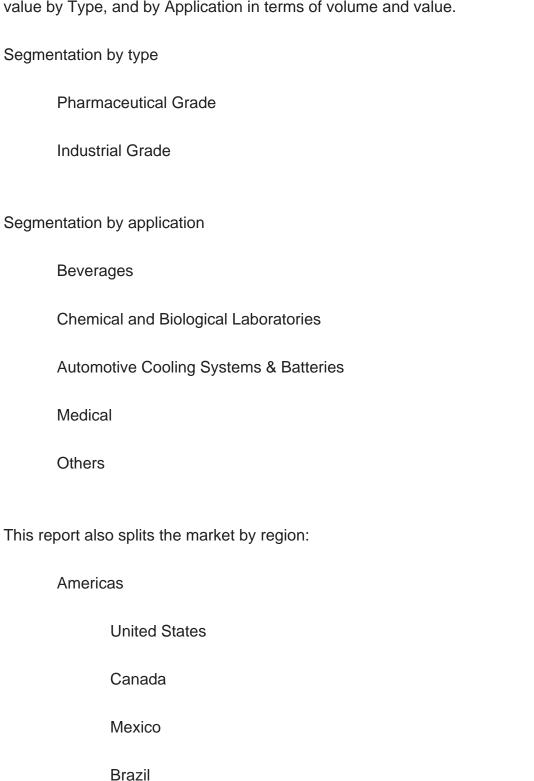
Market Forecasts and Future Outlook: Based on the analysis conducted, the research report provide market forecasts and outlook for the Distilled Water industry. This includes projections of market size, growth rates, regional trends, and predictions on technological advancements and policy developments.

Recommendations and Opportunities: The report conclude with recommendations for industry stakeholders, policymakers, and investors. It highlights potential opportunities for market players to capitalize on emerging trends, overcome challenges, and contribute to the growth and development of the Distilled Water market.



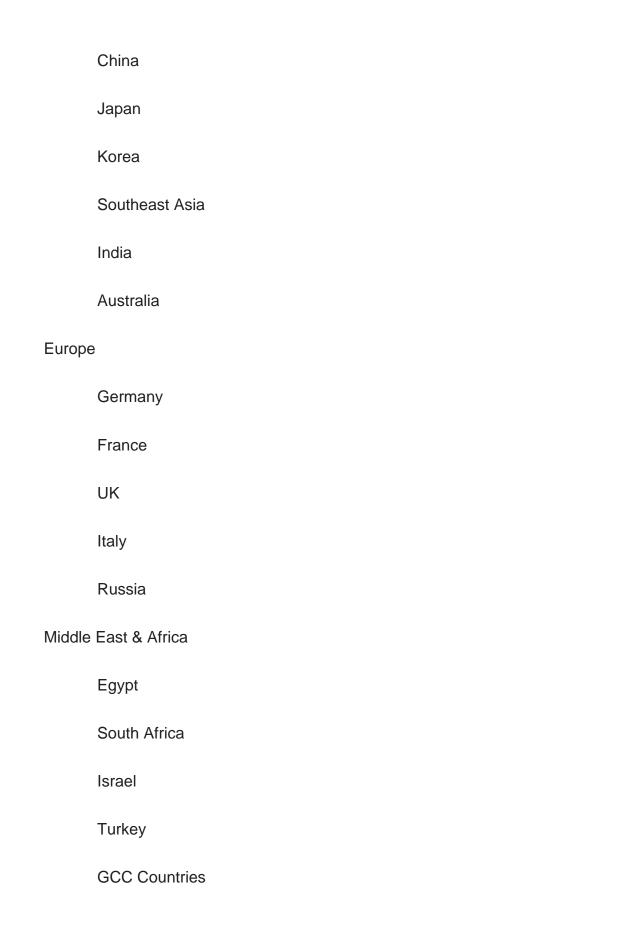
Market Segmentation:

Distilled Water market is split by Type and by Application. For the period 2019-2030, the growth among segments provides accurate calculations and forecasts for consumption value by Type, and by Application in terms of volume and value.



APAC

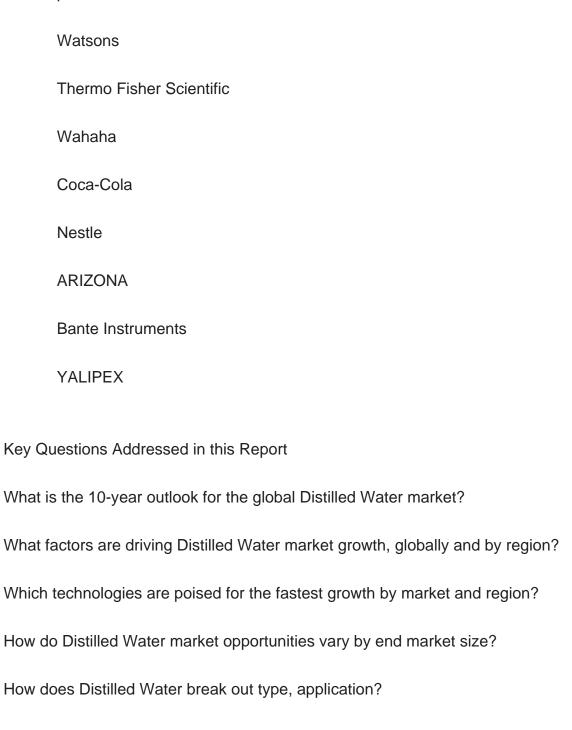




The below companies that are profiled have been selected based on inputs gathered



from primary experts and analyzing the company's coverage, product portfolio, its market penetration.





Contents

1 SCOPE OF THE REPORT

- 1.1 Market Introduction
- 1.2 Years Considered
- 1.3 Research Objectives
- 1.4 Market Research Methodology
- 1.5 Research Process and Data Source
- 1.6 Economic Indicators
- 1.7 Currency Considered
- 1.8 Market Estimation Caveats

2 EXECUTIVE SUMMARY

- 2.1 World Market Overview
 - 2.1.1 Global Distilled Water Annual Sales 2019-2030
- 2.1.2 World Current & Future Analysis for Distilled Water by Geographic Region, 2019, 2023 & 2030
- 2.1.3 World Current & Future Analysis for Distilled Water by Country/Region, 2019, 2023 & 2030
- 2.2 Distilled Water Segment by Type
 - 2.2.1 Pharmaceutical Grade
 - 2.2.2 Industrial Grade
- 2.3 Distilled Water Sales by Type
 - 2.3.1 Global Distilled Water Sales Market Share by Type (2019-2024)
 - 2.3.2 Global Distilled Water Revenue and Market Share by Type (2019-2024)
 - 2.3.3 Global Distilled Water Sale Price by Type (2019-2024)
- 2.4 Distilled Water Segment by Application
 - 2.4.1 Beverages
 - 2.4.2 Chemical and Biological Laboratories
 - 2.4.3 Automotive Cooling Systems & Batteries
 - 2.4.4 Medical
 - 2.4.5 Others
- 2.5 Distilled Water Sales by Application
 - 2.5.1 Global Distilled Water Sale Market Share by Application (2019-2024)
 - 2.5.2 Global Distilled Water Revenue and Market Share by Application (2019-2024)
 - 2.5.3 Global Distilled Water Sale Price by Application (2019-2024)



3 GLOBAL DISTILLED WATER BY COMPANY

- 3.1 Global Distilled Water Breakdown Data by Company
 - 3.1.1 Global Distilled Water Annual Sales by Company (2019-2024)
 - 3.1.2 Global Distilled Water Sales Market Share by Company (2019-2024)
- 3.2 Global Distilled Water Annual Revenue by Company (2019-2024)
 - 3.2.1 Global Distilled Water Revenue by Company (2019-2024)
- 3.2.2 Global Distilled Water Revenue Market Share by Company (2019-2024)
- 3.3 Global Distilled Water Sale Price by Company
- 3.4 Key Manufacturers Distilled Water Producing Area Distribution, Sales Area, Product Type
- 3.4.1 Key Manufacturers Distilled Water Product Location Distribution
- 3.4.2 Players Distilled Water Products Offered
- 3.5 Market Concentration Rate Analysis
 - 3.5.1 Competition Landscape Analysis
 - 3.5.2 Concentration Ratio (CR3, CR5 and CR10) & (2019-2024)
- 3.6 New Products and Potential Entrants
- 3.7 Mergers & Acquisitions, Expansion

4 WORLD HISTORIC REVIEW FOR DISTILLED WATER BY GEOGRAPHIC REGION

- 4.1 World Historic Distilled Water Market Size by Geographic Region (2019-2024)
 - 4.1.1 Global Distilled Water Annual Sales by Geographic Region (2019-2024)
- 4.1.2 Global Distilled Water Annual Revenue by Geographic Region (2019-2024)
- 4.2 World Historic Distilled Water Market Size by Country/Region (2019-2024)
 - 4.2.1 Global Distilled Water Annual Sales by Country/Region (2019-2024)
 - 4.2.2 Global Distilled Water Annual Revenue by Country/Region (2019-2024)
- 4.3 Americas Distilled Water Sales Growth
- 4.4 APAC Distilled Water Sales Growth
- 4.5 Europe Distilled Water Sales Growth
- 4.6 Middle East & Africa Distilled Water Sales Growth

5 AMERICAS

- 5.1 Americas Distilled Water Sales by Country
 - 5.1.1 Americas Distilled Water Sales by Country (2019-2024)
 - 5.1.2 Americas Distilled Water Revenue by Country (2019-2024)
- 5.2 Americas Distilled Water Sales by Type
- 5.3 Americas Distilled Water Sales by Application



- 5.4 United States
- 5.5 Canada
- 5.6 Mexico
- 5.7 Brazil

6 APAC

- 6.1 APAC Distilled Water Sales by Region
 - 6.1.1 APAC Distilled Water Sales by Region (2019-2024)
 - 6.1.2 APAC Distilled Water Revenue by Region (2019-2024)
- 6.2 APAC Distilled Water Sales by Type
- 6.3 APAC Distilled Water Sales by Application
- 6.4 China
- 6.5 Japan
- 6.6 South Korea
- 6.7 Southeast Asia
- 6.8 India
- 6.9 Australia
- 6.10 China Taiwan

7 EUROPE

- 7.1 Europe Distilled Water by Country
 - 7.1.1 Europe Distilled Water Sales by Country (2019-2024)
 - 7.1.2 Europe Distilled Water Revenue by Country (2019-2024)
- 7.2 Europe Distilled Water Sales by Type
- 7.3 Europe Distilled Water Sales by Application
- 7.4 Germany
- 7.5 France
- 7.6 UK
- 7.7 Italy
- 7.8 Russia

8 MIDDLE EAST & AFRICA

- 8.1 Middle East & Africa Distilled Water by Country
 - 8.1.1 Middle East & Africa Distilled Water Sales by Country (2019-2024)
 - 8.1.2 Middle East & Africa Distilled Water Revenue by Country (2019-2024)
- 8.2 Middle East & Africa Distilled Water Sales by Type



- 8.3 Middle East & Africa Distilled Water Sales by Application
- 8.4 Egypt
- 8.5 South Africa
- 8.6 Israel
- 8.7 Turkey
- 8.8 GCC Countries

9 MARKET DRIVERS, CHALLENGES AND TRENDS

- 9.1 Market Drivers & Growth Opportunities
- 9.2 Market Challenges & Risks
- 9.3 Industry Trends

10 MANUFACTURING COST STRUCTURE ANALYSIS

- 10.1 Raw Material and Suppliers
- 10.2 Manufacturing Cost Structure Analysis of Distilled Water
- 10.3 Manufacturing Process Analysis of Distilled Water
- 10.4 Industry Chain Structure of Distilled Water

11 MARKETING, DISTRIBUTORS AND CUSTOMER

- 11.1 Sales Channel
 - 11.1.1 Direct Channels
- 11.1.2 Indirect Channels
- 11.2 Distilled Water Distributors
- 11.3 Distilled Water Customer

12 WORLD FORECAST REVIEW FOR DISTILLED WATER BY GEOGRAPHIC REGION

- 12.1 Global Distilled Water Market Size Forecast by Region
- 12.1.1 Global Distilled Water Forecast by Region (2025-2030)
- 12.1.2 Global Distilled Water Annual Revenue Forecast by Region (2025-2030)
- 12.2 Americas Forecast by Country
- 12.3 APAC Forecast by Region
- 12.4 Europe Forecast by Country
- 12.5 Middle East & Africa Forecast by Country
- 12.6 Global Distilled Water Forecast by Type



12.7 Global Distilled Water Forecast by Application

13 KEY PLAYERS ANALYSIS

4	2	4	1	۸1.	~ +	_	_	n	_
1	. 1	. 1	١.	W	аτ	S	n	n	S

- 13.1.1 Watsons Company Information
- 13.1.2 Watsons Distilled Water Product Portfolios and Specifications
- 13.1.3 Watsons Distilled Water Sales, Revenue, Price and Gross Margin (2019-2024)
- 13.1.4 Watsons Main Business Overview
- 13.1.5 Watsons Latest Developments
- 13.2 Thermo Fisher Scientific
 - 13.2.1 Thermo Fisher Scientific Company Information
 - 13.2.2 Thermo Fisher Scientific Distilled Water Product Portfolios and Specifications
- 13.2.3 Thermo Fisher Scientific Distilled Water Sales, Revenue, Price and Gross

Margin (2019-2024)

- 13.2.4 Thermo Fisher Scientific Main Business Overview
- 13.2.5 Thermo Fisher Scientific Latest Developments
- 13.3 Wahaha
 - 13.3.1 Wahaha Company Information
 - 13.3.2 Wahaha Distilled Water Product Portfolios and Specifications
 - 13.3.3 Wahaha Distilled Water Sales, Revenue, Price and Gross Margin (2019-2024)
 - 13.3.4 Wahaha Main Business Overview
 - 13.3.5 Wahaha Latest Developments
- 13.4 Coca-Cola
 - 13.4.1 Coca-Cola Company Information
 - 13.4.2 Coca-Cola Distilled Water Product Portfolios and Specifications
- 13.4.3 Coca-Cola Distilled Water Sales, Revenue, Price and Gross Margin

(2019-2024)

- 13.4.4 Coca-Cola Main Business Overview
- 13.4.5 Coca-Cola Latest Developments
- 13.5 Nestle
 - 13.5.1 Nestle Company Information
 - 13.5.2 Nestle Distilled Water Product Portfolios and Specifications
 - 13.5.3 Nestle Distilled Water Sales, Revenue, Price and Gross Margin (2019-2024)
 - 13.5.4 Nestle Main Business Overview
 - 13.5.5 Nestle Latest Developments
- 13.6 ARIZONA
- 13.6.1 ARIZONA Company Information
- 13.6.2 ARIZONA Distilled Water Product Portfolios and Specifications



- 13.6.3 ARIZONA Distilled Water Sales, Revenue, Price and Gross Margin (2019-2024)
- 13.6.4 ARIZONA Main Business Overview
- 13.6.5 ARIZONA Latest Developments
- 13.7 Bante Instruments
- 13.7.1 Bante Instruments Company Information
- 13.7.2 Bante Instruments Distilled Water Product Portfolios and Specifications
- 13.7.3 Bante Instruments Distilled Water Sales, Revenue, Price and Gross Margin (2019-2024)
 - 13.7.4 Bante Instruments Main Business Overview
 - 13.7.5 Bante Instruments Latest Developments
- 13.8 YALIPEX
 - 13.8.1 YALIPEX Company Information
 - 13.8.2 YALIPEX Distilled Water Product Portfolios and Specifications
 - 13.8.3 YALIPEX Distilled Water Sales, Revenue, Price and Gross Margin (2019-2024)
 - 13.8.4 YALIPEX Main Business Overview
 - 13.8.5 YALIPEX Latest Developments

14 RESEARCH FINDINGS AND CONCLUSION



List Of Tables

LIST OF TABLES

- Table 1. Distilled Water Annual Sales CAGR by Geographic Region (2019, 2023 &
- 2030) & (\$ millions)
- Table 2. Distilled Water Annual Sales CAGR by Country/Region (2019, 2023 & 2030) & (\$ millions)
- Table 3. Major Players of Pharmaceutical Grade
- Table 4. Major Players of Industrial Grade
- Table 5. Global Distilled Water Sales by Type (2019-2024) & (K MT)
- Table 6. Global Distilled Water Sales Market Share by Type (2019-2024)
- Table 7. Global Distilled Water Revenue by Type (2019-2024) & (\$ million)
- Table 8. Global Distilled Water Revenue Market Share by Type (2019-2024)
- Table 9. Global Distilled Water Sale Price by Type (2019-2024) & (USD/MT)
- Table 10. Global Distilled Water Sales by Application (2019-2024) & (K MT)
- Table 11. Global Distilled Water Sales Market Share by Application (2019-2024)
- Table 12. Global Distilled Water Revenue by Application (2019-2024)
- Table 13. Global Distilled Water Revenue Market Share by Application (2019-2024)
- Table 14. Global Distilled Water Sale Price by Application (2019-2024) & (USD/MT)
- Table 15. Global Distilled Water Sales by Company (2019-2024) & (K MT)
- Table 16. Global Distilled Water Sales Market Share by Company (2019-2024)
- Table 17. Global Distilled Water Revenue by Company (2019-2024) (\$ Millions)
- Table 18. Global Distilled Water Revenue Market Share by Company (2019-2024)
- Table 19. Global Distilled Water Sale Price by Company (2019-2024) & (USD/MT)
- Table 20. Key Manufacturers Distilled Water Producing Area Distribution and Sales Area
- Table 21. Players Distilled Water Products Offered
- Table 22. Distilled Water Concentration Ratio (CR3, CR5 and CR10) & (2019-2024)
- Table 23. New Products and Potential Entrants
- Table 24. Mergers & Acquisitions, Expansion
- Table 25. Global Distilled Water Sales by Geographic Region (2019-2024) & (K MT)
- Table 26. Global Distilled Water Sales Market Share Geographic Region (2019-2024)
- Table 27. Global Distilled Water Revenue by Geographic Region (2019-2024) & (\$ millions)
- Table 28. Global Distilled Water Revenue Market Share by Geographic Region (2019-2024)
- Table 29. Global Distilled Water Sales by Country/Region (2019-2024) & (K MT)
- Table 30. Global Distilled Water Sales Market Share by Country/Region (2019-2024)



- Table 31. Global Distilled Water Revenue by Country/Region (2019-2024) & (\$ millions)
- Table 32. Global Distilled Water Revenue Market Share by Country/Region (2019-2024)
- Table 33. Americas Distilled Water Sales by Country (2019-2024) & (K MT)
- Table 34. Americas Distilled Water Sales Market Share by Country (2019-2024)
- Table 35. Americas Distilled Water Revenue by Country (2019-2024) & (\$ Millions)
- Table 36. Americas Distilled Water Revenue Market Share by Country (2019-2024)
- Table 37. Americas Distilled Water Sales by Type (2019-2024) & (K MT)
- Table 38. Americas Distilled Water Sales by Application (2019-2024) & (K MT)
- Table 39. APAC Distilled Water Sales by Region (2019-2024) & (K MT)
- Table 40. APAC Distilled Water Sales Market Share by Region (2019-2024)
- Table 41. APAC Distilled Water Revenue by Region (2019-2024) & (\$ Millions)
- Table 42. APAC Distilled Water Revenue Market Share by Region (2019-2024)
- Table 43. APAC Distilled Water Sales by Type (2019-2024) & (K MT)
- Table 44. APAC Distilled Water Sales by Application (2019-2024) & (K MT)
- Table 45. Europe Distilled Water Sales by Country (2019-2024) & (K MT)
- Table 46. Europe Distilled Water Sales Market Share by Country (2019-2024)
- Table 47. Europe Distilled Water Revenue by Country (2019-2024) & (\$ Millions)
- Table 48. Europe Distilled Water Revenue Market Share by Country (2019-2024)
- Table 49. Europe Distilled Water Sales by Type (2019-2024) & (K MT)
- Table 50. Europe Distilled Water Sales by Application (2019-2024) & (K MT)
- Table 51. Middle East & Africa Distilled Water Sales by Country (2019-2024) & (K MT)
- Table 52. Middle East & Africa Distilled Water Sales Market Share by Country (2019-2024)
- Table 53. Middle East & Africa Distilled Water Revenue by Country (2019-2024) & (\$ Millions)
- Table 54. Middle East & Africa Distilled Water Revenue Market Share by Country (2019-2024)
- Table 55. Middle East & Africa Distilled Water Sales by Type (2019-2024) & (K MT)
- Table 56. Middle East & Africa Distilled Water Sales by Application (2019-2024) & (K MT)
- Table 57. Key Market Drivers & Growth Opportunities of Distilled Water
- Table 58. Key Market Challenges & Risks of Distilled Water
- Table 59. Key Industry Trends of Distilled Water
- Table 60. Distilled Water Raw Material
- Table 61. Key Suppliers of Raw Materials
- Table 62. Distilled Water Distributors List
- Table 63. Distilled Water Customer List
- Table 64. Global Distilled Water Sales Forecast by Region (2025-2030) & (K MT)
- Table 65. Global Distilled Water Revenue Forecast by Region (2025-2030) & (\$



millions)

- Table 66. Americas Distilled Water Sales Forecast by Country (2025-2030) & (K MT)
- Table 67. Americas Distilled Water Revenue Forecast by Country (2025-2030) & (\$ millions)
- Table 68. APAC Distilled Water Sales Forecast by Region (2025-2030) & (K MT)
- Table 69. APAC Distilled Water Revenue Forecast by Region (2025-2030) & (\$ millions)
- Table 70. Europe Distilled Water Sales Forecast by Country (2025-2030) & (K MT)
- Table 71. Europe Distilled Water Revenue Forecast by Country (2025-2030) & (\$ millions)
- Table 72. Middle East & Africa Distilled Water Sales Forecast by Country (2025-2030) & (K MT)
- Table 73. Middle East & Africa Distilled Water Revenue Forecast by Country (2025-2030) & (\$ millions)
- Table 74. Global Distilled Water Sales Forecast by Type (2025-2030) & (K MT)
- Table 75. Global Distilled Water Revenue Forecast by Type (2025-2030) & (\$ Millions)
- Table 76. Global Distilled Water Sales Forecast by Application (2025-2030) & (K MT)
- Table 77. Global Distilled Water Revenue Forecast by Application (2025-2030) & (\$ Millions)
- Table 78. Watsons Basic Information, Distilled Water Manufacturing Base, Sales Area and Its Competitors
- Table 79. Watsons Distilled Water Product Portfolios and Specifications
- Table 80. Watsons Distilled Water Sales (K MT), Revenue (\$ Million), Price (USD/MT) and Gross Margin (2019-2024)
- Table 81. Watsons Main Business
- Table 82. Watsons Latest Developments
- Table 83. Thermo Fisher Scientific Basic Information, Distilled Water Manufacturing Base, Sales Area and Its Competitors
- Table 84. Thermo Fisher Scientific Distilled Water Product Portfolios and Specifications
- Table 85. Thermo Fisher Scientific Distilled Water Sales (K MT), Revenue (\$ Million),
- Price (USD/MT) and Gross Margin (2019-2024)
- Table 86. Thermo Fisher Scientific Main Business
- Table 87. Thermo Fisher Scientific Latest Developments
- Table 88. Wahaha Basic Information, Distilled Water Manufacturing Base, Sales Area and Its Competitors
- Table 89. Wahaha Distilled Water Product Portfolios and Specifications
- Table 90. Wahaha Distilled Water Sales (K MT), Revenue (\$ Million), Price (USD/MT) and Gross Margin (2019-2024)
- Table 91. Wahaha Main Business
- Table 92. Wahaha Latest Developments



Table 93. Coca-Cola Basic Information, Distilled Water Manufacturing Base, Sales Area and Its Competitors

Table 94. Coca-Cola Distilled Water Product Portfolios and Specifications

Table 95. Coca-Cola Distilled Water Sales (K MT), Revenue (\$ Million), Price (USD/MT) and Gross Margin (2019-2024)

Table 96. Coca-Cola Main Business

Table 97. Coca-Cola Latest Developments

Table 98. Nestle Basic Information, Distilled Water Manufacturing Base, Sales Area and Its Competitors

Table 99. Nestle Distilled Water Product Portfolios and Specifications

Table 100. Nestle Distilled Water Sales (K MT), Revenue (\$ Million), Price (USD/MT) and Gross Margin (2019-2024)

Table 101. Nestle Main Business

Table 102. Nestle Latest Developments

Table 103. ARIZONA Basic Information, Distilled Water Manufacturing Base, Sales Area and Its Competitors

Table 104. ARIZONA Distilled Water Product Portfolios and Specifications

Table 105. ARIZONA Distilled Water Sales (K MT), Revenue (\$ Million), Price

(USD/MT) and Gross Margin (2019-2024)

Table 106. ARIZONA Main Business

Table 107. ARIZONA Latest Developments

Table 108. Bante Instruments Basic Information, Distilled Water Manufacturing Base,

Sales Area and Its Competitors

Table 109. Bante Instruments Distilled Water Product Portfolios and Specifications

Table 110. Bante Instruments Distilled Water Sales (K MT), Revenue (\$ Million), Price (USD/MT) and Gross Margin (2019-2024)

Table 111. Bante Instruments Main Business

Table 112. Bante Instruments Latest Developments

Table 113. YALIPEX Basic Information, Distilled Water Manufacturing Base, Sales Area and Its Competitors

Table 114. YALIPEX Distilled Water Product Portfolios and Specifications

Table 115. YALIPEX Distilled Water Sales (K MT), Revenue (\$ Million), Price (USD/MT) and Gross Margin (2019-2024)

Table 116. YALIPEX Main Business

Table 117. YALIPEX Latest Developments



List Of Figures

LIST OF FIGURES

- Figure 1. Picture of Distilled Water
- Figure 2. Distilled Water Report Years Considered
- Figure 3. Research Objectives
- Figure 4. Research Methodology
- Figure 5. Research Process and Data Source
- Figure 6. Global Distilled Water Sales Growth Rate 2019-2030 (K MT)
- Figure 7. Global Distilled Water Revenue Growth Rate 2019-2030 (\$ Millions)
- Figure 8. Distilled Water Sales by Region (2019, 2023 & 2030) & (\$ Millions)
- Figure 9. Product Picture of Pharmaceutical Grade
- Figure 10. Product Picture of Industrial Grade
- Figure 11. Global Distilled Water Sales Market Share by Type in 2023
- Figure 12. Global Distilled Water Revenue Market Share by Type (2019-2024)
- Figure 13. Distilled Water Consumed in Beverages
- Figure 14. Global Distilled Water Market: Beverages (2019-2024) & (K MT)
- Figure 15. Distilled Water Consumed in Chemical and Biological Laboratories
- Figure 16. Global Distilled Water Market: Chemical and Biological Laboratories (2019-2024) & (K MT)
- Figure 17. Distilled Water Consumed in Automotive Cooling Systems & Batteries
- Figure 18. Global Distilled Water Market: Automotive Cooling Systems & Batteries (2019-2024) & (K MT)
- Figure 19. Distilled Water Consumed in Medical
- Figure 20. Global Distilled Water Market: Medical (2019-2024) & (K MT)
- Figure 21. Distilled Water Consumed in Others
- Figure 22. Global Distilled Water Market: Others (2019-2024) & (K MT)
- Figure 23. Global Distilled Water Sales Market Share by Application (2023)
- Figure 24. Global Distilled Water Revenue Market Share by Application in 2023
- Figure 25. Distilled Water Sales Market by Company in 2023 (K MT)
- Figure 26. Global Distilled Water Sales Market Share by Company in 2023
- Figure 27. Distilled Water Revenue Market by Company in 2023 (\$ Million)
- Figure 28. Global Distilled Water Revenue Market Share by Company in 2023
- Figure 29. Global Distilled Water Sales Market Share by Geographic Region (2019-2024)
- Figure 30. Global Distilled Water Revenue Market Share by Geographic Region in 2023
- Figure 31. Americas Distilled Water Sales 2019-2024 (K MT)
- Figure 32. Americas Distilled Water Revenue 2019-2024 (\$ Millions)



- Figure 33. APAC Distilled Water Sales 2019-2024 (K MT)
- Figure 34. APAC Distilled Water Revenue 2019-2024 (\$ Millions)
- Figure 35. Europe Distilled Water Sales 2019-2024 (K MT)
- Figure 36. Europe Distilled Water Revenue 2019-2024 (\$ Millions)
- Figure 37. Middle East & Africa Distilled Water Sales 2019-2024 (K MT)
- Figure 38. Middle East & Africa Distilled Water Revenue 2019-2024 (\$ Millions)
- Figure 39. Americas Distilled Water Sales Market Share by Country in 2023
- Figure 40. Americas Distilled Water Revenue Market Share by Country in 2023
- Figure 41. Americas Distilled Water Sales Market Share by Type (2019-2024)
- Figure 42. Americas Distilled Water Sales Market Share by Application (2019-2024)
- Figure 43. United States Distilled Water Revenue Growth 2019-2024 (\$ Millions)
- Figure 44. Canada Distilled Water Revenue Growth 2019-2024 (\$ Millions)
- Figure 45. Mexico Distilled Water Revenue Growth 2019-2024 (\$ Millions)
- Figure 46. Brazil Distilled Water Revenue Growth 2019-2024 (\$ Millions)
- Figure 47. APAC Distilled Water Sales Market Share by Region in 2023
- Figure 48. APAC Distilled Water Revenue Market Share by Regions in 2023
- Figure 49. APAC Distilled Water Sales Market Share by Type (2019-2024)
- Figure 50. APAC Distilled Water Sales Market Share by Application (2019-2024)
- Figure 51. China Distilled Water Revenue Growth 2019-2024 (\$ Millions)
- Figure 52. Japan Distilled Water Revenue Growth 2019-2024 (\$ Millions)
- Figure 53. South Korea Distilled Water Revenue Growth 2019-2024 (\$ Millions)
- Figure 54. Southeast Asia Distilled Water Revenue Growth 2019-2024 (\$ Millions)
- Figure 55. India Distilled Water Revenue Growth 2019-2024 (\$ Millions)
- Figure 56. Australia Distilled Water Revenue Growth 2019-2024 (\$ Millions)
- Figure 57. China Taiwan Distilled Water Revenue Growth 2019-2024 (\$ Millions)
- Figure 58. Europe Distilled Water Sales Market Share by Country in 2023
- Figure 59. Europe Distilled Water Revenue Market Share by Country in 2023
- Figure 60. Europe Distilled Water Sales Market Share by Type (2019-2024)
- Figure 61. Europe Distilled Water Sales Market Share by Application (2019-2024)
- Figure 62. Germany Distilled Water Revenue Growth 2019-2024 (\$ Millions)
- Figure 63. France Distilled Water Revenue Growth 2019-2024 (\$ Millions)
- Figure 64. UK Distilled Water Revenue Growth 2019-2024 (\$ Millions)
- Figure 65. Italy Distilled Water Revenue Growth 2019-2024 (\$ Millions)
- Figure 66. Russia Distilled Water Revenue Growth 2019-2024 (\$ Millions)
- Figure 67. Middle East & Africa Distilled Water Sales Market Share by Country in 2023
- Figure 68. Middle East & Africa Distilled Water Revenue Market Share by Country in 2023
- Figure 69. Middle East & Africa Distilled Water Sales Market Share by Type (2019-2024)



- Figure 70. Middle East & Africa Distilled Water Sales Market Share by Application (2019-2024)
- Figure 71. Egypt Distilled Water Revenue Growth 2019-2024 (\$ Millions)
- Figure 72. South Africa Distilled Water Revenue Growth 2019-2024 (\$ Millions)
- Figure 73. Israel Distilled Water Revenue Growth 2019-2024 (\$ Millions)
- Figure 74. Turkey Distilled Water Revenue Growth 2019-2024 (\$ Millions)
- Figure 75. GCC Country Distilled Water Revenue Growth 2019-2024 (\$ Millions)
- Figure 76. Manufacturing Cost Structure Analysis of Distilled Water in 2023
- Figure 77. Manufacturing Process Analysis of Distilled Water
- Figure 78. Industry Chain Structure of Distilled Water
- Figure 79. Channels of Distribution
- Figure 80. Global Distilled Water Sales Market Forecast by Region (2025-2030)
- Figure 81. Global Distilled Water Revenue Market Share Forecast by Region (2025-2030)
- Figure 82. Global Distilled Water Sales Market Share Forecast by Type (2025-2030)
- Figure 83. Global Distilled Water Revenue Market Share Forecast by Type (2025-2030)
- Figure 84. Global Distilled Water Sales Market Share Forecast by Application (2025-2030)
- Figure 85. Global Distilled Water Revenue Market Share Forecast by Application (2025-2030)



I would like to order

Product name: Global Distilled Water Market Growth 2024-2030

Product link: https://marketpublishers.com/r/G4CD5B365CC9EN.html

Price: US\$ 3,660.00 (Single User License / Electronic Delivery)

If you want to order Corporate License or Hard Copy, please, contact our Customer

Service:

info@marketpublishers.com

Payment

To pay by Credit Card (Visa, MasterCard, American Express, PayPal), please, click button on product page https://marketpublishers.com/r/G4CD5B365CC9EN.html

To pay by Wire Transfer, please, fill in your contact details in the form below:

First name:	
Last name:	
Email:	
Company:	
Address:	
City:	
Zip code:	
Country:	
Tel:	
Fax:	
Your message:	
	**All fields are required
	Custumer signature

Please, note that by ordering from marketpublishers.com you are agreeing to our Terms & Conditions at https://marketpublishers.com/docs/terms.html

To place an order via fax simply print this form, fill in the information below and fax the completed form to +44 20 7900 3970