

Global Disposable Respirators Market Growth 2024-2030

https://marketpublishers.com/r/G8CBB2658D78EN.html

Date: March 2024

Pages: 136

Price: US\$ 3,660.00 (Single User License)

ID: G8CBB2658D78EN

Abstracts

The report requires updating with new data and is sent in 48 hours after order is placed.

According to our LPI (LP Information) latest study, the global Disposable Respirators market size was valued at US\$ 2143.6 million in 2023. With growing demand in downstream market, the Disposable Respirators is forecast to a readjusted size of US\$ 2734.1 million by 2030 with a CAGR of 3.5% during review period.

The research report highlights the growth potential of the global Disposable Respirators market. Disposable Respirators are expected to show stable growth in the future market. However, product differentiation, reducing costs, and supply chain optimization remain crucial for the widespread adoption of Disposable Respirators. Market players need to invest in research and development, forge strategic partnerships, and align their offerings with evolving consumer preferences to capitalize on the immense opportunities presented by the Disposable Respirators market.

According to our research, the global market for medical devices is estimated at US\$ 603 billion in the year 2023, and will be growing at a CAGR of 5% during next six years. The global healthcare spending contributes to occupy 10% of the global GDP and is continuously rising in recent years due to the increasing health needs of the aging population, the growing prevalence of chronic and infectious diseases and the expansion of emerging markets. The medical devices market plays a significant role in the healthcare industry. The market is driven by several factors, including the increasing demand for advanced healthcare services globally, advancements in medical technology, growing geriatric population, rising healthcare expenditure, and increasing awareness about early disease diagnosis and treatment.



Key Features:

The report on Disposable Respirators market reflects various aspects and provide valuable insights into the industry.

Market Size and Growth: The research report provide an overview of the current size and growth of the Disposable Respirators market. It may include historical data, market segmentation by Type (e.g., N100, N99), and regional breakdowns.

Market Drivers and Challenges: The report can identify and analyse the factors driving the growth of the Disposable Respirators market, such as government regulations, environmental concerns, technological advancements, and changing consumer preferences. It can also highlight the challenges faced by the industry, including infrastructure limitations, range anxiety, and high upfront costs.

Competitive Landscape: The research report provides analysis of the competitive landscape within the Disposable Respirators market. It includes profiles of key players, their market share, strategies, and product offerings. The report can also highlight emerging players and their potential impact on the market.

Technological Developments: The research report can delve into the latest technological developments in the Disposable Respirators industry. This include advancements in Disposable Respirators technology, Disposable Respirators new entrants, Disposable Respirators new investment, and other innovations that are shaping the future of Disposable Respirators.

Downstream Procumbent Preference: The report can shed light on customer procumbent behaviour and adoption trends in the Disposable Respirators market. It includes factors influencing customer 'purchasing decisions, preferences for Disposable Respirators product.

Government Policies and Incentives: The research report analyse the impact of government policies and incentives on the Disposable Respirators market. This may include an assessment of regulatory frameworks, subsidies, tax incentives, and other measures aimed at promoting Disposable Respirators market. The report also evaluates the effectiveness of these policies in driving market growth.

Environmental Impact and Sustainability: The research report assess the environmental impact and sustainability aspects of the Disposable Respirators market.

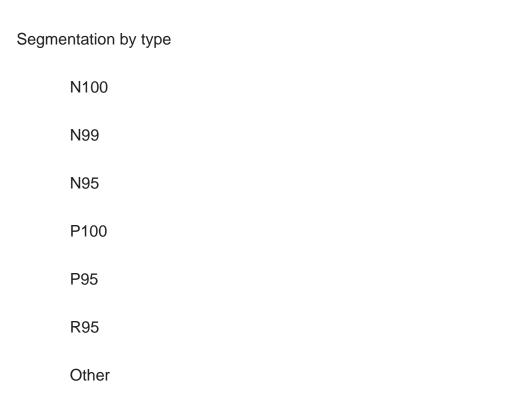


Market Forecasts and Future Outlook: Based on the analysis conducted, the research report provide market forecasts and outlook for the Disposable Respirators industry. This includes projections of market size, growth rates, regional trends, and predictions on technological advancements and policy developments.

Recommendations and Opportunities: The report conclude with recommendations for industry stakeholders, policymakers, and investors. It highlights potential opportunities for market players to capitalize on emerging trends, overcome challenges, and contribute to the growth and development of the Disposable Respirators market.

Market Segmentation:

Disposable Respirators market is split by Type and by Application. For the period 2019-2030, the growth among segments provides accurate calculations and forecasts for consumption value by Type, and by Application in terms of volume and value.



Segmentation by application

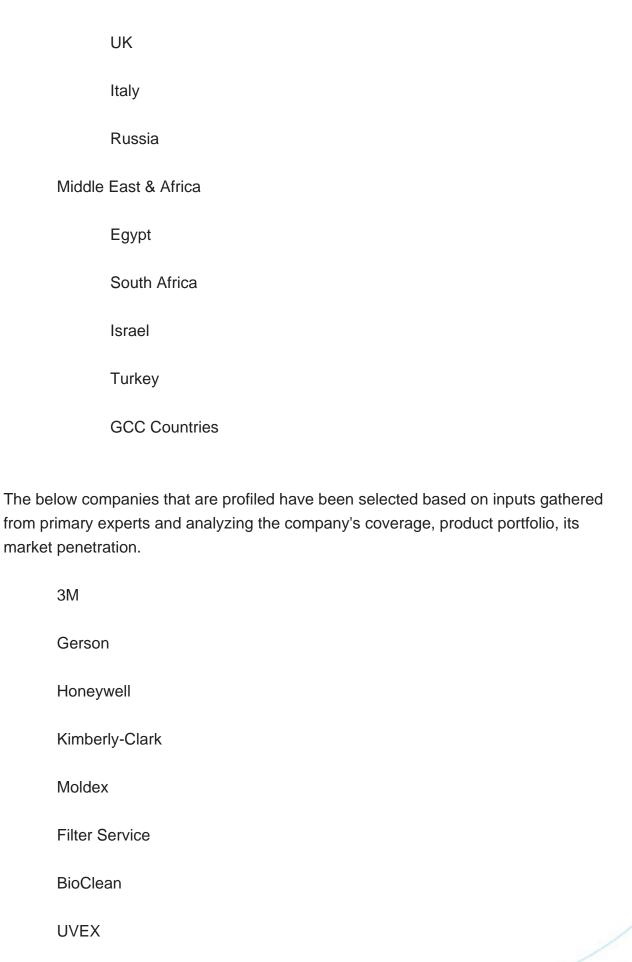
Medical Industry

Food Industry

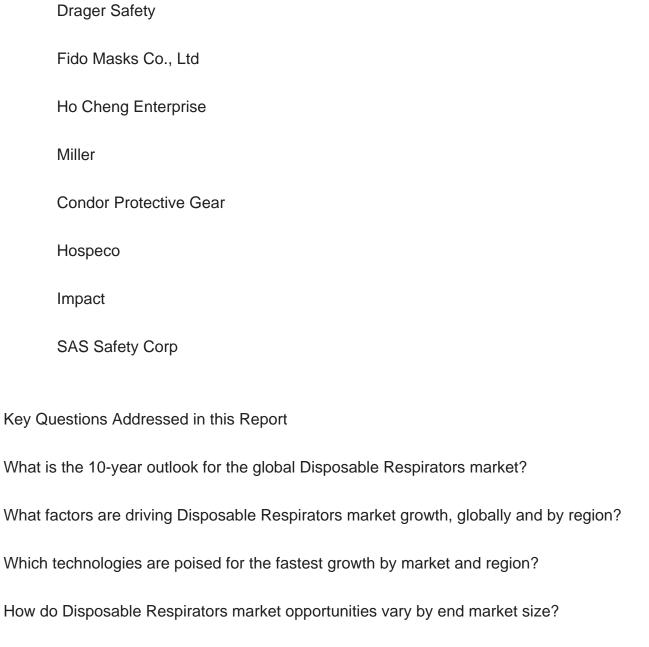


Agricultural	
Industrial	
Other	
This report als	o splits the market by region:
Americ	as
	United States
	Canada
	Mexico
	Brazil
APAC	
	China
	Japan
	Korea
	Southeast Asia
	India
	Australia
Europe	;
	Germany
	France









How does Disposable Respirators break out type, application?



Contents

1 SCOPE OF THE REPORT

- 1.1 Market Introduction
- 1.2 Years Considered
- 1.3 Research Objectives
- 1.4 Market Research Methodology
- 1.5 Research Process and Data Source
- 1.6 Economic Indicators
- 1.7 Currency Considered
- 1.8 Market Estimation Caveats

2 EXECUTIVE SUMMARY

- 2.1 World Market Overview
 - 2.1.1 Global Disposable Respirators Annual Sales 2019-2030
- 2.1.2 World Current & Future Analysis for Disposable Respirators by Geographic Region, 2019, 2023 & 2030
- 2.1.3 World Current & Future Analysis for Disposable Respirators by Country/Region, 2019, 2023 & 2030
- 2.2 Disposable Respirators Segment by Type
 - 2.2.1 N100
 - 2.2.2 N99
 - 2.2.3 N95
 - 2.2.4 P100
 - 2.2.5 P95
 - 2.2.6 R95
 - 2.2.7 Other
- 2.3 Disposable Respirators Sales by Type
 - 2.3.1 Global Disposable Respirators Sales Market Share by Type (2019-2024)
 - 2.3.2 Global Disposable Respirators Revenue and Market Share by Type (2019-2024)
 - 2.3.3 Global Disposable Respirators Sale Price by Type (2019-2024)
- 2.4 Disposable Respirators Segment by Application
 - 2.4.1 Medical Industry
 - 2.4.2 Food Industry
 - 2.4.3 Agricultural
 - 2.4.4 Industrial
 - 2.4.5 Other



- 2.5 Disposable Respirators Sales by Application
 - 2.5.1 Global Disposable Respirators Sale Market Share by Application (2019-2024)
- 2.5.2 Global Disposable Respirators Revenue and Market Share by Application (2019-2024)
- 2.5.3 Global Disposable Respirators Sale Price by Application (2019-2024)

3 GLOBAL DISPOSABLE RESPIRATORS BY COMPANY

- 3.1 Global Disposable Respirators Breakdown Data by Company
 - 3.1.1 Global Disposable Respirators Annual Sales by Company (2019-2024)
 - 3.1.2 Global Disposable Respirators Sales Market Share by Company (2019-2024)
- 3.2 Global Disposable Respirators Annual Revenue by Company (2019-2024)
- 3.2.1 Global Disposable Respirators Revenue by Company (2019-2024)
- 3.2.2 Global Disposable Respirators Revenue Market Share by Company (2019-2024)
- 3.3 Global Disposable Respirators Sale Price by Company
- 3.4 Key Manufacturers Disposable Respirators Producing Area Distribution, Sales Area, Product Type
- 3.4.1 Key Manufacturers Disposable Respirators Product Location Distribution
- 3.4.2 Players Disposable Respirators Products Offered
- 3.5 Market Concentration Rate Analysis
 - 3.5.1 Competition Landscape Analysis
 - 3.5.2 Concentration Ratio (CR3, CR5 and CR10) & (2019-2024)
- 3.6 New Products and Potential Entrants
- 3.7 Mergers & Acquisitions, Expansion

4 WORLD HISTORIC REVIEW FOR DISPOSABLE RESPIRATORS BY GEOGRAPHIC REGION

- 4.1 World Historic Disposable Respirators Market Size by Geographic Region (2019-2024)
 - 4.1.1 Global Disposable Respirators Annual Sales by Geographic Region (2019-2024)
- 4.1.2 Global Disposable Respirators Annual Revenue by Geographic Region (2019-2024)
- 4.2 World Historic Disposable Respirators Market Size by Country/Region (2019-2024)
 - 4.2.1 Global Disposable Respirators Annual Sales by Country/Region (2019-2024)
 - 4.2.2 Global Disposable Respirators Annual Revenue by Country/Region (2019-2024)
- 4.3 Americas Disposable Respirators Sales Growth
- 4.4 APAC Disposable Respirators Sales Growth
- 4.5 Europe Disposable Respirators Sales Growth



4.6 Middle East & Africa Disposable Respirators Sales Growth

5 AMERICAS

- 5.1 Americas Disposable Respirators Sales by Country
 - 5.1.1 Americas Disposable Respirators Sales by Country (2019-2024)
 - 5.1.2 Americas Disposable Respirators Revenue by Country (2019-2024)
- 5.2 Americas Disposable Respirators Sales by Type
- 5.3 Americas Disposable Respirators Sales by Application
- 5.4 United States
- 5.5 Canada
- 5.6 Mexico
- 5.7 Brazil

6 APAC

- 6.1 APAC Disposable Respirators Sales by Region
 - 6.1.1 APAC Disposable Respirators Sales by Region (2019-2024)
 - 6.1.2 APAC Disposable Respirators Revenue by Region (2019-2024)
- 6.2 APAC Disposable Respirators Sales by Type
- 6.3 APAC Disposable Respirators Sales by Application
- 6.4 China
- 6.5 Japan
- 6.6 South Korea
- 6.7 Southeast Asia
- 6.8 India
- 6.9 Australia
- 6.10 China Taiwan

7 EUROPE

- 7.1 Europe Disposable Respirators by Country
 - 7.1.1 Europe Disposable Respirators Sales by Country (2019-2024)
 - 7.1.2 Europe Disposable Respirators Revenue by Country (2019-2024)
- 7.2 Europe Disposable Respirators Sales by Type
- 7.3 Europe Disposable Respirators Sales by Application
- 7.4 Germany
- 7.5 France
- 7.6 UK



- 7.7 Italy
- 7.8 Russia

8 MIDDLE EAST & AFRICA

- 8.1 Middle East & Africa Disposable Respirators by Country
 - 8.1.1 Middle East & Africa Disposable Respirators Sales by Country (2019-2024)
 - 8.1.2 Middle East & Africa Disposable Respirators Revenue by Country (2019-2024)
- 8.2 Middle East & Africa Disposable Respirators Sales by Type
- 8.3 Middle East & Africa Disposable Respirators Sales by Application
- 8.4 Egypt
- 8.5 South Africa
- 8.6 Israel
- 8.7 Turkey
- 8.8 GCC Countries

9 MARKET DRIVERS, CHALLENGES AND TRENDS

- 9.1 Market Drivers & Growth Opportunities
- 9.2 Market Challenges & Risks
- 9.3 Industry Trends

10 MANUFACTURING COST STRUCTURE ANALYSIS

- 10.1 Raw Material and Suppliers
- 10.2 Manufacturing Cost Structure Analysis of Disposable Respirators
- 10.3 Manufacturing Process Analysis of Disposable Respirators
- 10.4 Industry Chain Structure of Disposable Respirators

11 MARKETING, DISTRIBUTORS AND CUSTOMER

- 11.1 Sales Channel
 - 11.1.1 Direct Channels
 - 11.1.2 Indirect Channels
- 11.2 Disposable Respirators Distributors
- 11.3 Disposable Respirators Customer

12 WORLD FORECAST REVIEW FOR DISPOSABLE RESPIRATORS BY GEOGRAPHIC REGION



- 12.1 Global Disposable Respirators Market Size Forecast by Region
 - 12.1.1 Global Disposable Respirators Forecast by Region (2025-2030)
- 12.1.2 Global Disposable Respirators Annual Revenue Forecast by Region (2025-2030)
- 12.2 Americas Forecast by Country
- 12.3 APAC Forecast by Region
- 12.4 Europe Forecast by Country
- 12.5 Middle East & Africa Forecast by Country
- 12.6 Global Disposable Respirators Forecast by Type
- 12.7 Global Disposable Respirators Forecast by Application

13 KEY PLAYERS ANALYSIS

- 13.1 3M
 - 13.1.1 3M Company Information
- 13.1.2 3M Disposable Respirators Product Portfolios and Specifications
- 13.1.3 3M Disposable Respirators Sales, Revenue, Price and Gross Margin (2019-2024)
- 13.1.4 3M Main Business Overview
- 13.1.5 3M Latest Developments
- 13.2 Gerson
 - 13.2.1 Gerson Company Information
 - 13.2.2 Gerson Disposable Respirators Product Portfolios and Specifications
- 13.2.3 Gerson Disposable Respirators Sales, Revenue, Price and Gross Margin (2019-2024)
 - 13.2.4 Gerson Main Business Overview
 - 13.2.5 Gerson Latest Developments
- 13.3 Honeywell
 - 13.3.1 Honeywell Company Information
 - 13.3.2 Honeywell Disposable Respirators Product Portfolios and Specifications
- 13.3.3 Honeywell Disposable Respirators Sales, Revenue, Price and Gross Margin (2019-2024)
 - 13.3.4 Honeywell Main Business Overview
 - 13.3.5 Honeywell Latest Developments
- 13.4 Kimberly-Clark
 - 13.4.1 Kimberly-Clark Company Information
 - 13.4.2 Kimberly-Clark Disposable Respirators Product Portfolios and Specifications
 - 13.4.3 Kimberly-Clark Disposable Respirators Sales, Revenue, Price and Gross



Margin (2019-2024)

- 13.4.4 Kimberly-Clark Main Business Overview
- 13.4.5 Kimberly-Clark Latest Developments
- 13.5 Moldex
 - 13.5.1 Moldex Company Information
 - 13.5.2 Moldex Disposable Respirators Product Portfolios and Specifications
- 13.5.3 Moldex Disposable Respirators Sales, Revenue, Price and Gross Margin (2019-2024)
 - 13.5.4 Moldex Main Business Overview
 - 13.5.5 Moldex Latest Developments
- 13.6 Filter Service
 - 13.6.1 Filter Service Company Information
- 13.6.2 Filter Service Disposable Respirators Product Portfolios and Specifications
- 13.6.3 Filter Service Disposable Respirators Sales, Revenue, Price and Gross Margin (2019-2024)
 - 13.6.4 Filter Service Main Business Overview
 - 13.6.5 Filter Service Latest Developments
- 13.7 BioClean
 - 13.7.1 BioClean Company Information
 - 13.7.2 BioClean Disposable Respirators Product Portfolios and Specifications
- 13.7.3 BioClean Disposable Respirators Sales, Revenue, Price and Gross Margin (2019-2024)
 - 13.7.4 BioClean Main Business Overview
 - 13.7.5 BioClean Latest Developments
- 13.8 UVEX
 - 13.8.1 UVEX Company Information
 - 13.8.2 UVEX Disposable Respirators Product Portfolios and Specifications
- 13.8.3 UVEX Disposable Respirators Sales, Revenue, Price and Gross Margin (2019-2024)
 - 13.8.4 UVEX Main Business Overview
 - 13.8.5 UVEX Latest Developments
- 13.9 Drager Safety
 - 13.9.1 Drager Safety Company Information
 - 13.9.2 Drager Safety Disposable Respirators Product Portfolios and Specifications
- 13.9.3 Drager Safety Disposable Respirators Sales, Revenue, Price and Gross Margin (2019-2024)
 - 13.9.4 Drager Safety Main Business Overview
 - 13.9.5 Drager Safety Latest Developments
- 13.10 Fido Masks Co., Ltd



- 13.10.1 Fido Masks Co., Ltd Company Information
- 13.10.2 Fido Masks Co., Ltd Disposable Respirators Product Portfolios and Specifications
- 13.10.3 Fido Masks Co., Ltd Disposable Respirators Sales, Revenue, Price and Gross Margin (2019-2024)
 - 13.10.4 Fido Masks Co., Ltd Main Business Overview
 - 13.10.5 Fido Masks Co., Ltd Latest Developments
- 13.11 Ho Cheng Enterprise
 - 13.11.1 Ho Cheng Enterprise Company Information
- 13.11.2 Ho Cheng Enterprise Disposable Respirators Product Portfolios and Specifications
- 13.11.3 Ho Cheng Enterprise Disposable Respirators Sales, Revenue, Price and Gross Margin (2019-2024)
 - 13.11.4 Ho Cheng Enterprise Main Business Overview
 - 13.11.5 Ho Cheng Enterprise Latest Developments
- 13.12 Miller
 - 13.12.1 Miller Company Information
 - 13.12.2 Miller Disposable Respirators Product Portfolios and Specifications
- 13.12.3 Miller Disposable Respirators Sales, Revenue, Price and Gross Margin (2019-2024)
 - 13.12.4 Miller Main Business Overview
 - 13.12.5 Miller Latest Developments
- 13.13 Condor Protective Gear
 - 13.13.1 Condor Protective Gear Company Information
- 13.13.2 Condor Protective Gear Disposable Respirators Product Portfolios and Specifications
- 13.13.3 Condor Protective Gear Disposable Respirators Sales, Revenue, Price and Gross Margin (2019-2024)
 - 13.13.4 Condor Protective Gear Main Business Overview
 - 13.13.5 Condor Protective Gear Latest Developments
- 13.14 Hospeco
 - 13.14.1 Hospeco Company Information
 - 13.14.2 Hospeco Disposable Respirators Product Portfolios and Specifications
- 13.14.3 Hospeco Disposable Respirators Sales, Revenue, Price and Gross Margin (2019-2024)
 - 13.14.4 Hospeco Main Business Overview
 - 13.14.5 Hospeco Latest Developments
- 13.15 Impact
- 13.15.1 Impact Company Information



- 13.15.2 Impact Disposable Respirators Product Portfolios and Specifications
- 13.15.3 Impact Disposable Respirators Sales, Revenue, Price and Gross Margin (2019-2024)
 - 13.15.4 Impact Main Business Overview
 - 13.15.5 Impact Latest Developments
- 13.16 SAS Safety Corp
 - 13.16.1 SAS Safety Corp Company Information
 - 13.16.2 SAS Safety Corp Disposable Respirators Product Portfolios and Specifications
- 13.16.3 SAS Safety Corp Disposable Respirators Sales, Revenue, Price and Gross Margin (2019-2024)
 - 13.16.4 SAS Safety Corp Main Business Overview
 - 13.16.5 SAS Safety Corp Latest Developments

14 RESEARCH FINDINGS AND CONCLUSION



List Of Tables

LIST OF TABLES

- Table 1. Disposable Respirators Annual Sales CAGR by Geographic Region (2019,
- 2023 & 2030) & (\$ millions)
- Table 2. Disposable Respirators Annual Sales CAGR by Country/Region (2019, 2023 &
- 2030) & (\$ millions)
- Table 3. Major Players of N100
- Table 4. Major Players of N99
- Table 5. Major Players of N95
- Table 6. Major Players of P100
- Table 7. Major Players of P95
- Table 8. Major Players of R95
- Table 9. Major Players of Other
- Table 10. Global Disposable Respirators Sales by Type (2019-2024) & (K Units)
- Table 11. Global Disposable Respirators Sales Market Share by Type (2019-2024)
- Table 12. Global Disposable Respirators Revenue by Type (2019-2024) & (\$ million)
- Table 13. Global Disposable Respirators Revenue Market Share by Type (2019-2024)
- Table 14. Global Disposable Respirators Sale Price by Type (2019-2024) & (USD/Unit)
- Table 15. Global Disposable Respirators Sales by Application (2019-2024) & (K Units)
- Table 16. Global Disposable Respirators Sales Market Share by Application (2019-2024)
- Table 17. Global Disposable Respirators Revenue by Application (2019-2024)
- Table 18. Global Disposable Respirators Revenue Market Share by Application (2019-2024)
- Table 19. Global Disposable Respirators Sale Price by Application (2019-2024) & (USD/Unit)
- Table 20. Global Disposable Respirators Sales by Company (2019-2024) & (K Units)
- Table 21. Global Disposable Respirators Sales Market Share by Company (2019-2024)
- Table 22. Global Disposable Respirators Revenue by Company (2019-2024) (\$ Millions)
- Table 23. Global Disposable Respirators Revenue Market Share by Company (2019-2024)
- Table 24. Global Disposable Respirators Sale Price by Company (2019-2024) & (USD/Unit)
- Table 25. Key Manufacturers Disposable Respirators Producing Area Distribution and Sales Area
- Table 26. Players Disposable Respirators Products Offered
- Table 27. Disposable Respirators Concentration Ratio (CR3, CR5 and CR10) &



- (2019-2024)
- Table 28. New Products and Potential Entrants
- Table 29. Mergers & Acquisitions, Expansion
- Table 30. Global Disposable Respirators Sales by Geographic Region (2019-2024) & (K Units)
- Table 31. Global Disposable Respirators Sales Market Share Geographic Region (2019-2024)
- Table 32. Global Disposable Respirators Revenue by Geographic Region (2019-2024) & (\$ millions)
- Table 33. Global Disposable Respirators Revenue Market Share by Geographic Region (2019-2024)
- Table 34. Global Disposable Respirators Sales by Country/Region (2019-2024) & (K Units)
- Table 35. Global Disposable Respirators Sales Market Share by Country/Region (2019-2024)
- Table 36. Global Disposable Respirators Revenue by Country/Region (2019-2024) & (\$ millions)
- Table 37. Global Disposable Respirators Revenue Market Share by Country/Region (2019-2024)
- Table 38. Americas Disposable Respirators Sales by Country (2019-2024) & (K Units)
- Table 39. Americas Disposable Respirators Sales Market Share by Country (2019-2024)
- Table 40. Americas Disposable Respirators Revenue by Country (2019-2024) & (\$ Millions)
- Table 41. Americas Disposable Respirators Revenue Market Share by Country (2019-2024)
- Table 42. Americas Disposable Respirators Sales by Type (2019-2024) & (K Units)
- Table 43. Americas Disposable Respirators Sales by Application (2019-2024) & (K Units)
- Table 44. APAC Disposable Respirators Sales by Region (2019-2024) & (K Units)
- Table 45. APAC Disposable Respirators Sales Market Share by Region (2019-2024)
- Table 46. APAC Disposable Respirators Revenue by Region (2019-2024) & (\$ Millions)
- Table 47. APAC Disposable Respirators Revenue Market Share by Region (2019-2024)
- Table 48. APAC Disposable Respirators Sales by Type (2019-2024) & (K Units)
- Table 49. APAC Disposable Respirators Sales by Application (2019-2024) & (K Units)
- Table 50. Europe Disposable Respirators Sales by Country (2019-2024) & (K Units)
- Table 51. Europe Disposable Respirators Sales Market Share by Country (2019-2024)
- Table 52. Europe Disposable Respirators Revenue by Country (2019-2024) & (\$ Millions)



- Table 53. Europe Disposable Respirators Revenue Market Share by Country (2019-2024)
- Table 54. Europe Disposable Respirators Sales by Type (2019-2024) & (K Units)
- Table 55. Europe Disposable Respirators Sales by Application (2019-2024) & (K Units)
- Table 56. Middle East & Africa Disposable Respirators Sales by Country (2019-2024) & (K Units)
- Table 57. Middle East & Africa Disposable Respirators Sales Market Share by Country (2019-2024)
- Table 58. Middle East & Africa Disposable Respirators Revenue by Country (2019-2024) & (\$ Millions)
- Table 59. Middle East & Africa Disposable Respirators Revenue Market Share by Country (2019-2024)
- Table 60. Middle East & Africa Disposable Respirators Sales by Type (2019-2024) & (K Units)
- Table 61. Middle East & Africa Disposable Respirators Sales by Application (2019-2024) & (K Units)
- Table 62. Key Market Drivers & Growth Opportunities of Disposable Respirators
- Table 63. Key Market Challenges & Risks of Disposable Respirators
- Table 64. Key Industry Trends of Disposable Respirators
- Table 65. Disposable Respirators Raw Material
- Table 66. Key Suppliers of Raw Materials
- Table 67. Disposable Respirators Distributors List
- Table 68. Disposable Respirators Customer List
- Table 69. Global Disposable Respirators Sales Forecast by Region (2025-2030) & (K Units)
- Table 70. Global Disposable Respirators Revenue Forecast by Region (2025-2030) & (\$ millions)
- Table 71. Americas Disposable Respirators Sales Forecast by Country (2025-2030) & (K Units)
- Table 72. Americas Disposable Respirators Revenue Forecast by Country (2025-2030) & (\$ millions)
- Table 73. APAC Disposable Respirators Sales Forecast by Region (2025-2030) & (K Units)
- Table 74. APAC Disposable Respirators Revenue Forecast by Region (2025-2030) & (\$ millions)
- Table 75. Europe Disposable Respirators Sales Forecast by Country (2025-2030) & (K Units)
- Table 76. Europe Disposable Respirators Revenue Forecast by Country (2025-2030) & (\$ millions)



Table 77. Middle East & Africa Disposable Respirators Sales Forecast by Country (2025-2030) & (K Units)

Table 78. Middle East & Africa Disposable Respirators Revenue Forecast by Country (2025-2030) & (\$ millions)

Table 79. Global Disposable Respirators Sales Forecast by Type (2025-2030) & (K Units)

Table 80. Global Disposable Respirators Revenue Forecast by Type (2025-2030) & (\$ Millions)

Table 81. Global Disposable Respirators Sales Forecast by Application (2025-2030) & (K Units)

Table 82. Global Disposable Respirators Revenue Forecast by Application (2025-2030) & (\$ Millions)

Table 83. 3M Basic Information, Disposable Respirators Manufacturing Base, Sales Area and Its Competitors

Table 84. 3M Disposable Respirators Product Portfolios and Specifications

Table 85. 3M Disposable Respirators Sales (K Units), Revenue (\$ Million), Price (USD/Unit) and Gross Margin (2019-2024)

Table 86. 3M Main Business

Table 87. 3M Latest Developments

Table 88. Gerson Basic Information, Disposable Respirators Manufacturing Base, Sales Area and Its Competitors

Table 89. Gerson Disposable Respirators Product Portfolios and Specifications

Table 90. Gerson Disposable Respirators Sales (K Units), Revenue (\$ Million), Price (USD/Unit) and Gross Margin (2019-2024)

Table 91. Gerson Main Business

Table 92. Gerson Latest Developments

Table 93. Honeywell Basic Information, Disposable Respirators Manufacturing Base, Sales Area and Its Competitors

Table 94. Honeywell Disposable Respirators Product Portfolios and Specifications

Table 95. Honeywell Disposable Respirators Sales (K Units), Revenue (\$ Million), Price (USD/Unit) and Gross Margin (2019-2024)

Table 96. Honeywell Main Business

Table 97. Honeywell Latest Developments

Table 98. Kimberly-Clark Basic Information, Disposable Respirators Manufacturing

Base, Sales Area and Its Competitors

Table 99. Kimberly-Clark Disposable Respirators Product Portfolios and Specifications

Table 100. Kimberly-Clark Disposable Respirators Sales (K Units), Revenue (\$ Million),

Price (USD/Unit) and Gross Margin (2019-2024)

Table 101. Kimberly-Clark Main Business



Table 102. Kimberly-Clark Latest Developments

Table 103. Moldex Basic Information, Disposable Respirators Manufacturing Base,

Sales Area and Its Competitors

Table 104. Moldex Disposable Respirators Product Portfolios and Specifications

Table 105. Moldex Disposable Respirators Sales (K Units), Revenue (\$ Million), Price

(USD/Unit) and Gross Margin (2019-2024)

Table 106. Moldex Main Business

Table 107. Moldex Latest Developments

Table 108. Filter Service Basic Information, Disposable Respirators Manufacturing

Base, Sales Area and Its Competitors

Table 109. Filter Service Disposable Respirators Product Portfolios and Specifications

Table 110. Filter Service Disposable Respirators Sales (K Units), Revenue (\$ Million),

Price (USD/Unit) and Gross Margin (2019-2024)

Table 111. Filter Service Main Business

Table 112. Filter Service Latest Developments

Table 113. BioClean Basic Information, Disposable Respirators Manufacturing Base,

Sales Area and Its Competitors

Table 114. BioClean Disposable Respirators Product Portfolios and Specifications

Table 115. BioClean Disposable Respirators Sales (K Units), Revenue (\$ Million), Price

(USD/Unit) and Gross Margin (2019-2024)

Table 116. BioClean Main Business

Table 117. BioClean Latest Developments

Table 118. UVEX Basic Information, Disposable Respirators Manufacturing Base, Sales

Area and Its Competitors

Table 119. UVEX Disposable Respirators Product Portfolios and Specifications

Table 120. UVEX Disposable Respirators Sales (K Units), Revenue (\$ Million), Price

(USD/Unit) and Gross Margin (2019-2024)

Table 121. UVEX Main Business

Table 122. UVEX Latest Developments

Table 123. Drager Safety Basic Information, Disposable Respirators Manufacturing

Base, Sales Area and Its Competitors

Table 124. Drager Safety Disposable Respirators Product Portfolios and Specifications

Table 125. Drager Safety Disposable Respirators Sales (K Units), Revenue (\$ Million),

Price (USD/Unit) and Gross Margin (2019-2024)

Table 126. Drager Safety Main Business

Table 127. Drager Safety Latest Developments

Table 128. Fido Masks Co., Ltd Basic Information, Disposable Respirators

Manufacturing Base, Sales Area and Its Competitors

Table 129. Fido Masks Co., Ltd Disposable Respirators Product Portfolios and



Specifications

Table 130. Fido Masks Co., Ltd Disposable Respirators Sales (K Units), Revenue (\$

Million), Price (USD/Unit) and Gross Margin (2019-2024)

Table 131. Fido Masks Co., Ltd Main Business

Table 132. Fido Masks Co., Ltd Latest Developments

Table 133. Ho Cheng Enterprise Basic Information, Disposable Respirators

Manufacturing Base, Sales Area and Its Competitors

Table 134. Ho Cheng Enterprise Disposable Respirators Product Portfolios and Specifications

Table 135. Ho Cheng Enterprise Disposable Respirators Sales (K Units), Revenue (\$

Million), Price (USD/Unit) and Gross Margin (2019-2024)

Table 136. Ho Cheng Enterprise Main Business

Table 137. Ho Cheng Enterprise Latest Developments

Table 138. Miller Basic Information, Disposable Respirators Manufacturing Base, Sales Area and Its Competitors

Table 139. Miller Disposable Respirators Product Portfolios and Specifications

Table 140. Miller Disposable Respirators Sales (K Units), Revenue (\$ Million), Price (USD/Unit) and Gross Margin (2019-2024)

Table 141. Miller Main Business

Table 142. Miller Latest Developments

Table 143. Condor Protective Gear Basic Information, Disposable Respirators

Manufacturing Base, Sales Area and Its Competitors

Table 144. Condor Protective Gear Disposable Respirators Product Portfolios and Specifications

Table 145. Condor Protective Gear Disposable Respirators Sales (K Units), Revenue (\$

Million), Price (USD/Unit) and Gross Margin (2019-2024)

Table 146. Condor Protective Gear Main Business

Table 147. Condor Protective Gear Latest Developments

Table 148. Hospeco Basic Information, Disposable Respirators Manufacturing Base,

Sales Area and Its Competitors

Table 149. Hospeco Disposable Respirators Product Portfolios and Specifications

Table 150. Hospeco Disposable Respirators Sales (K Units), Revenue (\$ Million), Price

(USD/Unit) and Gross Margin (2019-2024)

Table 151. Hospeco Main Business

Table 152. Hospeco Latest Developments

Table 153. Impact Basic Information, Disposable Respirators Manufacturing Base,

Sales Area and Its Competitors

Table 154. Impact Disposable Respirators Product Portfolios and Specifications

Table 155. Impact Disposable Respirators Sales (K Units), Revenue (\$ Million), Price



(USD/Unit) and Gross Margin (2019-2024)

Table 156. Impact Main Business

Table 157. Impact Latest Developments

Table 158. SAS Safety Corp Basic Information, Disposable Respirators Manufacturing

Base, Sales Area and Its Competitors

Table 159. SAS Safety Corp Disposable Respirators Product Portfolios and

Specifications

Table 160. SAS Safety Corp Disposable Respirators Sales (K Units), Revenue (\$

Million), Price (USD/Unit) and Gross Margin (2019-2024)

Table 161. SAS Safety Corp Main Business

Table 162. SAS Safety Corp Latest Developments



List Of Figures

LIST OF FIGURES

- Figure 1. Picture of Disposable Respirators
- Figure 2. Disposable Respirators Report Years Considered
- Figure 3. Research Objectives
- Figure 4. Research Methodology
- Figure 5. Research Process and Data Source
- Figure 6. Global Disposable Respirators Sales Growth Rate 2019-2030 (K Units)
- Figure 7. Global Disposable Respirators Revenue Growth Rate 2019-2030 (\$ Millions)
- Figure 8. Disposable Respirators Sales by Region (2019, 2023 & 2030) & (\$ Millions)
- Figure 9. Product Picture of N100
- Figure 10. Product Picture of N99
- Figure 11. Product Picture of N95
- Figure 12. Product Picture of P100
- Figure 13. Product Picture of P95
- Figure 14. Product Picture of R95
- Figure 15. Product Picture of Other
- Figure 16. Global Disposable Respirators Sales Market Share by Type in 2023
- Figure 17. Global Disposable Respirators Revenue Market Share by Type (2019-2024)
- Figure 18. Disposable Respirators Consumed in Medical Industry
- Figure 19. Global Disposable Respirators Market: Medical Industry (2019-2024) & (K Units)
- Figure 20. Disposable Respirators Consumed in Food Industry
- Figure 21. Global Disposable Respirators Market: Food Industry (2019-2024) & (K Units)
- Figure 22. Disposable Respirators Consumed in Agricultural
- Figure 23. Global Disposable Respirators Market: Agricultural (2019-2024) & (K Units)
- Figure 24. Disposable Respirators Consumed in Industrial
- Figure 25. Global Disposable Respirators Market: Industrial (2019-2024) & (K Units)
- Figure 26. Disposable Respirators Consumed in Other
- Figure 27. Global Disposable Respirators Market: Other (2019-2024) & (K Units)
- Figure 28. Global Disposable Respirators Sales Market Share by Application (2023)
- Figure 29. Global Disposable Respirators Revenue Market Share by Application in 2023
- Figure 30. Disposable Respirators Sales Market by Company in 2023 (K Units)
- Figure 31. Global Disposable Respirators Sales Market Share by Company in 2023
- Figure 32. Disposable Respirators Revenue Market by Company in 2023 (\$ Million)
- Figure 33. Global Disposable Respirators Revenue Market Share by Company in 2023



- Figure 34. Global Disposable Respirators Sales Market Share by Geographic Region (2019-2024)
- Figure 35. Global Disposable Respirators Revenue Market Share by Geographic Region in 2023
- Figure 36. Americas Disposable Respirators Sales 2019-2024 (K Units)
- Figure 37. Americas Disposable Respirators Revenue 2019-2024 (\$ Millions)
- Figure 38. APAC Disposable Respirators Sales 2019-2024 (K Units)
- Figure 39. APAC Disposable Respirators Revenue 2019-2024 (\$ Millions)
- Figure 40. Europe Disposable Respirators Sales 2019-2024 (K Units)
- Figure 41. Europe Disposable Respirators Revenue 2019-2024 (\$ Millions)
- Figure 42. Middle East & Africa Disposable Respirators Sales 2019-2024 (K Units)
- Figure 43. Middle East & Africa Disposable Respirators Revenue 2019-2024 (\$ Millions)
- Figure 44. Americas Disposable Respirators Sales Market Share by Country in 2023
- Figure 45. Americas Disposable Respirators Revenue Market Share by Country in 2023
- Figure 46. Americas Disposable Respirators Sales Market Share by Type (2019-2024)
- Figure 47. Americas Disposable Respirators Sales Market Share by Application (2019-2024)
- Figure 48. United States Disposable Respirators Revenue Growth 2019-2024 (\$ Millions)
- Figure 49. Canada Disposable Respirators Revenue Growth 2019-2024 (\$ Millions)
- Figure 50. Mexico Disposable Respirators Revenue Growth 2019-2024 (\$ Millions)
- Figure 51. Brazil Disposable Respirators Revenue Growth 2019-2024 (\$ Millions)
- Figure 52. APAC Disposable Respirators Sales Market Share by Region in 2023
- Figure 53. APAC Disposable Respirators Revenue Market Share by Regions in 2023
- Figure 54. APAC Disposable Respirators Sales Market Share by Type (2019-2024)
- Figure 55. APAC Disposable Respirators Sales Market Share by Application (2019-2024)
- Figure 56. China Disposable Respirators Revenue Growth 2019-2024 (\$ Millions)
- Figure 57. Japan Disposable Respirators Revenue Growth 2019-2024 (\$ Millions)
- Figure 58. South Korea Disposable Respirators Revenue Growth 2019-2024 (\$ Millions)
- Figure 59. Southeast Asia Disposable Respirators Revenue Growth 2019-2024 (\$ Millions)
- Figure 60. India Disposable Respirators Revenue Growth 2019-2024 (\$ Millions)
- Figure 61. Australia Disposable Respirators Revenue Growth 2019-2024 (\$ Millions)
- Figure 62. China Taiwan Disposable Respirators Revenue Growth 2019-2024 (\$ Millions)
- Figure 63. Europe Disposable Respirators Sales Market Share by Country in 2023
- Figure 64. Europe Disposable Respirators Revenue Market Share by Country in 2023
- Figure 65. Europe Disposable Respirators Sales Market Share by Type (2019-2024)



- Figure 66. Europe Disposable Respirators Sales Market Share by Application (2019-2024)
- Figure 67. Germany Disposable Respirators Revenue Growth 2019-2024 (\$ Millions)
- Figure 68. France Disposable Respirators Revenue Growth 2019-2024 (\$ Millions)
- Figure 69. UK Disposable Respirators Revenue Growth 2019-2024 (\$ Millions)
- Figure 70. Italy Disposable Respirators Revenue Growth 2019-2024 (\$ Millions)
- Figure 71. Russia Disposable Respirators Revenue Growth 2019-2024 (\$ Millions)
- Figure 72. Middle East & Africa Disposable Respirators Sales Market Share by Country in 2023
- Figure 73. Middle East & Africa Disposable Respirators Revenue Market Share by Country in 2023
- Figure 74. Middle East & Africa Disposable Respirators Sales Market Share by Type (2019-2024)
- Figure 75. Middle East & Africa Disposable Respirators Sales Market Share by Application (2019-2024)
- Figure 76. Egypt Disposable Respirators Revenue Growth 2019-2024 (\$ Millions)
- Figure 77. South Africa Disposable Respirators Revenue Growth 2019-2024 (\$ Millions)
- Figure 78. Israel Disposable Respirators Revenue Growth 2019-2024 (\$ Millions)
- Figure 79. Turkey Disposable Respirators Revenue Growth 2019-2024 (\$ Millions)
- Figure 80. GCC Country Disposable Respirators Revenue Growth 2019-2024 (\$ Millions)
- Figure 81. Manufacturing Cost Structure Analysis of Disposable Respirators in 2023
- Figure 82. Manufacturing Process Analysis of Disposable Respirators
- Figure 83. Industry Chain Structure of Disposable Respirators
- Figure 84. Channels of Distribution
- Figure 85. Global Disposable Respirators Sales Market Forecast by Region (2025-2030)
- Figure 86. Global Disposable Respirators Revenue Market Share Forecast by Region (2025-2030)
- Figure 87. Global Disposable Respirators Sales Market Share Forecast by Type (2025-2030)
- Figure 88. Global Disposable Respirators Revenue Market Share Forecast by Type (2025-2030)
- Figure 89. Global Disposable Respirators Sales Market Share Forecast by Application (2025-2030)
- Figure 90. Global Disposable Respirators Revenue Market Share Forecast by Application (2025-2030)



I would like to order

Product name: Global Disposable Respirators Market Growth 2024-2030 Product link: https://marketpublishers.com/r/G8CBB2658D78EN.html

Price: US\$ 3,660.00 (Single User License / Electronic Delivery)

If you want to order Corporate License or Hard Copy, please, contact our Customer

Service:

info@marketpublishers.com

Payment

Eirot nomo:

To pay by Credit Card (Visa, MasterCard, American Express, PayPal), please, click button on product page https://marketpublishers.com/r/G8CBB2658D78EN.html

To pay by Wire Transfer, please, fill in your contact details in the form below:

riist iiaiiie.	
Last name:	
Email:	
Company:	
Address:	
City:	
Zip code:	
Country:	
Tel:	
Fax:	
Your message:	
	**All fields are required
	Custumer signature

Please, note that by ordering from marketpublishers.com you are agreeing to our Terms & Conditions at https://marketpublishers.com/docs/terms.html

To place an order via fax simply print this form, fill in the information below and fax the completed form to +44 20 7900 3970