

Global Disposable Nitrile Gloves Market Growth 2024-2030

https://marketpublishers.com/r/G576A5E03ECEN.html

Date: March 2024

Pages: 118

Price: US\$ 3,660.00 (Single User License)

ID: G576A5E03ECEN

Abstracts

The report requires updating with new data and is sent in 48 hours after order is placed.

According to our LPI (LP Information) latest study, the global Disposable Nitrile Gloves market size was valued at US\$ 4813.2 million in 2023. With growing demand in downstream market, the Disposable Nitrile Gloves is forecast to a readjusted size of US\$ 5717.3 million by 2030 with a CAGR of 2.5% during review period.

The research report highlights the growth potential of the global Disposable Nitrile Gloves market. Disposable Nitrile Gloves are expected to show stable growth in the future market. However, product differentiation, reducing costs, and supply chain optimization remain crucial for the widespread adoption of Disposable Nitrile Gloves. Market players need to invest in research and development, forge strategic partnerships, and align their offerings with evolving consumer preferences to capitalize on the immense opportunities presented by the Disposable Nitrile Gloves market.

Key Features:

The report on Disposable Nitrile Gloves market reflects various aspects and provide valuable insights into the industry.

Market Size and Growth: The research report provide an overview of the current size and growth of the Disposable Nitrile Gloves market. It may include historical data, market segmentation by Type (e.g., Powder-Free Disposable Nitrile Gloves, Powdered Disposable Nitrile Gloves), and regional breakdowns.

Market Drivers and Challenges: The report can identify and analyse the factors driving



the growth of the Disposable Nitrile Gloves market, such as government regulations, environmental concerns, technological advancements, and changing consumer preferences. It can also highlight the challenges faced by the industry, including infrastructure limitations, range anxiety, and high upfront costs.

Competitive Landscape: The research report provides analysis of the competitive landscape within the Disposable Nitrile Gloves market. It includes profiles of key players, their market share, strategies, and product offerings. The report can also highlight emerging players and their potential impact on the market.

Technological Developments: The research report can delve into the latest technological developments in the Disposable Nitrile Gloves industry. This include advancements in Disposable Nitrile Gloves technology, Disposable Nitrile Gloves new entrants, Disposable Nitrile Gloves new investment, and other innovations that are shaping the future of Disposable Nitrile Gloves.

Downstream Procumbent Preference: The report can shed light on customer procumbent behaviour and adoption trends in the Disposable Nitrile Gloves market. It includes factors influencing customer 'purchasing decisions, preferences for Disposable Nitrile Gloves product.

Government Policies and Incentives: The research report analyse the impact of government policies and incentives on the Disposable Nitrile Gloves market. This may include an assessment of regulatory frameworks, subsidies, tax incentives, and other measures aimed at promoting Disposable Nitrile Gloves market. The report also evaluates the effectiveness of these policies in driving market growth.

Environmental Impact and Sustainability: The research report assess the environmental impact and sustainability aspects of the Disposable Nitrile Gloves market.

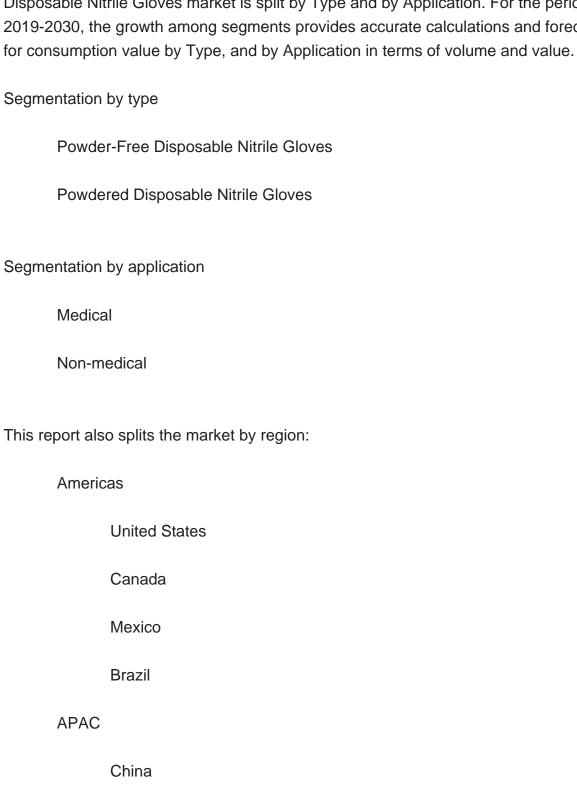
Market Forecasts and Future Outlook: Based on the analysis conducted, the research report provide market forecasts and outlook for the Disposable Nitrile Gloves industry. This includes projections of market size, growth rates, regional trends, and predictions on technological advancements and policy developments.

Recommendations and Opportunities: The report conclude with recommendations for industry stakeholders, policymakers, and investors. It highlights potential opportunities for market players to capitalize on emerging trends, overcome challenges, and contribute to the growth and development of the Disposable Nitrile Gloves market.



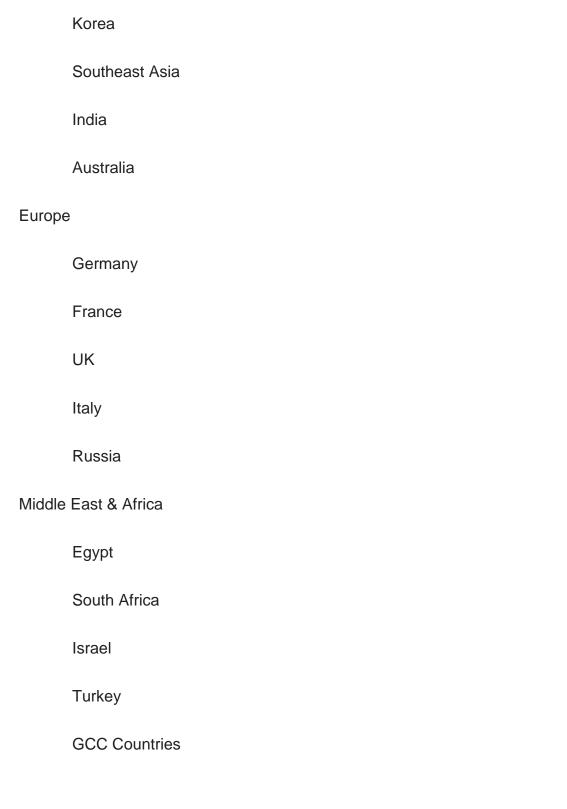
Market Segmentation:

Disposable Nitrile Gloves market is split by Type and by Application. For the period 2019-2030, the growth among segments provides accurate calculations and forecasts



Japan

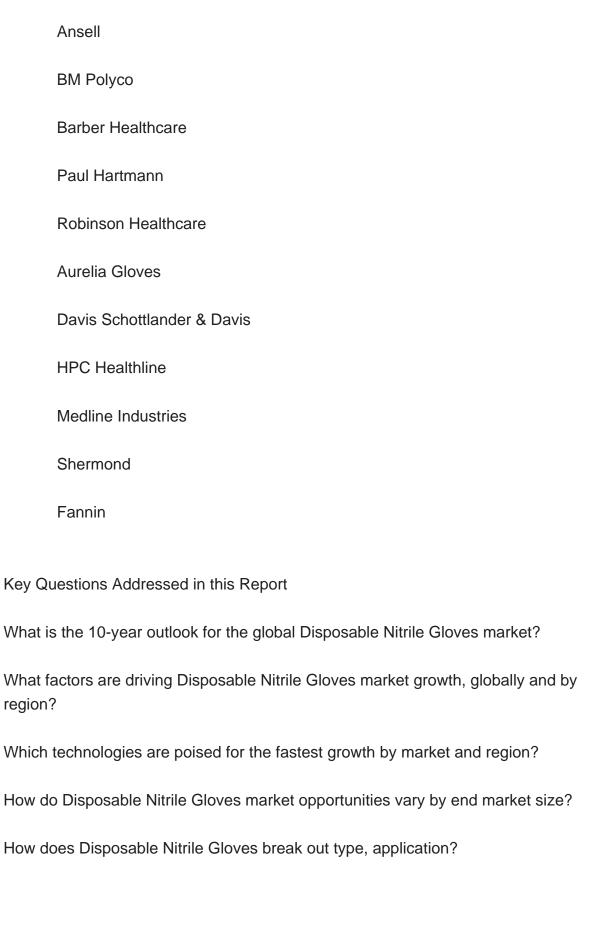




The below companies that are profiled have been selected based on inputs gathered from primary experts and analyzing the company's coverage, product portfolio, its market penetration.

Unigloves







Contents

1 SCOPE OF THE REPORT

- 1.1 Market Introduction
- 1.2 Years Considered
- 1.3 Research Objectives
- 1.4 Market Research Methodology
- 1.5 Research Process and Data Source
- 1.6 Economic Indicators
- 1.7 Currency Considered
- 1.8 Market Estimation Caveats

2 EXECUTIVE SUMMARY

- 2.1 World Market Overview
- 2.1.1 Global Disposable Nitrile Gloves Annual Sales 2019-2030
- 2.1.2 World Current & Future Analysis for Disposable Nitrile Gloves by Geographic Region, 2019, 2023 & 2030
- 2.1.3 World Current & Future Analysis for Disposable Nitrile Gloves by Country/Region, 2019, 2023 & 2030
- 2.2 Disposable Nitrile Gloves Segment by Type
 - 2.2.1 Powder-Free Disposable Nitrile Gloves
 - 2.2.2 Powdered Disposable Nitrile Gloves
- 2.3 Disposable Nitrile Gloves Sales by Type
 - 2.3.1 Global Disposable Nitrile Gloves Sales Market Share by Type (2019-2024)
- 2.3.2 Global Disposable Nitrile Gloves Revenue and Market Share by Type (2019-2024)
- 2.3.3 Global Disposable Nitrile Gloves Sale Price by Type (2019-2024)
- 2.4 Disposable Nitrile Gloves Segment by Application
 - 2.4.1 Medical
 - 2.4.2 Non-medical
- 2.5 Disposable Nitrile Gloves Sales by Application
 - 2.5.1 Global Disposable Nitrile Gloves Sale Market Share by Application (2019-2024)
- 2.5.2 Global Disposable Nitrile Gloves Revenue and Market Share by Application (2019-2024)
 - 2.5.3 Global Disposable Nitrile Gloves Sale Price by Application (2019-2024)

3 GLOBAL DISPOSABLE NITRILE GLOVES BY COMPANY



- 3.1 Global Disposable Nitrile Gloves Breakdown Data by Company
 - 3.1.1 Global Disposable Nitrile Gloves Annual Sales by Company (2019-2024)
- 3.1.2 Global Disposable Nitrile Gloves Sales Market Share by Company (2019-2024)
- 3.2 Global Disposable Nitrile Gloves Annual Revenue by Company (2019-2024)
 - 3.2.1 Global Disposable Nitrile Gloves Revenue by Company (2019-2024)
- 3.2.2 Global Disposable Nitrile Gloves Revenue Market Share by Company (2019-2024)
- 3.3 Global Disposable Nitrile Gloves Sale Price by Company
- 3.4 Key Manufacturers Disposable Nitrile Gloves Producing Area Distribution, Sales Area, Product Type
 - 3.4.1 Key Manufacturers Disposable Nitrile Gloves Product Location Distribution
 - 3.4.2 Players Disposable Nitrile Gloves Products Offered
- 3.5 Market Concentration Rate Analysis
 - 3.5.1 Competition Landscape Analysis
 - 3.5.2 Concentration Ratio (CR3, CR5 and CR10) & (2019-2024)
- 3.6 New Products and Potential Entrants
- 3.7 Mergers & Acquisitions, Expansion

4 WORLD HISTORIC REVIEW FOR DISPOSABLE NITRILE GLOVES BY GEOGRAPHIC REGION

- 4.1 World Historic Disposable Nitrile Gloves Market Size by Geographic Region (2019-2024)
- 4.1.1 Global Disposable Nitrile Gloves Annual Sales by Geographic Region (2019-2024)
- 4.1.2 Global Disposable Nitrile Gloves Annual Revenue by Geographic Region (2019-2024)
- 4.2 World Historic Disposable Nitrile Gloves Market Size by Country/Region (2019-2024)
- 4.2.1 Global Disposable Nitrile Gloves Annual Sales by Country/Region (2019-2024)
- 4.2.2 Global Disposable Nitrile Gloves Annual Revenue by Country/Region (2019-2024)
- 4.3 Americas Disposable Nitrile Gloves Sales Growth
- 4.4 APAC Disposable Nitrile Gloves Sales Growth
- 4.5 Europe Disposable Nitrile Gloves Sales Growth
- 4.6 Middle East & Africa Disposable Nitrile Gloves Sales Growth

5 AMERICAS



- 5.1 Americas Disposable Nitrile Gloves Sales by Country
 - 5.1.1 Americas Disposable Nitrile Gloves Sales by Country (2019-2024)
 - 5.1.2 Americas Disposable Nitrile Gloves Revenue by Country (2019-2024)
- 5.2 Americas Disposable Nitrile Gloves Sales by Type
- 5.3 Americas Disposable Nitrile Gloves Sales by Application
- 5.4 United States
- 5.5 Canada
- 5.6 Mexico
- 5.7 Brazil

6 APAC

- 6.1 APAC Disposable Nitrile Gloves Sales by Region
 - 6.1.1 APAC Disposable Nitrile Gloves Sales by Region (2019-2024)
 - 6.1.2 APAC Disposable Nitrile Gloves Revenue by Region (2019-2024)
- 6.2 APAC Disposable Nitrile Gloves Sales by Type
- 6.3 APAC Disposable Nitrile Gloves Sales by Application
- 6.4 China
- 6.5 Japan
- 6.6 South Korea
- 6.7 Southeast Asia
- 6.8 India
- 6.9 Australia
- 6.10 China Taiwan

7 EUROPE

- 7.1 Europe Disposable Nitrile Gloves by Country
 - 7.1.1 Europe Disposable Nitrile Gloves Sales by Country (2019-2024)
- 7.1.2 Europe Disposable Nitrile Gloves Revenue by Country (2019-2024)
- 7.2 Europe Disposable Nitrile Gloves Sales by Type
- 7.3 Europe Disposable Nitrile Gloves Sales by Application
- 7.4 Germany
- 7.5 France
- 7.6 UK
- 7.7 Italy
- 7.8 Russia



8 MIDDLE EAST & AFRICA

- 8.1 Middle East & Africa Disposable Nitrile Gloves by Country
 - 8.1.1 Middle East & Africa Disposable Nitrile Gloves Sales by Country (2019-2024)
 - 8.1.2 Middle East & Africa Disposable Nitrile Gloves Revenue by Country (2019-2024)
- 8.2 Middle East & Africa Disposable Nitrile Gloves Sales by Type
- 8.3 Middle East & Africa Disposable Nitrile Gloves Sales by Application
- 8.4 Egypt
- 8.5 South Africa
- 8.6 Israel
- 8.7 Turkey
- 8.8 GCC Countries

9 MARKET DRIVERS, CHALLENGES AND TRENDS

- 9.1 Market Drivers & Growth Opportunities
- 9.2 Market Challenges & Risks
- 9.3 Industry Trends

10 MANUFACTURING COST STRUCTURE ANALYSIS

- 10.1 Raw Material and Suppliers
- 10.2 Manufacturing Cost Structure Analysis of Disposable Nitrile Gloves
- 10.3 Manufacturing Process Analysis of Disposable Nitrile Gloves
- 10.4 Industry Chain Structure of Disposable Nitrile Gloves

11 MARKETING, DISTRIBUTORS AND CUSTOMER

- 11.1 Sales Channel
 - 11.1.1 Direct Channels
 - 11.1.2 Indirect Channels
- 11.2 Disposable Nitrile Gloves Distributors
- 11.3 Disposable Nitrile Gloves Customer

12 WORLD FORECAST REVIEW FOR DISPOSABLE NITRILE GLOVES BY GEOGRAPHIC REGION

- 12.1 Global Disposable Nitrile Gloves Market Size Forecast by Region
- 12.1.1 Global Disposable Nitrile Gloves Forecast by Region (2025-2030)



- 12.1.2 Global Disposable Nitrile Gloves Annual Revenue Forecast by Region (2025-2030)
- 12.2 Americas Forecast by Country
- 12.3 APAC Forecast by Region
- 12.4 Europe Forecast by Country
- 12.5 Middle East & Africa Forecast by Country
- 12.6 Global Disposable Nitrile Gloves Forecast by Type
- 12.7 Global Disposable Nitrile Gloves Forecast by Application

13 KEY PLAYERS ANALYSIS

- 13.1 Unigloves
 - 13.1.1 Unigloves Company Information
 - 13.1.2 Unigloves Disposable Nitrile Gloves Product Portfolios and Specifications
- 13.1.3 Unigloves Disposable Nitrile Gloves Sales, Revenue, Price and Gross Margin (2019-2024)
 - 13.1.4 Unigloves Main Business Overview
 - 13.1.5 Unigloves Latest Developments
- 13.2 Ansell
 - 13.2.1 Ansell Company Information
 - 13.2.2 Ansell Disposable Nitrile Gloves Product Portfolios and Specifications
- 13.2.3 Ansell Disposable Nitrile Gloves Sales, Revenue, Price and Gross Margin (2019-2024)
 - 13.2.4 Ansell Main Business Overview
 - 13.2.5 Ansell Latest Developments
- 13.3 BM Polyco
 - 13.3.1 BM Polyco Company Information
 - 13.3.2 BM Polyco Disposable Nitrile Gloves Product Portfolios and Specifications
- 13.3.3 BM Polyco Disposable Nitrile Gloves Sales, Revenue, Price and Gross Margin (2019-2024)
 - 13.3.4 BM Polyco Main Business Overview
 - 13.3.5 BM Polyco Latest Developments
- 13.4 Barber Healthcare
 - 13.4.1 Barber Healthcare Company Information
 - 13.4.2 Barber Healthcare Disposable Nitrile Gloves Product Portfolios and

Specifications

- 13.4.3 Barber Healthcare Disposable Nitrile Gloves Sales, Revenue, Price and Gross Margin (2019-2024)
 - 13.4.4 Barber Healthcare Main Business Overview



- 13.4.5 Barber Healthcare Latest Developments
- 13.5 Paul Hartmann
 - 13.5.1 Paul Hartmann Company Information
 - 13.5.2 Paul Hartmann Disposable Nitrile Gloves Product Portfolios and Specifications
- 13.5.3 Paul Hartmann Disposable Nitrile Gloves Sales, Revenue, Price and Gross Margin (2019-2024)
 - 13.5.4 Paul Hartmann Main Business Overview
 - 13.5.5 Paul Hartmann Latest Developments
- 13.6 Robinson Healthcare
- 13.6.1 Robinson Healthcare Company Information
- 13.6.2 Robinson Healthcare Disposable Nitrile Gloves Product Portfolios and Specifications
- 13.6.3 Robinson Healthcare Disposable Nitrile Gloves Sales, Revenue, Price and Gross Margin (2019-2024)
 - 13.6.4 Robinson Healthcare Main Business Overview
 - 13.6.5 Robinson Healthcare Latest Developments
- 13.7 Aurelia Gloves
 - 13.7.1 Aurelia Gloves Company Information
 - 13.7.2 Aurelia Gloves Disposable Nitrile Gloves Product Portfolios and Specifications
- 13.7.3 Aurelia Gloves Disposable Nitrile Gloves Sales, Revenue, Price and Gross Margin (2019-2024)
 - 13.7.4 Aurelia Gloves Main Business Overview
 - 13.7.5 Aurelia Gloves Latest Developments
- 13.8 Davis Schottlander & Davis
 - 13.8.1 Davis Schottlander & Davis Company Information
- 13.8.2 Davis Schottlander & Davis Disposable Nitrile Gloves Product Portfolios and Specifications
- 13.8.3 Davis Schottlander & Davis Disposable Nitrile Gloves Sales, Revenue, Price and Gross Margin (2019-2024)
 - 13.8.4 Davis Schottlander & Davis Main Business Overview
 - 13.8.5 Davis Schottlander & Davis Latest Developments
- 13.9 HPC Healthline
 - 13.9.1 HPC Healthline Company Information
 - 13.9.2 HPC Healthline Disposable Nitrile Gloves Product Portfolios and Specifications
- 13.9.3 HPC Healthline Disposable Nitrile Gloves Sales, Revenue, Price and Gross Margin (2019-2024)
 - 13.9.4 HPC Healthline Main Business Overview
 - 13.9.5 HPC Healthline Latest Developments
- 13.10 Medline Industries



- 13.10.1 Medline Industries Company Information
- 13.10.2 Medline Industries Disposable Nitrile Gloves Product Portfolios and Specifications
- 13.10.3 Medline Industries Disposable Nitrile Gloves Sales, Revenue, Price and Gross Margin (2019-2024)
 - 13.10.4 Medline Industries Main Business Overview
 - 13.10.5 Medline Industries Latest Developments
- 13.11 Shermond
 - 13.11.1 Shermond Company Information
 - 13.11.2 Shermond Disposable Nitrile Gloves Product Portfolios and Specifications
- 13.11.3 Shermond Disposable Nitrile Gloves Sales, Revenue, Price and Gross Margin (2019-2024)
 - 13.11.4 Shermond Main Business Overview
 - 13.11.5 Shermond Latest Developments
- 13.12 Fannin
 - 13.12.1 Fannin Company Information
 - 13.12.2 Fannin Disposable Nitrile Gloves Product Portfolios and Specifications
- 13.12.3 Fannin Disposable Nitrile Gloves Sales, Revenue, Price and Gross Margin (2019-2024)
 - 13.12.4 Fannin Main Business Overview
 - 13.12.5 Fannin Latest Developments

14 RESEARCH FINDINGS AND CONCLUSION



List Of Tables

LIST OF TABLES

- Table 1. Disposable Nitrile Gloves Annual Sales CAGR by Geographic Region (2019, 2023 & 2030) & (\$ millions)
- Table 2. Disposable Nitrile Gloves Annual Sales CAGR by Country/Region (2019, 2023 & 2030) & (\$ millions)
- Table 3. Major Players of Powder-Free Disposable Nitrile Gloves
- Table 4. Major Players of Powdered Disposable Nitrile Gloves
- Table 5. Global Disposable Nitrile Gloves Sales by Type (2019-2024) & (K Units)
- Table 6. Global Disposable Nitrile Gloves Sales Market Share by Type (2019-2024)
- Table 7. Global Disposable Nitrile Gloves Revenue by Type (2019-2024) & (\$ million)
- Table 8. Global Disposable Nitrile Gloves Revenue Market Share by Type (2019-2024)
- Table 9. Global Disposable Nitrile Gloves Sale Price by Type (2019-2024) & (USD/Unit)
- Table 10. Global Disposable Nitrile Gloves Sales by Application (2019-2024) & (K Units)
- Table 11. Global Disposable Nitrile Gloves Sales Market Share by Application (2019-2024)
- Table 12. Global Disposable Nitrile Gloves Revenue by Application (2019-2024)
- Table 13. Global Disposable Nitrile Gloves Revenue Market Share by Application (2019-2024)
- Table 14. Global Disposable Nitrile Gloves Sale Price by Application (2019-2024) & (USD/Unit)
- Table 15. Global Disposable Nitrile Gloves Sales by Company (2019-2024) & (K Units)
- Table 16. Global Disposable Nitrile Gloves Sales Market Share by Company (2019-2024)
- Table 17. Global Disposable Nitrile Gloves Revenue by Company (2019-2024) (\$ Millions)
- Table 18. Global Disposable Nitrile Gloves Revenue Market Share by Company (2019-2024)
- Table 19. Global Disposable Nitrile Gloves Sale Price by Company (2019-2024) & (USD/Unit)
- Table 20. Key Manufacturers Disposable Nitrile Gloves Producing Area Distribution and Sales Area
- Table 21. Players Disposable Nitrile Gloves Products Offered
- Table 22. Disposable Nitrile Gloves Concentration Ratio (CR3, CR5 and CR10) & (2019-2024)
- Table 23. New Products and Potential Entrants
- Table 24. Mergers & Acquisitions, Expansion



- Table 25. Global Disposable Nitrile Gloves Sales by Geographic Region (2019-2024) & (K Units)
- Table 26. Global Disposable Nitrile Gloves Sales Market Share Geographic Region (2019-2024)
- Table 27. Global Disposable Nitrile Gloves Revenue by Geographic Region (2019-2024) & (\$ millions)
- Table 28. Global Disposable Nitrile Gloves Revenue Market Share by Geographic Region (2019-2024)
- Table 29. Global Disposable Nitrile Gloves Sales by Country/Region (2019-2024) & (K Units)
- Table 30. Global Disposable Nitrile Gloves Sales Market Share by Country/Region (2019-2024)
- Table 31. Global Disposable Nitrile Gloves Revenue by Country/Region (2019-2024) & (\$ millions)
- Table 32. Global Disposable Nitrile Gloves Revenue Market Share by Country/Region (2019-2024)
- Table 33. Americas Disposable Nitrile Gloves Sales by Country (2019-2024) & (K Units)
- Table 34. Americas Disposable Nitrile Gloves Sales Market Share by Country (2019-2024)
- Table 35. Americas Disposable Nitrile Gloves Revenue by Country (2019-2024) & (\$ Millions)
- Table 36. Americas Disposable Nitrile Gloves Revenue Market Share by Country (2019-2024)
- Table 37. Americas Disposable Nitrile Gloves Sales by Type (2019-2024) & (K Units)
- Table 38. Americas Disposable Nitrile Gloves Sales by Application (2019-2024) & (K Units)
- Table 39. APAC Disposable Nitrile Gloves Sales by Region (2019-2024) & (K Units)
- Table 40. APAC Disposable Nitrile Gloves Sales Market Share by Region (2019-2024)
- Table 41. APAC Disposable Nitrile Gloves Revenue by Region (2019-2024) & (\$ Millions)
- Table 42. APAC Disposable Nitrile Gloves Revenue Market Share by Region (2019-2024)
- Table 43. APAC Disposable Nitrile Gloves Sales by Type (2019-2024) & (K Units)
- Table 44. APAC Disposable Nitrile Gloves Sales by Application (2019-2024) & (K Units)
- Table 45. Europe Disposable Nitrile Gloves Sales by Country (2019-2024) & (K Units)
- Table 46. Europe Disposable Nitrile Gloves Sales Market Share by Country (2019-2024)
- Table 47. Europe Disposable Nitrile Gloves Revenue by Country (2019-2024) & (\$ Millions)



- Table 48. Europe Disposable Nitrile Gloves Revenue Market Share by Country (2019-2024)
- Table 49. Europe Disposable Nitrile Gloves Sales by Type (2019-2024) & (K Units)
- Table 50. Europe Disposable Nitrile Gloves Sales by Application (2019-2024) & (K Units)
- Table 51. Middle East & Africa Disposable Nitrile Gloves Sales by Country (2019-2024) & (K Units)
- Table 52. Middle East & Africa Disposable Nitrile Gloves Sales Market Share by Country (2019-2024)
- Table 53. Middle East & Africa Disposable Nitrile Gloves Revenue by Country (2019-2024) & (\$ Millions)
- Table 54. Middle East & Africa Disposable Nitrile Gloves Revenue Market Share by Country (2019-2024)
- Table 55. Middle East & Africa Disposable Nitrile Gloves Sales by Type (2019-2024) & (K Units)
- Table 56. Middle East & Africa Disposable Nitrile Gloves Sales by Application (2019-2024) & (K Units)
- Table 57. Key Market Drivers & Growth Opportunities of Disposable Nitrile Gloves
- Table 58. Key Market Challenges & Risks of Disposable Nitrile Gloves
- Table 59. Key Industry Trends of Disposable Nitrile Gloves
- Table 60. Disposable Nitrile Gloves Raw Material
- Table 61. Key Suppliers of Raw Materials
- Table 62. Disposable Nitrile Gloves Distributors List
- Table 63. Disposable Nitrile Gloves Customer List
- Table 64. Global Disposable Nitrile Gloves Sales Forecast by Region (2025-2030) & (K Units)
- Table 65. Global Disposable Nitrile Gloves Revenue Forecast by Region (2025-2030) & (\$ millions)
- Table 66. Americas Disposable Nitrile Gloves Sales Forecast by Country (2025-2030) & (K Units)
- Table 67. Americas Disposable Nitrile Gloves Revenue Forecast by Country (2025-2030) & (\$ millions)
- Table 68. APAC Disposable Nitrile Gloves Sales Forecast by Region (2025-2030) & (K Units)
- Table 69. APAC Disposable Nitrile Gloves Revenue Forecast by Region (2025-2030) & (\$ millions)
- Table 70. Europe Disposable Nitrile Gloves Sales Forecast by Country (2025-2030) & (K Units)
- Table 71. Europe Disposable Nitrile Gloves Revenue Forecast by Country (2025-2030)



& (\$ millions)

Table 72. Middle East & Africa Disposable Nitrile Gloves Sales Forecast by Country (2025-2030) & (K Units)

Table 73. Middle East & Africa Disposable Nitrile Gloves Revenue Forecast by Country (2025-2030) & (\$ millions)

Table 74. Global Disposable Nitrile Gloves Sales Forecast by Type (2025-2030) & (K Units)

Table 75. Global Disposable Nitrile Gloves Revenue Forecast by Type (2025-2030) & (\$ Millions)

Table 76. Global Disposable Nitrile Gloves Sales Forecast by Application (2025-2030) & (K Units)

Table 77. Global Disposable Nitrile Gloves Revenue Forecast by Application (2025-2030) & (\$ Millions)

Table 78. Unigloves Basic Information, Disposable Nitrile Gloves Manufacturing Base, Sales Area and Its Competitors

Table 79. Unigloves Disposable Nitrile Gloves Product Portfolios and Specifications

Table 80. Unigloves Disposable Nitrile Gloves Sales (K Units), Revenue (\$ Million),

Price (USD/Unit) and Gross Margin (2019-2024)

Table 81. Unigloves Main Business

Table 82. Unigloves Latest Developments

Table 83. Ansell Basic Information, Disposable Nitrile Gloves Manufacturing Base,

Sales Area and Its Competitors

Table 84. Ansell Disposable Nitrile Gloves Product Portfolios and Specifications

Table 85. Ansell Disposable Nitrile Gloves Sales (K Units), Revenue (\$ Million), Price (USD/Unit) and Gross Margin (2019-2024)

Table 86. Ansell Main Business

Table 87. Ansell Latest Developments

Table 88. BM Polyco Basic Information, Disposable Nitrile Gloves Manufacturing Base,

Sales Area and Its Competitors

Table 89. BM Polyco Disposable Nitrile Gloves Product Portfolios and Specifications

Table 90. BM Polyco Disposable Nitrile Gloves Sales (K Units), Revenue (\$ Million),

Price (USD/Unit) and Gross Margin (2019-2024)

Table 91. BM Polyco Main Business

Table 92. BM Polyco Latest Developments

Table 93. Barber Healthcare Basic Information, Disposable Nitrile Gloves Manufacturing

Base, Sales Area and Its Competitors

Table 94. Barber Healthcare Disposable Nitrile Gloves Product Portfolios and Specifications

Table 95. Barber Healthcare Disposable Nitrile Gloves Sales (K Units), Revenue (\$



Million), Price (USD/Unit) and Gross Margin (2019-2024)

Table 96. Barber Healthcare Main Business

Table 97. Barber Healthcare Latest Developments

Table 98. Paul Hartmann Basic Information, Disposable Nitrile Gloves Manufacturing

Base, Sales Area and Its Competitors

Table 99. Paul Hartmann Disposable Nitrile Gloves Product Portfolios and Specifications

Table 100. Paul Hartmann Disposable Nitrile Gloves Sales (K Units), Revenue (\$

Million), Price (USD/Unit) and Gross Margin (2019-2024)

Table 101. Paul Hartmann Main Business

Table 102. Paul Hartmann Latest Developments

Table 103. Robinson Healthcare Basic Information, Disposable Nitrile Gloves

Manufacturing Base, Sales Area and Its Competitors

Table 104. Robinson Healthcare Disposable Nitrile Gloves Product Portfolios and Specifications

Table 105. Robinson Healthcare Disposable Nitrile Gloves Sales (K Units), Revenue (\$

Million), Price (USD/Unit) and Gross Margin (2019-2024)

Table 106. Robinson Healthcare Main Business

Table 107. Robinson Healthcare Latest Developments

Table 108. Aurelia Gloves Basic Information, Disposable Nitrile Gloves Manufacturing

Base, Sales Area and Its Competitors

Table 109. Aurelia Gloves Disposable Nitrile Gloves Product Portfolios and Specifications

Table 110. Aurelia Gloves Disposable Nitrile Gloves Sales (K Units), Revenue (\$

Million), Price (USD/Unit) and Gross Margin (2019-2024)

Table 111. Aurelia Gloves Main Business

Table 112. Aurelia Gloves Latest Developments

Table 113. Davis Schottlander & Davis Basic Information, Disposable Nitrile Gloves

Manufacturing Base, Sales Area and Its Competitors

Table 114. Davis Schottlander & Davis Disposable Nitrile Gloves Product Portfolios and Specifications

Table 115. Davis Schottlander & Davis Disposable Nitrile Gloves Sales (K Units),

Revenue (\$ Million), Price (USD/Unit) and Gross Margin (2019-2024)

Table 116. Davis Schottlander & Davis Main Business

Table 117. Davis Schottlander & Davis Latest Developments

Table 118. HPC Healthline Basic Information, Disposable Nitrile Gloves Manufacturing

Base, Sales Area and Its Competitors

Table 119. HPC Healthline Disposable Nitrile Gloves Product Portfolios and Specifications



Table 120. HPC Healthline Disposable Nitrile Gloves Sales (K Units), Revenue (\$

Million), Price (USD/Unit) and Gross Margin (2019-2024)

Table 121. HPC Healthline Main Business

Table 122. HPC Healthline Latest Developments

Table 123. Medline Industries Basic Information, Disposable Nitrile Gloves

Manufacturing Base, Sales Area and Its Competitors

Table 124. Medline Industries Disposable Nitrile Gloves Product Portfolios and

Specifications

Table 125. Medline Industries Disposable Nitrile Gloves Sales (K Units), Revenue (\$

Million), Price (USD/Unit) and Gross Margin (2019-2024)

Table 126. Medline Industries Main Business

Table 127. Medline Industries Latest Developments

Table 128. Shermond Basic Information, Disposable Nitrile Gloves Manufacturing Base,

Sales Area and Its Competitors

Table 129. Shermond Disposable Nitrile Gloves Product Portfolios and Specifications

Table 130. Shermond Disposable Nitrile Gloves Sales (K Units), Revenue (\$ Million),

Price (USD/Unit) and Gross Margin (2019-2024)

Table 131. Shermond Main Business

Table 132. Shermond Latest Developments

Table 133. Fannin Basic Information, Disposable Nitrile Gloves Manufacturing Base,

Sales Area and Its Competitors

Table 134. Fannin Disposable Nitrile Gloves Product Portfolios and Specifications

Table 135. Fannin Disposable Nitrile Gloves Sales (K Units), Revenue (\$ Million), Price

(USD/Unit) and Gross Margin (2019-2024)

Table 136. Fannin Main Business

Table 137. Fannin Latest Developments



List Of Figures

LIST OF FIGURES

- Figure 1. Picture of Disposable Nitrile Gloves
- Figure 2. Disposable Nitrile Gloves Report Years Considered
- Figure 3. Research Objectives
- Figure 4. Research Methodology
- Figure 5. Research Process and Data Source
- Figure 6. Global Disposable Nitrile Gloves Sales Growth Rate 2019-2030 (K Units)
- Figure 7. Global Disposable Nitrile Gloves Revenue Growth Rate 2019-2030 (\$ Millions)
- Figure 8. Disposable Nitrile Gloves Sales by Region (2019, 2023 & 2030) & (\$ Millions)
- Figure 9. Product Picture of Powder-Free Disposable Nitrile Gloves
- Figure 10. Product Picture of Powdered Disposable Nitrile Gloves
- Figure 11. Global Disposable Nitrile Gloves Sales Market Share by Type in 2023
- Figure 12. Global Disposable Nitrile Gloves Revenue Market Share by Type (2019-2024)
- Figure 13. Disposable Nitrile Gloves Consumed in Medical
- Figure 14. Global Disposable Nitrile Gloves Market: Medical (2019-2024) & (K Units)
- Figure 15. Disposable Nitrile Gloves Consumed in Non-medical
- Figure 16. Global Disposable Nitrile Gloves Market: Non-medical (2019-2024) & (K Units)
- Figure 17. Global Disposable Nitrile Gloves Sales Market Share by Application (2023)
- Figure 18. Global Disposable Nitrile Gloves Revenue Market Share by Application in 2023
- Figure 19. Disposable Nitrile Gloves Sales Market by Company in 2023 (K Units)
- Figure 20. Global Disposable Nitrile Gloves Sales Market Share by Company in 2023
- Figure 21. Disposable Nitrile Gloves Revenue Market by Company in 2023 (\$ Million)
- Figure 22. Global Disposable Nitrile Gloves Revenue Market Share by Company in 2023
- Figure 23. Global Disposable Nitrile Gloves Sales Market Share by Geographic Region (2019-2024)
- Figure 24. Global Disposable Nitrile Gloves Revenue Market Share by Geographic Region in 2023
- Figure 25. Americas Disposable Nitrile Gloves Sales 2019-2024 (K Units)
- Figure 26. Americas Disposable Nitrile Gloves Revenue 2019-2024 (\$ Millions)
- Figure 27. APAC Disposable Nitrile Gloves Sales 2019-2024 (K Units)
- Figure 28. APAC Disposable Nitrile Gloves Revenue 2019-2024 (\$ Millions)
- Figure 29. Europe Disposable Nitrile Gloves Sales 2019-2024 (K Units)



- Figure 30. Europe Disposable Nitrile Gloves Revenue 2019-2024 (\$ Millions)
- Figure 31. Middle East & Africa Disposable Nitrile Gloves Sales 2019-2024 (K Units)
- Figure 32. Middle East & Africa Disposable Nitrile Gloves Revenue 2019-2024 (\$ Millions)
- Figure 33. Americas Disposable Nitrile Gloves Sales Market Share by Country in 2023
- Figure 34. Americas Disposable Nitrile Gloves Revenue Market Share by Country in 2023
- Figure 35. Americas Disposable Nitrile Gloves Sales Market Share by Type (2019-2024)
- Figure 36. Americas Disposable Nitrile Gloves Sales Market Share by Application (2019-2024)
- Figure 37. United States Disposable Nitrile Gloves Revenue Growth 2019-2024 (\$ Millions)
- Figure 38. Canada Disposable Nitrile Gloves Revenue Growth 2019-2024 (\$ Millions)
- Figure 39. Mexico Disposable Nitrile Gloves Revenue Growth 2019-2024 (\$ Millions)
- Figure 40. Brazil Disposable Nitrile Gloves Revenue Growth 2019-2024 (\$ Millions)
- Figure 41. APAC Disposable Nitrile Gloves Sales Market Share by Region in 2023
- Figure 42. APAC Disposable Nitrile Gloves Revenue Market Share by Regions in 2023
- Figure 43. APAC Disposable Nitrile Gloves Sales Market Share by Type (2019-2024)
- Figure 44. APAC Disposable Nitrile Gloves Sales Market Share by Application (2019-2024)
- Figure 45. China Disposable Nitrile Gloves Revenue Growth 2019-2024 (\$ Millions)
- Figure 46. Japan Disposable Nitrile Gloves Revenue Growth 2019-2024 (\$ Millions)
- Figure 47. South Korea Disposable Nitrile Gloves Revenue Growth 2019-2024 (\$ Millions)
- Figure 48. Southeast Asia Disposable Nitrile Gloves Revenue Growth 2019-2024 (\$ Millions)
- Figure 49. India Disposable Nitrile Gloves Revenue Growth 2019-2024 (\$ Millions)
- Figure 50. Australia Disposable Nitrile Gloves Revenue Growth 2019-2024 (\$ Millions)
- Figure 51. China Taiwan Disposable Nitrile Gloves Revenue Growth 2019-2024 (\$ Millions)
- Figure 52. Europe Disposable Nitrile Gloves Sales Market Share by Country in 2023
- Figure 53. Europe Disposable Nitrile Gloves Revenue Market Share by Country in 2023
- Figure 54. Europe Disposable Nitrile Gloves Sales Market Share by Type (2019-2024)
- Figure 55. Europe Disposable Nitrile Gloves Sales Market Share by Application (2019-2024)
- Figure 56. Germany Disposable Nitrile Gloves Revenue Growth 2019-2024 (\$ Millions)
- Figure 57. France Disposable Nitrile Gloves Revenue Growth 2019-2024 (\$ Millions)
- Figure 58. UK Disposable Nitrile Gloves Revenue Growth 2019-2024 (\$ Millions)



- Figure 59. Italy Disposable Nitrile Gloves Revenue Growth 2019-2024 (\$ Millions)
- Figure 60. Russia Disposable Nitrile Gloves Revenue Growth 2019-2024 (\$ Millions)
- Figure 61. Middle East & Africa Disposable Nitrile Gloves Sales Market Share by Country in 2023
- Figure 62. Middle East & Africa Disposable Nitrile Gloves Revenue Market Share by Country in 2023
- Figure 63. Middle East & Africa Disposable Nitrile Gloves Sales Market Share by Type (2019-2024)
- Figure 64. Middle East & Africa Disposable Nitrile Gloves Sales Market Share by Application (2019-2024)
- Figure 65. Egypt Disposable Nitrile Gloves Revenue Growth 2019-2024 (\$ Millions)
- Figure 66. South Africa Disposable Nitrile Gloves Revenue Growth 2019-2024 (\$ Millions)
- Figure 67. Israel Disposable Nitrile Gloves Revenue Growth 2019-2024 (\$ Millions)
- Figure 68. Turkey Disposable Nitrile Gloves Revenue Growth 2019-2024 (\$ Millions)
- Figure 69. GCC Country Disposable Nitrile Gloves Revenue Growth 2019-2024 (\$ Millions)
- Figure 70. Manufacturing Cost Structure Analysis of Disposable Nitrile Gloves in 2023
- Figure 71. Manufacturing Process Analysis of Disposable Nitrile Gloves
- Figure 72. Industry Chain Structure of Disposable Nitrile Gloves
- Figure 73. Channels of Distribution
- Figure 74. Global Disposable Nitrile Gloves Sales Market Forecast by Region (2025-2030)
- Figure 75. Global Disposable Nitrile Gloves Revenue Market Share Forecast by Region (2025-2030)
- Figure 76. Global Disposable Nitrile Gloves Sales Market Share Forecast by Type (2025-2030)
- Figure 77. Global Disposable Nitrile Gloves Revenue Market Share Forecast by Type (2025-2030)
- Figure 78. Global Disposable Nitrile Gloves Sales Market Share Forecast by Application (2025-2030)
- Figure 79. Global Disposable Nitrile Gloves Revenue Market Share Forecast by Application (2025-2030)



I would like to order

Product name: Global Disposable Nitrile Gloves Market Growth 2024-2030

Product link: https://marketpublishers.com/r/G576A5E03ECEN.html

Price: US\$ 3,660.00 (Single User License / Electronic Delivery)

If you want to order Corporate License or Hard Copy, please, contact our Customer

Service:

info@marketpublishers.com

Payment

To pay by Credit Card (Visa, MasterCard, American Express, PayPal), please, click button on product page https://marketpublishers.com/r/G576A5E03ECEN.html

To pay by Wire Transfer, please, fill in your contact details in the form below:

First name:	
Last name:	
Email:	
Company:	
Address:	
City:	
Zip code:	
Country:	
Tel:	
Fax:	
Your message:	
	**All fields are required
	Custumer signature

Please, note that by ordering from marketpublishers.com you are agreeing to our Terms & Conditions at https://marketpublishers.com/docs/terms.html

To place an order via fax simply print this form, fill in the information below and fax the completed form to +44 20 7900 3970