

Global Disposable Medical Procedure Pack Market Growth 2023-2029

https://marketpublishers.com/r/G86E3BEA4BB0EN.html

Date: January 2023

Pages: 113

Price: US\$ 3,660.00 (Single User License)

ID: G86E3BEA4BB0EN

Abstracts

The report requires updating with new data and is sent in 48 hours after order is placed.

A procedure pack is a combination of products packaged together and placed on the market with the purpose of being used for a specific medical purpose. Sterile Medical Procedure Packs is a pre-packaged set of all disposable medical items required for a major or minor surgical intervention. It is presented in a single, sterile box, wrap, or mold. Increase efficiency in the operating room with surgical procedure trays.

LPI (LP Information)' newest research report, the "Disposable Medical Procedure Pack Industry Forecast" looks at past sales and reviews total world Disposable Medical Procedure Pack sales in 2022, providing a comprehensive analysis by region and market sector of projected Disposable Medical Procedure Pack sales for 2023 through 2029. With Disposable Medical Procedure Pack sales broken down by region, market sector and sub-sector, this report provides a detailed analysis in US\$ millions of the world Disposable Medical Procedure Pack industry.

This Insight Report provides a comprehensive analysis of the global Disposable Medical Procedure Pack landscape and highlights key trends related to product segmentation, company formation, revenue, and market share, latest development, and M&A activity. This report also analyzes the strategies of leading global companies with a focus on Disposable Medical Procedure Pack portfolios and capabilities, market entry strategies, market positions, and geographic footprints, to better understand these firms' unique position in an accelerating global Disposable Medical Procedure Pack market.

This Insight Report evaluates the key market trends, drivers, and affecting factors shaping the global outlook for Disposable Medical Procedure Pack and breaks down the



forecast by type, by application, geography, and market size to highlight emerging pockets of opportunity. With a transparent methodology based on hundreds of bottom-up qualitative and quantitative market inputs, this study forecast offers a highly nuanced view of the current state and future trajectory in the global Disposable Medical Procedure Pack.

The global Disposable Medical Procedure Pack market size is projected to grow from US\$ million in 2022 to US\$ million in 2029; it is expected to grow at a CAGR of % from 2023 to 2029.

United States market for Disposable Medical Procedure Pack is estimated to increase from US\$ million in 2022 to US\$ million by 2029, at a CAGR of % from 2023 through 2029.

China market for Disposable Medical Procedure Pack is estimated to increase from US\$ million in 2022 to US\$ million by 2029, at a CAGR of % from 2023 through 2029.

Europe market for Disposable Medical Procedure Pack is estimated to increase from US\$ million in 2022 to US\$ million by 2029, at a CAGR of % from 2023 through 2029.

Global key Disposable Medical Procedure Pack players cover Medline Industries, Cardinal Health, Owens & Minor, Molnlycke, Lohmann & Rauscher, Zhende Medical, Paul Hartmann, Winner Medical and 3M, etc. In terms of revenue, the global two largest companies occupied for a share nearly % in 2022.

This report presents a comprehensive overview, market shares, and growth opportunities of Disposable Medical Procedure Pack market by product type, application, key manufacturers and key regions and countries.

Market Segmentation:

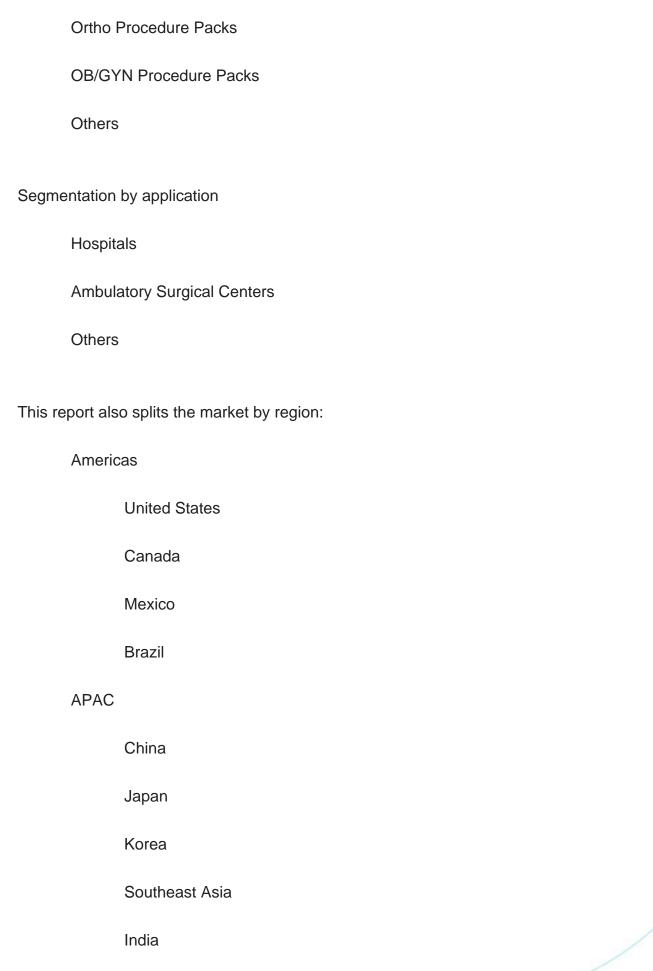
Segmentation by type

General Procedure Packs

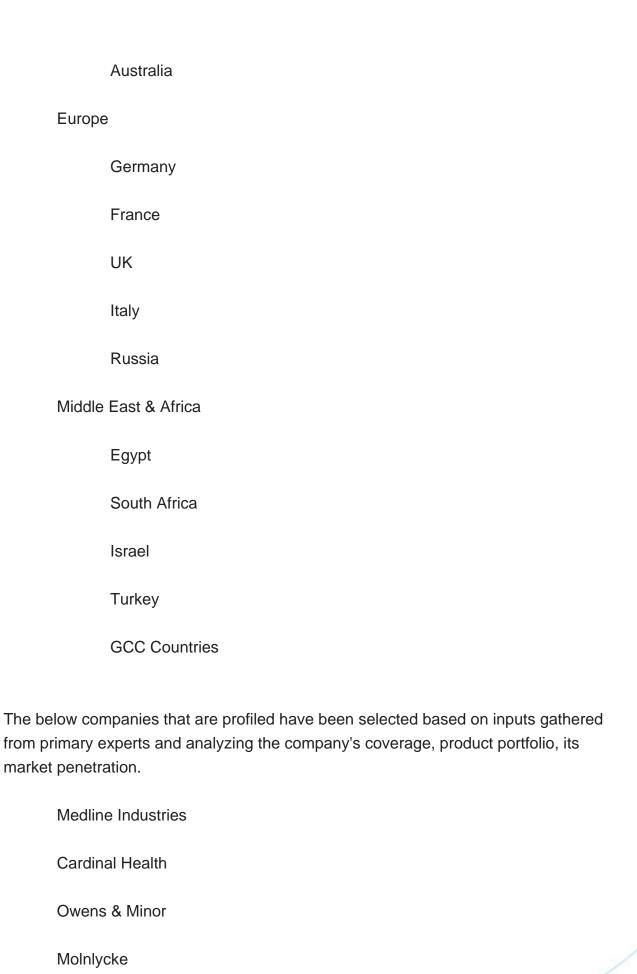
Cardiovascular Procedure Packs

Urological Procedure Packs

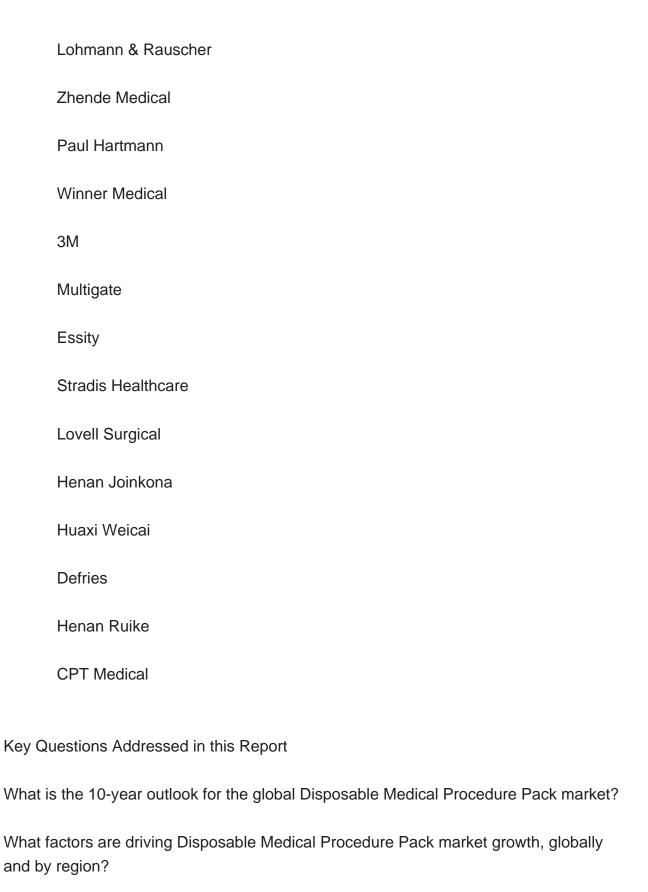












Which technologies are poised for the fastest growth by market and region?



How do Disposable Medical Procedure Pack market opportunities vary by end market size?

How does Disposable Medical Procedure Pack break out type, application?

What are the influences of COVID-19 and Russia-Ukraine war?



Contents

1 SCOPE OF THE REPORT

- 1.1 Market Introduction
- 1.2 Years Considered
- 1.3 Research Objectives
- 1.4 Market Research Methodology
- 1.5 Research Process and Data Source
- 1.6 Economic Indicators
- 1.7 Currency Considered
- 1.8 Market Estimation Caveats

2 EXECUTIVE SUMMARY

- 2.1 World Market Overview
 - 2.1.1 Global Disposable Medical Procedure Pack Annual Sales 2018-2029
- 2.1.2 World Current & Future Analysis for Disposable Medical Procedure Pack by Geographic Region, 2018, 2022 & 2029
- 2.1.3 World Current & Future Analysis for Disposable Medical Procedure Pack by Country/Region, 2018, 2022 & 2029
- 2.2 Disposable Medical Procedure Pack Segment by Type
 - 2.2.1 General Procedure Packs
 - 2.2.2 Cardiovascular Procedure Packs
 - 2.2.3 Urological Procedure Packs
 - 2.2.4 Ortho Procedure Packs
 - 2.2.5 OB/GYN Procedure Packs
 - 2.2.6 Others
- 2.3 Disposable Medical Procedure Pack Sales by Type
- 2.3.1 Global Disposable Medical Procedure Pack Sales Market Share by Type (2018-2023)
- 2.3.2 Global Disposable Medical Procedure Pack Revenue and Market Share by Type (2018-2023)
- 2.3.3 Global Disposable Medical Procedure Pack Sale Price by Type (2018-2023)
- 2.4 Disposable Medical Procedure Pack Segment by Application
 - 2.4.1 Hospitals
 - 2.4.2 Ambulatory Surgical Centers
 - 2.4.3 Others
- 2.5 Disposable Medical Procedure Pack Sales by Application



- 2.5.1 Global Disposable Medical Procedure Pack Sale Market Share by Application (2018-2023)
- 2.5.2 Global Disposable Medical Procedure Pack Revenue and Market Share by Application (2018-2023)
- 2.5.3 Global Disposable Medical Procedure Pack Sale Price by Application (2018-2023)

3 GLOBAL DISPOSABLE MEDICAL PROCEDURE PACK BY COMPANY

- 3.1 Global Disposable Medical Procedure Pack Breakdown Data by Company
- 3.1.1 Global Disposable Medical Procedure Pack Annual Sales by Company (2018-2023)
- 3.1.2 Global Disposable Medical Procedure Pack Sales Market Share by Company (2018-2023)
- 3.2 Global Disposable Medical Procedure Pack Annual Revenue by Company (2018-2023)
 - 3.2.1 Global Disposable Medical Procedure Pack Revenue by Company (2018-2023)
- 3.2.2 Global Disposable Medical Procedure Pack Revenue Market Share by Company (2018-2023)
- 3.3 Global Disposable Medical Procedure Pack Sale Price by Company
- 3.4 Key Manufacturers Disposable Medical Procedure Pack Producing Area Distribution, Sales Area, Product Type
- 3.4.1 Key Manufacturers Disposable Medical Procedure Pack Product Location Distribution
- 3.4.2 Players Disposable Medical Procedure Pack Products Offered
- 3.5 Market Concentration Rate Analysis
 - 3.5.1 Competition Landscape Analysis
 - 3.5.2 Concentration Ratio (CR3, CR5 and CR10) & (2018-2023)
- 3.6 New Products and Potential Entrants
- 3.7 Mergers & Acquisitions, Expansion

4 WORLD HISTORIC REVIEW FOR DISPOSABLE MEDICAL PROCEDURE PACK BY GEOGRAPHIC REGION

- 4.1 World Historic Disposable Medical Procedure Pack Market Size by Geographic Region (2018-2023)
- 4.1.1 Global Disposable Medical Procedure Pack Annual Sales by Geographic Region (2018-2023)
- 4.1.2 Global Disposable Medical Procedure Pack Annual Revenue by Geographic



Region (2018-2023)

- 4.2 World Historic Disposable Medical Procedure Pack Market Size by Country/Region (2018-2023)
- 4.2.1 Global Disposable Medical Procedure Pack Annual Sales by Country/Region (2018-2023)
- 4.2.2 Global Disposable Medical Procedure Pack Annual Revenue by Country/Region (2018-2023)
- 4.3 Americas Disposable Medical Procedure Pack Sales Growth
- 4.4 APAC Disposable Medical Procedure Pack Sales Growth
- 4.5 Europe Disposable Medical Procedure Pack Sales Growth
- 4.6 Middle East & Africa Disposable Medical Procedure Pack Sales Growth

5 AMERICAS

- 5.1 Americas Disposable Medical Procedure Pack Sales by Country
 - 5.1.1 Americas Disposable Medical Procedure Pack Sales by Country (2018-2023)
- 5.1.2 Americas Disposable Medical Procedure Pack Revenue by Country (2018-2023)
- 5.2 Americas Disposable Medical Procedure Pack Sales by Type
- 5.3 Americas Disposable Medical Procedure Pack Sales by Application
- 5.4 United States
- 5.5 Canada
- 5.6 Mexico
- 5.7 Brazil

6 APAC

- 6.1 APAC Disposable Medical Procedure Pack Sales by Region
 - 6.1.1 APAC Disposable Medical Procedure Pack Sales by Region (2018-2023)
 - 6.1.2 APAC Disposable Medical Procedure Pack Revenue by Region (2018-2023)
- 6.2 APAC Disposable Medical Procedure Pack Sales by Type
- 6.3 APAC Disposable Medical Procedure Pack Sales by Application
- 6.4 China
- 6.5 Japan
- 6.6 South Korea
- 6.7 Southeast Asia
- 6.8 India
- 6.9 Australia
- 6.10 China Taiwan



7 EUROPE

- 7.1 Europe Disposable Medical Procedure Pack by Country
 - 7.1.1 Europe Disposable Medical Procedure Pack Sales by Country (2018-2023)
 - 7.1.2 Europe Disposable Medical Procedure Pack Revenue by Country (2018-2023)
- 7.2 Europe Disposable Medical Procedure Pack Sales by Type
- 7.3 Europe Disposable Medical Procedure Pack Sales by Application
- 7.4 Germany
- 7.5 France
- 7.6 UK
- 7.7 Italy
- 7.8 Russia

8 MIDDLE EAST & AFRICA

- 8.1 Middle East & Africa Disposable Medical Procedure Pack by Country
- 8.1.1 Middle East & Africa Disposable Medical Procedure Pack Sales by Country (2018-2023)
- 8.1.2 Middle East & Africa Disposable Medical Procedure Pack Revenue by Country (2018-2023)
- 8.2 Middle East & Africa Disposable Medical Procedure Pack Sales by Type
- 8.3 Middle East & Africa Disposable Medical Procedure Pack Sales by Application
- 8.4 Egypt
- 8.5 South Africa
- 8.6 Israel
- 8.7 Turkey
- 8.8 GCC Countries

9 MARKET DRIVERS, CHALLENGES AND TRENDS

- 9.1 Market Drivers & Growth Opportunities
- 9.2 Market Challenges & Risks
- 9.3 Industry Trends

10 MANUFACTURING COST STRUCTURE ANALYSIS

- 10.1 Raw Material and Suppliers
- 10.2 Manufacturing Cost Structure Analysis of Disposable Medical Procedure Pack
- 10.3 Manufacturing Process Analysis of Disposable Medical Procedure Pack



10.4 Industry Chain Structure of Disposable Medical Procedure Pack

11 MARKETING, DISTRIBUTORS AND CUSTOMER

- 11.1 Sales Channel
 - 11.1.1 Direct Channels
 - 11.1.2 Indirect Channels
- 11.2 Disposable Medical Procedure Pack Distributors
- 11.3 Disposable Medical Procedure Pack Customer

12 WORLD FORECAST REVIEW FOR DISPOSABLE MEDICAL PROCEDURE PACK BY GEOGRAPHIC REGION

- 12.1 Global Disposable Medical Procedure Pack Market Size Forecast by Region
- 12.1.1 Global Disposable Medical Procedure Pack Forecast by Region (2024-2029)
- 12.1.2 Global Disposable Medical Procedure Pack Annual Revenue Forecast by Region (2024-2029)
- 12.2 Americas Forecast by Country
- 12.3 APAC Forecast by Region
- 12.4 Europe Forecast by Country
- 12.5 Middle East & Africa Forecast by Country
- 12.6 Global Disposable Medical Procedure Pack Forecast by Type
- 12.7 Global Disposable Medical Procedure Pack Forecast by Application

13 KEY PLAYERS ANALYSIS

- 13.1 Medline Industries
 - 13.1.1 Medline Industries Company Information
- 13.1.2 Medline Industries Disposable Medical Procedure Pack Product Portfolios and Specifications
- 13.1.3 Medline Industries Disposable Medical Procedure Pack Sales, Revenue, Price and Gross Margin (2018-2023)
 - 13.1.4 Medline Industries Main Business Overview
 - 13.1.5 Medline Industries Latest Developments
- 13.2 Cardinal Health
 - 13.2.1 Cardinal Health Company Information
- 13.2.2 Cardinal Health Disposable Medical Procedure Pack Product Portfolios and Specifications
 - 13.2.3 Cardinal Health Disposable Medical Procedure Pack Sales, Revenue, Price and



- Gross Margin (2018-2023)
 - 13.2.4 Cardinal Health Main Business Overview
 - 13.2.5 Cardinal Health Latest Developments
- 13.3 Owens & Minor
- 13.3.1 Owens & Minor Company Information
- 13.3.2 Owens & Minor Disposable Medical Procedure Pack Product Portfolios and Specifications
- 13.3.3 Owens & Minor Disposable Medical Procedure Pack Sales, Revenue, Price and Gross Margin (2018-2023)
 - 13.3.4 Owens & Minor Main Business Overview
 - 13.3.5 Owens & Minor Latest Developments
- 13.4 Molnlycke
- 13.4.1 Molnlycke Company Information
- 13.4.2 Molnlycke Disposable Medical Procedure Pack Product Portfolios and Specifications
- 13.4.3 Molnlycke Disposable Medical Procedure Pack Sales, Revenue, Price and Gross Margin (2018-2023)
 - 13.4.4 Molnlycke Main Business Overview
- 13.4.5 Molnlycke Latest Developments
- 13.5 Lohmann & Rauscher
 - 13.5.1 Lohmann & Rauscher Company Information
- 13.5.2 Lohmann & Rauscher Disposable Medical Procedure Pack Product Portfolios and Specifications
- 13.5.3 Lohmann & Rauscher Disposable Medical Procedure Pack Sales, Revenue, Price and Gross Margin (2018-2023)
 - 13.5.4 Lohmann & Rauscher Main Business Overview
 - 13.5.5 Lohmann & Rauscher Latest Developments
- 13.6 Zhende Medical
 - 13.6.1 Zhende Medical Company Information
- 13.6.2 Zhende Medical Disposable Medical Procedure Pack Product Portfolios and Specifications
- 13.6.3 Zhende Medical Disposable Medical Procedure Pack Sales, Revenue, Price and Gross Margin (2018-2023)
 - 13.6.4 Zhende Medical Main Business Overview
 - 13.6.5 Zhende Medical Latest Developments
- 13.7 Paul Hartmann
 - 13.7.1 Paul Hartmann Company Information
- 13.7.2 Paul Hartmann Disposable Medical Procedure Pack Product Portfolios and Specifications



- 13.7.3 Paul Hartmann Disposable Medical Procedure Pack Sales, Revenue, Price and Gross Margin (2018-2023)
- 13.7.4 Paul Hartmann Main Business Overview
- 13.7.5 Paul Hartmann Latest Developments
- 13.8 Winner Medical
 - 13.8.1 Winner Medical Company Information
- 13.8.2 Winner Medical Disposable Medical Procedure Pack Product Portfolios and Specifications
- 13.8.3 Winner Medical Disposable Medical Procedure Pack Sales, Revenue, Price and Gross Margin (2018-2023)
 - 13.8.4 Winner Medical Main Business Overview
 - 13.8.5 Winner Medical Latest Developments
- 13.9 3M
 - 13.9.1 3M Company Information
- 13.9.2 3M Disposable Medical Procedure Pack Product Portfolios and Specifications
- 13.9.3 3M Disposable Medical Procedure Pack Sales, Revenue, Price and Gross Margin (2018-2023)
 - 13.9.4 3M Main Business Overview
 - 13.9.5 3M Latest Developments
- 13.10 Multigate
 - 13.10.1 Multigate Company Information
- 13.10.2 Multigate Disposable Medical Procedure Pack Product Portfolios and Specifications
- 13.10.3 Multigate Disposable Medical Procedure Pack Sales, Revenue, Price and Gross Margin (2018-2023)
 - 13.10.4 Multigate Main Business Overview
 - 13.10.5 Multigate Latest Developments
- 13.11 Essity
 - 13.11.1 Essity Company Information
- 13.11.2 Essity Disposable Medical Procedure Pack Product Portfolios and Specifications
- 13.11.3 Essity Disposable Medical Procedure Pack Sales, Revenue, Price and Gross Margin (2018-2023)
 - 13.11.4 Essity Main Business Overview
 - 13.11.5 Essity Latest Developments
- 13.12 Stradis Healthcare
 - 13.12.1 Stradis Healthcare Company Information
- 13.12.2 Stradis Healthcare Disposable Medical Procedure Pack Product Portfolios and Specifications



- 13.12.3 Stradis Healthcare Disposable Medical Procedure Pack Sales, Revenue, Price and Gross Margin (2018-2023)
 - 13.12.4 Stradis Healthcare Main Business Overview
 - 13.12.5 Stradis Healthcare Latest Developments
- 13.13 Lovell Surgical
 - 13.13.1 Lovell Surgical Company Information
- 13.13.2 Lovell Surgical Disposable Medical Procedure Pack Product Portfolios and Specifications
- 13.13.3 Lovell Surgical Disposable Medical Procedure Pack Sales, Revenue, Price and Gross Margin (2018-2023)
 - 13.13.4 Lovell Surgical Main Business Overview
 - 13.13.5 Lovell Surgical Latest Developments
- 13.14 Henan Joinkona
 - 13.14.1 Henan Joinkona Company Information
- 13.14.2 Henan Joinkona Disposable Medical Procedure Pack Product Portfolios and Specifications
- 13.14.3 Henan Joinkona Disposable Medical Procedure Pack Sales, Revenue, Price and Gross Margin (2018-2023)
 - 13.14.4 Henan Joinkona Main Business Overview
 - 13.14.5 Henan Joinkona Latest Developments
- 13.15 Huaxi Weicai
 - 13.15.1 Huaxi Weicai Company Information
- 13.15.2 Huaxi Weicai Disposable Medical Procedure Pack Product Portfolios and Specifications
- 13.15.3 Huaxi Weicai Disposable Medical Procedure Pack Sales, Revenue, Price and Gross Margin (2018-2023)
 - 13.15.4 Huaxi Weicai Main Business Overview
 - 13.15.5 Huaxi Weicai Latest Developments
- 13.16 Defries
 - 13.16.1 Defries Company Information
- 13.16.2 Defries Disposable Medical Procedure Pack Product Portfolios and Specifications
- 13.16.3 Defries Disposable Medical Procedure Pack Sales, Revenue, Price and Gross Margin (2018-2023)
 - 13.16.4 Defries Main Business Overview
 - 13.16.5 Defries Latest Developments
- 13.17 Henan Ruike
 - 13.17.1 Henan Ruike Company Information
 - 13.17.2 Henan Ruike Disposable Medical Procedure Pack Product Portfolios and



Specifications

- 13.17.3 Henan Ruike Disposable Medical Procedure Pack Sales, Revenue, Price and Gross Margin (2018-2023)
 - 13.17.4 Henan Ruike Main Business Overview
 - 13.17.5 Henan Ruike Latest Developments
- 13.18 CPT Medical
 - 13.18.1 CPT Medical Company Information
- 13.18.2 CPT Medical Disposable Medical Procedure Pack Product Portfolios and Specifications
- 13.18.3 CPT Medical Disposable Medical Procedure Pack Sales, Revenue, Price and Gross Margin (2018-2023)
 - 13.18.4 CPT Medical Main Business Overview
 - 13.18.5 CPT Medical Latest Developments

14 RESEARCH FINDINGS AND CONCLUSION



List Of Tables

LIST OF TABLES

- Table 1. Disposable Medical Procedure Pack Annual Sales CAGR by Geographic Region (2018, 2022 & 2029) & (\$ millions)
- Table 2. Disposable Medical Procedure Pack Annual Sales CAGR by Country/Region (2018, 2022 & 2029) & (\$ millions)
- Table 3. Major Players of General Procedure Packs
- Table 4. Major Players of Cardiovascular Procedure Packs
- Table 5. Major Players of Urological Procedure Packs
- Table 6. Major Players of Ortho Procedure Packs
- Table 7. Major Players of OB/GYN Procedure Packs
- Table 8. Major Players of Others
- Table 9. Global Disposable Medical Procedure Pack Sales by Type (2018-2023) & (Units)
- Table 10. Global Disposable Medical Procedure Pack Sales Market Share by Type (2018-2023)
- Table 11. Global Disposable Medical Procedure Pack Revenue by Type (2018-2023) & (\$ million)
- Table 12. Global Disposable Medical Procedure Pack Revenue Market Share by Type (2018-2023)
- Table 13. Global Disposable Medical Procedure Pack Sale Price by Type (2018-2023) & (US\$/Unit)
- Table 14. Global Disposable Medical Procedure Pack Sales by Application (2018-2023) & (Units)
- Table 15. Global Disposable Medical Procedure Pack Sales Market Share by Application (2018-2023)
- Table 16. Global Disposable Medical Procedure Pack Revenue by Application (2018-2023)
- Table 17. Global Disposable Medical Procedure Pack Revenue Market Share by Application (2018-2023)
- Table 18. Global Disposable Medical Procedure Pack Sale Price by Application (2018-2023) & (US\$/Unit)
- Table 19. Global Disposable Medical Procedure Pack Sales by Company (2018-2023) & (Units)
- Table 20. Global Disposable Medical Procedure Pack Sales Market Share by Company (2018-2023)
- Table 21. Global Disposable Medical Procedure Pack Revenue by Company



(2018-2023) (\$ Millions)

Table 22. Global Disposable Medical Procedure Pack Revenue Market Share by Company (2018-2023)

Table 23. Global Disposable Medical Procedure Pack Sale Price by Company (2018-2023) & (US\$/Unit)

Table 24. Key Manufacturers Disposable Medical Procedure Pack Producing Area Distribution and Sales Area

Table 25. Players Disposable Medical Procedure Pack Products Offered

Table 26. Disposable Medical Procedure Pack Concentration Ratio (CR3, CR5 and CR10) & (2018-2023)

Table 27. New Products and Potential Entrants

Table 28. Mergers & Acquisitions, Expansion

Table 29. Global Disposable Medical Procedure Pack Sales by Geographic Region (2018-2023) & (Units)

Table 30. Global Disposable Medical Procedure Pack Sales Market Share Geographic Region (2018-2023)

Table 31. Global Disposable Medical Procedure Pack Revenue by Geographic Region (2018-2023) & (\$ millions)

Table 32. Global Disposable Medical Procedure Pack Revenue Market Share by Geographic Region (2018-2023)

Table 33. Global Disposable Medical Procedure Pack Sales by Country/Region (2018-2023) & (Units)

Table 34. Global Disposable Medical Procedure Pack Sales Market Share by Country/Region (2018-2023)

Table 35. Global Disposable Medical Procedure Pack Revenue by Country/Region (2018-2023) & (\$ millions)

Table 36. Global Disposable Medical Procedure Pack Revenue Market Share by Country/Region (2018-2023)

Table 37. Americas Disposable Medical Procedure Pack Sales by Country (2018-2023) & (Units)

Table 38. Americas Disposable Medical Procedure Pack Sales Market Share by Country (2018-2023)

Table 39. Americas Disposable Medical Procedure Pack Revenue by Country (2018-2023) & (\$ Millions)

Table 40. Americas Disposable Medical Procedure Pack Revenue Market Share by Country (2018-2023)

Table 41. Americas Disposable Medical Procedure Pack Sales by Type (2018-2023) & (Units)

Table 42. Americas Disposable Medical Procedure Pack Sales by Application



(2018-2023) & (Units)

Table 43. APAC Disposable Medical Procedure Pack Sales by Region (2018-2023) & (Units)

Table 44. APAC Disposable Medical Procedure Pack Sales Market Share by Region (2018-2023)

Table 45. APAC Disposable Medical Procedure Pack Revenue by Region (2018-2023) & (\$ Millions)

Table 46. APAC Disposable Medical Procedure Pack Revenue Market Share by Region (2018-2023)

Table 47. APAC Disposable Medical Procedure Pack Sales by Type (2018-2023) & (Units)

Table 48. APAC Disposable Medical Procedure Pack Sales by Application (2018-2023) & (Units)

Table 49. Europe Disposable Medical Procedure Pack Sales by Country (2018-2023) & (Units)

Table 50. Europe Disposable Medical Procedure Pack Sales Market Share by Country (2018-2023)

Table 51. Europe Disposable Medical Procedure Pack Revenue by Country (2018-2023) & (\$ Millions)

Table 52. Europe Disposable Medical Procedure Pack Revenue Market Share by Country (2018-2023)

Table 53. Europe Disposable Medical Procedure Pack Sales by Type (2018-2023) & (Units)

Table 54. Europe Disposable Medical Procedure Pack Sales by Application (2018-2023) & (Units)

Table 55. Middle East & Africa Disposable Medical Procedure Pack Sales by Country (2018-2023) & (Units)

Table 56. Middle East & Africa Disposable Medical Procedure Pack Sales Market Share by Country (2018-2023)

Table 57. Middle East & Africa Disposable Medical Procedure Pack Revenue by Country (2018-2023) & (\$ Millions)

Table 58. Middle East & Africa Disposable Medical Procedure Pack Revenue Market Share by Country (2018-2023)

Table 59. Middle East & Africa Disposable Medical Procedure Pack Sales by Type (2018-2023) & (Units)

Table 60. Middle East & Africa Disposable Medical Procedure Pack Sales by Application (2018-2023) & (Units)

Table 61. Key Market Drivers & Growth Opportunities of Disposable Medical Procedure Pack



- Table 62. Key Market Challenges & Risks of Disposable Medical Procedure Pack
- Table 63. Key Industry Trends of Disposable Medical Procedure Pack
- Table 64. Disposable Medical Procedure Pack Raw Material
- Table 65. Key Suppliers of Raw Materials
- Table 66. Disposable Medical Procedure Pack Distributors List
- Table 67. Disposable Medical Procedure Pack Customer List
- Table 68. Global Disposable Medical Procedure Pack Sales Forecast by Region (2024-2029) & (Units)
- Table 69. Global Disposable Medical Procedure Pack Revenue Forecast by Region (2024-2029) & (\$ millions)
- Table 70. Americas Disposable Medical Procedure Pack Sales Forecast by Country (2024-2029) & (Units)
- Table 71. Americas Disposable Medical Procedure Pack Revenue Forecast by Country (2024-2029) & (\$ millions)
- Table 72. APAC Disposable Medical Procedure Pack Sales Forecast by Region (2024-2029) & (Units)
- Table 73. APAC Disposable Medical Procedure Pack Revenue Forecast by Region (2024-2029) & (\$ millions)
- Table 74. Europe Disposable Medical Procedure Pack Sales Forecast by Country (2024-2029) & (Units)
- Table 75. Europe Disposable Medical Procedure Pack Revenue Forecast by Country (2024-2029) & (\$ millions)
- Table 76. Middle East & Africa Disposable Medical Procedure Pack Sales Forecast by Country (2024-2029) & (Units)
- Table 77. Middle East & Africa Disposable Medical Procedure Pack Revenue Forecast by Country (2024-2029) & (\$ millions)
- Table 78. Global Disposable Medical Procedure Pack Sales Forecast by Type (2024-2029) & (Units)
- Table 79. Global Disposable Medical Procedure Pack Revenue Forecast by Type (2024-2029) & (\$ Millions)
- Table 80. Global Disposable Medical Procedure Pack Sales Forecast by Application (2024-2029) & (Units)
- Table 81. Global Disposable Medical Procedure Pack Revenue Forecast by Application (2024-2029) & (\$ Millions)
- Table 82. Medline Industries Basic Information, Disposable Medical Procedure Pack Manufacturing Base, Sales Area and Its Competitors
- Table 83. Medline Industries Disposable Medical Procedure Pack Product Portfolios and Specifications
- Table 84. Medline Industries Disposable Medical Procedure Pack Sales (Units),



Revenue (\$ Million), Price (US\$/Unit) and Gross Margin (2018-2023)

Table 85. Medline Industries Main Business

Table 86. Medline Industries Latest Developments

Table 87. Cardinal Health Basic Information, Disposable Medical Procedure Pack

Manufacturing Base, Sales Area and Its Competitors

Table 88. Cardinal Health Disposable Medical Procedure Pack Product Portfolios and Specifications

Table 89. Cardinal Health Disposable Medical Procedure Pack Sales (Units), Revenue (\$ Million), Price (US\$/Unit) and Gross Margin (2018-2023)

Table 90. Cardinal Health Main Business

Table 91. Cardinal Health Latest Developments

Table 92. Owens & Minor Basic Information, Disposable Medical Procedure Pack

Manufacturing Base, Sales Area and Its Competitors

Table 93. Owens & Minor Disposable Medical Procedure Pack Product Portfolios and Specifications

Table 94. Owens & Minor Disposable Medical Procedure Pack Sales (Units), Revenue (\$ Million), Price (US\$/Unit) and Gross Margin (2018-2023)

Table 95. Owens & Minor Main Business

Table 96. Owens & Minor Latest Developments

Table 97. Molnlycke Basic Information, Disposable Medical Procedure Pack

Manufacturing Base, Sales Area and Its Competitors

Table 98. Molnlycke Disposable Medical Procedure Pack Product Portfolios and Specifications

Table 99. Molnlycke Disposable Medical Procedure Pack Sales (Units), Revenue (\$ Million), Price (US\$/Unit) and Gross Margin (2018-2023)

Table 100. Molnlycke Main Business

Table 101. Molnlycke Latest Developments

Table 102. Lohmann & Rauscher Basic Information, Disposable Medical Procedure

Pack Manufacturing Base, Sales Area and Its Competitors

Table 103. Lohmann & Rauscher Disposable Medical Procedure Pack Product Portfolios and Specifications

Table 104. Lohmann & Rauscher Disposable Medical Procedure Pack Sales (Units),

Revenue (\$ Million), Price (US\$/Unit) and Gross Margin (2018-2023)

Table 105. Lohmann & Rauscher Main Business

Table 106. Lohmann & Rauscher Latest Developments

Table 107. Zhende Medical Basic Information, Disposable Medical Procedure Pack

Manufacturing Base, Sales Area and Its Competitors

Table 108. Zhende Medical Disposable Medical Procedure Pack Product Portfolios and Specifications



Table 109. Zhende Medical Disposable Medical Procedure Pack Sales (Units),

Revenue (\$ Million), Price (US\$/Unit) and Gross Margin (2018-2023)

Table 110. Zhende Medical Main Business

Table 111. Zhende Medical Latest Developments

Table 112. Paul Hartmann Basic Information, Disposable Medical Procedure Pack

Manufacturing Base, Sales Area and Its Competitors

Table 113. Paul Hartmann Disposable Medical Procedure Pack Product Portfolios and Specifications

Table 114. Paul Hartmann Disposable Medical Procedure Pack Sales (Units), Revenue

(\$ Million), Price (US\$/Unit) and Gross Margin (2018-2023)

Table 115. Paul Hartmann Main Business

Table 116. Paul Hartmann Latest Developments

Table 117. Winner Medical Basic Information, Disposable Medical Procedure Pack

Manufacturing Base, Sales Area and Its Competitors

Table 118. Winner Medical Disposable Medical Procedure Pack Product Portfolios and Specifications

Table 119. Winner Medical Disposable Medical Procedure Pack Sales (Units), Revenue

(\$ Million), Price (US\$/Unit) and Gross Margin (2018-2023)

Table 120. Winner Medical Main Business

Table 121. Winner Medical Latest Developments

Table 122. 3M Basic Information, Disposable Medical Procedure Pack Manufacturing

Base, Sales Area and Its Competitors

Table 123. 3M Disposable Medical Procedure Pack Product Portfolios and

Specifications

Table 124. 3M Disposable Medical Procedure Pack Sales (Units), Revenue (\$ Million),

Price (US\$/Unit) and Gross Margin (2018-2023)

Table 125. 3M Main Business

Table 126. 3M Latest Developments

Table 127. Multigate Basic Information, Disposable Medical Procedure Pack

Manufacturing Base, Sales Area and Its Competitors

Table 128. Multigate Disposable Medical Procedure Pack Product Portfolios and Specifications

Table 129. Multigate Disposable Medical Procedure Pack Sales (Units), Revenue (\$

Million), Price (US\$/Unit) and Gross Margin (2018-2023)

Table 130. Multigate Main Business

Table 131. Multigate Latest Developments

Table 132. Essity Basic Information, Disposable Medical Procedure Pack Manufacturing

Base, Sales Area and Its Competitors

Table 133. Essity Disposable Medical Procedure Pack Product Portfolios and



Specifications

Table 134. Essity Disposable Medical Procedure Pack Sales (Units), Revenue (\$

Million), Price (US\$/Unit) and Gross Margin (2018-2023)

Table 135. Essity Main Business

Table 136. Essity Latest Developments

Table 137. Stradis Healthcare Basic Information, Disposable Medical Procedure Pack

Manufacturing Base, Sales Area and Its Competitors

Table 138. Stradis Healthcare Disposable Medical Procedure Pack Product Portfolios and Specifications

Table 139. Stradis Healthcare Disposable Medical Procedure Pack Sales (Units),

Revenue (\$ Million), Price (US\$/Unit) and Gross Margin (2018-2023)

Table 140. Stradis Healthcare Main Business

Table 141. Stradis Healthcare Latest Developments

Table 142. Lovell Surgical Basic Information, Disposable Medical Procedure Pack

Manufacturing Base, Sales Area and Its Competitors

Table 143. Lovell Surgical Disposable Medical Procedure Pack Product Portfolios and Specifications

Table 144. Lovell Surgical Disposable Medical Procedure Pack Sales (Units), Revenue

(\$ Million), Price (US\$/Unit) and Gross Margin (2018-2023)

Table 145. Lovell Surgical Main Business

Table 146. Lovell Surgical Latest Developments

Table 147. Henan Joinkona Basic Information, Disposable Medical Procedure Pack

Manufacturing Base, Sales Area and Its Competitors

Table 148. Henan Joinkona Disposable Medical Procedure Pack Product Portfolios and Specifications

Table 149. Henan Joinkona Disposable Medical Procedure Pack Sales (Units),

Revenue (\$ Million), Price (US\$/Unit) and Gross Margin (2018-2023)

Table 150. Henan Joinkona Main Business

Table 151. Henan Joinkona Latest Developments

Table 152. Huaxi Weicai Basic Information, Disposable Medical Procedure Pack

Manufacturing Base, Sales Area and Its Competitors

Table 153. Huaxi Weicai Disposable Medical Procedure Pack Product Portfolios and Specifications

Table 154. Huaxi Weicai Disposable Medical Procedure Pack Sales (Units), Revenue (\$

Million), Price (US\$/Unit) and Gross Margin (2018-2023)

Table 155. Huaxi Weicai Main Business

Table 156. Huaxi Weicai Latest Developments

Table 157. Defries Basic Information, Disposable Medical Procedure Pack

Manufacturing Base, Sales Area and Its Competitors



Table 158. Defries Disposable Medical Procedure Pack Product Portfolios and Specifications

Table 159. Defries Disposable Medical Procedure Pack Sales (Units), Revenue (\$ Million), Price (US\$/Unit) and Gross Margin (2018-2023)

Table 160. Defries Main Business

Table 161. Defries Latest Developments

Table 162. Henan Ruike Basic Information, Disposable Medical Procedure Pack Manufacturing Base, Sales Area and Its Competitors

Table 163. Henan Ruike Disposable Medical Procedure Pack Product Portfolios and Specifications

Table 164. Henan Ruike Disposable Medical Procedure Pack Sales (Units), Revenue (\$ Million), Price (US\$/Unit) and Gross Margin (2018-2023)

Table 165. Henan Ruike Main Business

Table 166. Henan Ruike Latest Developments

Table 167. CPT Medical Basic Information, Disposable Medical Procedure Pack Manufacturing Base, Sales Area and Its Competitors

Table 168. CPT Medical Disposable Medical Procedure Pack Product Portfolios and Specifications

Table 169. CPT Medical Disposable Medical Procedure Pack Sales (Units), Revenue (\$ Million), Price (US\$/Unit) and Gross Margin (2018-2023)

Table 170. CPT Medical Main Business

Table 171. CPT Medical Latest Developments



List Of Figures

LIST OF FIGURES

- Figure 1. Picture of Disposable Medical Procedure Pack
- Figure 2. Disposable Medical Procedure Pack Report Years Considered
- Figure 3. Research Objectives
- Figure 4. Research Methodology
- Figure 5. Research Process and Data Source
- Figure 6. Global Disposable Medical Procedure Pack Sales Growth Rate 2018-2029 (Units)
- Figure 7. Global Disposable Medical Procedure Pack Revenue Growth Rate 2018-2029 (\$ Millions)
- Figure 8. Disposable Medical Procedure Pack Sales by Region (2018, 2022 & 2029) & (\$ Millions)
- Figure 9. Product Picture of General Procedure Packs
- Figure 10. Product Picture of Cardiovascular Procedure Packs
- Figure 11. Product Picture of Urological Procedure Packs
- Figure 12. Product Picture of Ortho Procedure Packs
- Figure 13. Product Picture of OB/GYN Procedure Packs
- Figure 14. Product Picture of Others
- Figure 15. Global Disposable Medical Procedure Pack Sales Market Share by Type in 2022
- Figure 16. Global Disposable Medical Procedure Pack Revenue Market Share by Type (2018-2023)
- Figure 17. Disposable Medical Procedure Pack Consumed in Hospitals
- Figure 18. Global Disposable Medical Procedure Pack Market: Hospitals (2018-2023) & (Units)
- Figure 19. Disposable Medical Procedure Pack Consumed in Ambulatory Surgical Centers
- Figure 20. Global Disposable Medical Procedure Pack Market: Ambulatory Surgical Centers (2018-2023) & (Units)
- Figure 21. Disposable Medical Procedure Pack Consumed in Others
- Figure 22. Global Disposable Medical Procedure Pack Market: Others (2018-2023) & (Units)
- Figure 23. Global Disposable Medical Procedure Pack Sales Market Share by Application (2022)
- Figure 24. Global Disposable Medical Procedure Pack Revenue Market Share by Application in 2022



- Figure 25. Disposable Medical Procedure Pack Sales Market by Company in 2022 (Units)
- Figure 26. Global Disposable Medical Procedure Pack Sales Market Share by Company in 2022
- Figure 27. Disposable Medical Procedure Pack Revenue Market by Company in 2022 (\$ Million)
- Figure 28. Global Disposable Medical Procedure Pack Revenue Market Share by Company in 2022
- Figure 29. Global Disposable Medical Procedure Pack Sales Market Share by Geographic Region (2018-2023)
- Figure 30. Global Disposable Medical Procedure Pack Revenue Market Share by Geographic Region in 2022
- Figure 31. Americas Disposable Medical Procedure Pack Sales 2018-2023 (Units)
- Figure 32. Americas Disposable Medical Procedure Pack Revenue 2018-2023 (\$ Millions)
- Figure 33. APAC Disposable Medical Procedure Pack Sales 2018-2023 (Units)
- Figure 34. APAC Disposable Medical Procedure Pack Revenue 2018-2023 (\$ Millions)
- Figure 35. Europe Disposable Medical Procedure Pack Sales 2018-2023 (Units)
- Figure 36. Europe Disposable Medical Procedure Pack Revenue 2018-2023 (\$ Millions)
- Figure 37. Middle East & Africa Disposable Medical Procedure Pack Sales 2018-2023 (Units)
- Figure 38. Middle East & Africa Disposable Medical Procedure Pack Revenue 2018-2023 (\$ Millions)
- Figure 39. Americas Disposable Medical Procedure Pack Sales Market Share by Country in 2022
- Figure 40. Americas Disposable Medical Procedure Pack Revenue Market Share by Country in 2022
- Figure 41. Americas Disposable Medical Procedure Pack Sales Market Share by Type (2018-2023)
- Figure 42. Americas Disposable Medical Procedure Pack Sales Market Share by Application (2018-2023)
- Figure 43. United States Disposable Medical Procedure Pack Revenue Growth 2018-2023 (\$ Millions)
- Figure 44. Canada Disposable Medical Procedure Pack Revenue Growth 2018-2023 (\$ Millions)
- Figure 45. Mexico Disposable Medical Procedure Pack Revenue Growth 2018-2023 (\$ Millions)
- Figure 46. Brazil Disposable Medical Procedure Pack Revenue Growth 2018-2023 (\$ Millions)



- Figure 47. APAC Disposable Medical Procedure Pack Sales Market Share by Region in 2022
- Figure 48. APAC Disposable Medical Procedure Pack Revenue Market Share by Regions in 2022
- Figure 49. APAC Disposable Medical Procedure Pack Sales Market Share by Type (2018-2023)
- Figure 50. APAC Disposable Medical Procedure Pack Sales Market Share by Application (2018-2023)
- Figure 51. China Disposable Medical Procedure Pack Revenue Growth 2018-2023 (\$ Millions)
- Figure 52. Japan Disposable Medical Procedure Pack Revenue Growth 2018-2023 (\$ Millions)
- Figure 53. South Korea Disposable Medical Procedure Pack Revenue Growth 2018-2023 (\$ Millions)
- Figure 54. Southeast Asia Disposable Medical Procedure Pack Revenue Growth 2018-2023 (\$ Millions)
- Figure 55. India Disposable Medical Procedure Pack Revenue Growth 2018-2023 (\$ Millions)
- Figure 56. Australia Disposable Medical Procedure Pack Revenue Growth 2018-2023 (\$ Millions)
- Figure 57. China Taiwan Disposable Medical Procedure Pack Revenue Growth 2018-2023 (\$ Millions)
- Figure 58. Europe Disposable Medical Procedure Pack Sales Market Share by Country in 2022
- Figure 59. Europe Disposable Medical Procedure Pack Revenue Market Share by Country in 2022
- Figure 60. Europe Disposable Medical Procedure Pack Sales Market Share by Type (2018-2023)
- Figure 61. Europe Disposable Medical Procedure Pack Sales Market Share by Application (2018-2023)
- Figure 62. Germany Disposable Medical Procedure Pack Revenue Growth 2018-2023 (\$ Millions)
- Figure 63. France Disposable Medical Procedure Pack Revenue Growth 2018-2023 (\$ Millions)
- Figure 64. UK Disposable Medical Procedure Pack Revenue Growth 2018-2023 (\$ Millions)
- Figure 65. Italy Disposable Medical Procedure Pack Revenue Growth 2018-2023 (\$ Millions)
- Figure 66. Russia Disposable Medical Procedure Pack Revenue Growth 2018-2023 (\$



Millions)

Figure 67. Middle East & Africa Disposable Medical Procedure Pack Sales Market Share by Country in 2022

Figure 68. Middle East & Africa Disposable Medical Procedure Pack Revenue Market Share by Country in 2022

Figure 69. Middle East & Africa Disposable Medical Procedure Pack Sales Market Share by Type (2018-2023)

Figure 70. Middle East & Africa Disposable Medical Procedure Pack Sales Market Share by Application (2018-2023)

Figure 71. Egypt Disposable Medical Procedure Pack Revenue Growth 2018-2023 (\$ Millions)

Figure 72. South Africa Disposable Medical Procedure Pack Revenue Growth 2018-2023 (\$ Millions)

Figure 73. Israel Disposable Medical Procedure Pack Revenue Growth 2018-2023 (\$ Millions)

Figure 74. Turkey Disposable Medical Procedure Pack Revenue Growth 2018-2023 (\$ Millions)

Figure 75. GCC Country Disposable Medical Procedure Pack Revenue Growth 2018-2023 (\$ Millions)

Figure 76. Manufacturing Cost Structure Analysis of Disposable Medical Procedure Pack in 2022

Figure 77. Manufacturing Process Analysis of Disposable Medical Procedure Pack

Figure 78. Industry Chain Structure of Disposable Medical Procedure Pack

Figure 79. Channels of Distribution

Figure 80. Global Disposable Medical Procedure Pack Sales Market Forecast by Region (2024-2029)

Figure 81. Global Disposable Medical Procedure Pack Revenue Market Share Forecast by Region (2024-2029)

Figure 82. Global Disposable Medical Procedure Pack Sales Market Share Forecast by Type (2024-2029)

Figure 83. Global Disposable Medical Procedure Pack Revenue Market Share Forecast by Type (2024-2029)

Figure 84. Global Disposable Medical Procedure Pack Sales Market Share Forecast by Application (2024-2029)

Figure 85. Global Disposable Medical Procedure Pack Revenue Market Share Forecast by Application (2024-2029)



I would like to order

Product name: Global Disposable Medical Procedure Pack Market Growth 2023-2029

Product link: https://marketpublishers.com/r/G86E3BEA4BB0EN.html

Price: US\$ 3,660.00 (Single User License / Electronic Delivery)

If you want to order Corporate License or Hard Copy, please, contact our Customer

Service:

info@marketpublishers.com

Payment

To pay by Credit Card (Visa, MasterCard, American Express, PayPal), please, click button on product page https://marketpublishers.com/r/G86E3BEA4BB0EN.html