

Global Disposable Hand Towels Market Growth 2024-2030

https://marketpublishers.com/r/G5C1E87333C8EN.html

Date: March 2024

Pages: 116

Price: US\$ 3,660.00 (Single User License)

ID: G5C1E87333C8EN

Abstracts

The report requires updating with new data and is sent in 48 hours after order is placed.

According to our LPI (LP Information) latest study, the global Disposable Hand Towels market size was valued at US\$ million in 2023. With growing demand in downstream market, the Disposable Hand Towels is forecast to a readjusted size of US\$ million by 2030 with a CAGR of % during review period.

The research report highlights the growth potential of the global Disposable Hand Towels market. Disposable Hand Towels are expected to show stable growth in the future market. However, product differentiation, reducing costs, and supply chain optimization remain crucial for the widespread adoption of Disposable Hand Towels. Market players need to invest in research and development, forge strategic partnerships, and align their offerings with evolving consumer preferences to capitalize on the immense opportunities presented by the Disposable Hand Towels market.

Key Features:

The report on Disposable Hand Towels market reflects various aspects and provide valuable insights into the industry.

Market Size and Growth: The research report provide an overview of the current size and growth of the Disposable Hand Towels market. It may include historical data, market segmentation by Type (e.g., Paper Towels, Plant Fiber Towels), and regional breakdowns.

Market Drivers and Challenges: The report can identify and analyse the factors driving



the growth of the Disposable Hand Towels market, such as government regulations, environmental concerns, technological advancements, and changing consumer preferences. It can also highlight the challenges faced by the industry, including infrastructure limitations, range anxiety, and high upfront costs.

Competitive Landscape: The research report provides analysis of the competitive landscape within the Disposable Hand Towels market. It includes profiles of key players, their market share, strategies, and product offerings. The report can also highlight emerging players and their potential impact on the market.

Technological Developments: The research report can delve into the latest technological developments in the Disposable Hand Towels industry. This include advancements in Disposable Hand Towels technology, Disposable Hand Towels new entrants, Disposable Hand Towels new investment, and other innovations that are shaping the future of Disposable Hand Towels.

Downstream Procumbent Preference: The report can shed light on customer procumbent behaviour and adoption trends in the Disposable Hand Towels market. It includes factors influencing customer 'purchasing decisions, preferences for Disposable Hand Towels product.

Government Policies and Incentives: The research report analyse the impact of government policies and incentives on the Disposable Hand Towels market. This may include an assessment of regulatory frameworks, subsidies, tax incentives, and other measures aimed at promoting Disposable Hand Towels market. The report also evaluates the effectiveness of these policies in driving market growth.

Environmental Impact and Sustainability: The research report assess the environmental impact and sustainability aspects of the Disposable Hand Towels market.

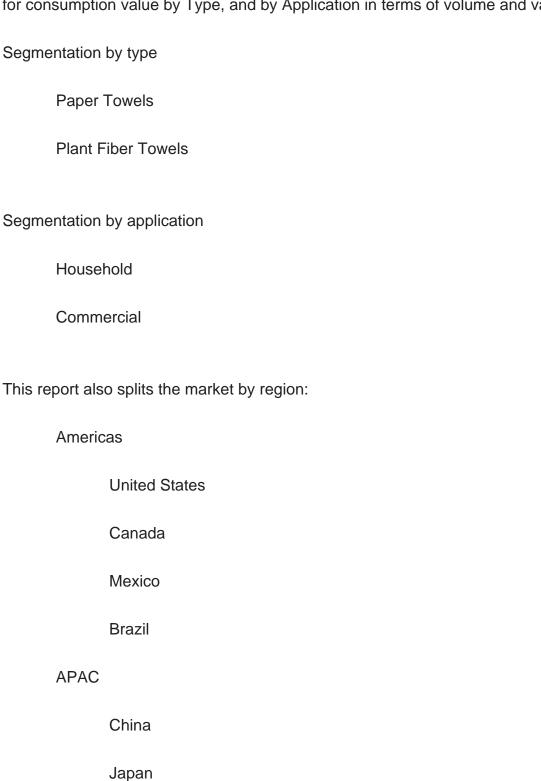
Market Forecasts and Future Outlook: Based on the analysis conducted, the research report provide market forecasts and outlook for the Disposable Hand Towels industry. This includes projections of market size, growth rates, regional trends, and predictions on technological advancements and policy developments.

Recommendations and Opportunities: The report conclude with recommendations for industry stakeholders, policymakers, and investors. It highlights potential opportunities for market players to capitalize on emerging trends, overcome challenges, and contribute to the growth and development of the Disposable Hand Towels market.

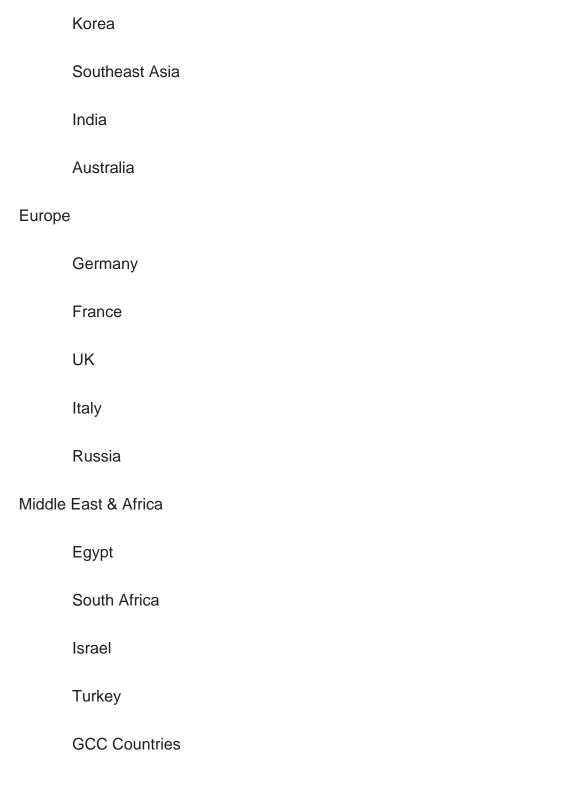


Market Segmentation:

Disposable Hand Towels market is split by Type and by Application. For the period 2019-2030, the growth among segments provides accurate calculations and forecasts for consumption value by Type, and by Application in terms of volume and value.



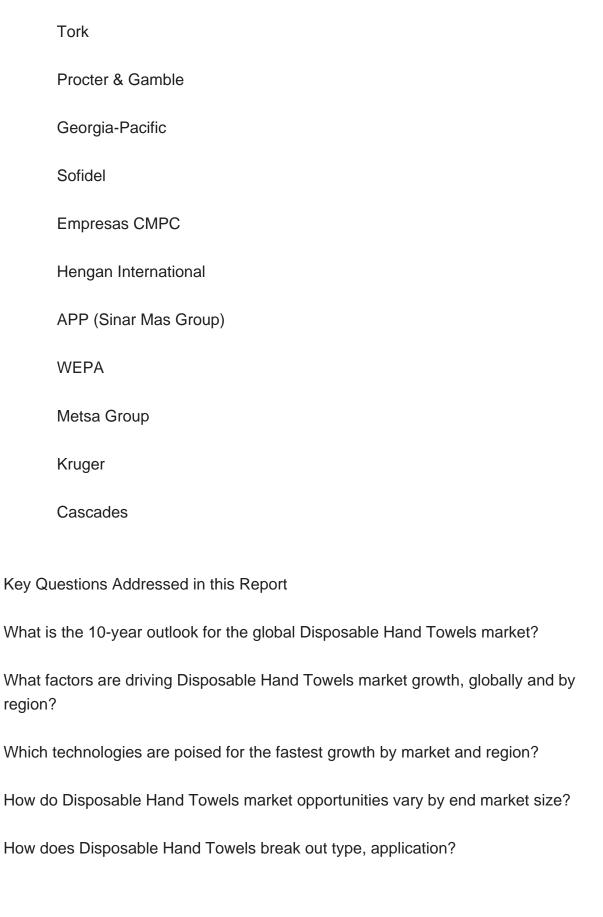




The below companies that are profiled have been selected based on inputs gathered from primary experts and analyzing the company's coverage, product portfolio, its market penetration.

Kimberly-Clark







Contents

1 SCOPE OF THE REPORT

- 1.1 Market Introduction
- 1.2 Years Considered
- 1.3 Research Objectives
- 1.4 Market Research Methodology
- 1.5 Research Process and Data Source
- 1.6 Economic Indicators
- 1.7 Currency Considered
- 1.8 Market Estimation Caveats

2 EXECUTIVE SUMMARY

- 2.1 World Market Overview
 - 2.1.1 Global Disposable Hand Towels Annual Sales 2019-2030
- 2.1.2 World Current & Future Analysis for Disposable Hand Towels by Geographic Region, 2019, 2023 & 2030
- 2.1.3 World Current & Future Analysis for Disposable Hand Towels by Country/Region, 2019, 2023 & 2030
- 2.2 Disposable Hand Towels Segment by Type
 - 2.2.1 Paper Towels
 - 2.2.2 Plant Fiber Towels
- 2.3 Disposable Hand Towels Sales by Type
 - 2.3.1 Global Disposable Hand Towels Sales Market Share by Type (2019-2024)
- 2.3.2 Global Disposable Hand Towels Revenue and Market Share by Type (2019-2024)
- 2.3.3 Global Disposable Hand Towels Sale Price by Type (2019-2024)
- 2.4 Disposable Hand Towels Segment by Application
 - 2.4.1 Household
 - 2.4.2 Commercial
- 2.5 Disposable Hand Towels Sales by Application
 - 2.5.1 Global Disposable Hand Towels Sale Market Share by Application (2019-2024)
- 2.5.2 Global Disposable Hand Towels Revenue and Market Share by Application (2019-2024)
 - 2.5.3 Global Disposable Hand Towels Sale Price by Application (2019-2024)

3 GLOBAL DISPOSABLE HAND TOWELS BY COMPANY



- 3.1 Global Disposable Hand Towels Breakdown Data by Company
 - 3.1.1 Global Disposable Hand Towels Annual Sales by Company (2019-2024)
- 3.1.2 Global Disposable Hand Towels Sales Market Share by Company (2019-2024)
- 3.2 Global Disposable Hand Towels Annual Revenue by Company (2019-2024)
 - 3.2.1 Global Disposable Hand Towels Revenue by Company (2019-2024)
- 3.2.2 Global Disposable Hand Towels Revenue Market Share by Company (2019-2024)
- 3.3 Global Disposable Hand Towels Sale Price by Company
- 3.4 Key Manufacturers Disposable Hand Towels Producing Area Distribution, Sales Area, Product Type
 - 3.4.1 Key Manufacturers Disposable Hand Towels Product Location Distribution
 - 3.4.2 Players Disposable Hand Towels Products Offered
- 3.5 Market Concentration Rate Analysis
 - 3.5.1 Competition Landscape Analysis
 - 3.5.2 Concentration Ratio (CR3, CR5 and CR10) & (2019-2024)
- 3.6 New Products and Potential Entrants
- 3.7 Mergers & Acquisitions, Expansion

4 WORLD HISTORIC REVIEW FOR DISPOSABLE HAND TOWELS BY GEOGRAPHIC REGION

- 4.1 World Historic Disposable Hand Towels Market Size by Geographic Region (2019-2024)
- 4.1.1 Global Disposable Hand Towels Annual Sales by Geographic Region (2019-2024)
- 4.1.2 Global Disposable Hand Towels Annual Revenue by Geographic Region (2019-2024)
- 4.2 World Historic Disposable Hand Towels Market Size by Country/Region (2019-2024)
 - 4.2.1 Global Disposable Hand Towels Annual Sales by Country/Region (2019-2024)
- 4.2.2 Global Disposable Hand Towels Annual Revenue by Country/Region (2019-2024)
- 4.3 Americas Disposable Hand Towels Sales Growth
- 4.4 APAC Disposable Hand Towels Sales Growth
- 4.5 Europe Disposable Hand Towels Sales Growth
- 4.6 Middle East & Africa Disposable Hand Towels Sales Growth

5 AMERICAS



- 5.1 Americas Disposable Hand Towels Sales by Country
 - 5.1.1 Americas Disposable Hand Towels Sales by Country (2019-2024)
 - 5.1.2 Americas Disposable Hand Towels Revenue by Country (2019-2024)
- 5.2 Americas Disposable Hand Towels Sales by Type
- 5.3 Americas Disposable Hand Towels Sales by Application
- 5.4 United States
- 5.5 Canada
- 5.6 Mexico
- 5.7 Brazil

6 APAC

- 6.1 APAC Disposable Hand Towels Sales by Region
 - 6.1.1 APAC Disposable Hand Towels Sales by Region (2019-2024)
- 6.1.2 APAC Disposable Hand Towels Revenue by Region (2019-2024)
- 6.2 APAC Disposable Hand Towels Sales by Type
- 6.3 APAC Disposable Hand Towels Sales by Application
- 6.4 China
- 6.5 Japan
- 6.6 South Korea
- 6.7 Southeast Asia
- 6.8 India
- 6.9 Australia
- 6.10 China Taiwan

7 EUROPE

- 7.1 Europe Disposable Hand Towels by Country
- 7.1.1 Europe Disposable Hand Towels Sales by Country (2019-2024)
- 7.1.2 Europe Disposable Hand Towels Revenue by Country (2019-2024)
- 7.2 Europe Disposable Hand Towels Sales by Type
- 7.3 Europe Disposable Hand Towels Sales by Application
- 7.4 Germany
- 7.5 France
- 7.6 UK
- 7.7 Italy
- 7.8 Russia



8 MIDDLE EAST & AFRICA

- 8.1 Middle East & Africa Disposable Hand Towels by Country
 - 8.1.1 Middle East & Africa Disposable Hand Towels Sales by Country (2019-2024)
 - 8.1.2 Middle East & Africa Disposable Hand Towels Revenue by Country (2019-2024)
- 8.2 Middle East & Africa Disposable Hand Towels Sales by Type
- 8.3 Middle East & Africa Disposable Hand Towels Sales by Application
- 8.4 Egypt
- 8.5 South Africa
- 8.6 Israel
- 8.7 Turkey
- 8.8 GCC Countries

9 MARKET DRIVERS, CHALLENGES AND TRENDS

- 9.1 Market Drivers & Growth Opportunities
- 9.2 Market Challenges & Risks
- 9.3 Industry Trends

10 MANUFACTURING COST STRUCTURE ANALYSIS

- 10.1 Raw Material and Suppliers
- 10.2 Manufacturing Cost Structure Analysis of Disposable Hand Towels
- 10.3 Manufacturing Process Analysis of Disposable Hand Towels
- 10.4 Industry Chain Structure of Disposable Hand Towels

11 MARKETING, DISTRIBUTORS AND CUSTOMER

- 11.1 Sales Channel
 - 11.1.1 Direct Channels
 - 11.1.2 Indirect Channels
- 11.2 Disposable Hand Towels Distributors
- 11.3 Disposable Hand Towels Customer

12 WORLD FORECAST REVIEW FOR DISPOSABLE HAND TOWELS BY GEOGRAPHIC REGION

- 12.1 Global Disposable Hand Towels Market Size Forecast by Region
- 12.1.1 Global Disposable Hand Towels Forecast by Region (2025-2030)



- 12.1.2 Global Disposable Hand Towels Annual Revenue Forecast by Region (2025-2030)
- 12.2 Americas Forecast by Country
- 12.3 APAC Forecast by Region
- 12.4 Europe Forecast by Country
- 12.5 Middle East & Africa Forecast by Country
- 12.6 Global Disposable Hand Towels Forecast by Type
- 12.7 Global Disposable Hand Towels Forecast by Application

13 KEY PLAYERS ANALYSIS

- 13.1 Kimberly-Clark
 - 13.1.1 Kimberly-Clark Company Information
 - 13.1.2 Kimberly-Clark Disposable Hand Towels Product Portfolios and Specifications
- 13.1.3 Kimberly-Clark Disposable Hand Towels Sales, Revenue, Price and Gross Margin (2019-2024)
 - 13.1.4 Kimberly-Clark Main Business Overview
 - 13.1.5 Kimberly-Clark Latest Developments
- 13.2 Tork
 - 13.2.1 Tork Company Information
 - 13.2.2 Tork Disposable Hand Towels Product Portfolios and Specifications
- 13.2.3 Tork Disposable Hand Towels Sales, Revenue, Price and Gross Margin (2019-2024)
 - 13.2.4 Tork Main Business Overview
 - 13.2.5 Tork Latest Developments
- 13.3 Procter & Gamble
 - 13.3.1 Procter & Gamble Company Information
- 13.3.2 Procter & Gamble Disposable Hand Towels Product Portfolios and Specifications
- 13.3.3 Procter & Gamble Disposable Hand Towels Sales, Revenue, Price and Gross Margin (2019-2024)
 - 13.3.4 Procter & Gamble Main Business Overview
 - 13.3.5 Procter & Gamble Latest Developments
- 13.4 Georgia-Pacific
 - 13.4.1 Georgia-Pacific Company Information
 - 13.4.2 Georgia-Pacific Disposable Hand Towels Product Portfolios and Specifications
- 13.4.3 Georgia-Pacific Disposable Hand Towels Sales, Revenue, Price and Gross Margin (2019-2024)
- 13.4.4 Georgia-Pacific Main Business Overview



- 13.4.5 Georgia-Pacific Latest Developments
- 13.5 Sofidel
 - 13.5.1 Sofidel Company Information
 - 13.5.2 Sofidel Disposable Hand Towels Product Portfolios and Specifications
- 13.5.3 Sofidel Disposable Hand Towels Sales, Revenue, Price and Gross Margin (2019-2024)
 - 13.5.4 Sofidel Main Business Overview
 - 13.5.5 Sofidel Latest Developments
- 13.6 Empresas CMPC
 - 13.6.1 Empresas CMPC Company Information
- 13.6.2 Empresas CMPC Disposable Hand Towels Product Portfolios and Specifications
- 13.6.3 Empresas CMPC Disposable Hand Towels Sales, Revenue, Price and Gross Margin (2019-2024)
 - 13.6.4 Empresas CMPC Main Business Overview
 - 13.6.5 Empresas CMPC Latest Developments
- 13.7 Hengan International
 - 13.7.1 Hengan International Company Information
- 13.7.2 Hengan International Disposable Hand Towels Product Portfolios and Specifications
- 13.7.3 Hengan International Disposable Hand Towels Sales, Revenue, Price and Gross Margin (2019-2024)
 - 13.7.4 Hengan International Main Business Overview
 - 13.7.5 Hengan International Latest Developments
- 13.8 APP (Sinar Mas Group)
 - 13.8.1 APP (Sinar Mas Group) Company Information
- 13.8.2 APP (Sinar Mas Group) Disposable Hand Towels Product Portfolios and Specifications
- 13.8.3 APP (Sinar Mas Group) Disposable Hand Towels Sales, Revenue, Price and Gross Margin (2019-2024)
 - 13.8.4 APP (Sinar Mas Group) Main Business Overview
 - 13.8.5 APP (Sinar Mas Group) Latest Developments
- 13.9 WEPA
 - 13.9.1 WEPA Company Information
 - 13.9.2 WEPA Disposable Hand Towels Product Portfolios and Specifications
- 13.9.3 WEPA Disposable Hand Towels Sales, Revenue, Price and Gross Margin (2019-2024)
 - 13.9.4 WEPA Main Business Overview
 - 13.9.5 WEPA Latest Developments



- 13.10 Metsa Group
 - 13.10.1 Metsa Group Company Information
 - 13.10.2 Metsa Group Disposable Hand Towels Product Portfolios and Specifications
- 13.10.3 Metsa Group Disposable Hand Towels Sales, Revenue, Price and Gross Margin (2019-2024)
 - 13.10.4 Metsa Group Main Business Overview
 - 13.10.5 Metsa Group Latest Developments
- 13.11 Kruger
 - 13.11.1 Kruger Company Information
 - 13.11.2 Kruger Disposable Hand Towels Product Portfolios and Specifications
- 13.11.3 Kruger Disposable Hand Towels Sales, Revenue, Price and Gross Margin (2019-2024)
 - 13.11.4 Kruger Main Business Overview
 - 13.11.5 Kruger Latest Developments
- 13.12 Cascades
 - 13.12.1 Cascades Company Information
 - 13.12.2 Cascades Disposable Hand Towels Product Portfolios and Specifications
- 13.12.3 Cascades Disposable Hand Towels Sales, Revenue, Price and Gross Margin (2019-2024)
 - 13.12.4 Cascades Main Business Overview
 - 13.12.5 Cascades Latest Developments

14 RESEARCH FINDINGS AND CONCLUSION



List Of Tables

LIST OF TABLES

- Table 1. Disposable Hand Towels Annual Sales CAGR by Geographic Region (2019, 2023 & 2030) & (\$ millions)
- Table 2. Disposable Hand Towels Annual Sales CAGR by Country/Region (2019, 2023 & 2030) & (\$ millions)
- Table 3. Major Players of Paper Towels
- Table 4. Major Players of Plant Fiber Towels
- Table 5. Global Disposable Hand Towels Sales by Type (2019-2024) & (K Units)
- Table 6. Global Disposable Hand Towels Sales Market Share by Type (2019-2024)
- Table 7. Global Disposable Hand Towels Revenue by Type (2019-2024) & (\$ million)
- Table 8. Global Disposable Hand Towels Revenue Market Share by Type (2019-2024)
- Table 9. Global Disposable Hand Towels Sale Price by Type (2019-2024) & (US\$/Unit)
- Table 10. Global Disposable Hand Towels Sales by Application (2019-2024) & (K Units)
- Table 11. Global Disposable Hand Towels Sales Market Share by Application (2019-2024)
- Table 12. Global Disposable Hand Towels Revenue by Application (2019-2024)
- Table 13. Global Disposable Hand Towels Revenue Market Share by Application (2019-2024)
- Table 14. Global Disposable Hand Towels Sale Price by Application (2019-2024) & (US\$/Unit)
- Table 15. Global Disposable Hand Towels Sales by Company (2019-2024) & (K Units)
- Table 16. Global Disposable Hand Towels Sales Market Share by Company (2019-2024)
- Table 17. Global Disposable Hand Towels Revenue by Company (2019-2024) (\$ Millions)
- Table 18. Global Disposable Hand Towels Revenue Market Share by Company (2019-2024)
- Table 19. Global Disposable Hand Towels Sale Price by Company (2019-2024) & (US\$/Unit)
- Table 20. Key Manufacturers Disposable Hand Towels Producing Area Distribution and Sales Area
- Table 21. Players Disposable Hand Towels Products Offered
- Table 22. Disposable Hand Towels Concentration Ratio (CR3, CR5 and CR10) & (2019-2024)
- Table 23. New Products and Potential Entrants
- Table 24. Mergers & Acquisitions, Expansion



- Table 25. Global Disposable Hand Towels Sales by Geographic Region (2019-2024) & (K Units)
- Table 26. Global Disposable Hand Towels Sales Market Share Geographic Region (2019-2024)
- Table 27. Global Disposable Hand Towels Revenue by Geographic Region (2019-2024) & (\$ millions)
- Table 28. Global Disposable Hand Towels Revenue Market Share by Geographic Region (2019-2024)
- Table 29. Global Disposable Hand Towels Sales by Country/Region (2019-2024) & (K Units)
- Table 30. Global Disposable Hand Towels Sales Market Share by Country/Region (2019-2024)
- Table 31. Global Disposable Hand Towels Revenue by Country/Region (2019-2024) & (\$ millions)
- Table 32. Global Disposable Hand Towels Revenue Market Share by Country/Region (2019-2024)
- Table 33. Americas Disposable Hand Towels Sales by Country (2019-2024) & (K Units)
- Table 34. Americas Disposable Hand Towels Sales Market Share by Country (2019-2024)
- Table 35. Americas Disposable Hand Towels Revenue by Country (2019-2024) & (\$ Millions)
- Table 36. Americas Disposable Hand Towels Revenue Market Share by Country (2019-2024)
- Table 37. Americas Disposable Hand Towels Sales by Type (2019-2024) & (K Units)
- Table 38. Americas Disposable Hand Towels Sales by Application (2019-2024) & (K Units)
- Table 39. APAC Disposable Hand Towels Sales by Region (2019-2024) & (K Units)
- Table 40. APAC Disposable Hand Towels Sales Market Share by Region (2019-2024)
- Table 41. APAC Disposable Hand Towels Revenue by Region (2019-2024) & (\$ Millions)
- Table 42. APAC Disposable Hand Towels Revenue Market Share by Region (2019-2024)
- Table 43. APAC Disposable Hand Towels Sales by Type (2019-2024) & (K Units)
- Table 44. APAC Disposable Hand Towels Sales by Application (2019-2024) & (K Units)
- Table 45. Europe Disposable Hand Towels Sales by Country (2019-2024) & (K Units)
- Table 46. Europe Disposable Hand Towels Sales Market Share by Country (2019-2024)
- Table 47. Europe Disposable Hand Towels Revenue by Country (2019-2024) & (\$ Millions)
- Table 48. Europe Disposable Hand Towels Revenue Market Share by Country



(2019-2024)

Table 49. Europe Disposable Hand Towels Sales by Type (2019-2024) & (K Units)

Table 50. Europe Disposable Hand Towels Sales by Application (2019-2024) & (K Units)

Table 51. Middle East & Africa Disposable Hand Towels Sales by Country (2019-2024) & (K Units)

Table 52. Middle East & Africa Disposable Hand Towels Sales Market Share by Country (2019-2024)

Table 53. Middle East & Africa Disposable Hand Towels Revenue by Country (2019-2024) & (\$ Millions)

Table 54. Middle East & Africa Disposable Hand Towels Revenue Market Share by Country (2019-2024)

Table 55. Middle East & Africa Disposable Hand Towels Sales by Type (2019-2024) & (K Units)

Table 56. Middle East & Africa Disposable Hand Towels Sales by Application (2019-2024) & (K Units)

Table 57. Key Market Drivers & Growth Opportunities of Disposable Hand Towels

Table 58. Key Market Challenges & Risks of Disposable Hand Towels

Table 59. Key Industry Trends of Disposable Hand Towels

Table 60. Disposable Hand Towels Raw Material

Table 61. Key Suppliers of Raw Materials

Table 62. Disposable Hand Towels Distributors List

Table 63. Disposable Hand Towels Customer List

Table 64. Global Disposable Hand Towels Sales Forecast by Region (2025-2030) & (K Units)

Table 65. Global Disposable Hand Towels Revenue Forecast by Region (2025-2030) & (\$ millions)

Table 66. Americas Disposable Hand Towels Sales Forecast by Country (2025-2030) & (K Units)

Table 67. Americas Disposable Hand Towels Revenue Forecast by Country (2025-2030) & (\$ millions)

Table 68. APAC Disposable Hand Towels Sales Forecast by Region (2025-2030) & (K Units)

Table 69. APAC Disposable Hand Towels Revenue Forecast by Region (2025-2030) & (\$ millions)

Table 70. Europe Disposable Hand Towels Sales Forecast by Country (2025-2030) & (K Units)

Table 71. Europe Disposable Hand Towels Revenue Forecast by Country (2025-2030) & (\$ millions)



Table 72. Middle East & Africa Disposable Hand Towels Sales Forecast by Country (2025-2030) & (K Units)

Table 73. Middle East & Africa Disposable Hand Towels Revenue Forecast by Country (2025-2030) & (\$ millions)

Table 74. Global Disposable Hand Towels Sales Forecast by Type (2025-2030) & (K Units)

Table 75. Global Disposable Hand Towels Revenue Forecast by Type (2025-2030) & (\$ Millions)

Table 76. Global Disposable Hand Towels Sales Forecast by Application (2025-2030) & (K Units)

Table 77. Global Disposable Hand Towels Revenue Forecast by Application (2025-2030) & (\$ Millions)

Table 78. Kimberly-Clark Basic Information, Disposable Hand Towels Manufacturing Base, Sales Area and Its Competitors

Table 79. Kimberly-Clark Disposable Hand Towels Product Portfolios and Specifications

Table 80. Kimberly-Clark Disposable Hand Towels Sales (K Units), Revenue (\$ Million),

Price (US\$/Unit) and Gross Margin (2019-2024)

Table 81. Kimberly-Clark Main Business

Table 82. Kimberly-Clark Latest Developments

Table 83. Tork Basic Information, Disposable Hand Towels Manufacturing Base, Sales Area and Its Competitors

Table 84. Tork Disposable Hand Towels Product Portfolios and Specifications

Table 85. Tork Disposable Hand Towels Sales (K Units), Revenue (\$ Million), Price (US\$/Unit) and Gross Margin (2019-2024)

Table 86. Tork Main Business

Table 87. Tork Latest Developments

Table 88. Procter & Gamble Basic Information, Disposable Hand Towels Manufacturing Base, Sales Area and Its Competitors

Table 89. Procter & Gamble Disposable Hand Towels Product Portfolios and Specifications

Table 90. Procter & Gamble Disposable Hand Towels Sales (K Units), Revenue (\$ Million), Price (US\$/Unit) and Gross Margin (2019-2024)

Table 91. Procter & Gamble Main Business

Table 92. Procter & Gamble Latest Developments

Table 93. Georgia-Pacific Basic Information, Disposable Hand Towels Manufacturing Base, Sales Area and Its Competitors

Table 94. Georgia-Pacific Disposable Hand Towels Product Portfolios and Specifications

Table 95. Georgia-Pacific Disposable Hand Towels Sales (K Units), Revenue (\$



Million), Price (US\$/Unit) and Gross Margin (2019-2024)

Table 96. Georgia-Pacific Main Business

Table 97. Georgia-Pacific Latest Developments

Table 98. Sofidel Basic Information, Disposable Hand Towels Manufacturing Base,

Sales Area and Its Competitors

Table 99. Sofidel Disposable Hand Towels Product Portfolios and Specifications

Table 100. Sofidel Disposable Hand Towels Sales (K Units), Revenue (\$ Million), Price (US\$/Unit) and Gross Margin (2019-2024)

Table 101. Sofidel Main Business

Table 102. Sofidel Latest Developments

Table 103. Empresas CMPC Basic Information, Disposable Hand Towels Manufacturing

Base, Sales Area and Its Competitors

Table 104. Empresas CMPC Disposable Hand Towels Product Portfolios and Specifications

Table 105. Empresas CMPC Disposable Hand Towels Sales (K Units), Revenue (\$

Million), Price (US\$/Unit) and Gross Margin (2019-2024)

Table 106. Empresas CMPC Main Business

Table 107. Empresas CMPC Latest Developments

Table 108. Hengan International Basic Information, Disposable Hand Towels

Manufacturing Base, Sales Area and Its Competitors

Table 109. Hengan International Disposable Hand Towels Product Portfolios and Specifications

Table 110. Hengan International Disposable Hand Towels Sales (K Units), Revenue (\$

Million), Price (US\$/Unit) and Gross Margin (2019-2024)

Table 111. Hengan International Main Business

Table 112. Hengan International Latest Developments

Table 113. APP (Sinar Mas Group) Basic Information, Disposable Hand Towels

Manufacturing Base, Sales Area and Its Competitors

Table 114. APP (Sinar Mas Group) Disposable Hand Towels Product Portfolios and Specifications

Table 115. APP (Sinar Mas Group) Disposable Hand Towels Sales (K Units), Revenue

(\$ Million), Price (US\$/Unit) and Gross Margin (2019-2024)

Table 116. APP (Sinar Mas Group) Main Business

Table 117. APP (Sinar Mas Group) Latest Developments

Table 118. WEPA Basic Information, Disposable Hand Towels Manufacturing Base,

Sales Area and Its Competitors

Table 119. WEPA Disposable Hand Towels Product Portfolios and Specifications

Table 120. WEPA Disposable Hand Towels Sales (K Units), Revenue (\$ Million), Price

(US\$/Unit) and Gross Margin (2019-2024)



Table 121. WEPA Main Business

Table 122. WEPA Latest Developments

Table 123. Metsa Group Basic Information, Disposable Hand Towels Manufacturing

Base, Sales Area and Its Competitors

Table 124. Metsa Group Disposable Hand Towels Product Portfolios and Specifications

Table 125. Metsa Group Disposable Hand Towels Sales (K Units), Revenue (\$ Million),

Price (US\$/Unit) and Gross Margin (2019-2024)

Table 126. Metsa Group Main Business

Table 127. Metsa Group Latest Developments

Table 128. Kruger Basic Information, Disposable Hand Towels Manufacturing Base,

Sales Area and Its Competitors

Table 129. Kruger Disposable Hand Towels Product Portfolios and Specifications

Table 130. Kruger Disposable Hand Towels Sales (K Units), Revenue (\$ Million), Price

(US\$/Unit) and Gross Margin (2019-2024)

Table 131. Kruger Main Business

Table 132. Kruger Latest Developments

Table 133. Cascades Basic Information, Disposable Hand Towels Manufacturing Base,

Sales Area and Its Competitors

Table 134. Cascades Disposable Hand Towels Product Portfolios and Specifications

Table 135. Cascades Disposable Hand Towels Sales (K Units), Revenue (\$ Million),

Price (US\$/Unit) and Gross Margin (2019-2024)

Table 136. Cascades Main Business

Table 137. Cascades Latest Developments



List Of Figures

LIST OF FIGURES

- Figure 1. Picture of Disposable Hand Towels
- Figure 2. Disposable Hand Towels Report Years Considered
- Figure 3. Research Objectives
- Figure 4. Research Methodology
- Figure 5. Research Process and Data Source
- Figure 6. Global Disposable Hand Towels Sales Growth Rate 2019-2030 (K Units)
- Figure 7. Global Disposable Hand Towels Revenue Growth Rate 2019-2030 (\$ Millions)
- Figure 8. Disposable Hand Towels Sales by Region (2019, 2023 & 2030) & (\$ Millions)
- Figure 9. Product Picture of Paper Towels
- Figure 10. Product Picture of Plant Fiber Towels
- Figure 11. Global Disposable Hand Towels Sales Market Share by Type in 2023
- Figure 12. Global Disposable Hand Towels Revenue Market Share by Type (2019-2024)
- Figure 13. Disposable Hand Towels Consumed in Household
- Figure 14. Global Disposable Hand Towels Market: Household (2019-2024) & (K Units)
- Figure 15. Disposable Hand Towels Consumed in Commercial
- Figure 16. Global Disposable Hand Towels Market: Commercial (2019-2024) & (K Units)
- Figure 17. Global Disposable Hand Towels Sales Market Share by Application (2023)
- Figure 18. Global Disposable Hand Towels Revenue Market Share by Application in 2023
- Figure 19. Disposable Hand Towels Sales Market by Company in 2023 (K Units)
- Figure 20. Global Disposable Hand Towels Sales Market Share by Company in 2023
- Figure 21. Disposable Hand Towels Revenue Market by Company in 2023 (\$ Million)
- Figure 22. Global Disposable Hand Towels Revenue Market Share by Company in 2023
- Figure 23. Global Disposable Hand Towels Sales Market Share by Geographic Region (2019-2024)
- Figure 24. Global Disposable Hand Towels Revenue Market Share by Geographic Region in 2023
- Figure 25. Americas Disposable Hand Towels Sales 2019-2024 (K Units)
- Figure 26. Americas Disposable Hand Towels Revenue 2019-2024 (\$ Millions)
- Figure 27. APAC Disposable Hand Towels Sales 2019-2024 (K Units)
- Figure 28. APAC Disposable Hand Towels Revenue 2019-2024 (\$ Millions)
- Figure 29. Europe Disposable Hand Towels Sales 2019-2024 (K Units)



- Figure 30. Europe Disposable Hand Towels Revenue 2019-2024 (\$ Millions)
- Figure 31. Middle East & Africa Disposable Hand Towels Sales 2019-2024 (K Units)
- Figure 32. Middle East & Africa Disposable Hand Towels Revenue 2019-2024 (\$ Millions)
- Figure 33. Americas Disposable Hand Towels Sales Market Share by Country in 2023
- Figure 34. Americas Disposable Hand Towels Revenue Market Share by Country in 2023
- Figure 35. Americas Disposable Hand Towels Sales Market Share by Type (2019-2024)
- Figure 36. Americas Disposable Hand Towels Sales Market Share by Application (2019-2024)
- Figure 37. United States Disposable Hand Towels Revenue Growth 2019-2024 (\$ Millions)
- Figure 38. Canada Disposable Hand Towels Revenue Growth 2019-2024 (\$ Millions)
- Figure 39. Mexico Disposable Hand Towels Revenue Growth 2019-2024 (\$ Millions)
- Figure 40. Brazil Disposable Hand Towels Revenue Growth 2019-2024 (\$ Millions)
- Figure 41. APAC Disposable Hand Towels Sales Market Share by Region in 2023
- Figure 42. APAC Disposable Hand Towels Revenue Market Share by Regions in 2023
- Figure 43. APAC Disposable Hand Towels Sales Market Share by Type (2019-2024)
- Figure 44. APAC Disposable Hand Towels Sales Market Share by Application (2019-2024)
- Figure 45. China Disposable Hand Towels Revenue Growth 2019-2024 (\$ Millions)
- Figure 46. Japan Disposable Hand Towels Revenue Growth 2019-2024 (\$ Millions)
- Figure 47. South Korea Disposable Hand Towels Revenue Growth 2019-2024 (\$ Millions)
- Figure 48. Southeast Asia Disposable Hand Towels Revenue Growth 2019-2024 (\$ Millions)
- Figure 49. India Disposable Hand Towels Revenue Growth 2019-2024 (\$ Millions)
- Figure 50. Australia Disposable Hand Towels Revenue Growth 2019-2024 (\$ Millions)
- Figure 51. China Taiwan Disposable Hand Towels Revenue Growth 2019-2024 (\$ Millions)
- Figure 52. Europe Disposable Hand Towels Sales Market Share by Country in 2023
- Figure 53. Europe Disposable Hand Towels Revenue Market Share by Country in 2023
- Figure 54. Europe Disposable Hand Towels Sales Market Share by Type (2019-2024)
- Figure 55. Europe Disposable Hand Towels Sales Market Share by Application (2019-2024)
- Figure 56. Germany Disposable Hand Towels Revenue Growth 2019-2024 (\$ Millions)
- Figure 57. France Disposable Hand Towels Revenue Growth 2019-2024 (\$ Millions)
- Figure 58. UK Disposable Hand Towels Revenue Growth 2019-2024 (\$ Millions)
- Figure 59. Italy Disposable Hand Towels Revenue Growth 2019-2024 (\$ Millions)



- Figure 60. Russia Disposable Hand Towels Revenue Growth 2019-2024 (\$ Millions)
- Figure 61. Middle East & Africa Disposable Hand Towels Sales Market Share by Country in 2023
- Figure 62. Middle East & Africa Disposable Hand Towels Revenue Market Share by Country in 2023
- Figure 63. Middle East & Africa Disposable Hand Towels Sales Market Share by Type (2019-2024)
- Figure 64. Middle East & Africa Disposable Hand Towels Sales Market Share by Application (2019-2024)
- Figure 65. Egypt Disposable Hand Towels Revenue Growth 2019-2024 (\$ Millions)
- Figure 66. South Africa Disposable Hand Towels Revenue Growth 2019-2024 (\$ Millions)
- Figure 67. Israel Disposable Hand Towels Revenue Growth 2019-2024 (\$ Millions)
- Figure 68. Turkey Disposable Hand Towels Revenue Growth 2019-2024 (\$ Millions)
- Figure 69. GCC Country Disposable Hand Towels Revenue Growth 2019-2024 (\$ Millions)
- Figure 70. Manufacturing Cost Structure Analysis of Disposable Hand Towels in 2023
- Figure 71. Manufacturing Process Analysis of Disposable Hand Towels
- Figure 72. Industry Chain Structure of Disposable Hand Towels
- Figure 73. Channels of Distribution
- Figure 74. Global Disposable Hand Towels Sales Market Forecast by Region (2025-2030)
- Figure 75. Global Disposable Hand Towels Revenue Market Share Forecast by Region (2025-2030)
- Figure 76. Global Disposable Hand Towels Sales Market Share Forecast by Type (2025-2030)
- Figure 77. Global Disposable Hand Towels Revenue Market Share Forecast by Type (2025-2030)
- Figure 78. Global Disposable Hand Towels Sales Market Share Forecast by Application (2025-2030)
- Figure 79. Global Disposable Hand Towels Revenue Market Share Forecast by Application (2025-2030)



I would like to order

Product name: Global Disposable Hand Towels Market Growth 2024-2030

Product link: https://marketpublishers.com/r/G5C1E87333C8EN.html

Price: US\$ 3,660.00 (Single User License / Electronic Delivery)

If you want to order Corporate License or Hard Copy, please, contact our Customer

Service:

info@marketpublishers.com

Payment

To pay by Credit Card (Visa, MasterCard, American Express, PayPal), please, click button on product page https://marketpublishers.com/r/G5C1E87333C8EN.html

To pay by Wire Transfer, please, fill in your contact details in the form below:

First name:	
Last name:	
Email:	
Company:	
Address:	
City:	
Zip code:	
Country:	
Tel:	
Fax:	
Your message:	
	**All fields are required
	Custumer signature

Please, note that by ordering from marketpublishers.com you are agreeing to our Terms & Conditions at https://marketpublishers.com/docs/terms.html

To place an order via fax simply print this form, fill in the information below and fax the completed form to +44 20 7900 3970