

Global Digital Smart Waste Management Sensors and Software Market Growth (Status and Outlook) 2024-2030

https://marketpublishers.com/r/G233A3092385EN.html

Date: July 2024

Pages: 142

Price: US\$ 3,660.00 (Single User License)

ID: G233A3092385EN

Abstracts

The report requires updating with new data and is sent in 48 hours after order is placed.

Digital smart waste management refers to any system that uses technology to make trash collection more efficient, cost-effective and environmentally friendly. Most of these systems are equipped with the Internet of Things (IoT), a monitoring technology that collects and tracks real-time data, which gives municipalities, cities and waste collectors the ability to optimize their waste operations, become more sustainable, and make smarter business decisions.

Smart waste management focuses on solving the previously mentioned solid waste management problems using sensors, intelligent monitoring systems, and mobile applications. The first smart waste management solution to make the waste collection process more efficient is sensors. Sensors can measure the fill level of the containers and provide updated information at any time and notify waste management services to empty them when they are full or almost full. These devices help optimize the best possible route containing fully filled containers and create smart schedules for drivers. The selection of the containers also minimizes the need for trash collection staff because their duties are deduced. They can also alert the waste management companies or municipalities if an undesirable incident happens such as sudden temperature rise or displacement of the container by their GPS features.

IoT solutions for solid waste management problems offer municipalities data intelligence and real-time insights. In that regard, the fill patterns of specific containers can be identified by historical data and managed accordingly in the long term. In addition to hardware solutions, mobile applications are used to overcome the challenges in the



regular waste management system, such as keeping track of the drivers while they are operating on the field.

The global Digital Smart Waste Management Sensors and Software market size is projected to grow from US\$ 558 million in 2024 to US\$ 1579 million in 2030; it is expected to grow at a CAGR of 18.9% from 2024 to 2030.

LPI (LP Information)' newest research report, the "Digital Smart Waste Management Sensors and Software Industry Forecast" looks at past sales and reviews total world Digital Smart Waste Management Sensors and Software sales in 2022, providing a comprehensive analysis by region and market sector of projected Digital Smart Waste Management Sensors and Software sales for 2023 through 2029. With Digital Smart Waste Management Sensors and Software sales broken down by region, market sector and sub-sector, this report provides a detailed analysis in US\$ millions of the world Digital Smart Waste Management Sensors and Software industry.

This Insight Report provides a comprehensive analysis of the global Digital Smart Waste Management Sensors and Software landscape and highlights key trends related to product segmentation, company formation, revenue, and market share, latest development, and M&A activity. This report also analyses the strategies of leading global companies with a focus on Digital Smart Waste Management Sensors and Software portfolios and capabilities, market entry strategies, market positions, and geographic footprints, to better understand these firms' unique position in an accelerating global Digital Smart Waste Management Sensors and Software market.

This Insight Report evaluates the key market trends, drivers, and affecting factors shaping the global outlook for Digital Smart Waste Management Sensors and Software and breaks down the forecast by Type, by Application, geography, and market size to highlight emerging pockets of opportunity. With a transparent methodology based on hundreds of bottom-up qualitative and quantitative market inputs, this study forecast offers a highly nuanced view of the current state and future trajectory in the global Digital Smart Waste Management Sensors and Software.

United States market for Digital Smart Waste Management Sensors and Software is estimated to increase from US\$ million in 2023 to US\$ million by 2030, at a CAGR of % from 2024 through 2030.

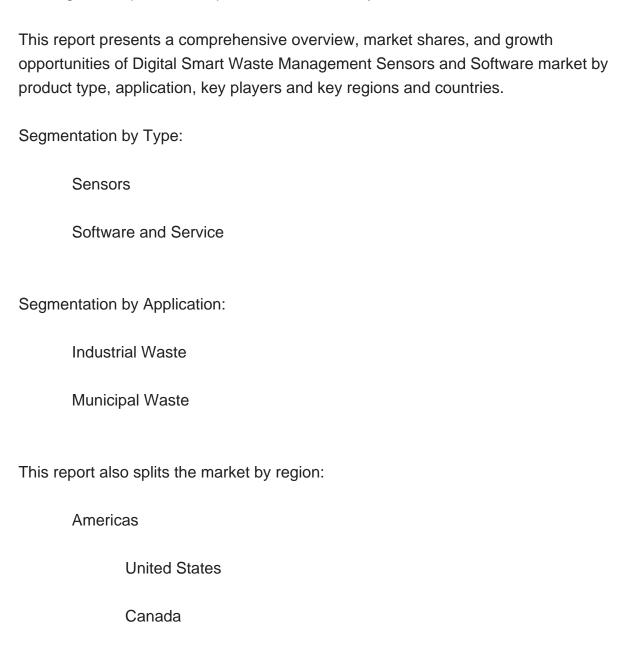
China market for Digital Smart Waste Management Sensors and Software is estimated to increase from US\$ million in 2023 to US\$ million by 2030, at a CAGR of % from 2024



through 2030.

Europe market for Digital Smart Waste Management Sensors and Software is estimated to increase from US\$ million in 2023 to US\$ million by 2030, at a CAGR of % from 2024 through 2030.

Global key Digital Smart Waste Management Sensors and Software players cover Waste Vision, RecycleSmart, Bell, Bigbelly, Evreka, etc. In terms of revenue, the global two largest companies occupied for a share nearly % in 2023.



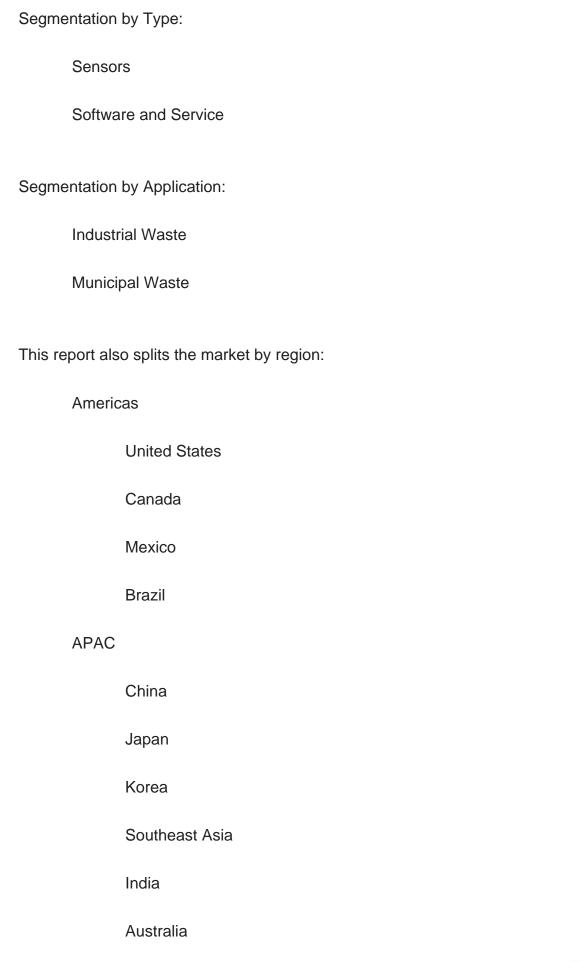
Mexico

Brazil

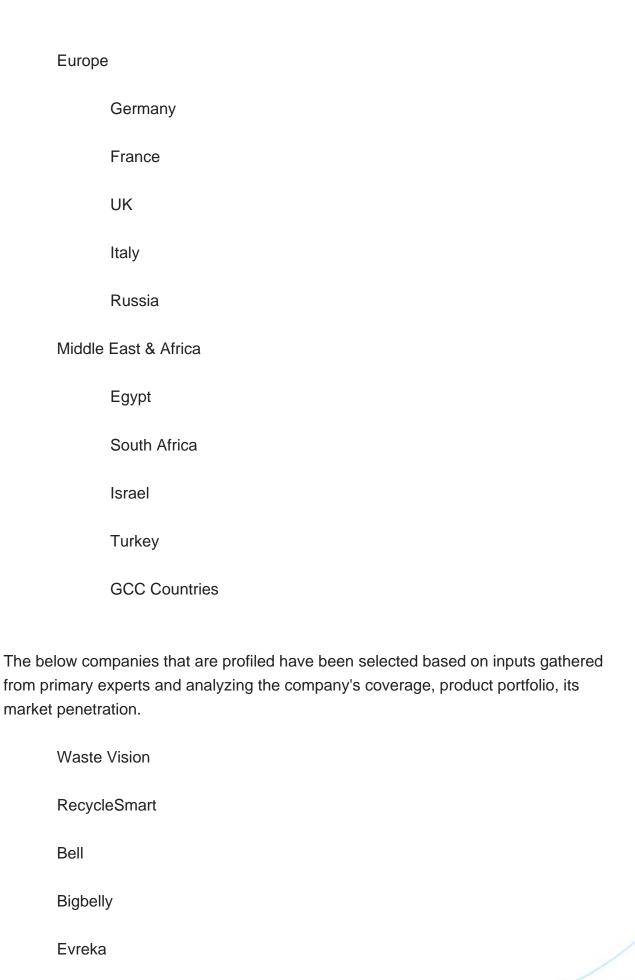


APAC		
	China	
	Japan	
	Korea	
	Southeast Asia	
	India	
	Australia	
Europe		
	Germany	
	France	
	UK	
	Italy	
	Russia	
Middle East & Africa		
	Egypt	
	South Africa	
	Israel	
	Turkey	
	GCC Countries	











Waste Solutions
Enevo
Ecube Labs
Sigrenea
Wellness TechGroup
Waste Harmonics
Compology
Tekelek
BH Technologies
Mr. Fill
Superfy
BrighterBins
RealPage (Thoma Bravo)
Sensoneo
TST Sistemas
Libelium
Abel Sensors
Faststream
EcoMobile



Contents

1 SCOPE OF THE REPORT

- 1.1 Market Introduction
- 1.2 Years Considered
- 1.3 Research Objectives
- 1.4 Market Research Methodology
- 1.5 Research Process and Data Source
- 1.6 Economic Indicators
- 1.7 Currency Considered
- 1.8 Market Estimation Caveats

2 EXECUTIVE SUMMARY

- 2.1 World Market Overview
- 2.1.1 Global Digital Smart Waste Management Sensors and Software Market Size 2019-2030
- 2.1.2 Digital Smart Waste Management Sensors and Software Market Size CAGR by Region (2019 VS 2023 VS 2030)
- 2.1.3 World Current & Future Analysis for Digital Smart Waste Management Sensors and Software by Country/Region, 2019, 2023 & 2030
- 2.2 Digital Smart Waste Management Sensors and Software Segment by Type
 - 2.2.1 Sensors
 - 2.2.2 Software and Service
- 2.3 Digital Smart Waste Management Sensors and Software Market Size by Type
- 2.3.1 Digital Smart Waste Management Sensors and Software Market Size CAGR by Type (2019 VS 2023 VS 2030)
- 2.3.2 Global Digital Smart Waste Management Sensors and Software Market Size Market Share by Type (2019-2024)
- 2.4 Digital Smart Waste Management Sensors and Software Segment by Application
 - 2.4.1 Industrial Waste
 - 2.4.2 Municipal Waste
- 2.5 Digital Smart Waste Management Sensors and Software Market Size by Application
- 2.5.1 Digital Smart Waste Management Sensors and Software Market Size CAGR by Application (2019 VS 2023 VS 2030)
- 2.5.2 Global Digital Smart Waste Management Sensors and Software Market Size Market Share by Application (2019-2024)



3 DIGITAL SMART WASTE MANAGEMENT SENSORS AND SOFTWARE MARKET SIZE BY PLAYER

- 3.1 Digital Smart Waste Management Sensors and Software Market Size Market Share by Player
- 3.1.1 Global Digital Smart Waste Management Sensors and Software Revenue by Player (2019-2024)
- 3.1.2 Global Digital Smart Waste Management Sensors and Software Revenue Market Share by Player (2019-2024)
- 3.2 Global Digital Smart Waste Management Sensors and Software Key Players Head office and Products Offered
- 3.3 Market Concentration Rate Analysis
 - 3.3.1 Competition Landscape Analysis
 - 3.3.2 Concentration Ratio (CR3, CR5 and CR10) & (2022-2024)
- 3.4 New Products and Potential Entrants
- 3.5 Mergers & Acquisitions, Expansion

4 DIGITAL SMART WASTE MANAGEMENT SENSORS AND SOFTWARE BY REGION

- 4.1 Digital Smart Waste Management Sensors and Software Market Size by Region (2019-2024)
- 4.2 Global Digital Smart Waste Management Sensors and Software Annual Revenue by Country/Region (2019-2024)
- 4.3 Americas Digital Smart Waste Management Sensors and Software Market Size Growth (2019-2024)
- 4.4 APAC Digital Smart Waste Management Sensors and Software Market Size Growth (2019-2024)
- 4.5 Europe Digital Smart Waste Management Sensors and Software Market Size Growth (2019-2024)
- 4.6 Middle East & Africa Digital Smart Waste Management Sensors and Software Market Size Growth (2019-2024)

5 AMERICAS

- 5.1 Americas Digital Smart Waste Management Sensors and Software Market Size by Country (2019-2024)
- 5.2 Americas Digital Smart Waste Management Sensors and Software Market Size by Type (2019-2024)



- 5.3 Americas Digital Smart Waste Management Sensors and Software Market Size by Application (2019-2024)
- 5.4 United States
- 5.5 Canada
- 5.6 Mexico
- 5.7 Brazil

6 APAC

- 6.1 APAC Digital Smart Waste Management Sensors and Software Market Size by Region (2019-2024)
- 6.2 APAC Digital Smart Waste Management Sensors and Software Market Size by Type (2019-2024)
- 6.3 APAC Digital Smart Waste Management Sensors and Software Market Size by Application (2019-2024)
- 6.4 China
- 6.5 Japan
- 6.6 South Korea
- 6.7 Southeast Asia
- 6.8 India
- 6.9 Australia

7 EUROPE

- 7.1 Europe Digital Smart Waste Management Sensors and Software Market Size by Country (2019-2024)
- 7.2 Europe Digital Smart Waste Management Sensors and Software Market Size by Type (2019-2024)
- 7.3 Europe Digital Smart Waste Management Sensors and Software Market Size by Application (2019-2024)
- 7.4 Germany
- 7.5 France
- 7.6 UK
- 7.7 Italy
- 7.8 Russia

8 MIDDLE EAST & AFRICA

8.1 Middle East & Africa Digital Smart Waste Management Sensors and Software by



Region (2019-2024)

- 8.2 Middle East & Africa Digital Smart Waste Management Sensors and Software Market Size by Type (2019-2024)
- 8.3 Middle East & Africa Digital Smart Waste Management Sensors and Software Market Size by Application (2019-2024)
- 8.4 Egypt
- 8.5 South Africa
- 8.6 Israel
- 8.7 Turkev
- 8.8 GCC Countries

9 MARKET DRIVERS, CHALLENGES AND TRENDS

- 9.1 Market Drivers & Growth Opportunities
- 9.2 Market Challenges & Risks
- 9.3 Industry Trends

10 GLOBAL DIGITAL SMART WASTE MANAGEMENT SENSORS AND SOFTWARE MARKET FORECAST

- 10.1 Global Digital Smart Waste Management Sensors and Software Forecast by Region (2025-2030)
- 10.1.1 Global Digital Smart Waste Management Sensors and Software Forecast by Region (2025-2030)
 - 10.1.2 Americas Digital Smart Waste Management Sensors and Software Forecast
 - 10.1.3 APAC Digital Smart Waste Management Sensors and Software Forecast
 - 10.1.4 Europe Digital Smart Waste Management Sensors and Software Forecast
- 10.1.5 Middle East & Africa Digital Smart Waste Management Sensors and Software Forecast
- 10.2 Americas Digital Smart Waste Management Sensors and Software Forecast by Country (2025-2030)
- 10.2.1 United States Market Digital Smart Waste Management Sensors and Software Forecast
- 10.2.2 Canada Market Digital Smart Waste Management Sensors and Software Forecast
- 10.2.3 Mexico Market Digital Smart Waste Management Sensors and Software Forecast
- 10.2.4 Brazil Market Digital Smart Waste Management Sensors and Software Forecast 10.3 APAC Digital Smart Waste Management Sensors and Software Forecast by



Region (2025-2030)

- 10.3.1 China Digital Smart Waste Management Sensors and Software Market Forecast
- 10.3.2 Japan Market Digital Smart Waste Management Sensors and Software Forecast
- 10.3.3 Korea Market Digital Smart Waste Management Sensors and Software Forecast
- 10.3.4 Southeast Asia Market Digital Smart Waste Management Sensors and Software Forecast
- 10.3.5 India Market Digital Smart Waste Management Sensors and Software Forecast
- 10.3.6 Australia Market Digital Smart Waste Management Sensors and Software Forecast
- 10.4 Europe Digital Smart Waste Management Sensors and Software Forecast by Country (2025-2030)
- 10.4.1 Germany Market Digital Smart Waste Management Sensors and Software Forecast
- 10.4.2 France Market Digital Smart Waste Management Sensors and Software Forecast
- 10.4.3 UK Market Digital Smart Waste Management Sensors and Software Forecast
- 10.4.4 Italy Market Digital Smart Waste Management Sensors and Software Forecast
- 10.4.5 Russia Market Digital Smart Waste Management Sensors and Software Forecast
- 10.5 Middle East & Africa Digital Smart Waste Management Sensors and Software Forecast by Region (2025-2030)
- 10.5.1 Egypt Market Digital Smart Waste Management Sensors and Software Forecast
- 10.5.2 South Africa Market Digital Smart Waste Management Sensors and Software Forecast
 - 10.5.3 Israel Market Digital Smart Waste Management Sensors and Software Forecast
- 10.5.4 Turkey Market Digital Smart Waste Management Sensors and Software Forecast
- 10.6 Global Digital Smart Waste Management Sensors and Software Forecast by Type (2025-2030)
- 10.7 Global Digital Smart Waste Management Sensors and Software Forecast by Application (2025-2030)
- 10.7.1 GCC Countries Market Digital Smart Waste Management Sensors and Software Forecast

11 KEY PLAYERS ANALYSIS



- 11.1 Waste Vision
 - 11.1.1 Waste Vision Company Information
- 11.1.2 Waste Vision Digital Smart Waste Management Sensors and Software Product Offered
- 11.1.3 Waste Vision Digital Smart Waste Management Sensors and Software Revenue, Gross Margin and Market Share (2019-2024)
 - 11.1.4 Waste Vision Main Business Overview
 - 11.1.5 Waste Vision Latest Developments
- 11.2 RecycleSmart
 - 11.2.1 RecycleSmart Company Information
- 11.2.2 RecycleSmart Digital Smart Waste Management Sensors and Software Product Offered
- 11.2.3 RecycleSmart Digital Smart Waste Management Sensors and Software Revenue, Gross Margin and Market Share (2019-2024)
 - 11.2.4 RecycleSmart Main Business Overview
 - 11.2.5 RecycleSmart Latest Developments
- 11.3 Bell
 - 11.3.1 Bell Company Information
 - 11.3.2 Bell Digital Smart Waste Management Sensors and Software Product Offered
- 11.3.3 Bell Digital Smart Waste Management Sensors and Software Revenue, Gross Margin and Market Share (2019-2024)
 - 11.3.4 Bell Main Business Overview
 - 11.3.5 Bell Latest Developments
- 11.4 Bigbelly
 - 11.4.1 Bigbelly Company Information
- 11.4.2 Bigbelly Digital Smart Waste Management Sensors and Software Product Offered
- 11.4.3 Bigbelly Digital Smart Waste Management Sensors and Software Revenue, Gross Margin and Market Share (2019-2024)
 - 11.4.4 Bigbelly Main Business Overview
 - 11.4.5 Bigbelly Latest Developments
- 11.5 Evreka
 - 11.5.1 Evreka Company Information
- 11.5.2 Evreka Digital Smart Waste Management Sensors and Software Product Offered
- 11.5.3 Evreka Digital Smart Waste Management Sensors and Software Revenue, Gross Margin and Market Share (2019-2024)
 - 11.5.4 Evreka Main Business Overview



- 11.5.5 Evreka Latest Developments
- 11.6 Waste Solutions
 - 11.6.1 Waste Solutions Company Information
- 11.6.2 Waste Solutions Digital Smart Waste Management Sensors and Software Product Offered
- 11.6.3 Waste Solutions Digital Smart Waste Management Sensors and Software Revenue, Gross Margin and Market Share (2019-2024)
 - 11.6.4 Waste Solutions Main Business Overview
 - 11.6.5 Waste Solutions Latest Developments
- 11.7 Enevo
- 11.7.1 Enevo Company Information
- 11.7.2 Enevo Digital Smart Waste Management Sensors and Software Product Offered
- 11.7.3 Enevo Digital Smart Waste Management Sensors and Software Revenue, Gross Margin and Market Share (2019-2024)
 - 11.7.4 Enevo Main Business Overview
 - 11.7.5 Enevo Latest Developments
- 11.8 Ecube Labs
 - 11.8.1 Ecube Labs Company Information
- 11.8.2 Ecube Labs Digital Smart Waste Management Sensors and Software Product Offered
- 11.8.3 Ecube Labs Digital Smart Waste Management Sensors and Software Revenue, Gross Margin and Market Share (2019-2024)
 - 11.8.4 Ecube Labs Main Business Overview
 - 11.8.5 Ecube Labs Latest Developments
- 11.9 Sigrenea
 - 11.9.1 Sigrenea Company Information
- 11.9.2 Sigrenea Digital Smart Waste Management Sensors and Software Product Offered
- 11.9.3 Sigrenea Digital Smart Waste Management Sensors and Software Revenue, Gross Margin and Market Share (2019-2024)
 - 11.9.4 Sigrenea Main Business Overview
 - 11.9.5 Sigrenea Latest Developments
- 11.10 Wellness TechGroup
 - 11.10.1 Wellness TechGroup Company Information
- 11.10.2 Wellness TechGroup Digital Smart Waste Management Sensors and Software Product Offered
- 11.10.3 Wellness TechGroup Digital Smart Waste Management Sensors and Software Revenue, Gross Margin and Market Share (2019-2024)



- 11.10.4 Wellness TechGroup Main Business Overview
- 11.10.5 Wellness TechGroup Latest Developments
- 11.11 Waste Harmonics
 - 11.11.1 Waste Harmonics Company Information
- 11.11.2 Waste Harmonics Digital Smart Waste Management Sensors and Software Product Offered
- 11.11.3 Waste Harmonics Digital Smart Waste Management Sensors and Software Revenue, Gross Margin and Market Share (2019-2024)
 - 11.11.4 Waste Harmonics Main Business Overview
 - 11.11.5 Waste Harmonics Latest Developments
- 11.12 Compology
 - 11.12.1 Compology Company Information
- 11.12.2 Compology Digital Smart Waste Management Sensors and Software Product Offered
- 11.12.3 Compology Digital Smart Waste Management Sensors and Software Revenue, Gross Margin and Market Share (2019-2024)
 - 11.12.4 Compology Main Business Overview
 - 11.12.5 Compology Latest Developments
- 11.13 Tekelek
 - 11.13.1 Tekelek Company Information
- 11.13.2 Tekelek Digital Smart Waste Management Sensors and Software Product Offered
- 11.13.3 Tekelek Digital Smart Waste Management Sensors and Software Revenue, Gross Margin and Market Share (2019-2024)
 - 11.13.4 Tekelek Main Business Overview
 - 11.13.5 Tekelek Latest Developments
- 11.14 BH Technologies
- 11.14.1 BH Technologies Company Information
- 11.14.2 BH Technologies Digital Smart Waste Management Sensors and Software Product Offered
- 11.14.3 BH Technologies Digital Smart Waste Management Sensors and Software Revenue, Gross Margin and Market Share (2019-2024)
 - 11.14.4 BH Technologies Main Business Overview
 - 11.14.5 BH Technologies Latest Developments
- 11.15 Mr. Fill
 - 11.15.1 Mr. Fill Company Information
- 11.15.2 Mr. Fill Digital Smart Waste Management Sensors and Software Product Offered
- 11.15.3 Mr. Fill Digital Smart Waste Management Sensors and Software Revenue,



Gross Margin and Market Share (2019-2024)

11.15.4 Mr. Fill Main Business Overview

11.15.5 Mr. Fill Latest Developments

11.16 Superfy

11.16.1 Superfy Company Information

11.16.2 Superfy Digital Smart Waste Management Sensors and Software Product Offered

11.16.3 Superfy Digital Smart Waste Management Sensors and Software Revenue, Gross Margin and Market Share (2019-2024)

11.16.4 Superfy Main Business Overview

11.16.5 Superfy Latest Developments

11.17 BrighterBins

11.17.1 BrighterBins Company Information

11.17.2 BrighterBins Digital Smart Waste Management Sensors and Software Product Offered

11.17.3 BrighterBins Digital Smart Waste Management Sensors and Software Revenue, Gross Margin and Market Share (2019-2024)

11.17.4 BrighterBins Main Business Overview

11.17.5 BrighterBins Latest Developments

11.18 RealPage (Thoma Bravo)

11.18.1 RealPage (Thoma Bravo) Company Information

11.18.2 RealPage (Thoma Bravo) Digital Smart Waste Management Sensors and Software Product Offered

11.18.3 RealPage (Thoma Bravo) Digital Smart Waste Management Sensors and Software Revenue, Gross Margin and Market Share (2019-2024)

11.18.4 RealPage (Thoma Bravo) Main Business Overview

11.18.5 RealPage (Thoma Bravo) Latest Developments

11.19 Sensoneo

11.19.1 Sensoneo Company Information

11.19.2 Sensoneo Digital Smart Waste Management Sensors and Software Product Offered

11.19.3 Sensoneo Digital Smart Waste Management Sensors and Software Revenue, Gross Margin and Market Share (2019-2024)

11.19.4 Sensoneo Main Business Overview

11.19.5 Sensoneo Latest Developments

11.20 TST Sistemas

11.20.1 TST Sistemas Company Information

11.20.2 TST Sistemas Digital Smart Waste Management Sensors and Software Product Offered



- 11.20.3 TST Sistemas Digital Smart Waste Management Sensors and Software Revenue, Gross Margin and Market Share (2019-2024)
 - 11.20.4 TST Sistemas Main Business Overview
 - 11.20.5 TST Sistemas Latest Developments
- 11.21 Libelium
 - 11.21.1 Libelium Company Information
- 11.21.2 Libelium Digital Smart Waste Management Sensors and Software Product Offered
- 11.21.3 Libelium Digital Smart Waste Management Sensors and Software Revenue, Gross Margin and Market Share (2019-2024)
 - 11.21.4 Libelium Main Business Overview
 - 11.21.5 Libelium Latest Developments
- 11.22 Abel Sensors
 - 11.22.1 Abel Sensors Company Information
- 11.22.2 Abel Sensors Digital Smart Waste Management Sensors and Software

Product Offered

- 11.22.3 Abel Sensors Digital Smart Waste Management Sensors and Software Revenue, Gross Margin and Market Share (2019-2024)
 - 11.22.4 Abel Sensors Main Business Overview
 - 11.22.5 Abel Sensors Latest Developments
- 11.23 Faststream
 - 11.23.1 Faststream Company Information
- 11.23.2 Faststream Digital Smart Waste Management Sensors and Software Product Offered
- 11.23.3 Faststream Digital Smart Waste Management Sensors and Software Revenue, Gross Margin and Market Share (2019-2024)
 - 11.23.4 Faststream Main Business Overview
 - 11.23.5 Faststream Latest Developments
- 11.24 EcoMobile
 - 11.24.1 EcoMobile Company Information
- 11.24.2 EcoMobile Digital Smart Waste Management Sensors and Software Product Offered
- 11.24.3 EcoMobile Digital Smart Waste Management Sensors and Software Revenue, Gross Margin and Market Share (2019-2024)
 - 11.24.4 EcoMobile Main Business Overview
 - 11.24.5 EcoMobile Latest Developments

12 RESEARCH FINDINGS AND CONCLUSION







List Of Tables

LIST OF TABLES

Table 1. Digital Smart Waste Management Sensors and Software Market Size CAGR by Region (2019 VS 2023 VS 2030) & (\$ millions)

Table 2. Digital Smart Waste Management Sensors and Software Annual Sales CAGR by Country/Region (2019, 2023 & 2030) & (\$ millions)

Table 3. Major Players of Sensors

Table 4. Major Players of Software and Service

Table 5. Digital Smart Waste Management Sensors and Software Market Size CAGR by Type (2019 VS 2023 VS 2030) & (\$ millions)

Table 6. Global Digital Smart Waste Management Sensors and Software Market Size by Type (2019-2024) & (\$ millions)

Table 7. Global Digital Smart Waste Management Sensors and Software Market Size Market Share by Type (2019-2024)

Table 8. Digital Smart Waste Management Sensors and Software Market Size CAGR by Application (2019 VS 2023 VS 2030) & (\$ millions)

Table 9. Global Digital Smart Waste Management Sensors and Software Market Size by Application (2019-2024) & (\$ millions)

Table 10. Global Digital Smart Waste Management Sensors and Software Market Size Market Share by Application (2019-2024)

Table 11. Global Digital Smart Waste Management Sensors and Software Revenue by Player (2019-2024) & (\$ millions)

Table 12. Global Digital Smart Waste Management Sensors and Software Revenue Market Share by Player (2019-2024)

Table 13. Digital Smart Waste Management Sensors and Software Key Players Head office and Products Offered

Table 14. Digital Smart Waste Management Sensors and Software Concentration Ratio (CR3, CR5 and CR10) & (2022-2024)

Table 15. New Products and Potential Entrants

Table 16. Mergers & Acquisitions, Expansion

Table 17. Global Digital Smart Waste Management Sensors and Software Market Size by Region (2019-2024) & (\$ millions)

Table 18. Global Digital Smart Waste Management Sensors and Software Market Size Market Share by Region (2019-2024)

Table 19. Global Digital Smart Waste Management Sensors and Software Revenue by Country/Region (2019-2024) & (\$ millions)

Table 20. Global Digital Smart Waste Management Sensors and Software Revenue



Market Share by Country/Region (2019-2024)

Table 21. Americas Digital Smart Waste Management Sensors and Software Market Size by Country (2019-2024) & (\$ millions)

Table 22. Americas Digital Smart Waste Management Sensors and Software Market Size Market Share by Country (2019-2024)

Table 23. Americas Digital Smart Waste Management Sensors and Software Market Size by Type (2019-2024) & (\$ millions)

Table 24. Americas Digital Smart Waste Management Sensors and Software Market Size Market Share by Type (2019-2024)

Table 25. Americas Digital Smart Waste Management Sensors and Software Market Size by Application (2019-2024) & (\$ millions)

Table 26. Americas Digital Smart Waste Management Sensors and Software Market Size Market Share by Application (2019-2024)

Table 27. APAC Digital Smart Waste Management Sensors and Software Market Size by Region (2019-2024) & (\$ millions)

Table 28. APAC Digital Smart Waste Management Sensors and Software Market Size Market Share by Region (2019-2024)

Table 29. APAC Digital Smart Waste Management Sensors and Software Market Size by Type (2019-2024) & (\$ millions)

Table 30. APAC Digital Smart Waste Management Sensors and Software Market Size by Application (2019-2024) & (\$ millions)

Table 31. Europe Digital Smart Waste Management Sensors and Software Market Size by Country (2019-2024) & (\$ millions)

Table 32. Europe Digital Smart Waste Management Sensors and Software Market Size Market Share by Country (2019-2024)

Table 33. Europe Digital Smart Waste Management Sensors and Software Market Size by Type (2019-2024) & (\$ millions)

Table 34. Europe Digital Smart Waste Management Sensors and Software Market Size by Application (2019-2024) & (\$ millions)

Table 35. Middle East & Africa Digital Smart Waste Management Sensors and Software Market Size by Region (2019-2024) & (\$ millions)

Table 36. Middle East & Africa Digital Smart Waste Management Sensors and Software Market Size by Type (2019-2024) & (\$ millions)

Table 37. Middle East & Africa Digital Smart Waste Management Sensors and Software Market Size by Application (2019-2024) & (\$ millions)

Table 38. Key Market Drivers & Growth Opportunities of Digital Smart Waste Management Sensors and Software

Table 39. Key Market Challenges & Risks of Digital Smart Waste Management Sensors and Software



- Table 40. Key Industry Trends of Digital Smart Waste Management Sensors and Software
- Table 41. Global Digital Smart Waste Management Sensors and Software Market Size Forecast by Region (2025-2030) & (\$ millions)
- Table 42. Global Digital Smart Waste Management Sensors and Software Market Size Market Share Forecast by Region (2025-2030)
- Table 43. Global Digital Smart Waste Management Sensors and Software Market Size Forecast by Type (2025-2030) & (\$ millions)
- Table 44. Global Digital Smart Waste Management Sensors and Software Market Size Forecast by Application (2025-2030) & (\$ millions)
- Table 45. Waste Vision Details, Company Type, Digital Smart Waste Management Sensors and Software Area Served and Its Competitors
- Table 46. Waste Vision Digital Smart Waste Management Sensors and Software Product Offered
- Table 47. Waste Vision Digital Smart Waste Management Sensors and Software Revenue (\$ million), Gross Margin and Market Share (2019-2024)
- Table 48. Waste Vision Main Business
- Table 49. Waste Vision Latest Developments
- Table 50. RecycleSmart Details, Company Type, Digital Smart Waste Management Sensors and Software Area Served and Its Competitors
- Table 51. RecycleSmart Digital Smart Waste Management Sensors and Software Product Offered
- Table 52. RecycleSmart Digital Smart Waste Management Sensors and Software Revenue (\$ million), Gross Margin and Market Share (2019-2024)
- Table 53. RecycleSmart Main Business
- Table 54. RecycleSmart Latest Developments
- Table 55. Bell Details, Company Type, Digital Smart Waste Management Sensors and Software Area Served and Its Competitors
- Table 56. Bell Digital Smart Waste Management Sensors and Software Product Offered
- Table 57. Bell Digital Smart Waste Management Sensors and Software Revenue (\$ million), Gross Margin and Market Share (2019-2024)
- Table 58. Bell Main Business
- Table 59. Bell Latest Developments
- Table 60. Bigbelly Details, Company Type, Digital Smart Waste Management Sensors and Software Area Served and Its Competitors
- Table 61. Bigbelly Digital Smart Waste Management Sensors and Software Product Offered
- Table 62. Bigbelly Digital Smart Waste Management Sensors and Software Revenue (\$ million), Gross Margin and Market Share (2019-2024)



- Table 63. Bigbelly Main Business
- Table 64. Bigbelly Latest Developments
- Table 65. Evreka Details, Company Type, Digital Smart Waste Management Sensors and Software Area Served and Its Competitors
- Table 66. Evreka Digital Smart Waste Management Sensors and Software Product Offered
- Table 67. Evreka Digital Smart Waste Management Sensors and Software Revenue (\$ million), Gross Margin and Market Share (2019-2024)
- Table 68. Evreka Main Business
- Table 69. Evreka Latest Developments
- Table 70. Waste Solutions Details, Company Type, Digital Smart Waste Management Sensors and Software Area Served and Its Competitors
- Table 71. Waste Solutions Digital Smart Waste Management Sensors and Software Product Offered
- Table 72. Waste Solutions Digital Smart Waste Management Sensors and Software Revenue (\$ million), Gross Margin and Market Share (2019-2024)
- Table 73. Waste Solutions Main Business
- Table 74. Waste Solutions Latest Developments
- Table 75. Enevo Details, Company Type, Digital Smart Waste Management Sensors and Software Area Served and Its Competitors
- Table 76. Enevo Digital Smart Waste Management Sensors and Software Product Offered
- Table 77. Enevo Digital Smart Waste Management Sensors and Software Revenue (\$ million), Gross Margin and Market Share (2019-2024)
- Table 78. Enevo Main Business
- Table 79. Enevo Latest Developments
- Table 80. Ecube Labs Details, Company Type, Digital Smart Waste Management Sensors and Software Area Served and Its Competitors
- Table 81. Ecube Labs Digital Smart Waste Management Sensors and Software Product Offered
- Table 82. Ecube Labs Digital Smart Waste Management Sensors and Software
- Revenue (\$ million), Gross Margin and Market Share (2019-2024)
- Table 83. Ecube Labs Main Business
- Table 84. Ecube Labs Latest Developments
- Table 85. Sigrenea Details, Company Type, Digital Smart Waste Management Sensors and Software Area Served and Its Competitors
- Table 86. Sigrenea Digital Smart Waste Management Sensors and Software Product Offered
- Table 87. Sigrenea Digital Smart Waste Management Sensors and Software Revenue



(\$ million), Gross Margin and Market Share (2019-2024)

Table 88. Sigrenea Main Business

Table 89. Sigrenea Latest Developments

Table 90. Wellness TechGroup Details, Company Type, Digital Smart Waste

Management Sensors and Software Area Served and Its Competitors

Table 91. Wellness TechGroup Digital Smart Waste Management Sensors and

Software Product Offered

Table 92. Wellness TechGroup Digital Smart Waste Management Sensors and

Software Revenue (\$ million), Gross Margin and Market Share (2019-2024)

Table 93. Wellness TechGroup Main Business

Table 94. Wellness TechGroup Latest Developments

Table 95. Waste Harmonics Details, Company Type, Digital Smart Waste Management

Sensors and Software Area Served and Its Competitors

Table 96. Waste Harmonics Digital Smart Waste Management Sensors and Software

Product Offered

Table 97. Waste Harmonics Digital Smart Waste Management Sensors and Software

Revenue (\$ million), Gross Margin and Market Share (2019-2024)

Table 98. Waste Harmonics Main Business

Table 99. Waste Harmonics Latest Developments

Table 100. Compology Details, Company Type, Digital Smart Waste Management

Sensors and Software Area Served and Its Competitors

Table 101. Compology Digital Smart Waste Management Sensors and Software

Product Offered

Table 102. Compology Digital Smart Waste Management Sensors and Software

Revenue (\$ million), Gross Margin and Market Share (2019-2024)

Table 103. Compology Main Business

Table 104. Compology Latest Developments

Table 105. Tekelek Details, Company Type, Digital Smart Waste Management Sensors

and Software Area Served and Its Competitors

Table 106. Tekelek Digital Smart Waste Management Sensors and Software Product

Offered

Table 107. Tekelek Digital Smart Waste Management Sensors and Software Revenue

(\$ million), Gross Margin and Market Share (2019-2024)

Table 108. Tekelek Main Business

Table 109. Tekelek Latest Developments

Table 110. BH Technologies Details, Company Type, Digital Smart Waste Management

Sensors and Software Area Served and Its Competitors

Table 111. BH Technologies Digital Smart Waste Management Sensors and Software

Product Offered



Table 112. BH Technologies Digital Smart Waste Management Sensors and Software Revenue (\$ million), Gross Margin and Market Share (2019-2024)

Table 113. BH Technologies Main Business

Table 114. BH Technologies Latest Developments

Table 115. Mr. Fill Details, Company Type, Digital Smart Waste Management Sensors and Software Area Served and Its Competitors

Table 116. Mr. Fill Digital Smart Waste Management Sensors and Software Product Offered

Table 117. Mr. Fill Digital Smart Waste Management Sensors and Software Revenue (\$ million), Gross Margin and Market Share (2019-2024)

Table 118. Mr. Fill Main Business

Table 119. Mr. Fill Latest Developments

Table 120. Superfy Details, Company Type, Digital Smart Waste Management Sensors and Software Area Served and Its Competitors

Table 121. Superfy Digital Smart Waste Management Sensors and Software Product Offered

Table 122. Superfy Digital Smart Waste Management Sensors and Software Revenue (\$ million), Gross Margin and Market Share (2019-2024)

Table 123. Superfy Main Business

Table 124. Superfy Latest Developments

Table 125. BrighterBins Details, Company Type, Digital Smart Waste Management Sensors and Software Area Served and Its Competitors

Table 126. BrighterBins Digital Smart Waste Management Sensors and Software Product Offered

Table 127. BrighterBins Digital Smart Waste Management Sensors and Software Revenue (\$ million), Gross Margin and Market Share (2019-2024)

Table 128. BrighterBins Main Business

Table 129. BrighterBins Latest Developments

Table 130. RealPage (Thoma Bravo) Details, Company Type, Digital Smart Waste Management Sensors and Software Area Served and Its Competitors

Table 131. RealPage (Thoma Bravo) Digital Smart Waste Management Sensors and Software Product Offered

Table 132. RealPage (Thoma Bravo) Digital Smart Waste Management Sensors and Software Revenue (\$ million), Gross Margin and Market Share (2019-2024)

Table 133. RealPage (Thoma Bravo) Main Business

Table 134. RealPage (Thoma Bravo) Latest Developments

Table 135. Sensoneo Details, Company Type, Digital Smart Waste Management Sensors and Software Area Served and Its Competitors

Table 136. Sensoneo Digital Smart Waste Management Sensors and Software Product



Offered

Table 137. Sensoneo Digital Smart Waste Management Sensors and Software

Revenue (\$ million), Gross Margin and Market Share (2019-2024)

Table 138. Sensoneo Main Business

Table 139. Sensoneo Latest Developments

Table 140. TST Sistemas Details, Company Type, Digital Smart Waste Management

Sensors and Software Area Served and Its Competitors

Table 141. TST Sistemas Digital Smart Waste Management Sensors and Software

Product Offered

Table 142. TST Sistemas Digital Smart Waste Management Sensors and Software

Revenue (\$ million), Gross Margin and Market Share (2019-2024)

Table 143. TST Sistemas Main Business

Table 144. TST Sistemas Latest Developments

Table 145. Libelium Details, Company Type, Digital Smart Waste Management Sensors

and Software Area Served and Its Competitors

Table 146. Libelium Digital Smart Waste Management Sensors and Software Product

Offered

Table 147. Libelium Digital Smart Waste Management Sensors and Software Revenue

(\$ million), Gross Margin and Market Share (2019-2024)

Table 148. Libelium Main Business

Table 149. Libelium Latest Developments

Table 150. Abel Sensors Details, Company Type, Digital Smart Waste Management

Sensors and Software Area Served and Its Competitors

Table 151. Abel Sensors Digital Smart Waste Management Sensors and Software

Product Offered

Table 152. Abel Sensors Digital Smart Waste Management Sensors and Software

Revenue (\$ million), Gross Margin and Market Share (2019-2024)

Table 153. Abel Sensors Main Business

Table 154. Abel Sensors Latest Developments

Table 155. Faststream Details, Company Type, Digital Smart Waste Management

Sensors and Software Area Served and Its Competitors

Table 156. Faststream Digital Smart Waste Management Sensors and Software

Product Offered

Table 157. Faststream Digital Smart Waste Management Sensors and Software

Revenue (\$ million), Gross Margin and Market Share (2019-2024)

Table 158. Faststream Main Business

Table 159. Faststream Latest Developments

Table 160. EcoMobile Details, Company Type, Digital Smart Waste Management

Sensors and Software Area Served and Its Competitors



Table 161. EcoMobile Digital Smart Waste Management Sensors and Software Product Offered

Table 162. EcoMobile Digital Smart Waste Management Sensors and Software

Revenue (\$ million), Gross Margin and Market Share (2019-2024)

Table 163. EcoMobile Main Business

Table 164. EcoMobile Latest Developments



List Of Figures

LIST OF FIGURES

Figure 1. Digital Smart Waste Management Sensors and Software Report Years Considered

Figure 2. Research Objectives

Figure 3. Research Methodology

Figure 4. Research Process and Data Source

Figure 5. Global Digital Smart Waste Management Sensors and Software Market Size Growth Rate 2019-2030 (\$ millions)

Figure 6. Digital Smart Waste Management Sensors and Software Sales by Geographic Region (2019, 2023 & 2030) & (\$ millions)

Figure 7. Digital Smart Waste Management Sensors and Software Sales Market Share by Country/Region (2023)

Figure 8. Digital Smart Waste Management Sensors and Software Sales Market Share by Country/Region (2019, 2023 & 2030)

Figure 9. Global Digital Smart Waste Management Sensors and Software Market Size Market Share by Type in 2023

Figure 10. Digital Smart Waste Management Sensors and Software in Industrial Waste

Figure 11. Global Digital Smart Waste Management Sensors and Software Market:

Industrial Waste (2019-2024) & (\$ millions)

Figure 12. Digital Smart Waste Management Sensors and Software in Municipal Waste

Figure 13. Global Digital Smart Waste Management Sensors and Software Market:

Municipal Waste (2019-2024) & (\$ millions)

Figure 14. Global Digital Smart Waste Management Sensors and Software Market Size Market Share by Application in 2023

Figure 15. Global Digital Smart Waste Management Sensors and Software Revenue Market Share by Player in 2023

Figure 16. Global Digital Smart Waste Management Sensors and Software Market Size Market Share by Region (2019-2024)

Figure 17. Americas Digital Smart Waste Management Sensors and Software Market Size 2019-2024 (\$ millions)

Figure 18. APAC Digital Smart Waste Management Sensors and Software Market Size 2019-2024 (\$ millions)

Figure 19. Europe Digital Smart Waste Management Sensors and Software Market Size 2019-2024 (\$ millions)

Figure 20. Middle East & Africa Digital Smart Waste Management Sensors and Software Market Size 2019-2024 (\$ millions)



Figure 21. Americas Digital Smart Waste Management Sensors and Software Value Market Share by Country in 2023

Figure 22. United States Digital Smart Waste Management Sensors and Software Market Size Growth 2019-2024 (\$ millions)

Figure 23. Canada Digital Smart Waste Management Sensors and Software Market Size Growth 2019-2024 (\$ millions)

Figure 24. Mexico Digital Smart Waste Management Sensors and Software Market Size Growth 2019-2024 (\$ millions)

Figure 25. Brazil Digital Smart Waste Management Sensors and Software Market Size Growth 2019-2024 (\$ millions)

Figure 26. APAC Digital Smart Waste Management Sensors and Software Market Size Market Share by Region in 2023

Figure 27. APAC Digital Smart Waste Management Sensors and Software Market Size Market Share by Type (2019-2024)

Figure 28. APAC Digital Smart Waste Management Sensors and Software Market Size Market Share by Application (2019-2024)

Figure 29. China Digital Smart Waste Management Sensors and Software Market Size Growth 2019-2024 (\$ millions)

Figure 30. Japan Digital Smart Waste Management Sensors and Software Market Size Growth 2019-2024 (\$ millions)

Figure 31. South Korea Digital Smart Waste Management Sensors and Software Market Size Growth 2019-2024 (\$ millions)

Figure 32. Southeast Asia Digital Smart Waste Management Sensors and Software Market Size Growth 2019-2024 (\$ millions)

Figure 33. India Digital Smart Waste Management Sensors and Software Market Size Growth 2019-2024 (\$ millions)

Figure 34. Australia Digital Smart Waste Management Sensors and Software Market Size Growth 2019-2024 (\$ millions)

Figure 35. Europe Digital Smart Waste Management Sensors and Software Market Size Market Share by Country in 2023

Figure 36. Europe Digital Smart Waste Management Sensors and Software Market Size Market Share by Type (2019-2024)

Figure 37. Europe Digital Smart Waste Management Sensors and Software Market Size Market Share by Application (2019-2024)

Figure 38. Germany Digital Smart Waste Management Sensors and Software Market Size Growth 2019-2024 (\$ millions)

Figure 39. France Digital Smart Waste Management Sensors and Software Market Size Growth 2019-2024 (\$ millions)

Figure 40. UK Digital Smart Waste Management Sensors and Software Market Size



Growth 2019-2024 (\$ millions)

Figure 41. Italy Digital Smart Waste Management Sensors and Software Market Size Growth 2019-2024 (\$ millions)

Figure 42. Russia Digital Smart Waste Management Sensors and Software Market Size Growth 2019-2024 (\$ millions)

Figure 43. Middle East & Africa Digital Smart Waste Management Sensors and Software Market Size Market Share by Region (2019-2024)

Figure 44. Middle East & Africa Digital Smart Waste Management Sensors and Software Market Size Market Share by Type (2019-2024)

Figure 45. Middle East & Africa Digital Smart Waste Management Sensors and Software Market Size Market Share by Application (2019-2024)

Figure 46. Egypt Digital Smart Waste Management Sensors and Software Market Size Growth 2019-2024 (\$ millions)

Figure 47. South Africa Digital Smart Waste Management Sensors and Software Market Size Growth 2019-2024 (\$ millions)

Figure 48. Israel Digital Smart Waste Management Sensors and Software Market Size Growth 2019-2024 (\$ millions)

Figure 49. Turkey Digital Smart Waste Management Sensors and Software Market Size Growth 2019-2024 (\$ millions)

Figure 50. GCC Countries Digital Smart Waste Management Sensors and Software Market Size Growth 2019-2024 (\$ millions)

Figure 51. Americas Digital Smart Waste Management Sensors and Software Market Size 2025-2030 (\$ millions)

Figure 52. APAC Digital Smart Waste Management Sensors and Software Market Size 2025-2030 (\$ millions)

Figure 53. Europe Digital Smart Waste Management Sensors and Software Market Size 2025-2030 (\$ millions)

Figure 54. Middle East & Africa Digital Smart Waste Management Sensors and Software Market Size 2025-2030 (\$ millions)

Figure 55. United States Digital Smart Waste Management Sensors and Software Market Size 2025-2030 (\$ millions)

Figure 56. Canada Digital Smart Waste Management Sensors and Software Market Size 2025-2030 (\$ millions)

Figure 57. Mexico Digital Smart Waste Management Sensors and Software Market Size 2025-2030 (\$ millions)

Figure 58. Brazil Digital Smart Waste Management Sensors and Software Market Size 2025-2030 (\$ millions)

Figure 59. China Digital Smart Waste Management Sensors and Software Market Size 2025-2030 (\$ millions)



Figure 60. Japan Digital Smart Waste Management Sensors and Software Market Size 2025-2030 (\$ millions)

Figure 61. Korea Digital Smart Waste Management Sensors and Software Market Size 2025-2030 (\$ millions)

Figure 62. Southeast Asia Digital Smart Waste Management Sensors and Software Market Size 2025-2030 (\$ millions)

Figure 63. India Digital Smart Waste Management Sensors and Software Market Size 2025-2030 (\$ millions)

Figure 64. Australia Digital Smart Waste Management Sensors and Software Market Size 2025-2030 (\$ millions)

Figure 65. Germany Digital Smart Waste Management Sensors and Software Market Size 2025-2030 (\$ millions)

Figure 66. France Digital Smart Waste Management Sensors and Software Market Size 2025-2030 (\$ millions)

Figure 67. UK Digital Smart Waste Management Sensors and Software Market Size 2025-2030 (\$ millions)

Figure 68. Italy Digital Smart Waste Management Sensors and Software Market Size 2025-2030 (\$ millions)

Figure 69. Russia Digital Smart Waste Management Sensors and Software Market Size 2025-2030 (\$ millions)

Figure 70. Egypt Digital Smart Waste Management Sensors and Software Market Size 2025-2030 (\$ millions)

Figure 71. South Africa Digital Smart Waste Management Sensors and Software Market Size 2025-2030 (\$ millions)

Figure 72. Israel Digital Smart Waste Management Sensors and Software Market Size 2025-2030 (\$ millions)

Figure 73. Turkey Digital Smart Waste Management Sensors and Software Market Size 2025-2030 (\$ millions)

Figure 74. GCC Countries Digital Smart Waste Management Sensors and Software Market Size 2025-2030 (\$ millions)

Figure 75. Global Digital Smart Waste Management Sensors and Software Market Size Market Share Forecast by Type (2025-2030)

Figure 76. Global Digital Smart Waste Management Sensors and Software Market Size Market Share Forecast by Application (2025-2030)



I would like to order

Product name: Global Digital Smart Waste Management Sensors and Software Market Growth (Status

and Outlook) 2024-2030

Product link: https://marketpublishers.com/r/G233A3092385EN.html

Price: US\$ 3,660.00 (Single User License / Electronic Delivery)

If you want to order Corporate License or Hard Copy, please, contact our Customer

Service:

info@marketpublishers.com

Payment

First name:

To pay by Credit Card (Visa, MasterCard, American Express, PayPal), please, click button on product page https://marketpublishers.com/r/G233A3092385EN.html

To pay by Wire Transfer, please, fill in your contact details in the form below:

Last name:	
Email:	
Company:	
Address:	
City:	
Zip code:	
Country:	
Tel:	
Fax:	
Your message:	
	**All fields are required
	Custumer signature

Please, note that by ordering from marketpublishers.com you are agreeing to our Terms & Conditions at https://marketpublishers.com/docs/terms.html

To place an order via fax simply print this form, fill in the information below and fax the completed form to +44 20 7900 3970



