

Global Differential Pressure Gauge Market Growth 2024-2030

https://marketpublishers.com/r/G6BF8C05CFE1EN.html

Date: March 2024

Pages: 139

Price: US\$ 3,660.00 (Single User License)

ID: G6BF8C05CFE1EN

Abstracts

The report requires updating with new data and is sent in 48 hours after order is placed.

According to our LPI (LP Information) latest study, the global Differential Pressure Gauge market size was valued at US\$ million in 2023. With growing demand in downstream market, the Differential Pressure Gauge is forecast to a readjusted size of US\$ million by 2030 with a CAGR of % during review period.

The research report highlights the growth potential of the global Differential Pressure Gauge market. Differential Pressure Gauge are expected to show stable growth in the future market. However, product differentiation, reducing costs, and supply chain optimization remain crucial for the widespread adoption of Differential Pressure Gauge. Market players need to invest in research and development, forge strategic partnerships, and align their offerings with evolving consumer preferences to capitalize on the immense opportunities presented by the Differential Pressure Gauge market.

Key Features:

The report on Differential Pressure Gauge market reflects various aspects and provide valuable insights into the industry.

Market Size and Growth: The research report provide an overview of the current size and growth of the Differential Pressure Gauge market. It may include historical data, market segmentation by Type (e.g., Piston, Diaphragm), and regional breakdowns.

Market Drivers and Challenges: The report can identify and analyse the factors driving the growth of the Differential Pressure Gauge market, such as government regulations,



environmental concerns, technological advancements, and changing consumer preferences. It can also highlight the challenges faced by the industry, including infrastructure limitations, range anxiety, and high upfront costs.

Competitive Landscape: The research report provides analysis of the competitive landscape within the Differential Pressure Gauge market. It includes profiles of key players, their market share, strategies, and product offerings. The report can also highlight emerging players and their potential impact on the market.

Technological Developments: The research report can delve into the latest technological developments in the Differential Pressure Gauge industry. This include advancements in Differential Pressure Gauge technology, Differential Pressure Gauge new entrants, Differential Pressure Gauge new investment, and other innovations that are shaping the future of Differential Pressure Gauge.

Downstream Procumbent Preference: The report can shed light on customer procumbent behaviour and adoption trends in the Differential Pressure Gauge market. It includes factors influencing customer 'purchasing decisions, preferences for Differential Pressure Gauge product.

Government Policies and Incentives: The research report analyse the impact of government policies and incentives on the Differential Pressure Gauge market. This may include an assessment of regulatory frameworks, subsidies, tax incentives, and other measures aimed at promoting Differential Pressure Gauge market. The report also evaluates the effectiveness of these policies in driving market growth.

Environmental Impact and Sustainability: The research report assess the environmental impact and sustainability aspects of the Differential Pressure Gauge market.

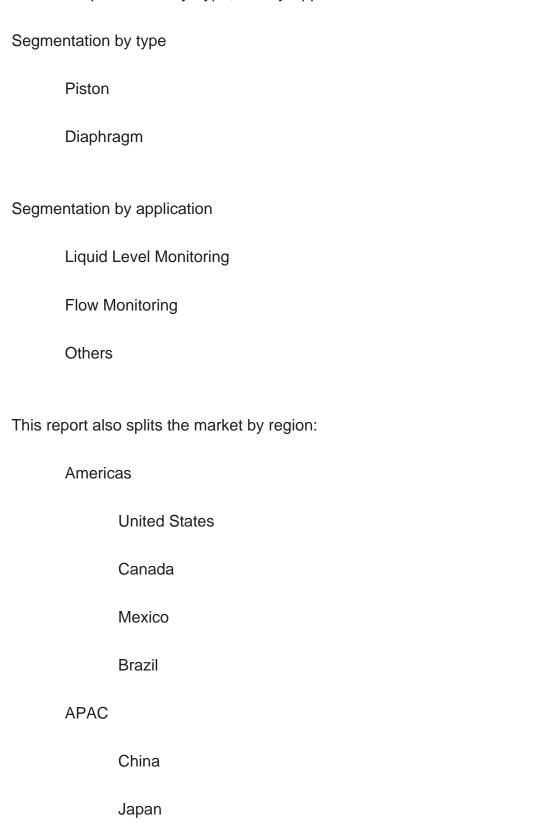
Market Forecasts and Future Outlook: Based on the analysis conducted, the research report provide market forecasts and outlook for the Differential Pressure Gauge industry. This includes projections of market size, growth rates, regional trends, and predictions on technological advancements and policy developments.

Recommendations and Opportunities: The report conclude with recommendations for industry stakeholders, policymakers, and investors. It highlights potential opportunities for market players to capitalize on emerging trends, overcome challenges, and contribute to the growth and development of the Differential Pressure Gauge market.

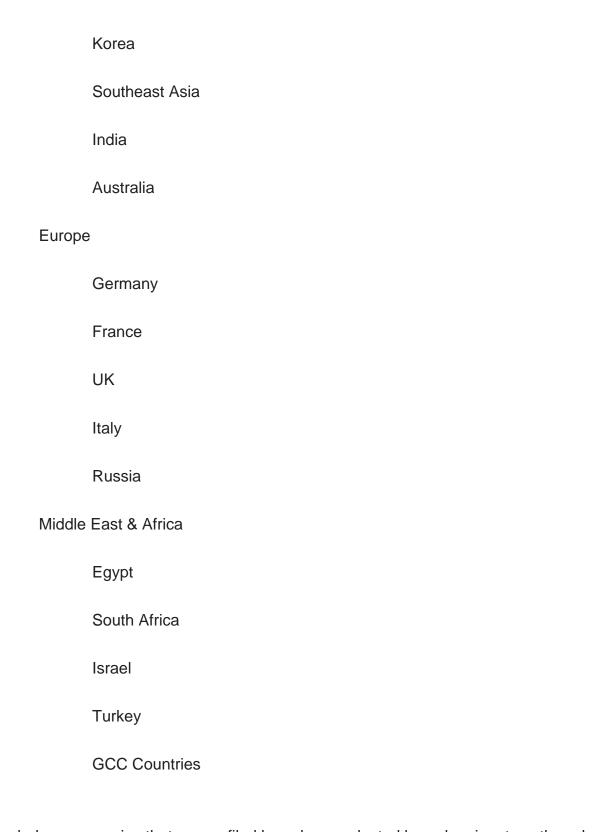


Market Segmentation:

Differential Pressure Gauge market is split by Type and by Application. For the period 2019-2030, the growth among segments provides accurate calculations and forecasts for consumption value by Type, and by Application in terms of volume and value.



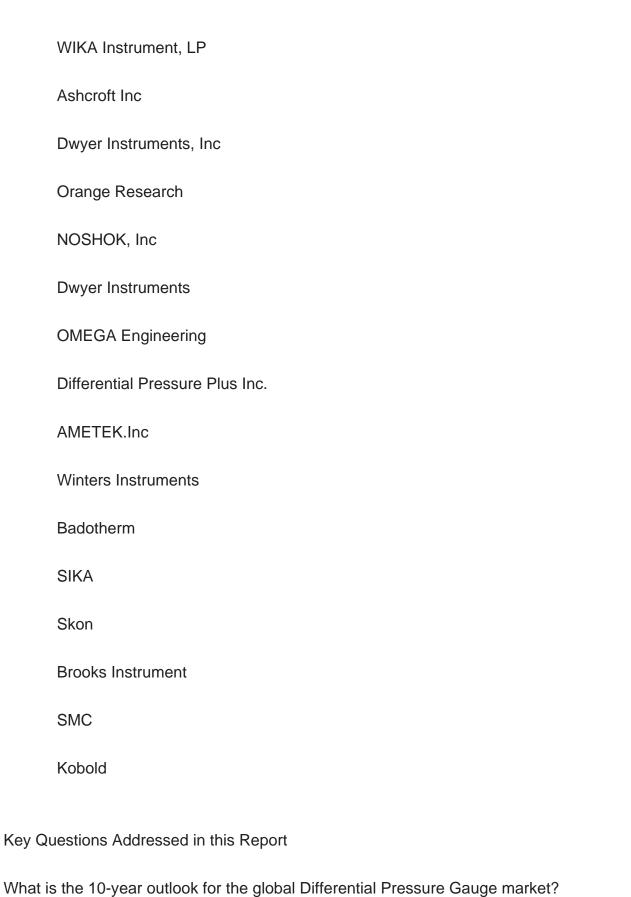




The below companies that are profiled have been selected based on inputs gathered from primary experts and analyzing the company's coverage, product portfolio, its market penetration.

Emerson





What factors are driving Differential Pressure Gauge market growth, globally and by

Global Differential Pressure Gauge Market Growth 2024-2030



region?

Which technologies are poised for the fastest growth by market and region?

How do Differential Pressure Gauge market opportunities vary by end market size?

How does Differential Pressure Gauge break out type, application?



Contents

1 SCOPE OF THE REPORT

- 1.1 Market Introduction
- 1.2 Years Considered
- 1.3 Research Objectives
- 1.4 Market Research Methodology
- 1.5 Research Process and Data Source
- 1.6 Economic Indicators
- 1.7 Currency Considered
- 1.8 Market Estimation Caveats

2 EXECUTIVE SUMMARY

- 2.1 World Market Overview
- 2.1.1 Global Differential Pressure Gauge Annual Sales 2019-2030
- 2.1.2 World Current & Future Analysis for Differential Pressure Gauge by Geographic Region, 2019, 2023 & 2030
- 2.1.3 World Current & Future Analysis for Differential Pressure Gauge by Country/Region, 2019, 2023 & 2030
- 2.2 Differential Pressure Gauge Segment by Type
 - 2.2.1 Piston
 - 2.2.2 Diaphragm
- 2.3 Differential Pressure Gauge Sales by Type
 - 2.3.1 Global Differential Pressure Gauge Sales Market Share by Type (2019-2024)
- 2.3.2 Global Differential Pressure Gauge Revenue and Market Share by Type (2019-2024)
 - 2.3.3 Global Differential Pressure Gauge Sale Price by Type (2019-2024)
- 2.4 Differential Pressure Gauge Segment by Application
 - 2.4.1 Liquid Level Monitoring
 - 2.4.2 Flow Monitoring
 - 2.4.3 Others
- 2.5 Differential Pressure Gauge Sales by Application
- 2.5.1 Global Differential Pressure Gauge Sale Market Share by Application (2019-2024)
- 2.5.2 Global Differential Pressure Gauge Revenue and Market Share by Application (2019-2024)
- 2.5.3 Global Differential Pressure Gauge Sale Price by Application (2019-2024)



3 GLOBAL DIFFERENTIAL PRESSURE GAUGE BY COMPANY

- 3.1 Global Differential Pressure Gauge Breakdown Data by Company
 - 3.1.1 Global Differential Pressure Gauge Annual Sales by Company (2019-2024)
- 3.1.2 Global Differential Pressure Gauge Sales Market Share by Company (2019-2024)
- 3.2 Global Differential Pressure Gauge Annual Revenue by Company (2019-2024)
 - 3.2.1 Global Differential Pressure Gauge Revenue by Company (2019-2024)
- 3.2.2 Global Differential Pressure Gauge Revenue Market Share by Company (2019-2024)
- 3.3 Global Differential Pressure Gauge Sale Price by Company
- 3.4 Key Manufacturers Differential Pressure Gauge Producing Area Distribution, Sales Area, Product Type
 - 3.4.1 Key Manufacturers Differential Pressure Gauge Product Location Distribution
- 3.4.2 Players Differential Pressure Gauge Products Offered
- 3.5 Market Concentration Rate Analysis
 - 3.5.1 Competition Landscape Analysis
 - 3.5.2 Concentration Ratio (CR3, CR5 and CR10) & (2019-2024)
- 3.6 New Products and Potential Entrants
- 3.7 Mergers & Acquisitions, Expansion

4 WORLD HISTORIC REVIEW FOR DIFFERENTIAL PRESSURE GAUGE BY GEOGRAPHIC REGION

- 4.1 World Historic Differential Pressure Gauge Market Size by Geographic Region (2019-2024)
- 4.1.1 Global Differential Pressure Gauge Annual Sales by Geographic Region (2019-2024)
- 4.1.2 Global Differential Pressure Gauge Annual Revenue by Geographic Region (2019-2024)
- 4.2 World Historic Differential Pressure Gauge Market Size by Country/Region (2019-2024)
- 4.2.1 Global Differential Pressure Gauge Annual Sales by Country/Region (2019-2024)
- 4.2.2 Global Differential Pressure Gauge Annual Revenue by Country/Region (2019-2024)
- 4.3 Americas Differential Pressure Gauge Sales Growth
- 4.4 APAC Differential Pressure Gauge Sales Growth



- 4.5 Europe Differential Pressure Gauge Sales Growth
- 4.6 Middle East & Africa Differential Pressure Gauge Sales Growth

5 AMERICAS

- 5.1 Americas Differential Pressure Gauge Sales by Country
- 5.1.1 Americas Differential Pressure Gauge Sales by Country (2019-2024)
- 5.1.2 Americas Differential Pressure Gauge Revenue by Country (2019-2024)
- 5.2 Americas Differential Pressure Gauge Sales by Type
- 5.3 Americas Differential Pressure Gauge Sales by Application
- 5.4 United States
- 5.5 Canada
- 5.6 Mexico
- 5.7 Brazil

6 APAC

- 6.1 APAC Differential Pressure Gauge Sales by Region
 - 6.1.1 APAC Differential Pressure Gauge Sales by Region (2019-2024)
 - 6.1.2 APAC Differential Pressure Gauge Revenue by Region (2019-2024)
- 6.2 APAC Differential Pressure Gauge Sales by Type
- 6.3 APAC Differential Pressure Gauge Sales by Application
- 6.4 China
- 6.5 Japan
- 6.6 South Korea
- 6.7 Southeast Asia
- 6.8 India
- 6.9 Australia
- 6.10 China Taiwan

7 EUROPE

- 7.1 Europe Differential Pressure Gauge by Country
- 7.1.1 Europe Differential Pressure Gauge Sales by Country (2019-2024)
- 7.1.2 Europe Differential Pressure Gauge Revenue by Country (2019-2024)
- 7.2 Europe Differential Pressure Gauge Sales by Type
- 7.3 Europe Differential Pressure Gauge Sales by Application
- 7.4 Germany
- 7.5 France



- 7.6 UK
- 7.7 Italy
- 7.8 Russia

8 MIDDLE EAST & AFRICA

- 8.1 Middle East & Africa Differential Pressure Gauge by Country
 - 8.1.1 Middle East & Africa Differential Pressure Gauge Sales by Country (2019-2024)
- 8.1.2 Middle East & Africa Differential Pressure Gauge Revenue by Country (2019-2024)
- 8.2 Middle East & Africa Differential Pressure Gauge Sales by Type
- 8.3 Middle East & Africa Differential Pressure Gauge Sales by Application
- 8.4 Egypt
- 8.5 South Africa
- 8.6 Israel
- 8.7 Turkey
- 8.8 GCC Countries

9 MARKET DRIVERS, CHALLENGES AND TRENDS

- 9.1 Market Drivers & Growth Opportunities
- 9.2 Market Challenges & Risks
- 9.3 Industry Trends

10 MANUFACTURING COST STRUCTURE ANALYSIS

- 10.1 Raw Material and Suppliers
- 10.2 Manufacturing Cost Structure Analysis of Differential Pressure Gauge
- 10.3 Manufacturing Process Analysis of Differential Pressure Gauge
- 10.4 Industry Chain Structure of Differential Pressure Gauge

11 MARKETING, DISTRIBUTORS AND CUSTOMER

- 11.1 Sales Channel
 - 11.1.1 Direct Channels
 - 11.1.2 Indirect Channels
- 11.2 Differential Pressure Gauge Distributors
- 11.3 Differential Pressure Gauge Customer



12 WORLD FORECAST REVIEW FOR DIFFERENTIAL PRESSURE GAUGE BY GEOGRAPHIC REGION

- 12.1 Global Differential Pressure Gauge Market Size Forecast by Region
 - 12.1.1 Global Differential Pressure Gauge Forecast by Region (2025-2030)
- 12.1.2 Global Differential Pressure Gauge Annual Revenue Forecast by Region (2025-2030)
- 12.2 Americas Forecast by Country
- 12.3 APAC Forecast by Region
- 12.4 Europe Forecast by Country
- 12.5 Middle East & Africa Forecast by Country
- 12.6 Global Differential Pressure Gauge Forecast by Type
- 12.7 Global Differential Pressure Gauge Forecast by Application

13 KEY PLAYERS ANALYSIS

- 13.1 Emerson
 - 13.1.1 Emerson Company Information
 - 13.1.2 Emerson Differential Pressure Gauge Product Portfolios and Specifications
- 13.1.3 Emerson Differential Pressure Gauge Sales, Revenue, Price and Gross Margin (2019-2024)
 - 13.1.4 Emerson Main Business Overview
 - 13.1.5 Emerson Latest Developments
- 13.2 WIKA Instrument, LP
 - 13.2.1 WIKA Instrument, LP Company Information
- 13.2.2 WIKA Instrument, LP Differential Pressure Gauge Product Portfolios and Specifications
- 13.2.3 WIKA Instrument, LP Differential Pressure Gauge Sales, Revenue, Price and Gross Margin (2019-2024)
 - 13.2.4 WIKA Instrument, LP Main Business Overview
 - 13.2.5 WIKA Instrument, LP Latest Developments
- 13.3 Ashcroft Inc
 - 13.3.1 Ashcroft Inc Company Information
 - 13.3.2 Ashcroft Inc Differential Pressure Gauge Product Portfolios and Specifications
- 13.3.3 Ashcroft Inc Differential Pressure Gauge Sales, Revenue, Price and Gross Margin (2019-2024)
 - 13.3.4 Ashcroft Inc Main Business Overview
 - 13.3.5 Ashcroft Inc Latest Developments
- 13.4 Dwyer Instruments, Inc.



- 13.4.1 Dwyer Instruments, Inc Company Information
- 13.4.2 Dwyer Instruments, Inc Differential Pressure Gauge Product Portfolios and Specifications
- 13.4.3 Dwyer Instruments, Inc Differential Pressure Gauge Sales, Revenue, Price and Gross Margin (2019-2024)
 - 13.4.4 Dwyer Instruments, Inc Main Business Overview
 - 13.4.5 Dwyer Instruments, Inc Latest Developments
- 13.5 Orange Research
 - 13.5.1 Orange Research Company Information
- 13.5.2 Orange Research Differential Pressure Gauge Product Portfolios and Specifications
- 13.5.3 Orange Research Differential Pressure Gauge Sales, Revenue, Price and Gross Margin (2019-2024)
 - 13.5.4 Orange Research Main Business Overview
 - 13.5.5 Orange Research Latest Developments
- 13.6 NOSHOK, Inc.
 - 13.6.1 NOSHOK, Inc Company Information
- 13.6.2 NOSHOK, Inc Differential Pressure Gauge Product Portfolios and Specifications
- 13.6.3 NOSHOK, Inc Differential Pressure Gauge Sales, Revenue, Price and Gross Margin (2019-2024)
 - 13.6.4 NOSHOK, Inc Main Business Overview
 - 13.6.5 NOSHOK, Inc Latest Developments
- 13.7 Dwyer Instruments
 - 13.7.1 Dwyer Instruments Company Information
- 13.7.2 Dwyer Instruments Differential Pressure Gauge Product Portfolios and Specifications
- 13.7.3 Dwyer Instruments Differential Pressure Gauge Sales, Revenue, Price and Gross Margin (2019-2024)
 - 13.7.4 Dwyer Instruments Main Business Overview
 - 13.7.5 Dwyer Instruments Latest Developments
- 13.8 OMEGA Engineering
 - 13.8.1 OMEGA Engineering Company Information
- 13.8.2 OMEGA Engineering Differential Pressure Gauge Product Portfolios and Specifications
- 13.8.3 OMEGA Engineering Differential Pressure Gauge Sales, Revenue, Price and Gross Margin (2019-2024)
 - 13.8.4 OMEGA Engineering Main Business Overview
 - 13.8.5 OMEGA Engineering Latest Developments



- 13.9 Differential Pressure Plus Inc.
 - 13.9.1 Differential Pressure Plus Inc. Company Information
- 13.9.2 Differential Pressure Plus Inc. Differential Pressure Gauge Product Portfolios and Specifications
- 13.9.3 Differential Pressure Plus Inc. Differential Pressure Gauge Sales, Revenue, Price and Gross Margin (2019-2024)
 - 13.9.4 Differential Pressure Plus Inc. Main Business Overview
 - 13.9.5 Differential Pressure Plus Inc. Latest Developments
- 13.10 AMETEK.Inc
 - 13.10.1 AMETEK.Inc Company Information
- 13.10.2 AMETEK.Inc Differential Pressure Gauge Product Portfolios and Specifications
- 13.10.3 AMETEK.Inc Differential Pressure Gauge Sales, Revenue, Price and Gross Margin (2019-2024)
 - 13.10.4 AMETEK.Inc Main Business Overview
 - 13.10.5 AMETEK.Inc Latest Developments
- 13.11 Winters Instruments
 - 13.11.1 Winters Instruments Company Information
- 13.11.2 Winters Instruments Differential Pressure Gauge Product Portfolios and Specifications
- 13.11.3 Winters Instruments Differential Pressure Gauge Sales, Revenue, Price and Gross Margin (2019-2024)
 - 13.11.4 Winters Instruments Main Business Overview
 - 13.11.5 Winters Instruments Latest Developments
- 13.12 Badotherm
 - 13.12.1 Badotherm Company Information
- 13.12.2 Badotherm Differential Pressure Gauge Product Portfolios and Specifications
- 13.12.3 Badotherm Differential Pressure Gauge Sales, Revenue, Price and Gross Margin (2019-2024)
 - 13.12.4 Badotherm Main Business Overview
 - 13.12.5 Badotherm Latest Developments
- 13.13 SIKA
 - 13.13.1 SIKA Company Information
 - 13.13.2 SIKA Differential Pressure Gauge Product Portfolios and Specifications
- 13.13.3 SIKA Differential Pressure Gauge Sales, Revenue, Price and Gross Margin (2019-2024)
 - 13.13.4 SIKA Main Business Overview
 - 13.13.5 SIKA Latest Developments
- 13.14 Skon



- 13.14.1 Skon Company Information
- 13.14.2 Skon Differential Pressure Gauge Product Portfolios and Specifications
- 13.14.3 Skon Differential Pressure Gauge Sales, Revenue, Price and Gross Margin (2019-2024)
 - 13.14.4 Skon Main Business Overview
 - 13.14.5 Skon Latest Developments
- 13.15 Brooks Instrument
 - 13.15.1 Brooks Instrument Company Information
- 13.15.2 Brooks Instrument Differential Pressure Gauge Product Portfolios and Specifications
- 13.15.3 Brooks Instrument Differential Pressure Gauge Sales, Revenue, Price and Gross Margin (2019-2024)
 - 13.15.4 Brooks Instrument Main Business Overview
 - 13.15.5 Brooks Instrument Latest Developments
- 13.16 SMC
 - 13.16.1 SMC Company Information
 - 13.16.2 SMC Differential Pressure Gauge Product Portfolios and Specifications
- 13.16.3 SMC Differential Pressure Gauge Sales, Revenue, Price and Gross Margin (2019-2024)
 - 13.16.4 SMC Main Business Overview
 - 13.16.5 SMC Latest Developments
- 13.17 Kobold
 - 13.17.1 Kobold Company Information
 - 13.17.2 Kobold Differential Pressure Gauge Product Portfolios and Specifications
- 13.17.3 Kobold Differential Pressure Gauge Sales, Revenue, Price and Gross Margin (2019-2024)
 - 13.17.4 Kobold Main Business Overview
 - 13.17.5 Kobold Latest Developments

14 RESEARCH FINDINGS AND CONCLUSION



List Of Tables

LIST OF TABLES

- Table 1. Differential Pressure Gauge Annual Sales CAGR by Geographic Region (2019, 2023 & 2030) & (\$ millions)
- Table 2. Differential Pressure Gauge Annual Sales CAGR by Country/Region (2019, 2023 & 2030) & (\$ millions)
- Table 3. Major Players of Piston
- Table 4. Major Players of Diaphragm
- Table 5. Global Differential Pressure Gauge Sales by Type (2019-2024) & (K Units)
- Table 6. Global Differential Pressure Gauge Sales Market Share by Type (2019-2024)
- Table 7. Global Differential Pressure Gauge Revenue by Type (2019-2024) & (\$ million)
- Table 8. Global Differential Pressure Gauge Revenue Market Share by Type (2019-2024)
- Table 9. Global Differential Pressure Gauge Sale Price by Type (2019-2024) & (USD/Unit)
- Table 10. Global Differential Pressure Gauge Sales by Application (2019-2024) & (K Units)
- Table 11. Global Differential Pressure Gauge Sales Market Share by Application (2019-2024)
- Table 12. Global Differential Pressure Gauge Revenue by Application (2019-2024)
- Table 13. Global Differential Pressure Gauge Revenue Market Share by Application (2019-2024)
- Table 14. Global Differential Pressure Gauge Sale Price by Application (2019-2024) & (USD/Unit)
- Table 15. Global Differential Pressure Gauge Sales by Company (2019-2024) & (K Units)
- Table 16. Global Differential Pressure Gauge Sales Market Share by Company (2019-2024)
- Table 17. Global Differential Pressure Gauge Revenue by Company (2019-2024) (\$ Millions)
- Table 18. Global Differential Pressure Gauge Revenue Market Share by Company (2019-2024)
- Table 19. Global Differential Pressure Gauge Sale Price by Company (2019-2024) & (USD/Unit)
- Table 20. Key Manufacturers Differential Pressure Gauge Producing Area Distribution and Sales Area
- Table 21. Players Differential Pressure Gauge Products Offered



- Table 22. Differential Pressure Gauge Concentration Ratio (CR3, CR5 and CR10) & (2019-2024)
- Table 23. New Products and Potential Entrants
- Table 24. Mergers & Acquisitions, Expansion
- Table 25. Global Differential Pressure Gauge Sales by Geographic Region (2019-2024) & (K Units)
- Table 26. Global Differential Pressure Gauge Sales Market Share Geographic Region (2019-2024)
- Table 27. Global Differential Pressure Gauge Revenue by Geographic Region (2019-2024) & (\$ millions)
- Table 28. Global Differential Pressure Gauge Revenue Market Share by Geographic Region (2019-2024)
- Table 29. Global Differential Pressure Gauge Sales by Country/Region (2019-2024) & (K Units)
- Table 30. Global Differential Pressure Gauge Sales Market Share by Country/Region (2019-2024)
- Table 31. Global Differential Pressure Gauge Revenue by Country/Region (2019-2024) & (\$ millions)
- Table 32. Global Differential Pressure Gauge Revenue Market Share by Country/Region (2019-2024)
- Table 33. Americas Differential Pressure Gauge Sales by Country (2019-2024) & (K Units)
- Table 34. Americas Differential Pressure Gauge Sales Market Share by Country (2019-2024)
- Table 35. Americas Differential Pressure Gauge Revenue by Country (2019-2024) & (\$ Millions)
- Table 36. Americas Differential Pressure Gauge Revenue Market Share by Country (2019-2024)
- Table 37. Americas Differential Pressure Gauge Sales by Type (2019-2024) & (K Units)
- Table 38. Americas Differential Pressure Gauge Sales by Application (2019-2024) & (K Units)
- Table 39. APAC Differential Pressure Gauge Sales by Region (2019-2024) & (K Units)
- Table 40. APAC Differential Pressure Gauge Sales Market Share by Region (2019-2024)
- Table 41. APAC Differential Pressure Gauge Revenue by Region (2019-2024) & (\$ Millions)
- Table 42. APAC Differential Pressure Gauge Revenue Market Share by Region (2019-2024)
- Table 43. APAC Differential Pressure Gauge Sales by Type (2019-2024) & (K Units)



- Table 44. APAC Differential Pressure Gauge Sales by Application (2019-2024) & (K Units)
- Table 45. Europe Differential Pressure Gauge Sales by Country (2019-2024) & (K Units)
- Table 46. Europe Differential Pressure Gauge Sales Market Share by Country (2019-2024)
- Table 47. Europe Differential Pressure Gauge Revenue by Country (2019-2024) & (\$ Millions)
- Table 48. Europe Differential Pressure Gauge Revenue Market Share by Country (2019-2024)
- Table 49. Europe Differential Pressure Gauge Sales by Type (2019-2024) & (K Units)
- Table 50. Europe Differential Pressure Gauge Sales by Application (2019-2024) & (K Units)
- Table 51. Middle East & Africa Differential Pressure Gauge Sales by Country (2019-2024) & (K Units)
- Table 52. Middle East & Africa Differential Pressure Gauge Sales Market Share by Country (2019-2024)
- Table 53. Middle East & Africa Differential Pressure Gauge Revenue by Country (2019-2024) & (\$ Millions)
- Table 54. Middle East & Africa Differential Pressure Gauge Revenue Market Share by Country (2019-2024)
- Table 55. Middle East & Africa Differential Pressure Gauge Sales by Type (2019-2024) & (K Units)
- Table 56. Middle East & Africa Differential Pressure Gauge Sales by Application (2019-2024) & (K Units)
- Table 57. Key Market Drivers & Growth Opportunities of Differential Pressure Gauge
- Table 58. Key Market Challenges & Risks of Differential Pressure Gauge
- Table 59. Key Industry Trends of Differential Pressure Gauge
- Table 60. Differential Pressure Gauge Raw Material
- Table 61. Key Suppliers of Raw Materials
- Table 62. Differential Pressure Gauge Distributors List
- Table 63. Differential Pressure Gauge Customer List
- Table 64. Global Differential Pressure Gauge Sales Forecast by Region (2025-2030) & (K Units)
- Table 65. Global Differential Pressure Gauge Revenue Forecast by Region (2025-2030) & (\$ millions)
- Table 66. Americas Differential Pressure Gauge Sales Forecast by Country (2025-2030) & (K Units)
- Table 67. Americas Differential Pressure Gauge Revenue Forecast by Country



(2025-2030) & (\$ millions)

Table 68. APAC Differential Pressure Gauge Sales Forecast by Region (2025-2030) & (K Units)

Table 69. APAC Differential Pressure Gauge Revenue Forecast by Region (2025-2030) & (\$ millions)

Table 70. Europe Differential Pressure Gauge Sales Forecast by Country (2025-2030) & (K Units)

Table 71. Europe Differential Pressure Gauge Revenue Forecast by Country (2025-2030) & (\$ millions)

Table 72. Middle East & Africa Differential Pressure Gauge Sales Forecast by Country (2025-2030) & (K Units)

Table 73. Middle East & Africa Differential Pressure Gauge Revenue Forecast by Country (2025-2030) & (\$ millions)

Table 74. Global Differential Pressure Gauge Sales Forecast by Type (2025-2030) & (K Units)

Table 75. Global Differential Pressure Gauge Revenue Forecast by Type (2025-2030) & (\$ Millions)

Table 76. Global Differential Pressure Gauge Sales Forecast by Application (2025-2030) & (K Units)

Table 77. Global Differential Pressure Gauge Revenue Forecast by Application (2025-2030) & (\$ Millions)

Table 78. Emerson Basic Information, Differential Pressure Gauge Manufacturing Base, Sales Area and Its Competitors

Table 79. Emerson Differential Pressure Gauge Product Portfolios and Specifications

Table 80. Emerson Differential Pressure Gauge Sales (K Units), Revenue (\$ Million),

Price (USD/Unit) and Gross Margin (2019-2024)

Table 81. Emerson Main Business

Table 82. Emerson Latest Developments

Table 83. WIKA Instrument, LP Basic Information, Differential Pressure Gauge Manufacturing Base, Sales Area and Its Competitors

Table 84. WIKA Instrument, LP Differential Pressure Gauge Product Portfolios and Specifications

Table 85. WIKA Instrument, LP Differential Pressure Gauge Sales (K Units), Revenue (\$ Million), Price (USD/Unit) and Gross Margin (2019-2024)

Table 86. WIKA Instrument, LP Main Business

Table 87. WIKA Instrument, LP Latest Developments

Table 88. Ashcroft Inc Basic Information, Differential Pressure Gauge Manufacturing Base, Sales Area and Its Competitors

Table 89. Ashcroft Inc Differential Pressure Gauge Product Portfolios and Specifications



Table 90. Ashcroft Inc Differential Pressure Gauge Sales (K Units), Revenue (\$ Million), Price (USD/Unit) and Gross Margin (2019-2024)

Table 91. Ashcroft Inc Main Business

Table 92. Ashcroft Inc Latest Developments

Table 93. Dwyer Instruments, Inc Basic Information, Differential Pressure Gauge Manufacturing Base, Sales Area and Its Competitors

Table 94. Dwyer Instruments, Inc Differential Pressure Gauge Product Portfolios and Specifications

Table 95. Dwyer Instruments, Inc Differential Pressure Gauge Sales (K Units), Revenue (\$ Million), Price (USD/Unit) and Gross Margin (2019-2024)

Table 96. Dwyer Instruments, Inc Main Business

Table 97. Dwyer Instruments, Inc Latest Developments

Table 98. Orange Research Basic Information, Differential Pressure Gauge

Manufacturing Base, Sales Area and Its Competitors

Table 99. Orange Research Differential Pressure Gauge Product Portfolios and Specifications

Table 100. Orange Research Differential Pressure Gauge Sales (K Units), Revenue (\$ Million), Price (USD/Unit) and Gross Margin (2019-2024)

Table 101. Orange Research Main Business

Table 102. Orange Research Latest Developments

Table 103. NOSHOK, Inc Basic Information, Differential Pressure Gauge Manufacturing Base, Sales Area and Its Competitors

Table 104. NOSHOK, Inc Differential Pressure Gauge Product Portfolios and Specifications

Table 105. NOSHOK, Inc Differential Pressure Gauge Sales (K Units), Revenue (\$ Million), Price (USD/Unit) and Gross Margin (2019-2024)

Table 106. NOSHOK, Inc Main Business

Table 107. NOSHOK, Inc Latest Developments

Table 108. Dwyer Instruments Basic Information, Differential Pressure Gauge

Manufacturing Base, Sales Area and Its Competitors

Table 109. Dwyer Instruments Differential Pressure Gauge Product Portfolios and Specifications

Table 110. Dwyer Instruments Differential Pressure Gauge Sales (K Units), Revenue (\$ Million), Price (USD/Unit) and Gross Margin (2019-2024)

Table 111. Dwyer Instruments Main Business

Table 112. Dwyer Instruments Latest Developments

Table 113. OMEGA Engineering Basic Information, Differential Pressure Gauge Manufacturing Base, Sales Area and Its Competitors

Table 114. OMEGA Engineering Differential Pressure Gauge Product Portfolios and



Specifications

Table 115. OMEGA Engineering Differential Pressure Gauge Sales (K Units), Revenue

(\$ Million), Price (USD/Unit) and Gross Margin (2019-2024)

Table 116. OMEGA Engineering Main Business

Table 117. OMEGA Engineering Latest Developments

Table 118. Differential Pressure Plus Inc. Basic Information, Differential Pressure

Gauge Manufacturing Base, Sales Area and Its Competitors

Table 119. Differential Pressure Plus Inc. Differential Pressure Gauge Product Portfolios and Specifications

Table 120. Differential Pressure Plus Inc. Differential Pressure Gauge Sales (K Units),

Revenue (\$ Million), Price (USD/Unit) and Gross Margin (2019-2024)

Table 121. Differential Pressure Plus Inc. Main Business

Table 122. Differential Pressure Plus Inc. Latest Developments

Table 123. AMETEK.Inc Basic Information, Differential Pressure Gauge Manufacturing

Base, Sales Area and Its Competitors

Table 124. AMETEK.Inc Differential Pressure Gauge Product Portfolios and Specifications

Table 125. AMETEK.Inc Differential Pressure Gauge Sales (K Units), Revenue (\$

Million), Price (USD/Unit) and Gross Margin (2019-2024)

Table 126. AMETEK.Inc Main Business

Table 127. AMETEK.Inc Latest Developments

Table 128. Winters Instruments Basic Information, Differential Pressure Gauge

Manufacturing Base, Sales Area and Its Competitors

Table 129. Winters Instruments Differential Pressure Gauge Product Portfolios and Specifications

Table 130. Winters Instruments Differential Pressure Gauge Sales (K Units), Revenue

(\$ Million), Price (USD/Unit) and Gross Margin (2019-2024)

Table 131. Winters Instruments Main Business

Table 132. Winters Instruments Latest Developments

Table 133. Badotherm Basic Information, Differential Pressure Gauge Manufacturing

Base, Sales Area and Its Competitors

Table 134. Badotherm Differential Pressure Gauge Product Portfolios and

Specifications

Table 135. Badotherm Differential Pressure Gauge Sales (K Units), Revenue (\$ Million),

Price (USD/Unit) and Gross Margin (2019-2024)

Table 136. Badotherm Main Business

Table 137. Badotherm Latest Developments

Table 138. SIKA Basic Information, Differential Pressure Gauge Manufacturing Base,

Sales Area and Its Competitors



Table 139. SIKA Differential Pressure Gauge Product Portfolios and Specifications

Table 140. SIKA Differential Pressure Gauge Sales (K Units), Revenue (\$ Million), Price

(USD/Unit) and Gross Margin (2019-2024)

Table 141. SIKA Main Business

Table 142. SIKA Latest Developments

Table 143. Skon Basic Information, Differential Pressure Gauge Manufacturing Base,

Sales Area and Its Competitors

Table 144. Skon Differential Pressure Gauge Product Portfolios and Specifications

Table 145. Skon Differential Pressure Gauge Sales (K Units), Revenue (\$ Million), Price

(USD/Unit) and Gross Margin (2019-2024)

Table 146. Skon Main Business

Table 147. Skon Latest Developments

Table 148. Brooks Instrument Basic Information, Differential Pressure Gauge

Manufacturing Base, Sales Area and Its Competitors

Table 149. Brooks Instrument Differential Pressure Gauge Product Portfolios and

Specifications

Table 150. Brooks Instrument Differential Pressure Gauge Sales (K Units), Revenue (\$

Million), Price (USD/Unit) and Gross Margin (2019-2024)

Table 151. Brooks Instrument Main Business

Table 152. Brooks Instrument Latest Developments

Table 153. SMC Basic Information, Differential Pressure Gauge Manufacturing Base,

Sales Area and Its Competitors

Table 154. SMC Differential Pressure Gauge Product Portfolios and Specifications

Table 155. SMC Differential Pressure Gauge Sales (K Units), Revenue (\$ Million), Price

(USD/Unit) and Gross Margin (2019-2024)

Table 156. SMC Main Business

Table 157. SMC Latest Developments

Table 158. Kobold Basic Information, Differential Pressure Gauge Manufacturing Base,

Sales Area and Its Competitors

Table 159. Kobold Differential Pressure Gauge Product Portfolios and Specifications

Table 160. Kobold Differential Pressure Gauge Sales (K Units), Revenue (\$ Million),

Price (USD/Unit) and Gross Margin (2019-2024)

Table 161. Kobold Main Business

Table 162. Kobold Latest Developments



List Of Figures

LIST OF FIGURES

- Figure 1. Picture of Differential Pressure Gauge
- Figure 2. Differential Pressure Gauge Report Years Considered
- Figure 3. Research Objectives
- Figure 4. Research Methodology
- Figure 5. Research Process and Data Source
- Figure 6. Global Differential Pressure Gauge Sales Growth Rate 2019-2030 (K Units)
- Figure 7. Global Differential Pressure Gauge Revenue Growth Rate 2019-2030 (\$ Millions)
- Figure 8. Differential Pressure Gauge Sales by Region (2019, 2023 & 2030) & (\$ Millions)
- Figure 9. Product Picture of Piston
- Figure 10. Product Picture of Diaphragm
- Figure 11. Global Differential Pressure Gauge Sales Market Share by Type in 2023
- Figure 12. Global Differential Pressure Gauge Revenue Market Share by Type (2019-2024)
- Figure 13. Differential Pressure Gauge Consumed in Liquid Level Monitoring
- Figure 14. Global Differential Pressure Gauge Market: Liquid Level Monitoring (2019-2024) & (K Units)
- Figure 15. Differential Pressure Gauge Consumed in Flow Monitoring
- Figure 16. Global Differential Pressure Gauge Market: Flow Monitoring (2019-2024) & (K Units)
- Figure 17. Differential Pressure Gauge Consumed in Others
- Figure 18. Global Differential Pressure Gauge Market: Others (2019-2024) & (K Units)
- Figure 19. Global Differential Pressure Gauge Sales Market Share by Application (2023)
- Figure 20. Global Differential Pressure Gauge Revenue Market Share by Application in 2023
- Figure 21. Differential Pressure Gauge Sales Market by Company in 2023 (K Units)
- Figure 22. Global Differential Pressure Gauge Sales Market Share by Company in 2023
- Figure 23. Differential Pressure Gauge Revenue Market by Company in 2023 (\$ Million)
- Figure 24. Global Differential Pressure Gauge Revenue Market Share by Company in 2023
- Figure 25. Global Differential Pressure Gauge Sales Market Share by Geographic Region (2019-2024)
- Figure 26. Global Differential Pressure Gauge Revenue Market Share by Geographic



- Region in 2023
- Figure 27. Americas Differential Pressure Gauge Sales 2019-2024 (K Units)
- Figure 28. Americas Differential Pressure Gauge Revenue 2019-2024 (\$ Millions)
- Figure 29. APAC Differential Pressure Gauge Sales 2019-2024 (K Units)
- Figure 30. APAC Differential Pressure Gauge Revenue 2019-2024 (\$ Millions)
- Figure 31. Europe Differential Pressure Gauge Sales 2019-2024 (K Units)
- Figure 32. Europe Differential Pressure Gauge Revenue 2019-2024 (\$ Millions)
- Figure 33. Middle East & Africa Differential Pressure Gauge Sales 2019-2024 (K Units)
- Figure 34. Middle East & Africa Differential Pressure Gauge Revenue 2019-2024 (\$ Millions)
- Figure 35. Americas Differential Pressure Gauge Sales Market Share by Country in 2023
- Figure 36. Americas Differential Pressure Gauge Revenue Market Share by Country in 2023
- Figure 37. Americas Differential Pressure Gauge Sales Market Share by Type (2019-2024)
- Figure 38. Americas Differential Pressure Gauge Sales Market Share by Application (2019-2024)
- Figure 39. United States Differential Pressure Gauge Revenue Growth 2019-2024 (\$ Millions)
- Figure 40. Canada Differential Pressure Gauge Revenue Growth 2019-2024 (\$ Millions)
- Figure 41. Mexico Differential Pressure Gauge Revenue Growth 2019-2024 (\$ Millions)
- Figure 42. Brazil Differential Pressure Gauge Revenue Growth 2019-2024 (\$ Millions)
- Figure 43. APAC Differential Pressure Gauge Sales Market Share by Region in 2023
- Figure 44. APAC Differential Pressure Gauge Revenue Market Share by Regions in 2023
- Figure 45. APAC Differential Pressure Gauge Sales Market Share by Type (2019-2024)
- Figure 46. APAC Differential Pressure Gauge Sales Market Share by Application (2019-2024)
- Figure 47. China Differential Pressure Gauge Revenue Growth 2019-2024 (\$ Millions)
- Figure 48. Japan Differential Pressure Gauge Revenue Growth 2019-2024 (\$ Millions)
- Figure 49. South Korea Differential Pressure Gauge Revenue Growth 2019-2024 (\$ Millions)
- Figure 50. Southeast Asia Differential Pressure Gauge Revenue Growth 2019-2024 (\$ Millions)
- Figure 51. India Differential Pressure Gauge Revenue Growth 2019-2024 (\$ Millions)
- Figure 52. Australia Differential Pressure Gauge Revenue Growth 2019-2024 (\$ Millions)
- Figure 53. China Taiwan Differential Pressure Gauge Revenue Growth 2019-2024 (\$



Millions)

- Figure 54. Europe Differential Pressure Gauge Sales Market Share by Country in 2023
- Figure 55. Europe Differential Pressure Gauge Revenue Market Share by Country in 2023
- Figure 56. Europe Differential Pressure Gauge Sales Market Share by Type (2019-2024)
- Figure 57. Europe Differential Pressure Gauge Sales Market Share by Application (2019-2024)
- Figure 58. Germany Differential Pressure Gauge Revenue Growth 2019-2024 (\$ Millions)
- Figure 59. France Differential Pressure Gauge Revenue Growth 2019-2024 (\$ Millions)
- Figure 60. UK Differential Pressure Gauge Revenue Growth 2019-2024 (\$ Millions)
- Figure 61. Italy Differential Pressure Gauge Revenue Growth 2019-2024 (\$ Millions)
- Figure 62. Russia Differential Pressure Gauge Revenue Growth 2019-2024 (\$ Millions)
- Figure 63. Middle East & Africa Differential Pressure Gauge Sales Market Share by Country in 2023
- Figure 64. Middle East & Africa Differential Pressure Gauge Revenue Market Share by Country in 2023
- Figure 65. Middle East & Africa Differential Pressure Gauge Sales Market Share by Type (2019-2024)
- Figure 66. Middle East & Africa Differential Pressure Gauge Sales Market Share by Application (2019-2024)
- Figure 67. Egypt Differential Pressure Gauge Revenue Growth 2019-2024 (\$ Millions)
- Figure 68. South Africa Differential Pressure Gauge Revenue Growth 2019-2024 (\$ Millions)
- Figure 69. Israel Differential Pressure Gauge Revenue Growth 2019-2024 (\$ Millions)
- Figure 70. Turkey Differential Pressure Gauge Revenue Growth 2019-2024 (\$ Millions)
- Figure 71. GCC Country Differential Pressure Gauge Revenue Growth 2019-2024 (\$ Millions)
- Figure 72. Manufacturing Cost Structure Analysis of Differential Pressure Gauge in 2023
- Figure 73. Manufacturing Process Analysis of Differential Pressure Gauge
- Figure 74. Industry Chain Structure of Differential Pressure Gauge
- Figure 75. Channels of Distribution
- Figure 76. Global Differential Pressure Gauge Sales Market Forecast by Region (2025-2030)
- Figure 77. Global Differential Pressure Gauge Revenue Market Share Forecast by Region (2025-2030)
- Figure 78. Global Differential Pressure Gauge Sales Market Share Forecast by Type



(2025-2030)

Figure 79. Global Differential Pressure Gauge Revenue Market Share Forecast by Type (2025-2030)

Figure 80. Global Differential Pressure Gauge Sales Market Share Forecast by Application (2025-2030)

Figure 81. Global Differential Pressure Gauge Revenue Market Share Forecast by Application (2025-2030)



I would like to order

Product name: Global Differential Pressure Gauge Market Growth 2024-2030

Product link: https://marketpublishers.com/r/G6BF8C05CFE1EN.html

Price: US\$ 3,660.00 (Single User License / Electronic Delivery)

If you want to order Corporate License or Hard Copy, please, contact our Customer

Service:

info@marketpublishers.com

Payment

To pay by Credit Card (Visa, MasterCard, American Express, PayPal), please, click button on product page https://marketpublishers.com/r/G6BF8C05CFE1EN.html

To pay by Wire Transfer, please, fill in your contact details in the form below:

i iiot iiaiiio.	
Last name:	
Email:	
Company:	
Address:	
City:	
Zip code:	
Country:	
Tel:	
Fax:	
Your message:	
	**All fields are required
	Custumer signature

Please, note that by ordering from marketpublishers.com you are agreeing to our Terms & Conditions at https://marketpublishers.com/docs/terms.html

To place an order via fax simply print this form, fill in the information below and fax the completed form to +44 20 7900 3970