

Global Dicing Die Bonding Tape Market Growth 2024-2030

https://marketpublishers.com/r/GD8C82CB1C3FEN.html

Date: March 2024

Pages: 94

Price: US\$ 3,660.00 (Single User License)

ID: GD8C82CB1C3FEN

Abstracts

The report requires updating with new data and is sent in 48 hours after order is placed.

According to our LPI (LP Information) latest study, the global Dicing Die Bonding Tape market size was valued at US\$ million in 2023. With growing demand in downstream market, the Dicing Die Bonding Tape is forecast to a readjusted size of US\$ million by 2030 with a CAGR of % during review period.

The research report highlights the growth potential of the global Dicing Die Bonding Tape market. Dicing Die Bonding Tape are expected to show stable growth in the future market. However, product differentiation, reducing costs, and supply chain optimization remain crucial for the widespread adoption of Dicing Die Bonding Tape. Market players need to invest in research and development, forge strategic partnerships, and align their offerings with evolving consumer preferences to capitalize on the immense opportunities presented by the Dicing Die Bonding Tape market.

Key Features:

The report on Dicing Die Bonding Tape market reflects various aspects and provide valuable insights into the industry.

Market Size and Growth: The research report provide an overview of the current size and growth of the Dicing Die Bonding Tape market. It may include historical data, market segmentation by Type (e.g., Non-Conductive Type, Conductive Type), and regional breakdowns.

Market Drivers and Challenges: The report can identify and analyse the factors driving



the growth of the Dicing Die Bonding Tape market, such as government regulations, environmental concerns, technological advancements, and changing consumer preferences. It can also highlight the challenges faced by the industry, including infrastructure limitations, range anxiety, and high upfront costs.

Competitive Landscape: The research report provides analysis of the competitive landscape within the Dicing Die Bonding Tape market. It includes profiles of key players, their market share, strategies, and product offerings. The report can also highlight emerging players and their potential impact on the market.

Technological Developments: The research report can delve into the latest technological developments in the Dicing Die Bonding Tape industry. This include advancements in Dicing Die Bonding Tape technology, Dicing Die Bonding Tape new entrants, Dicing Die Bonding Tape new investment, and other innovations that are shaping the future of Dicing Die Bonding Tape.

Downstream Procumbent Preference: The report can shed light on customer procumbent behaviour and adoption trends in the Dicing Die Bonding Tape market. It includes factors influencing customer 'purchasing decisions, preferences for Dicing Die Bonding Tape product.

Government Policies and Incentives: The research report analyse the impact of government policies and incentives on the Dicing Die Bonding Tape market. This may include an assessment of regulatory frameworks, subsidies, tax incentives, and other measures aimed at promoting Dicing Die Bonding Tape market. The report also evaluates the effectiveness of these policies in driving market growth.

Environmental Impact and Sustainability: The research report assess the environmental impact and sustainability aspects of the Dicing Die Bonding Tape market.

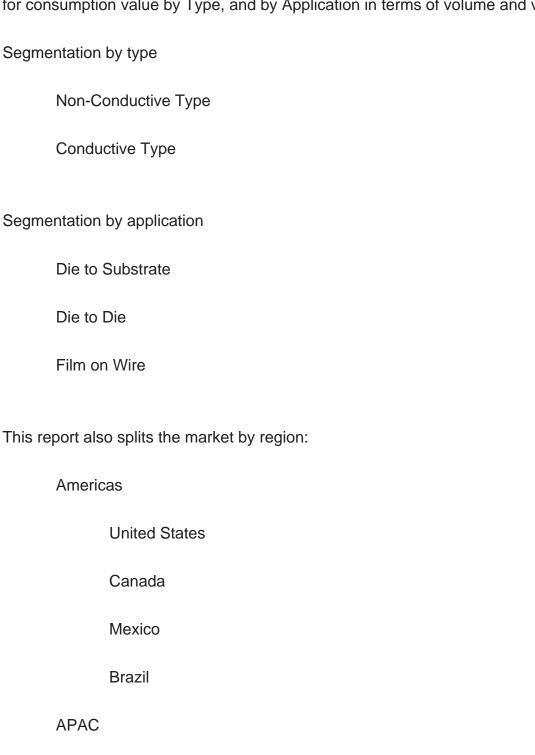
Market Forecasts and Future Outlook: Based on the analysis conducted, the research report provide market forecasts and outlook for the Dicing Die Bonding Tape industry. This includes projections of market size, growth rates, regional trends, and predictions on technological advancements and policy developments.

Recommendations and Opportunities: The report conclude with recommendations for industry stakeholders, policymakers, and investors. It highlights potential opportunities for market players to capitalize on emerging trends, overcome challenges, and contribute to the growth and development of the Dicing Die Bonding Tape market.



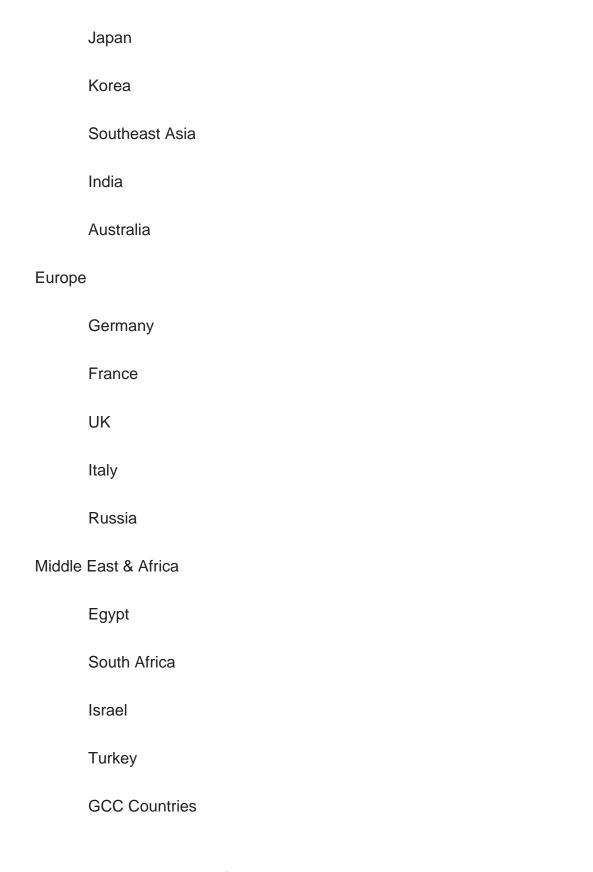
Market Segmentation:

Dicing Die Bonding Tape market is split by Type and by Application. For the period 2019-2030, the growth among segments provides accurate calculations and forecasts for consumption value by Type, and by Application in terms of volume and value.



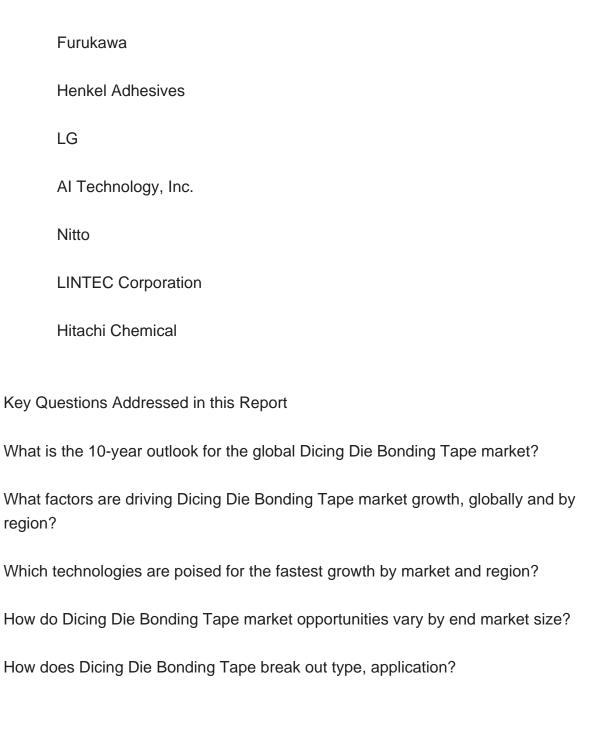
China





The below companies that are profiled have been selected based on inputs gathered from primary experts and analyzing the company's coverage, product portfolio, its market penetration.







Contents

1 SCOPE OF THE REPORT

- 1.1 Market Introduction
- 1.2 Years Considered
- 1.3 Research Objectives
- 1.4 Market Research Methodology
- 1.5 Research Process and Data Source
- 1.6 Economic Indicators
- 1.7 Currency Considered
- 1.8 Market Estimation Caveats

2 EXECUTIVE SUMMARY

- 2.1 World Market Overview
 - 2.1.1 Global Dicing Die Bonding Tape Annual Sales 2019-2030
- 2.1.2 World Current & Future Analysis for Dicing Die Bonding Tape by Geographic Region, 2019, 2023 & 2030
- 2.1.3 World Current & Future Analysis for Dicing Die Bonding Tape by Country/Region, 2019, 2023 & 2030
- 2.2 Dicing Die Bonding Tape Segment by Type
 - 2.2.1 Non-Conductive Type
 - 2.2.2 Conductive Type
- 2.3 Dicing Die Bonding Tape Sales by Type
 - 2.3.1 Global Dicing Die Bonding Tape Sales Market Share by Type (2019-2024)
- 2.3.2 Global Dicing Die Bonding Tape Revenue and Market Share by Type (2019-2024)
- 2.3.3 Global Dicing Die Bonding Tape Sale Price by Type (2019-2024)
- 2.4 Dicing Die Bonding Tape Segment by Application
 - 2.4.1 Die to Substrate
 - 2.4.2 Die to Die
 - 2.4.3 Film on Wire
- 2.5 Dicing Die Bonding Tape Sales by Application
 - 2.5.1 Global Dicing Die Bonding Tape Sale Market Share by Application (2019-2024)
- 2.5.2 Global Dicing Die Bonding Tape Revenue and Market Share by Application (2019-2024)
- 2.5.3 Global Dicing Die Bonding Tape Sale Price by Application (2019-2024)



3 GLOBAL DICING DIE BONDING TAPE BY COMPANY

- 3.1 Global Dicing Die Bonding Tape Breakdown Data by Company
 - 3.1.1 Global Dicing Die Bonding Tape Annual Sales by Company (2019-2024)
- 3.1.2 Global Dicing Die Bonding Tape Sales Market Share by Company (2019-2024)
- 3.2 Global Dicing Die Bonding Tape Annual Revenue by Company (2019-2024)
 - 3.2.1 Global Dicing Die Bonding Tape Revenue by Company (2019-2024)
- 3.2.2 Global Dicing Die Bonding Tape Revenue Market Share by Company (2019-2024)
- 3.3 Global Dicing Die Bonding Tape Sale Price by Company
- 3.4 Key Manufacturers Dicing Die Bonding Tape Producing Area Distribution, Sales Area, Product Type
 - 3.4.1 Key Manufacturers Dicing Die Bonding Tape Product Location Distribution
 - 3.4.2 Players Dicing Die Bonding Tape Products Offered
- 3.5 Market Concentration Rate Analysis
 - 3.5.1 Competition Landscape Analysis
 - 3.5.2 Concentration Ratio (CR3, CR5 and CR10) & (2019-2024)
- 3.6 New Products and Potential Entrants
- 3.7 Mergers & Acquisitions, Expansion

4 WORLD HISTORIC REVIEW FOR DICING DIE BONDING TAPE BY GEOGRAPHIC REGION

- 4.1 World Historic Dicing Die Bonding Tape Market Size by Geographic Region (2019-2024)
- 4.1.1 Global Dicing Die Bonding Tape Annual Sales by Geographic Region (2019-2024)
- 4.1.2 Global Dicing Die Bonding Tape Annual Revenue by Geographic Region (2019-2024)
- 4.2 World Historic Dicing Die Bonding Tape Market Size by Country/Region (2019-2024)
 - 4.2.1 Global Dicing Die Bonding Tape Annual Sales by Country/Region (2019-2024)
- 4.2.2 Global Dicing Die Bonding Tape Annual Revenue by Country/Region (2019-2024)
- 4.3 Americas Dicing Die Bonding Tape Sales Growth
- 4.4 APAC Dicing Die Bonding Tape Sales Growth
- 4.5 Europe Dicing Die Bonding Tape Sales Growth
- 4.6 Middle East & Africa Dicing Die Bonding Tape Sales Growth



5 AMERICAS

- 5.1 Americas Dicing Die Bonding Tape Sales by Country
 - 5.1.1 Americas Dicing Die Bonding Tape Sales by Country (2019-2024)
 - 5.1.2 Americas Dicing Die Bonding Tape Revenue by Country (2019-2024)
- 5.2 Americas Dicing Die Bonding Tape Sales by Type
- 5.3 Americas Dicing Die Bonding Tape Sales by Application
- 5.4 United States
- 5.5 Canada
- 5.6 Mexico
- 5.7 Brazil

6 APAC

- 6.1 APAC Dicing Die Bonding Tape Sales by Region
 - 6.1.1 APAC Dicing Die Bonding Tape Sales by Region (2019-2024)
 - 6.1.2 APAC Dicing Die Bonding Tape Revenue by Region (2019-2024)
- 6.2 APAC Dicing Die Bonding Tape Sales by Type
- 6.3 APAC Dicing Die Bonding Tape Sales by Application
- 6.4 China
- 6.5 Japan
- 6.6 South Korea
- 6.7 Southeast Asia
- 6.8 India
- 6.9 Australia
- 6.10 China Taiwan

7 EUROPE

- 7.1 Europe Dicing Die Bonding Tape by Country
 - 7.1.1 Europe Dicing Die Bonding Tape Sales by Country (2019-2024)
 - 7.1.2 Europe Dicing Die Bonding Tape Revenue by Country (2019-2024)
- 7.2 Europe Dicing Die Bonding Tape Sales by Type
- 7.3 Europe Dicing Die Bonding Tape Sales by Application
- 7.4 Germany
- 7.5 France
- 7.6 UK
- 7.7 Italy
- 7.8 Russia



8 MIDDLE EAST & AFRICA

- 8.1 Middle East & Africa Dicing Die Bonding Tape by Country
 - 8.1.1 Middle East & Africa Dicing Die Bonding Tape Sales by Country (2019-2024)
 - 8.1.2 Middle East & Africa Dicing Die Bonding Tape Revenue by Country (2019-2024)
- 8.2 Middle East & Africa Dicing Die Bonding Tape Sales by Type
- 8.3 Middle East & Africa Dicing Die Bonding Tape Sales by Application
- 8.4 Egypt
- 8.5 South Africa
- 8.6 Israel
- 8.7 Turkey
- 8.8 GCC Countries

9 MARKET DRIVERS, CHALLENGES AND TRENDS

- 9.1 Market Drivers & Growth Opportunities
- 9.2 Market Challenges & Risks
- 9.3 Industry Trends

10 MANUFACTURING COST STRUCTURE ANALYSIS

- 10.1 Raw Material and Suppliers
- 10.2 Manufacturing Cost Structure Analysis of Dicing Die Bonding Tape
- 10.3 Manufacturing Process Analysis of Dicing Die Bonding Tape
- 10.4 Industry Chain Structure of Dicing Die Bonding Tape

11 MARKETING, DISTRIBUTORS AND CUSTOMER

- 11.1 Sales Channel
 - 11.1.1 Direct Channels
 - 11.1.2 Indirect Channels
- 11.2 Dicing Die Bonding Tape Distributors
- 11.3 Dicing Die Bonding Tape Customer

12 WORLD FORECAST REVIEW FOR DICING DIE BONDING TAPE BY GEOGRAPHIC REGION

12.1 Global Dicing Die Bonding Tape Market Size Forecast by Region



- 12.1.1 Global Dicing Die Bonding Tape Forecast by Region (2025-2030)
- 12.1.2 Global Dicing Die Bonding Tape Annual Revenue Forecast by Region (2025-2030)
- 12.2 Americas Forecast by Country
- 12.3 APAC Forecast by Region
- 12.4 Europe Forecast by Country
- 12.5 Middle East & Africa Forecast by Country
- 12.6 Global Dicing Die Bonding Tape Forecast by Type
- 12.7 Global Dicing Die Bonding Tape Forecast by Application

13 KEY PLAYERS ANALYSIS

- 13.1 Furukawa
 - 13.1.1 Furukawa Company Information
 - 13.1.2 Furukawa Dicing Die Bonding Tape Product Portfolios and Specifications
- 13.1.3 Furukawa Dicing Die Bonding Tape Sales, Revenue, Price and Gross Margin (2019-2024)
 - 13.1.4 Furukawa Main Business Overview
 - 13.1.5 Furukawa Latest Developments
- 13.2 Henkel Adhesives
- 13.2.1 Henkel Adhesives Company Information
- 13.2.2 Henkel Adhesives Dicing Die Bonding Tape Product Portfolios and Specifications
- 13.2.3 Henkel Adhesives Dicing Die Bonding Tape Sales, Revenue, Price and Gross Margin (2019-2024)
 - 13.2.4 Henkel Adhesives Main Business Overview
 - 13.2.5 Henkel Adhesives Latest Developments
- 13.3 LG
 - 13.3.1 LG Company Information
 - 13.3.2 LG Dicing Die Bonding Tape Product Portfolios and Specifications
- 13.3.3 LG Dicing Die Bonding Tape Sales, Revenue, Price and Gross Margin (2019-2024)
 - 13.3.4 LG Main Business Overview
 - 13.3.5 LG Latest Developments
- 13.4 Al Technology, Inc.
 - 13.4.1 Al Technology, Inc. Company Information
- 13.4.2 Al Technology, Inc. Dicing Die Bonding Tape Product Portfolios and Specifications
 - 13.4.3 Al Technology, Inc. Dicing Die Bonding Tape Sales, Revenue, Price and Gross



Margin (2019-2024)

- 13.4.4 Al Technology, Inc. Main Business Overview
- 13.4.5 Al Technology, Inc. Latest Developments
- 13.5 Nitto
- 13.5.1 Nitto Company Information
- 13.5.2 Nitto Dicing Die Bonding Tape Product Portfolios and Specifications
- 13.5.3 Nitto Dicing Die Bonding Tape Sales, Revenue, Price and Gross Margin (2019-2024)
 - 13.5.4 Nitto Main Business Overview
 - 13.5.5 Nitto Latest Developments
- 13.6 LINTEC Corporation
 - 13.6.1 LINTEC Corporation Company Information
- 13.6.2 LINTEC Corporation Dicing Die Bonding Tape Product Portfolios and Specifications
- 13.6.3 LINTEC Corporation Dicing Die Bonding Tape Sales, Revenue, Price and Gross Margin (2019-2024)
 - 13.6.4 LINTEC Corporation Main Business Overview
 - 13.6.5 LINTEC Corporation Latest Developments
- 13.7 Hitachi Chemical
 - 13.7.1 Hitachi Chemical Company Information
- 13.7.2 Hitachi Chemical Dicing Die Bonding Tape Product Portfolios and Specifications
- 13.7.3 Hitachi Chemical Dicing Die Bonding Tape Sales, Revenue, Price and Gross Margin (2019-2024)
 - 13.7.4 Hitachi Chemical Main Business Overview
 - 13.7.5 Hitachi Chemical Latest Developments

14 RESEARCH FINDINGS AND CONCLUSION



List Of Tables

LIST OF TABLES

- Table 1. Dicing Die Bonding Tape Annual Sales CAGR by Geographic Region (2019, 2023 & 2030) & (\$ millions)
- Table 2. Dicing Die Bonding Tape Annual Sales CAGR by Country/Region (2019, 2023 & 2030) & (\$ millions)
- Table 3. Major Players of Non-Conductive Type
- Table 4. Major Players of Conductive Type
- Table 5. Global Dicing Die Bonding Tape Sales by Type (2019-2024) & (Kiloton)
- Table 6. Global Dicing Die Bonding Tape Sales Market Share by Type (2019-2024)
- Table 7. Global Dicing Die Bonding Tape Revenue by Type (2019-2024) & (\$ million)
- Table 8. Global Dicing Die Bonding Tape Revenue Market Share by Type (2019-2024)
- Table 9. Global Dicing Die Bonding Tape Sale Price by Type (2019-2024) & (US\$/Ton)
- Table 10. Global Dicing Die Bonding Tape Sales by Application (2019-2024) & (Kiloton)
- Table 11. Global Dicing Die Bonding Tape Sales Market Share by Application (2019-2024)
- Table 12. Global Dicing Die Bonding Tape Revenue by Application (2019-2024)
- Table 13. Global Dicing Die Bonding Tape Revenue Market Share by Application (2019-2024)
- Table 14. Global Dicing Die Bonding Tape Sale Price by Application (2019-2024) & (US\$/Ton)
- Table 15. Global Dicing Die Bonding Tape Sales by Company (2019-2024) & (Kiloton)
- Table 16. Global Dicing Die Bonding Tape Sales Market Share by Company (2019-2024)
- Table 17. Global Dicing Die Bonding Tape Revenue by Company (2019-2024) (\$ Millions)
- Table 18. Global Dicing Die Bonding Tape Revenue Market Share by Company (2019-2024)
- Table 19. Global Dicing Die Bonding Tape Sale Price by Company (2019-2024) & (US\$/Ton)
- Table 20. Key Manufacturers Dicing Die Bonding Tape Producing Area Distribution and Sales Area
- Table 21. Players Dicing Die Bonding Tape Products Offered
- Table 22. Dicing Die Bonding Tape Concentration Ratio (CR3, CR5 and CR10) & (2019-2024)
- Table 23. New Products and Potential Entrants
- Table 24. Mergers & Acquisitions, Expansion



- Table 25. Global Dicing Die Bonding Tape Sales by Geographic Region (2019-2024) & (Kiloton)
- Table 26. Global Dicing Die Bonding Tape Sales Market Share Geographic Region (2019-2024)
- Table 27. Global Dicing Die Bonding Tape Revenue by Geographic Region (2019-2024) & (\$ millions)
- Table 28. Global Dicing Die Bonding Tape Revenue Market Share by Geographic Region (2019-2024)
- Table 29. Global Dicing Die Bonding Tape Sales by Country/Region (2019-2024) & (Kiloton)
- Table 30. Global Dicing Die Bonding Tape Sales Market Share by Country/Region (2019-2024)
- Table 31. Global Dicing Die Bonding Tape Revenue by Country/Region (2019-2024) & (\$ millions)
- Table 32. Global Dicing Die Bonding Tape Revenue Market Share by Country/Region (2019-2024)
- Table 33. Americas Dicing Die Bonding Tape Sales by Country (2019-2024) & (Kiloton)
- Table 34. Americas Dicing Die Bonding Tape Sales Market Share by Country (2019-2024)
- Table 35. Americas Dicing Die Bonding Tape Revenue by Country (2019-2024) & (\$ Millions)
- Table 36. Americas Dicing Die Bonding Tape Revenue Market Share by Country (2019-2024)
- Table 37. Americas Dicing Die Bonding Tape Sales by Type (2019-2024) & (Kiloton)
- Table 38. Americas Dicing Die Bonding Tape Sales by Application (2019-2024) & (Kiloton)
- Table 39. APAC Dicing Die Bonding Tape Sales by Region (2019-2024) & (Kiloton)
- Table 40. APAC Dicing Die Bonding Tape Sales Market Share by Region (2019-2024)
- Table 41. APAC Dicing Die Bonding Tape Revenue by Region (2019-2024) & (\$ Millions)
- Table 42. APAC Dicing Die Bonding Tape Revenue Market Share by Region (2019-2024)
- Table 43. APAC Dicing Die Bonding Tape Sales by Type (2019-2024) & (Kiloton)
- Table 44. APAC Dicing Die Bonding Tape Sales by Application (2019-2024) & (Kiloton)
- Table 45. Europe Dicing Die Bonding Tape Sales by Country (2019-2024) & (Kiloton)
- Table 46. Europe Dicing Die Bonding Tape Sales Market Share by Country (2019-2024)
- Table 47. Europe Dicing Die Bonding Tape Revenue by Country (2019-2024) & (\$ Millions)
- Table 48. Europe Dicing Die Bonding Tape Revenue Market Share by Country



(2019-2024)

Table 49. Europe Dicing Die Bonding Tape Sales by Type (2019-2024) & (Kiloton)

Table 50. Europe Dicing Die Bonding Tape Sales by Application (2019-2024) & (Kiloton)

Table 51. Middle East & Africa Dicing Die Bonding Tape Sales by Country (2019-2024) & (Kiloton)

Table 52. Middle East & Africa Dicing Die Bonding Tape Sales Market Share by Country (2019-2024)

Table 53. Middle East & Africa Dicing Die Bonding Tape Revenue by Country (2019-2024) & (\$ Millions)

Table 54. Middle East & Africa Dicing Die Bonding Tape Revenue Market Share by Country (2019-2024)

Table 55. Middle East & Africa Dicing Die Bonding Tape Sales by Type (2019-2024) & (Kiloton)

Table 56. Middle East & Africa Dicing Die Bonding Tape Sales by Application (2019-2024) & (Kiloton)

Table 57. Key Market Drivers & Growth Opportunities of Dicing Die Bonding Tape

Table 58. Key Market Challenges & Risks of Dicing Die Bonding Tape

Table 59. Key Industry Trends of Dicing Die Bonding Tape

Table 60. Dicing Die Bonding Tape Raw Material

Table 61. Key Suppliers of Raw Materials

Table 62. Dicing Die Bonding Tape Distributors List

Table 63. Dicing Die Bonding Tape Customer List

Table 64. Global Dicing Die Bonding Tape Sales Forecast by Region (2025-2030) & (Kiloton)

Table 65. Global Dicing Die Bonding Tape Revenue Forecast by Region (2025-2030) & (\$ millions)

Table 66. Americas Dicing Die Bonding Tape Sales Forecast by Country (2025-2030) & (Kiloton)

Table 67. Americas Dicing Die Bonding Tape Revenue Forecast by Country (2025-2030) & (\$ millions)

Table 68. APAC Dicing Die Bonding Tape Sales Forecast by Region (2025-2030) & (Kiloton)

Table 69. APAC Dicing Die Bonding Tape Revenue Forecast by Region (2025-2030) & (\$ millions)

Table 70. Europe Dicing Die Bonding Tape Sales Forecast by Country (2025-2030) & (Kiloton)

Table 71. Europe Dicing Die Bonding Tape Revenue Forecast by Country (2025-2030) & (\$ millions)

Table 72. Middle East & Africa Dicing Die Bonding Tape Sales Forecast by Country



(2025-2030) & (Kiloton)

Table 73. Middle East & Africa Dicing Die Bonding Tape Revenue Forecast by Country (2025-2030) & (\$ millions)

Table 74. Global Dicing Die Bonding Tape Sales Forecast by Type (2025-2030) & (Kiloton)

Table 75. Global Dicing Die Bonding Tape Revenue Forecast by Type (2025-2030) & (\$ Millions)

Table 76. Global Dicing Die Bonding Tape Sales Forecast by Application (2025-2030) & (Kiloton)

Table 77. Global Dicing Die Bonding Tape Revenue Forecast by Application (2025-2030) & (\$ Millions)

Table 78. Furukawa Basic Information, Dicing Die Bonding Tape Manufacturing Base, Sales Area and Its Competitors

Table 79. Furukawa Dicing Die Bonding Tape Product Portfolios and Specifications

Table 80. Furukawa Dicing Die Bonding Tape Sales (Kiloton), Revenue (\$ Million), Price (US\$/Ton) and Gross Margin (2019-2024)

Table 81. Furukawa Main Business

Table 82. Furukawa Latest Developments

Table 83. Henkel Adhesives Basic Information, Dicing Die Bonding Tape Manufacturing Base, Sales Area and Its Competitors

Table 84. Henkel Adhesives Dicing Die Bonding Tape Product Portfolios and Specifications

Table 85. Henkel Adhesives Dicing Die Bonding Tape Sales (Kiloton), Revenue (\$ Million), Price (US\$/Ton) and Gross Margin (2019-2024)

Table 86. Henkel Adhesives Main Business

Table 87. Henkel Adhesives Latest Developments

Table 88. LG Basic Information, Dicing Die Bonding Tape Manufacturing Base, Sales Area and Its Competitors

Table 89. LG Dicing Die Bonding Tape Product Portfolios and Specifications

Table 90. LG Dicing Die Bonding Tape Sales (Kiloton), Revenue (\$ Million), Price (US\$/Ton) and Gross Margin (2019-2024)

Table 91. LG Main Business

Table 92. LG Latest Developments

Table 93. Al Technology, Inc. Basic Information, Dicing Die Bonding Tape Manufacturing Base, Sales Area and Its Competitors

Table 94. Al Technology, Inc. Dicing Die Bonding Tape Product Portfolios and Specifications

Table 95. Al Technology, Inc. Dicing Die Bonding Tape Sales (Kiloton), Revenue (\$ Million), Price (US\$/Ton) and Gross Margin (2019-2024)



Table 96. Al Technology, Inc. Main Business

Table 97. Al Technology, Inc. Latest Developments

Table 98. Nitto Basic Information, Dicing Die Bonding Tape Manufacturing Base, Sales Area and Its Competitors

Table 99. Nitto Dicing Die Bonding Tape Product Portfolios and Specifications

Table 100. Nitto Dicing Die Bonding Tape Sales (Kiloton), Revenue (\$ Million), Price

(US\$/Ton) and Gross Margin (2019-2024)

Table 101. Nitto Main Business

Table 102. Nitto Latest Developments

Table 103. LINTEC Corporation Basic Information, Dicing Die Bonding Tape

Manufacturing Base, Sales Area and Its Competitors

Table 104. LINTEC Corporation Dicing Die Bonding Tape Product Portfolios and Specifications

Table 105. LINTEC Corporation Dicing Die Bonding Tape Sales (Kiloton), Revenue (\$ Million), Price (US\$/Ton) and Gross Margin (2019-2024)

Table 106. LINTEC Corporation Main Business

Table 107. LINTEC Corporation Latest Developments

Table 108. Hitachi Chemical Basic Information, Dicing Die Bonding Tape Manufacturing Base, Sales Area and Its Competitors

Table 109. Hitachi Chemical Dicing Die Bonding Tape Product Portfolios and Specifications

Table 110. Hitachi Chemical Dicing Die Bonding Tape Sales (Kiloton), Revenue (\$

Million), Price (US\$/Ton) and Gross Margin (2019-2024)

Table 111. Hitachi Chemical Main Business

Table 112. Hitachi Chemical Latest Developments



List Of Figures

LIST OF FIGURES

- Figure 1. Picture of Dicing Die Bonding Tape
- Figure 2. Dicing Die Bonding Tape Report Years Considered
- Figure 3. Research Objectives
- Figure 4. Research Methodology
- Figure 5. Research Process and Data Source
- Figure 6. Global Dicing Die Bonding Tape Sales Growth Rate 2019-2030 (Kiloton)
- Figure 7. Global Dicing Die Bonding Tape Revenue Growth Rate 2019-2030 (\$ Millions)
- Figure 8. Dicing Die Bonding Tape Sales by Region (2019, 2023 & 2030) & (\$ Millions)
- Figure 9. Product Picture of Non-Conductive Type
- Figure 10. Product Picture of Conductive Type
- Figure 11. Global Dicing Die Bonding Tape Sales Market Share by Type in 2023
- Figure 12. Global Dicing Die Bonding Tape Revenue Market Share by Type (2019-2024)
- Figure 13. Dicing Die Bonding Tape Consumed in Die to Substrate
- Figure 14. Global Dicing Die Bonding Tape Market: Die to Substrate (2019-2024) & (Kiloton)
- Figure 15. Dicing Die Bonding Tape Consumed in Die to Die
- Figure 16. Global Dicing Die Bonding Tape Market: Die to Die (2019-2024) & (Kiloton)
- Figure 17. Dicing Die Bonding Tape Consumed in Film on Wire
- Figure 18. Global Dicing Die Bonding Tape Market: Film on Wire (2019-2024) & (Kiloton)
- Figure 19. Global Dicing Die Bonding Tape Sales Market Share by Application (2023)
- Figure 20. Global Dicing Die Bonding Tape Revenue Market Share by Application in 2023
- Figure 21. Dicing Die Bonding Tape Sales Market by Company in 2023 (Kiloton)
- Figure 22. Global Dicing Die Bonding Tape Sales Market Share by Company in 2023
- Figure 23. Dicing Die Bonding Tape Revenue Market by Company in 2023 (\$ Million)
- Figure 24. Global Dicing Die Bonding Tape Revenue Market Share by Company in 2023
- Figure 25. Global Dicing Die Bonding Tape Sales Market Share by Geographic Region (2019-2024)
- Figure 26. Global Dicing Die Bonding Tape Revenue Market Share by Geographic Region in 2023
- Figure 27. Americas Dicing Die Bonding Tape Sales 2019-2024 (Kiloton)
- Figure 28. Americas Dicing Die Bonding Tape Revenue 2019-2024 (\$ Millions)



- Figure 29. APAC Dicing Die Bonding Tape Sales 2019-2024 (Kiloton)
- Figure 30. APAC Dicing Die Bonding Tape Revenue 2019-2024 (\$ Millions)
- Figure 31. Europe Dicing Die Bonding Tape Sales 2019-2024 (Kiloton)
- Figure 32. Europe Dicing Die Bonding Tape Revenue 2019-2024 (\$ Millions)
- Figure 33. Middle East & Africa Dicing Die Bonding Tape Sales 2019-2024 (Kiloton)
- Figure 34. Middle East & Africa Dicing Die Bonding Tape Revenue 2019-2024 (\$ Millions)
- Figure 35. Americas Dicing Die Bonding Tape Sales Market Share by Country in 2023
- Figure 36. Americas Dicing Die Bonding Tape Revenue Market Share by Country in 2023
- Figure 37. Americas Dicing Die Bonding Tape Sales Market Share by Type (2019-2024)
- Figure 38. Americas Dicing Die Bonding Tape Sales Market Share by Application (2019-2024)
- Figure 39. United States Dicing Die Bonding Tape Revenue Growth 2019-2024 (\$ Millions)
- Figure 40. Canada Dicing Die Bonding Tape Revenue Growth 2019-2024 (\$ Millions)
- Figure 41. Mexico Dicing Die Bonding Tape Revenue Growth 2019-2024 (\$ Millions)
- Figure 42. Brazil Dicing Die Bonding Tape Revenue Growth 2019-2024 (\$ Millions)
- Figure 43. APAC Dicing Die Bonding Tape Sales Market Share by Region in 2023
- Figure 44. APAC Dicing Die Bonding Tape Revenue Market Share by Regions in 2023
- Figure 45. APAC Dicing Die Bonding Tape Sales Market Share by Type (2019-2024)
- Figure 46. APAC Dicing Die Bonding Tape Sales Market Share by Application (2019-2024)
- Figure 47. China Dicing Die Bonding Tape Revenue Growth 2019-2024 (\$ Millions)
- Figure 48. Japan Dicing Die Bonding Tape Revenue Growth 2019-2024 (\$ Millions)
- Figure 49. South Korea Dicing Die Bonding Tape Revenue Growth 2019-2024 (\$ Millions)
- Figure 50. Southeast Asia Dicing Die Bonding Tape Revenue Growth 2019-2024 (\$ Millions)
- Figure 51. India Dicing Die Bonding Tape Revenue Growth 2019-2024 (\$ Millions)
- Figure 52. Australia Dicing Die Bonding Tape Revenue Growth 2019-2024 (\$ Millions)
- Figure 53. China Taiwan Dicing Die Bonding Tape Revenue Growth 2019-2024 (\$ Millions)
- Figure 54. Europe Dicing Die Bonding Tape Sales Market Share by Country in 2023
- Figure 55. Europe Dicing Die Bonding Tape Revenue Market Share by Country in 2023
- Figure 56. Europe Dicing Die Bonding Tape Sales Market Share by Type (2019-2024)
- Figure 57. Europe Dicing Die Bonding Tape Sales Market Share by Application (2019-2024)
- Figure 58. Germany Dicing Die Bonding Tape Revenue Growth 2019-2024 (\$ Millions)



- Figure 59. France Dicing Die Bonding Tape Revenue Growth 2019-2024 (\$ Millions)
- Figure 60. UK Dicing Die Bonding Tape Revenue Growth 2019-2024 (\$ Millions)
- Figure 61. Italy Dicing Die Bonding Tape Revenue Growth 2019-2024 (\$ Millions)
- Figure 62. Russia Dicing Die Bonding Tape Revenue Growth 2019-2024 (\$ Millions)
- Figure 63. Middle East & Africa Dicing Die Bonding Tape Sales Market Share by Country in 2023
- Figure 64. Middle East & Africa Dicing Die Bonding Tape Revenue Market Share by Country in 2023
- Figure 65. Middle East & Africa Dicing Die Bonding Tape Sales Market Share by Type (2019-2024)
- Figure 66. Middle East & Africa Dicing Die Bonding Tape Sales Market Share by Application (2019-2024)
- Figure 67. Egypt Dicing Die Bonding Tape Revenue Growth 2019-2024 (\$ Millions)
- Figure 68. South Africa Dicing Die Bonding Tape Revenue Growth 2019-2024 (\$ Millions)
- Figure 69. Israel Dicing Die Bonding Tape Revenue Growth 2019-2024 (\$ Millions)
- Figure 70. Turkey Dicing Die Bonding Tape Revenue Growth 2019-2024 (\$ Millions)
- Figure 71. GCC Country Dicing Die Bonding Tape Revenue Growth 2019-2024 (\$ Millions)
- Figure 72. Manufacturing Cost Structure Analysis of Dicing Die Bonding Tape in 2023
- Figure 73. Manufacturing Process Analysis of Dicing Die Bonding Tape
- Figure 74. Industry Chain Structure of Dicing Die Bonding Tape
- Figure 75. Channels of Distribution
- Figure 76. Global Dicing Die Bonding Tape Sales Market Forecast by Region (2025-2030)
- Figure 77. Global Dicing Die Bonding Tape Revenue Market Share Forecast by Region (2025-2030)
- Figure 78. Global Dicing Die Bonding Tape Sales Market Share Forecast by Type (2025-2030)
- Figure 79. Global Dicing Die Bonding Tape Revenue Market Share Forecast by Type (2025-2030)
- Figure 80. Global Dicing Die Bonding Tape Sales Market Share Forecast by Application (2025-2030)
- Figure 81. Global Dicing Die Bonding Tape Revenue Market Share Forecast by Application (2025-2030)



I would like to order

Product name: Global Dicing Die Bonding Tape Market Growth 2024-2030 Product link: https://marketpublishers.com/r/GD8C82CB1C3FEN.html

Price: US\$ 3,660.00 (Single User License / Electronic Delivery)

If you want to order Corporate License or Hard Copy, please, contact our Customer

Service:

info@marketpublishers.com

Payment

To pay by Credit Card (Visa, MasterCard, American Express, PayPal), please, click button on product page https://marketpublishers.com/r/GD8C82CB1C3FEN.html

To pay by Wire Transfer, please, fill in your contact details in the form below:

riist name.	
Last name:	
Email:	
Company:	
Address:	
City:	
Zip code:	
Country:	
Tel:	
Fax:	
Your message:	
	**All fields are required
	Custumer signature

To place an order via fax simply print this form, fill in the information below and fax the completed form to +44 20 7900 3970

& Conditions at https://marketpublishers.com/docs/terms.html

Please, note that by ordering from marketpublishers.com you are agreeing to our Terms