

# Global Diagnosis and Treatment Of Hemorrhoids Market Growth 2023-2029

https://marketpublishers.com/r/G748E9D64AE1EN.html

Date: January 2023

Pages: 109

Price: US\$ 3,660.00 (Single User License)

ID: G748E9D64AE1EN

### **Abstracts**

The report requires updating with new data and is sent in 48 hours after order is placed.

Solutions and devices for the treatment of hemorrhoids.

LPI (LP Information)' newest research report, the "Diagnosis and Treatment Of Hemorrhoids Industry Forecast" looks at past sales and reviews total world Diagnosis and Treatment Of Hemorrhoids sales in 2022, providing a comprehensive analysis by region and market sector of projected Diagnosis and Treatment Of Hemorrhoids sales for 2023 through 2029. With Diagnosis and Treatment Of Hemorrhoids sales broken down by region, market sector and sub-sector, this report provides a detailed analysis in US\$ millions of the world Diagnosis and Treatment Of Hemorrhoids industry.

This Insight Report provides a comprehensive analysis of the global Diagnosis and Treatment Of Hemorrhoids landscape and highlights key trends related to product segmentation, company formation, revenue, and market share, latest development, and M&A activity. This report also analyzes the strategies of leading global companies with a focus on Diagnosis and Treatment Of Hemorrhoids portfolios and capabilities, market entry strategies, market positions, and geographic footprints, to better understand these firms' unique position in an accelerating global Diagnosis and Treatment Of Hemorrhoids market.

This Insight Report evaluates the key market trends, drivers, and affecting factors shaping the global outlook for Diagnosis and Treatment Of Hemorrhoids and breaks down the forecast by type, by application, geography, and market size to highlight emerging pockets of opportunity. With a transparent methodology based on hundreds of bottom-up qualitative and quantitative market inputs, this study forecast offers a highly



nuanced view of the current state and future trajectory in the global Diagnosis and Treatment Of Hemorrhoids.

The global Diagnosis and Treatment Of Hemorrhoids market size is projected to grow from US\$ million in 2022 to US\$ million in 2029; it is expected to grow at a CAGR of % from 2023 to 2029.

United States market for Diagnosis and Treatment Of Hemorrhoids is estimated to increase from US\$ million in 2022 to US\$ million by 2029, at a CAGR of % from 2023 through 2029.

China market for Diagnosis and Treatment Of Hemorrhoids is estimated to increase from US\$ million in 2022 to US\$ million by 2029, at a CAGR of % from 2023 through 2029.

Europe market for Diagnosis and Treatment Of Hemorrhoids is estimated to increase from US\$ million in 2022 to US\$ million by 2029, at a CAGR of % from 2023 through 2029.

Global key Diagnosis and Treatment Of Hemorrhoids players cover Abbott Laboratories, AstraZeneca, Bayer AG, Boehringer Ingelheim GmbH, Boston Scientific Corporation, CONMED Corporation, Cook Medical, GlaxoSmithKline and Olympus Corporation, etc. In terms of revenue, the global two largest companies occupied for a share nearly % in 2022.

This report presents a comprehensive overview, market shares, and growth opportunities of Diagnosis and Treatment Of Hemorrhoids market by product type, application, key manufacturers and key regions and countries.

Market Segmentation:

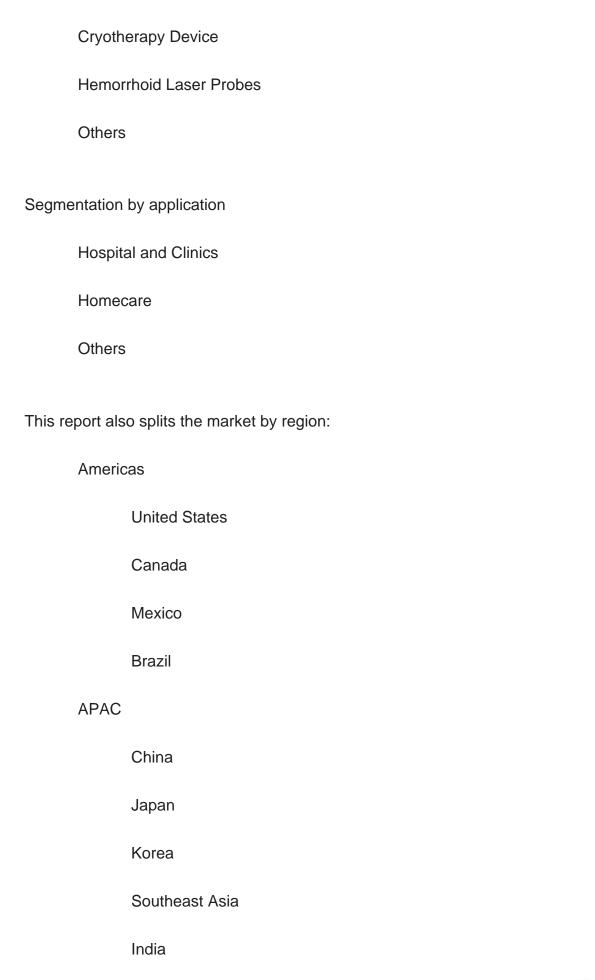
Segmentation by type

Sclerotherapy Injector

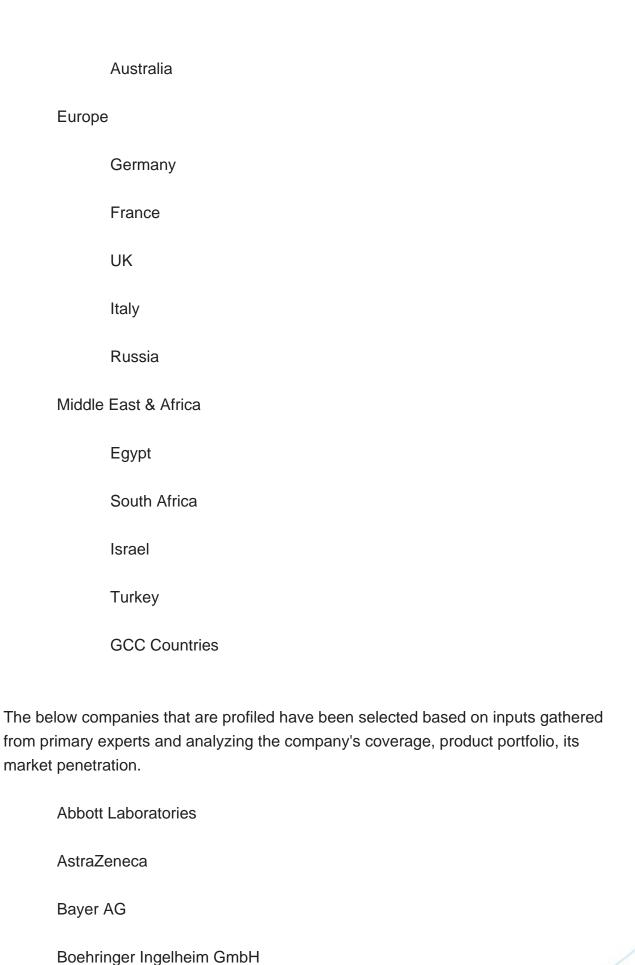
Infrared Coagulator

Bipolar Probe

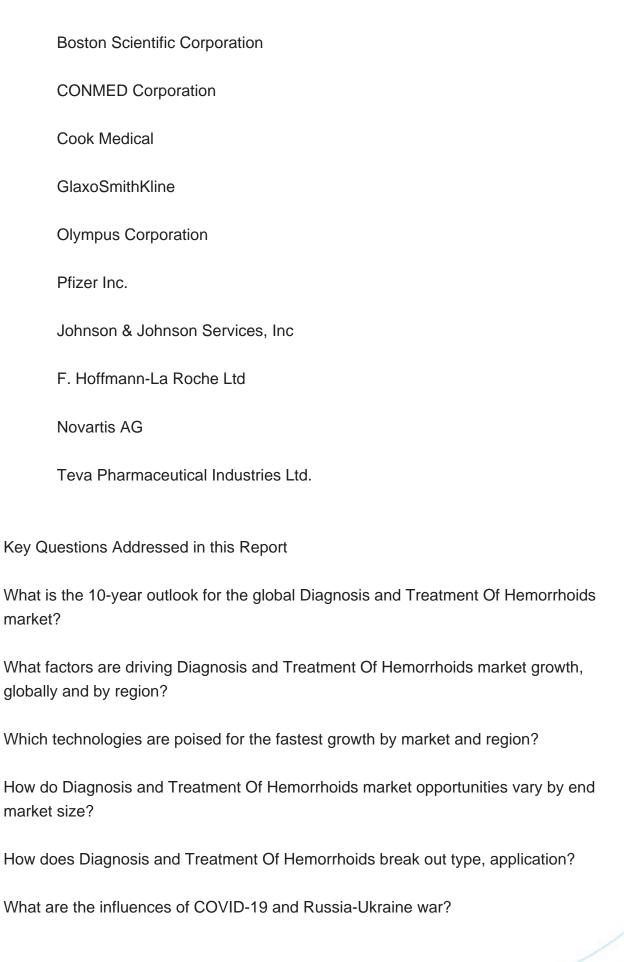














#### **Contents**

#### 1 SCOPE OF THE REPORT

- 1.1 Market Introduction
- 1.2 Years Considered
- 1.3 Research Objectives
- 1.4 Market Research Methodology
- 1.5 Research Process and Data Source
- 1.6 Economic Indicators
- 1.7 Currency Considered
- 1.8 Market Estimation Caveats

#### **2 EXECUTIVE SUMMARY**

- 2.1 World Market Overview
  - 2.1.1 Global Diagnosis and Treatment Of Hemorrhoids Annual Sales 2018-2029
- 2.1.2 World Current & Future Analysis for Diagnosis and Treatment Of Hemorrhoids by Geographic Region, 2018, 2022 & 2029
- 2.1.3 World Current & Future Analysis for Diagnosis and Treatment Of Hemorrhoids by Country/Region, 2018, 2022 & 2029
- 2.2 Diagnosis and Treatment Of Hemorrhoids Segment by Type
  - 2.2.1 Sclerotherapy Injector
  - 2.2.2 Infrared Coagulator
  - 2.2.3 Bipolar Probe
  - 2.2.4 Cryotherapy Device
  - 2.2.5 Hemorrhoid Laser Probes
  - 2.2.6 Others
- 2.3 Diagnosis and Treatment Of Hemorrhoids Sales by Type
- 2.3.1 Global Diagnosis and Treatment Of Hemorrhoids Sales Market Share by Type (2018-2023)
- 2.3.2 Global Diagnosis and Treatment Of Hemorrhoids Revenue and Market Share by Type (2018-2023)
- 2.3.3 Global Diagnosis and Treatment Of Hemorrhoids Sale Price by Type (2018-2023)
- 2.4 Diagnosis and Treatment Of Hemorrhoids Segment by Application
  - 2.4.1 Hospital and Clinics
  - 2.4.2 Homecare
  - 2.4.3 Others



- 2.5 Diagnosis and Treatment Of Hemorrhoids Sales by Application
- 2.5.1 Global Diagnosis and Treatment Of Hemorrhoids Sale Market Share by Application (2018-2023)
- 2.5.2 Global Diagnosis and Treatment Of Hemorrhoids Revenue and Market Share by Application (2018-2023)
- 2.5.3 Global Diagnosis and Treatment Of Hemorrhoids Sale Price by Application (2018-2023)

#### 3 GLOBAL DIAGNOSIS AND TREATMENT OF HEMORRHOIDS BY COMPANY

- 3.1 Global Diagnosis and Treatment Of Hemorrhoids Breakdown Data by Company
- 3.1.1 Global Diagnosis and Treatment Of Hemorrhoids Annual Sales by Company (2018-2023)
- 3.1.2 Global Diagnosis and Treatment Of Hemorrhoids Sales Market Share by Company (2018-2023)
- 3.2 Global Diagnosis and Treatment Of Hemorrhoids Annual Revenue by Company (2018-2023)
- 3.2.1 Global Diagnosis and Treatment Of Hemorrhoids Revenue by Company (2018-2023)
- 3.2.2 Global Diagnosis and Treatment Of Hemorrhoids Revenue Market Share by Company (2018-2023)
- 3.3 Global Diagnosis and Treatment Of Hemorrhoids Sale Price by Company
- 3.4 Key Manufacturers Diagnosis and Treatment Of Hemorrhoids Producing Area Distribution, Sales Area, Product Type
- 3.4.1 Key Manufacturers Diagnosis and Treatment Of Hemorrhoids Product Location Distribution
- 3.4.2 Players Diagnosis and Treatment Of Hemorrhoids Products Offered
- 3.5 Market Concentration Rate Analysis
  - 3.5.1 Competition Landscape Analysis
  - 3.5.2 Concentration Ratio (CR3, CR5 and CR10) & (2018-2023)
- 3.6 New Products and Potential Entrants
- 3.7 Mergers & Acquisitions, Expansion

# 4 WORLD HISTORIC REVIEW FOR DIAGNOSIS AND TREATMENT OF HEMORRHOIDS BY GEOGRAPHIC REGION

- 4.1 World Historic Diagnosis and Treatment Of Hemorrhoids Market Size by Geographic Region (2018-2023)
  - 4.1.1 Global Diagnosis and Treatment Of Hemorrhoids Annual Sales by Geographic



#### Region (2018-2023)

- 4.1.2 Global Diagnosis and Treatment Of Hemorrhoids Annual Revenue by Geographic Region (2018-2023)
- 4.2 World Historic Diagnosis and Treatment Of Hemorrhoids Market Size by Country/Region (2018-2023)
- 4.2.1 Global Diagnosis and Treatment Of Hemorrhoids Annual Sales by Country/Region (2018-2023)
- 4.2.2 Global Diagnosis and Treatment Of Hemorrhoids Annual Revenue by Country/Region (2018-2023)
- 4.3 Americas Diagnosis and Treatment Of Hemorrhoids Sales Growth
- 4.4 APAC Diagnosis and Treatment Of Hemorrhoids Sales Growth
- 4.5 Europe Diagnosis and Treatment Of Hemorrhoids Sales Growth
- 4.6 Middle East & Africa Diagnosis and Treatment Of Hemorrhoids Sales Growth

#### **5 AMERICAS**

- 5.1 Americas Diagnosis and Treatment Of Hemorrhoids Sales by Country
- 5.1.1 Americas Diagnosis and Treatment Of Hemorrhoids Sales by Country (2018-2023)
- 5.1.2 Americas Diagnosis and Treatment Of Hemorrhoids Revenue by Country (2018-2023)
- 5.2 Americas Diagnosis and Treatment Of Hemorrhoids Sales by Type
- 5.3 Americas Diagnosis and Treatment Of Hemorrhoids Sales by Application
- 5.4 United States
- 5.5 Canada
- 5.6 Mexico
- 5.7 Brazil

#### 6 APAC

- 6.1 APAC Diagnosis and Treatment Of Hemorrhoids Sales by Region
- 6.1.1 APAC Diagnosis and Treatment Of Hemorrhoids Sales by Region (2018-2023)
- 6.1.2 APAC Diagnosis and Treatment Of Hemorrhoids Revenue by Region (2018-2023)
- 6.2 APAC Diagnosis and Treatment Of Hemorrhoids Sales by Type
- 6.3 APAC Diagnosis and Treatment Of Hemorrhoids Sales by Application
- 6.4 China
- 6.5 Japan
- 6.6 South Korea



- 6.7 Southeast Asia
- 6.8 India
- 6.9 Australia
- 6.10 China Taiwan

#### **7 EUROPE**

- 7.1 Europe Diagnosis and Treatment Of Hemorrhoids by Country
  - 7.1.1 Europe Diagnosis and Treatment Of Hemorrhoids Sales by Country (2018-2023)
- 7.1.2 Europe Diagnosis and Treatment Of Hemorrhoids Revenue by Country (2018-2023)
- 7.2 Europe Diagnosis and Treatment Of Hemorrhoids Sales by Type
- 7.3 Europe Diagnosis and Treatment Of Hemorrhoids Sales by Application
- 7.4 Germany
- 7.5 France
- 7.6 UK
- 7.7 Italy
- 7.8 Russia

#### **8 MIDDLE EAST & AFRICA**

- 8.1 Middle East & Africa Diagnosis and Treatment Of Hemorrhoids by Country
- 8.1.1 Middle East & Africa Diagnosis and Treatment Of Hemorrhoids Sales by Country (2018-2023)
- 8.1.2 Middle East & Africa Diagnosis and Treatment Of Hemorrhoids Revenue by Country (2018-2023)
- 8.2 Middle East & Africa Diagnosis and Treatment Of Hemorrhoids Sales by Type
- 8.3 Middle East & Africa Diagnosis and Treatment Of Hemorrhoids Sales by Application
- 8.4 Egypt
- 8.5 South Africa
- 8.6 Israel
- 8.7 Turkey
- 8.8 GCC Countries

#### 9 MARKET DRIVERS, CHALLENGES AND TRENDS

- 9.1 Market Drivers & Growth Opportunities
- 9.2 Market Challenges & Risks
- 9.3 Industry Trends



#### 10 MANUFACTURING COST STRUCTURE ANALYSIS

- 10.1 Raw Material and Suppliers
- 10.2 Manufacturing Cost Structure Analysis of Diagnosis and Treatment Of Hemorrhoids
- 10.3 Manufacturing Process Analysis of Diagnosis and Treatment Of Hemorrhoids
- 10.4 Industry Chain Structure of Diagnosis and Treatment Of Hemorrhoids

#### 11 MARKETING, DISTRIBUTORS AND CUSTOMER

- 11.1 Sales Channel
  - 11.1.1 Direct Channels
  - 11.1.2 Indirect Channels
- 11.2 Diagnosis and Treatment Of Hemorrhoids Distributors
- 11.3 Diagnosis and Treatment Of Hemorrhoids Customer

# 12 WORLD FORECAST REVIEW FOR DIAGNOSIS AND TREATMENT OF HEMORRHOIDS BY GEOGRAPHIC REGION

- 12.1 Global Diagnosis and Treatment Of Hemorrhoids Market Size Forecast by Region
- 12.1.1 Global Diagnosis and Treatment Of Hemorrhoids Forecast by Region (2024-2029)
- 12.1.2 Global Diagnosis and Treatment Of Hemorrhoids Annual Revenue Forecast by Region (2024-2029)
- 12.2 Americas Forecast by Country
- 12.3 APAC Forecast by Region
- 12.4 Europe Forecast by Country
- 12.5 Middle East & Africa Forecast by Country
- 12.6 Global Diagnosis and Treatment Of Hemorrhoids Forecast by Type
- 12.7 Global Diagnosis and Treatment Of Hemorrhoids Forecast by Application

#### 13 KEY PLAYERS ANALYSIS

- 13.1 Abbott Laboratories
  - 13.1.1 Abbott Laboratories Company Information
- 13.1.2 Abbott Laboratories Diagnosis and Treatment Of Hemorrhoids Product Portfolios and Specifications
  - 13.1.3 Abbott Laboratories Diagnosis and Treatment Of Hemorrhoids Sales, Revenue,



- Price and Gross Margin (2018-2023)
  - 13.1.4 Abbott Laboratories Main Business Overview
  - 13.1.5 Abbott Laboratories Latest Developments
- 13.2 AstraZeneca
  - 13.2.1 AstraZeneca Company Information
- 13.2.2 AstraZeneca Diagnosis and Treatment Of Hemorrhoids Product Portfolios and Specifications
- 13.2.3 AstraZeneca Diagnosis and Treatment Of Hemorrhoids Sales, Revenue, Price and Gross Margin (2018-2023)
  - 13.2.4 AstraZeneca Main Business Overview
  - 13.2.5 AstraZeneca Latest Developments
- 13.3 Bayer AG
- 13.3.1 Bayer AG Company Information
- 13.3.2 Bayer AG Diagnosis and Treatment Of Hemorrhoids Product Portfolios and Specifications
- 13.3.3 Bayer AG Diagnosis and Treatment Of Hemorrhoids Sales, Revenue, Price and Gross Margin (2018-2023)
  - 13.3.4 Bayer AG Main Business Overview
  - 13.3.5 Bayer AG Latest Developments
- 13.4 Boehringer Ingelheim GmbH
  - 13.4.1 Boehringer Ingelheim GmbH Company Information
- 13.4.2 Boehringer Ingelheim GmbH Diagnosis and Treatment Of Hemorrhoids Product Portfolios and Specifications
- 13.4.3 Boehringer Ingelheim GmbH Diagnosis and Treatment Of Hemorrhoids Sales, Revenue, Price and Gross Margin (2018-2023)
  - 13.4.4 Boehringer Ingelheim GmbH Main Business Overview
  - 13.4.5 Boehringer Ingelheim GmbH Latest Developments
- 13.5 Boston Scientific Corporation
  - 13.5.1 Boston Scientific Corporation Company Information
- 13.5.2 Boston Scientific Corporation Diagnosis and Treatment Of Hemorrhoids
- **Product Portfolios and Specifications**
- 13.5.3 Boston Scientific Corporation Diagnosis and Treatment Of Hemorrhoids Sales, Revenue, Price and Gross Margin (2018-2023)
- 13.5.4 Boston Scientific Corporation Main Business Overview
- 13.5.5 Boston Scientific Corporation Latest Developments
- 13.6 CONMED Corporation
  - 13.6.1 CONMED Corporation Company Information
- 13.6.2 CONMED Corporation Diagnosis and Treatment Of Hemorrhoids Product Portfolios and Specifications



- 13.6.3 CONMED Corporation Diagnosis and Treatment Of Hemorrhoids Sales,
- Revenue, Price and Gross Margin (2018-2023)
  - 13.6.4 CONMED Corporation Main Business Overview
  - 13.6.5 CONMED Corporation Latest Developments
- 13.7 Cook Medical
  - 13.7.1 Cook Medical Company Information
- 13.7.2 Cook Medical Diagnosis and Treatment Of Hemorrhoids Product Portfolios and Specifications
- 13.7.3 Cook Medical Diagnosis and Treatment Of Hemorrhoids Sales, Revenue, Price and Gross Margin (2018-2023)
  - 13.7.4 Cook Medical Main Business Overview
  - 13.7.5 Cook Medical Latest Developments
- 13.8 GlaxoSmithKline
- 13.8.1 GlaxoSmithKline Company Information
- 13.8.2 GlaxoSmithKline Diagnosis and Treatment Of Hemorrhoids Product Portfolios and Specifications
- 13.8.3 GlaxoSmithKline Diagnosis and Treatment Of Hemorrhoids Sales, Revenue, Price and Gross Margin (2018-2023)
  - 13.8.4 GlaxoSmithKline Main Business Overview
  - 13.8.5 GlaxoSmithKline Latest Developments
- 13.9 Olympus Corporation
  - 13.9.1 Olympus Corporation Company Information
- 13.9.2 Olympus Corporation Diagnosis and Treatment Of Hemorrhoids Product Portfolios and Specifications
- 13.9.3 Olympus Corporation Diagnosis and Treatment Of Hemorrhoids Sales,
- Revenue, Price and Gross Margin (2018-2023)
  - 13.9.4 Olympus Corporation Main Business Overview
  - 13.9.5 Olympus Corporation Latest Developments
- 13.10 Pfizer Inc.
- 13.10.1 Pfizer Inc. Company Information
- 13.10.2 Pfizer Inc. Diagnosis and Treatment Of Hemorrhoids Product Portfolios and Specifications
- 13.10.3 Pfizer Inc. Diagnosis and Treatment Of Hemorrhoids Sales, Revenue, Price and Gross Margin (2018-2023)
  - 13.10.4 Pfizer Inc. Main Business Overview
  - 13.10.5 Pfizer Inc. Latest Developments
- 13.11 Johnson & Johnson Services, Inc.
- 13.11.1 Johnson & Johnson Services, Inc Company Information
- 13.11.2 Johnson & Johnson Services, Inc Diagnosis and Treatment Of Hemorrhoids



#### **Product Portfolios and Specifications**

- 13.11.3 Johnson & Johnson Services, Inc Diagnosis and Treatment Of Hemorrhoids Sales, Revenue, Price and Gross Margin (2018-2023)
  - 13.11.4 Johnson & Johnson Services, Inc Main Business Overview
  - 13.11.5 Johnson & Johnson Services, Inc Latest Developments
- 13.12 F. Hoffmann-La Roche Ltd
  - 13.12.1 F. Hoffmann-La Roche Ltd Company Information
- 13.12.2 F. Hoffmann-La Roche Ltd Diagnosis and Treatment Of Hemorrhoids Product Portfolios and Specifications
- 13.12.3 F. Hoffmann-La Roche Ltd Diagnosis and Treatment Of Hemorrhoids Sales, Revenue, Price and Gross Margin (2018-2023)
  - 13.12.4 F. Hoffmann-La Roche Ltd Main Business Overview
  - 13.12.5 F. Hoffmann-La Roche Ltd Latest Developments
- 13.13 Novartis AG
  - 13.13.1 Novartis AG Company Information
- 13.13.2 Novartis AG Diagnosis and Treatment Of Hemorrhoids Product Portfolios and Specifications
- 13.13.3 Novartis AG Diagnosis and Treatment Of Hemorrhoids Sales, Revenue, Price and Gross Margin (2018-2023)
  - 13.13.4 Novartis AG Main Business Overview
  - 13.13.5 Novartis AG Latest Developments
- 13.14 Teva Pharmaceutical Industries Ltd.
  - 13.14.1 Teva Pharmaceutical Industries Ltd. Company Information
- 13.14.2 Teva Pharmaceutical Industries Ltd. Diagnosis and Treatment Of Hemorrhoids Product Portfolios and Specifications
- 13.14.3 Teva Pharmaceutical Industries Ltd. Diagnosis and Treatment Of Hemorrhoids Sales, Revenue, Price and Gross Margin (2018-2023)
  - 13.14.4 Teva Pharmaceutical Industries Ltd. Main Business Overview
  - 13.14.5 Teva Pharmaceutical Industries Ltd. Latest Developments

#### 14 RESEARCH FINDINGS AND CONCLUSION



### **List Of Tables**

#### LIST OF TABLES

Table 1. Diagnosis and Treatment Of Hemorrhoids Annual Sales CAGR by Geographic Region (2018, 2022 & 2029) & (\$ millions)

Table 2. Diagnosis and Treatment Of Hemorrhoids Annual Sales CAGR by

Country/Region (2018, 2022 & 2029) & (\$ millions)

Table 3. Major Players of Sclerotherapy Injector

Table 4. Major Players of Infrared Coagulator

Table 5. Major Players of Bipolar Probe

Table 6. Major Players of Cryotherapy Device

Table 7. Major Players of Hemorrhoid Laser Probes

Table 8. Major Players of Others

Table 9. Global Diagnosis and Treatment Of Hemorrhoids Sales by Type (2018-2023) & (K Units)

Table 10. Global Diagnosis and Treatment Of Hemorrhoids Sales Market Share by Type (2018-2023)

Table 11. Global Diagnosis and Treatment Of Hemorrhoids Revenue by Type (2018-2023) & (\$ million)

Table 12. Global Diagnosis and Treatment Of Hemorrhoids Revenue Market Share by Type (2018-2023)

Table 13. Global Diagnosis and Treatment Of Hemorrhoids Sale Price by Type (2018-2023) & (US\$/Unit)

Table 14. Global Diagnosis and Treatment Of Hemorrhoids Sales by Application (2018-2023) & (K Units)

Table 15. Global Diagnosis and Treatment Of Hemorrhoids Sales Market Share by Application (2018-2023)

Table 16. Global Diagnosis and Treatment Of Hemorrhoids Revenue by Application (2018-2023)

Table 17. Global Diagnosis and Treatment Of Hemorrhoids Revenue Market Share by Application (2018-2023)

Table 18. Global Diagnosis and Treatment Of Hemorrhoids Sale Price by Application (2018-2023) & (US\$/Unit)

Table 19. Global Diagnosis and Treatment Of Hemorrhoids Sales by Company (2018-2023) & (K Units)

Table 20. Global Diagnosis and Treatment Of Hemorrhoids Sales Market Share by Company (2018-2023)

Table 21. Global Diagnosis and Treatment Of Hemorrhoids Revenue by Company



(2018-2023) (\$ Millions)

Table 22. Global Diagnosis and Treatment Of Hemorrhoids Revenue Market Share by Company (2018-2023)

Table 23. Global Diagnosis and Treatment Of Hemorrhoids Sale Price by Company (2018-2023) & (US\$/Unit)

Table 24. Key Manufacturers Diagnosis and Treatment Of Hemorrhoids Producing Area Distribution and Sales Area

Table 25. Players Diagnosis and Treatment Of Hemorrhoids Products Offered

Table 26. Diagnosis and Treatment Of Hemorrhoids Concentration Ratio (CR3, CR5 and CR10) & (2018-2023)

Table 27. New Products and Potential Entrants

Table 28. Mergers & Acquisitions, Expansion

Table 29. Global Diagnosis and Treatment Of Hemorrhoids Sales by Geographic Region (2018-2023) & (K Units)

Table 30. Global Diagnosis and Treatment Of Hemorrhoids Sales Market Share Geographic Region (2018-2023)

Table 31. Global Diagnosis and Treatment Of Hemorrhoids Revenue by Geographic Region (2018-2023) & (\$ millions)

Table 32. Global Diagnosis and Treatment Of Hemorrhoids Revenue Market Share by Geographic Region (2018-2023)

Table 33. Global Diagnosis and Treatment Of Hemorrhoids Sales by Country/Region (2018-2023) & (K Units)

Table 34. Global Diagnosis and Treatment Of Hemorrhoids Sales Market Share by Country/Region (2018-2023)

Table 35. Global Diagnosis and Treatment Of Hemorrhoids Revenue by Country/Region (2018-2023) & (\$ millions)

Table 36. Global Diagnosis and Treatment Of Hemorrhoids Revenue Market Share by Country/Region (2018-2023)

Table 37. Americas Diagnosis and Treatment Of Hemorrhoids Sales by Country (2018-2023) & (K Units)

Table 38. Americas Diagnosis and Treatment Of Hemorrhoids Sales Market Share by Country (2018-2023)

Table 39. Americas Diagnosis and Treatment Of Hemorrhoids Revenue by Country (2018-2023) & (\$ Millions)

Table 40. Americas Diagnosis and Treatment Of Hemorrhoids Revenue Market Share by Country (2018-2023)

Table 41. Americas Diagnosis and Treatment Of Hemorrhoids Sales by Type (2018-2023) & (K Units)

Table 42. Americas Diagnosis and Treatment Of Hemorrhoids Sales by Application



(2018-2023) & (K Units)

Table 43. APAC Diagnosis and Treatment Of Hemorrhoids Sales by Region (2018-2023) & (K Units)

Table 44. APAC Diagnosis and Treatment Of Hemorrhoids Sales Market Share by Region (2018-2023)

Table 45. APAC Diagnosis and Treatment Of Hemorrhoids Revenue by Region (2018-2023) & (\$ Millions)

Table 46. APAC Diagnosis and Treatment Of Hemorrhoids Revenue Market Share by Region (2018-2023)

Table 47. APAC Diagnosis and Treatment Of Hemorrhoids Sales by Type (2018-2023) & (K Units)

Table 48. APAC Diagnosis and Treatment Of Hemorrhoids Sales by Application (2018-2023) & (K Units)

Table 49. Europe Diagnosis and Treatment Of Hemorrhoids Sales by Country (2018-2023) & (K Units)

Table 50. Europe Diagnosis and Treatment Of Hemorrhoids Sales Market Share by Country (2018-2023)

Table 51. Europe Diagnosis and Treatment Of Hemorrhoids Revenue by Country (2018-2023) & (\$ Millions)

Table 52. Europe Diagnosis and Treatment Of Hemorrhoids Revenue Market Share by Country (2018-2023)

Table 53. Europe Diagnosis and Treatment Of Hemorrhoids Sales by Type (2018-2023) & (K Units)

Table 54. Europe Diagnosis and Treatment Of Hemorrhoids Sales by Application (2018-2023) & (K Units)

Table 55. Middle East & Africa Diagnosis and Treatment Of Hemorrhoids Sales by Country (2018-2023) & (K Units)

Table 56. Middle East & Africa Diagnosis and Treatment Of Hemorrhoids Sales Market Share by Country (2018-2023)

Table 57. Middle East & Africa Diagnosis and Treatment Of Hemorrhoids Revenue by Country (2018-2023) & (\$ Millions)

Table 58. Middle East & Africa Diagnosis and Treatment Of Hemorrhoids Revenue Market Share by Country (2018-2023)

Table 59. Middle East & Africa Diagnosis and Treatment Of Hemorrhoids Sales by Type (2018-2023) & (K Units)

Table 60. Middle East & Africa Diagnosis and Treatment Of Hemorrhoids Sales by Application (2018-2023) & (K Units)

Table 61. Key Market Drivers & Growth Opportunities of Diagnosis and Treatment Of Hemorrhoids



- Table 62. Key Market Challenges & Risks of Diagnosis and Treatment Of Hemorrhoids
- Table 63. Key Industry Trends of Diagnosis and Treatment Of Hemorrhoids
- Table 64. Diagnosis and Treatment Of Hemorrhoids Raw Material
- Table 65. Key Suppliers of Raw Materials
- Table 66. Diagnosis and Treatment Of Hemorrhoids Distributors List
- Table 67. Diagnosis and Treatment Of Hemorrhoids Customer List
- Table 68. Global Diagnosis and Treatment Of Hemorrhoids Sales Forecast by Region (2024-2029) & (K Units)
- Table 69. Global Diagnosis and Treatment Of Hemorrhoids Revenue Forecast by Region (2024-2029) & (\$ millions)
- Table 70. Americas Diagnosis and Treatment Of Hemorrhoids Sales Forecast by Country (2024-2029) & (K Units)
- Table 71. Americas Diagnosis and Treatment Of Hemorrhoids Revenue Forecast by Country (2024-2029) & (\$ millions)
- Table 72. APAC Diagnosis and Treatment Of Hemorrhoids Sales Forecast by Region (2024-2029) & (K Units)
- Table 73. APAC Diagnosis and Treatment Of Hemorrhoids Revenue Forecast by Region (2024-2029) & (\$ millions)
- Table 74. Europe Diagnosis and Treatment Of Hemorrhoids Sales Forecast by Country (2024-2029) & (K Units)
- Table 75. Europe Diagnosis and Treatment Of Hemorrhoids Revenue Forecast by Country (2024-2029) & (\$ millions)
- Table 76. Middle East & Africa Diagnosis and Treatment Of Hemorrhoids Sales Forecast by Country (2024-2029) & (K Units)
- Table 77. Middle East & Africa Diagnosis and Treatment Of Hemorrhoids Revenue Forecast by Country (2024-2029) & (\$ millions)
- Table 78. Global Diagnosis and Treatment Of Hemorrhoids Sales Forecast by Type (2024-2029) & (K Units)
- Table 79. Global Diagnosis and Treatment Of Hemorrhoids Revenue Forecast by Type (2024-2029) & (\$ Millions)
- Table 80. Global Diagnosis and Treatment Of Hemorrhoids Sales Forecast by Application (2024-2029) & (K Units)
- Table 81. Global Diagnosis and Treatment Of Hemorrhoids Revenue Forecast by Application (2024-2029) & (\$ Millions)
- Table 82. Abbott Laboratories Basic Information, Diagnosis and Treatment Of Hemorrhoids Manufacturing Base, Sales Area and Its Competitors
- Table 83. Abbott Laboratories Diagnosis and Treatment Of Hemorrhoids Product Portfolios and Specifications
- Table 84. Abbott Laboratories Diagnosis and Treatment Of Hemorrhoids Sales (K



Units), Revenue (\$ Million), Price (US\$/Unit) and Gross Margin (2018-2023)

Table 85. Abbott Laboratories Main Business

Table 86. Abbott Laboratories Latest Developments

Table 87. AstraZeneca Basic Information, Diagnosis and Treatment Of Hemorrhoids Manufacturing Base, Sales Area and Its Competitors

Table 88. AstraZeneca Diagnosis and Treatment Of Hemorrhoids Product Portfolios and Specifications

Table 89. AstraZeneca Diagnosis and Treatment Of Hemorrhoids Sales (K Units),

Revenue (\$ Million), Price (US\$/Unit) and Gross Margin (2018-2023)

Table 90. AstraZeneca Main Business

Table 91. AstraZeneca Latest Developments

Table 92. Bayer AG Basic Information, Diagnosis and Treatment Of Hemorrhoids Manufacturing Base, Sales Area and Its Competitors

Table 93. Bayer AG Diagnosis and Treatment Of Hemorrhoids Product Portfolios and Specifications

Table 94. Bayer AG Diagnosis and Treatment Of Hemorrhoids Sales (K Units),

Revenue (\$ Million), Price (US\$/Unit) and Gross Margin (2018-2023)

Table 95. Bayer AG Main Business

Table 96. Bayer AG Latest Developments

Table 97. Boehringer Ingelheim GmbH Basic Information, Diagnosis and Treatment Of Hemorrhoids Manufacturing Base, Sales Area and Its Competitors

Table 98. Boehringer Ingelheim GmbH Diagnosis and Treatment Of Hemorrhoids Product Portfolios and Specifications

Table 99. Boehringer Ingelheim GmbH Diagnosis and Treatment Of Hemorrhoids Sales (K Units), Revenue (\$ Million), Price (US\$/Unit) and Gross Margin (2018-2023)

Table 100. Boehringer Ingelheim GmbH Main Business

Table 101. Boehringer Ingelheim GmbH Latest Developments

Table 102. Boston Scientific Corporation Basic Information, Diagnosis and Treatment Of Hemorrhoids Manufacturing Base, Sales Area and Its Competitors

Table 103. Boston Scientific Corporation Diagnosis and Treatment Of Hemorrhoids Product Portfolios and Specifications

Table 104. Boston Scientific Corporation Diagnosis and Treatment Of Hemorrhoids

Sales (K Units), Revenue (\$ Million), Price (US\$/Unit) and Gross Margin (2018-2023)

Table 105. Boston Scientific Corporation Main Business

Table 106. Boston Scientific Corporation Latest Developments

Table 107. CONMED Corporation Basic Information, Diagnosis and Treatment Of

Hemorrhoids Manufacturing Base, Sales Area and Its Competitors

Table 108. CONMED Corporation Diagnosis and Treatment Of Hemorrhoids Product Portfolios and Specifications



Table 109. CONMED Corporation Diagnosis and Treatment Of Hemorrhoids Sales (K

Units), Revenue (\$ Million), Price (US\$/Unit) and Gross Margin (2018-2023)

Table 110. CONMED Corporation Main Business

Table 111. CONMED Corporation Latest Developments

Table 112. Cook Medical Basic Information, Diagnosis and Treatment Of Hemorrhoids

Manufacturing Base, Sales Area and Its Competitors

Table 113. Cook Medical Diagnosis and Treatment Of Hemorrhoids Product Portfolios and Specifications

Table 114. Cook Medical Diagnosis and Treatment Of Hemorrhoids Sales (K Units),

Revenue (\$ Million), Price (US\$/Unit) and Gross Margin (2018-2023)

Table 115. Cook Medical Main Business

Table 116. Cook Medical Latest Developments

Table 117. GlaxoSmithKline Basic Information, Diagnosis and Treatment Of

Hemorrhoids Manufacturing Base, Sales Area and Its Competitors

Table 118. GlaxoSmithKline Diagnosis and Treatment Of Hemorrhoids Product

Portfolios and Specifications

Table 119. GlaxoSmithKline Diagnosis and Treatment Of Hemorrhoids Sales (K Units),

Revenue (\$ Million), Price (US\$/Unit) and Gross Margin (2018-2023)

Table 120. GlaxoSmithKline Main Business

Table 121. GlaxoSmithKline Latest Developments

Table 122. Olympus Corporation Basic Information, Diagnosis and Treatment Of

Hemorrhoids Manufacturing Base, Sales Area and Its Competitors

Table 123. Olympus Corporation Diagnosis and Treatment Of Hemorrhoids Product

Portfolios and Specifications

Table 124. Olympus Corporation Diagnosis and Treatment Of Hemorrhoids Sales (K

Units), Revenue (\$ Million), Price (US\$/Unit) and Gross Margin (2018-2023)

Table 125. Olympus Corporation Main Business

Table 126. Olympus Corporation Latest Developments

Table 127. Pfizer Inc. Basic Information, Diagnosis and Treatment Of Hemorrhoids

Manufacturing Base, Sales Area and Its Competitors

Table 128. Pfizer Inc. Diagnosis and Treatment Of Hemorrhoids Product Portfolios and

Specifications

Table 129. Pfizer Inc. Diagnosis and Treatment Of Hemorrhoids Sales (K Units),

Revenue (\$ Million), Price (US\$/Unit) and Gross Margin (2018-2023)

Table 130. Pfizer Inc. Main Business

Table 131. Pfizer Inc. Latest Developments

Table 132. Johnson & Johnson Services, Inc Basic Information, Diagnosis and

Treatment Of Hemorrhoids Manufacturing Base, Sales Area and Its Competitors

Table 133. Johnson & Johnson Services, Inc Diagnosis and Treatment Of Hemorrhoids



**Product Portfolios and Specifications** 

Table 134. Johnson & Johnson Services, Inc Diagnosis and Treatment Of Hemorrhoids

Sales (K Units), Revenue (\$ Million), Price (US\$/Unit) and Gross Margin (2018-2023)

Table 135. Johnson & Johnson Services, Inc Main Business

Table 136. Johnson & Johnson Services, Inc Latest Developments

Table 137. F. Hoffmann-La Roche Ltd Basic Information, Diagnosis and Treatment Of

Hemorrhoids Manufacturing Base, Sales Area and Its Competitors

Table 138. F. Hoffmann-La Roche Ltd Diagnosis and Treatment Of Hemorrhoids

Product Portfolios and Specifications

Table 139. F. Hoffmann-La Roche Ltd Diagnosis and Treatment Of Hemorrhoids Sales

(K Units), Revenue (\$ Million), Price (US\$/Unit) and Gross Margin (2018-2023)

Table 140. F. Hoffmann-La Roche Ltd Main Business

Table 141. F. Hoffmann-La Roche Ltd Latest Developments

Table 142. Novartis AG Basic Information, Diagnosis and Treatment Of Hemorrhoids

Manufacturing Base, Sales Area and Its Competitors

Table 143. Novartis AG Diagnosis and Treatment Of Hemorrhoids Product Portfolios

and Specifications

Table 144. Novartis AG Diagnosis and Treatment Of Hemorrhoids Sales (K Units),

Revenue (\$ Million), Price (US\$/Unit) and Gross Margin (2018-2023)

Table 145. Novartis AG Main Business

Table 146. Novartis AG Latest Developments

Table 147. Teva Pharmaceutical Industries Ltd. Basic Information, Diagnosis and

Treatment Of Hemorrhoids Manufacturing Base, Sales Area and Its Competitors

Table 148. Teva Pharmaceutical Industries Ltd. Diagnosis and Treatment Of

Hemorrhoids Product Portfolios and Specifications

Table 149. Teva Pharmaceutical Industries Ltd. Diagnosis and Treatment Of

Hemorrhoids Sales (K Units), Revenue (\$ Million), Price (US\$/Unit) and Gross Margin (2018-2023)

Table 150. Teva Pharmaceutical Industries Ltd. Main Business

Table 151. Teva Pharmaceutical Industries Ltd. Latest Developments



# **List Of Figures**

#### LIST OF FIGURES

- Figure 1. Picture of Diagnosis and Treatment Of Hemorrhoids
- Figure 2. Diagnosis and Treatment Of Hemorrhoids Report Years Considered
- Figure 3. Research Objectives
- Figure 4. Research Methodology
- Figure 5. Research Process and Data Source
- Figure 6. Global Diagnosis and Treatment Of Hemorrhoids Sales Growth Rate 2018-2029 (K Units)
- Figure 7. Global Diagnosis and Treatment Of Hemorrhoids Revenue Growth Rate 2018-2029 (\$ Millions)
- Figure 8. Diagnosis and Treatment Of Hemorrhoids Sales by Region (2018, 2022 & 2029) & (\$ Millions)
- Figure 9. Product Picture of Sclerotherapy Injector
- Figure 10. Product Picture of Infrared Coagulator
- Figure 11. Product Picture of Bipolar Probe
- Figure 12. Product Picture of Cryotherapy Device
- Figure 13. Product Picture of Hemorrhoid Laser Probes
- Figure 14. Product Picture of Others
- Figure 15. Global Diagnosis and Treatment Of Hemorrhoids Sales Market Share by Type in 2022
- Figure 16. Global Diagnosis and Treatment Of Hemorrhoids Revenue Market Share by Type (2018-2023)
- Figure 17. Diagnosis and Treatment Of Hemorrhoids Consumed in Hospital and Clinics
- Figure 18. Global Diagnosis and Treatment Of Hemorrhoids Market: Hospital and Clinics (2018-2023) & (K Units)
- Figure 19. Diagnosis and Treatment Of Hemorrhoids Consumed in Homecare
- Figure 20. Global Diagnosis and Treatment Of Hemorrhoids Market: Homecare (2018-2023) & (K Units)
- Figure 21. Diagnosis and Treatment Of Hemorrhoids Consumed in Others
- Figure 22. Global Diagnosis and Treatment Of Hemorrhoids Market: Others (2018-2023) & (K Units)
- Figure 23. Global Diagnosis and Treatment Of Hemorrhoids Sales Market Share by Application (2022)
- Figure 24. Global Diagnosis and Treatment Of Hemorrhoids Revenue Market Share by Application in 2022
- Figure 25. Diagnosis and Treatment Of Hemorrhoids Sales Market by Company in 2022



(K Units)

Figure 26. Global Diagnosis and Treatment Of Hemorrhoids Sales Market Share by Company in 2022

Figure 27. Diagnosis and Treatment Of Hemorrhoids Revenue Market by Company in 2022 (\$ Million)

Figure 28. Global Diagnosis and Treatment Of Hemorrhoids Revenue Market Share by Company in 2022

Figure 29. Global Diagnosis and Treatment Of Hemorrhoids Sales Market Share by Geographic Region (2018-2023)

Figure 30. Global Diagnosis and Treatment Of Hemorrhoids Revenue Market Share by Geographic Region in 2022

Figure 31. Americas Diagnosis and Treatment Of Hemorrhoids Sales 2018-2023 (K Units)

Figure 32. Americas Diagnosis and Treatment Of Hemorrhoids Revenue 2018-2023 (\$ Millions)

Figure 33. APAC Diagnosis and Treatment Of Hemorrhoids Sales 2018-2023 (K Units)

Figure 34. APAC Diagnosis and Treatment Of Hemorrhoids Revenue 2018-2023 (\$ Millions)

Figure 35. Europe Diagnosis and Treatment Of Hemorrhoids Sales 2018-2023 (K Units)

Figure 36. Europe Diagnosis and Treatment Of Hemorrhoids Revenue 2018-2023 (\$ Millions)

Figure 37. Middle East & Africa Diagnosis and Treatment Of Hemorrhoids Sales 2018-2023 (K Units)

Figure 38. Middle East & Africa Diagnosis and Treatment Of Hemorrhoids Revenue 2018-2023 (\$ Millions)

Figure 39. Americas Diagnosis and Treatment Of Hemorrhoids Sales Market Share by Country in 2022

Figure 40. Americas Diagnosis and Treatment Of Hemorrhoids Revenue Market Share by Country in 2022

Figure 41. Americas Diagnosis and Treatment Of Hemorrhoids Sales Market Share by Type (2018-2023)

Figure 42. Americas Diagnosis and Treatment Of Hemorrhoids Sales Market Share by Application (2018-2023)

Figure 43. United States Diagnosis and Treatment Of Hemorrhoids Revenue Growth 2018-2023 (\$ Millions)

Figure 44. Canada Diagnosis and Treatment Of Hemorrhoids Revenue Growth 2018-2023 (\$ Millions)

Figure 45. Mexico Diagnosis and Treatment Of Hemorrhoids Revenue Growth 2018-2023 (\$ Millions)



Figure 46. Brazil Diagnosis and Treatment Of Hemorrhoids Revenue Growth 2018-2023 (\$ Millions)

Figure 47. APAC Diagnosis and Treatment Of Hemorrhoids Sales Market Share by Region in 2022

Figure 48. APAC Diagnosis and Treatment Of Hemorrhoids Revenue Market Share by Regions in 2022

Figure 49. APAC Diagnosis and Treatment Of Hemorrhoids Sales Market Share by Type (2018-2023)

Figure 50. APAC Diagnosis and Treatment Of Hemorrhoids Sales Market Share by Application (2018-2023)

Figure 51. China Diagnosis and Treatment Of Hemorrhoids Revenue Growth 2018-2023 (\$ Millions)

Figure 52. Japan Diagnosis and Treatment Of Hemorrhoids Revenue Growth 2018-2023 (\$ Millions)

Figure 53. South Korea Diagnosis and Treatment Of Hemorrhoids Revenue Growth 2018-2023 (\$ Millions)

Figure 54. Southeast Asia Diagnosis and Treatment Of Hemorrhoids Revenue Growth 2018-2023 (\$ Millions)

Figure 55. India Diagnosis and Treatment Of Hemorrhoids Revenue Growth 2018-2023 (\$ Millions)

Figure 56. Australia Diagnosis and Treatment Of Hemorrhoids Revenue Growth 2018-2023 (\$ Millions)

Figure 57. China Taiwan Diagnosis and Treatment Of Hemorrhoids Revenue Growth 2018-2023 (\$ Millions)

Figure 58. Europe Diagnosis and Treatment Of Hemorrhoids Sales Market Share by Country in 2022

Figure 59. Europe Diagnosis and Treatment Of Hemorrhoids Revenue Market Share by Country in 2022

Figure 60. Europe Diagnosis and Treatment Of Hemorrhoids Sales Market Share by Type (2018-2023)

Figure 61. Europe Diagnosis and Treatment Of Hemorrhoids Sales Market Share by Application (2018-2023)

Figure 62. Germany Diagnosis and Treatment Of Hemorrhoids Revenue Growth 2018-2023 (\$ Millions)

Figure 63. France Diagnosis and Treatment Of Hemorrhoids Revenue Growth 2018-2023 (\$ Millions)

Figure 64. UK Diagnosis and Treatment Of Hemorrhoids Revenue Growth 2018-2023 (\$ Millions)

Figure 65. Italy Diagnosis and Treatment Of Hemorrhoids Revenue Growth 2018-2023



(\$ Millions)

Figure 66. Russia Diagnosis and Treatment Of Hemorrhoids Revenue Growth 2018-2023 (\$ Millions)

Figure 67. Middle East & Africa Diagnosis and Treatment Of Hemorrhoids Sales Market Share by Country in 2022

Figure 68. Middle East & Africa Diagnosis and Treatment Of Hemorrhoids Revenue Market Share by Country in 2022

Figure 69. Middle East & Africa Diagnosis and Treatment Of Hemorrhoids Sales Market Share by Type (2018-2023)

Figure 70. Middle East & Africa Diagnosis and Treatment Of Hemorrhoids Sales Market Share by Application (2018-2023)

Figure 71. Egypt Diagnosis and Treatment Of Hemorrhoids Revenue Growth 2018-2023 (\$ Millions)

Figure 72. South Africa Diagnosis and Treatment Of Hemorrhoids Revenue Growth 2018-2023 (\$ Millions)

Figure 73. Israel Diagnosis and Treatment Of Hemorrhoids Revenue Growth 2018-2023 (\$ Millions)

Figure 74. Turkey Diagnosis and Treatment Of Hemorrhoids Revenue Growth 2018-2023 (\$ Millions)

Figure 75. GCC Country Diagnosis and Treatment Of Hemorrhoids Revenue Growth 2018-2023 (\$ Millions)

Figure 76. Manufacturing Cost Structure Analysis of Diagnosis and Treatment Of Hemorrhoids in 2022

Figure 77. Manufacturing Process Analysis of Diagnosis and Treatment Of Hemorrhoids

Figure 78. Industry Chain Structure of Diagnosis and Treatment Of Hemorrhoids

Figure 79. Channels of Distribution

Figure 80. Global Diagnosis and Treatment Of Hemorrhoids Sales Market Forecast by Region (2024-2029)

Figure 81. Global Diagnosis and Treatment Of Hemorrhoids Revenue Market Share Forecast by Region (2024-2029)

Figure 82. Global Diagnosis and Treatment Of Hemorrhoids Sales Market Share Forecast by Type (2024-2029)

Figure 83. Global Diagnosis and Treatment Of Hemorrhoids Revenue Market Share Forecast by Type (2024-2029)

Figure 84. Global Diagnosis and Treatment Of Hemorrhoids Sales Market Share Forecast by Application (2024-2029)

Figure 85. Global Diagnosis and Treatment Of Hemorrhoids Revenue Market Share Forecast by Application (2024-2029)



#### I would like to order

Product name: Global Diagnosis and Treatment Of Hemorrhoids Market Growth 2023-2029

Product link: <a href="https://marketpublishers.com/r/G748E9D64AE1EN.html">https://marketpublishers.com/r/G748E9D64AE1EN.html</a>

Price: US\$ 3,660.00 (Single User License / Electronic Delivery)

If you want to order Corporate License or Hard Copy, please, contact our Customer

Service:

info@marketpublishers.com

## **Payment**

To pay by Credit Card (Visa, MasterCard, American Express, PayPal), please, click button on product page <a href="https://marketpublishers.com/r/G748E9D64AE1EN.html">https://marketpublishers.com/r/G748E9D64AE1EN.html</a>