

# Global Destination Floor Elevator System Market Growth 2024-2030

https://marketpublishers.com/r/G9C133FBCC3FEN.html

Date: July 2024

Pages: 140

Price: US\$ 3,660.00 (Single User License)

ID: G9C133FBCC3FEN

#### **Abstracts**

The report requires updating with new data and is sent in 48 hours after order is placed.

A Destination Floor Elevator System is a type of elevator control system designed to efficiently manage the movement of elevators within a building. Unlike traditional elevator systems where passengers select their desired floor inside the elevator cabin, in a Destination Floor system, passengers input their desired floor on a centralized control panel before boarding the elevator. The system then assigns each passenger to an elevator car based on their destination floor and optimizes the elevator routes to minimize travel time and energy consumption. This approach can reduce wait times, increase elevator capacity, and improve overall efficiency in buildings with high traffic volume. Destination Floor systems often incorporate advanced algorithms and technologies to dynamically adjust to changing traffic patterns and optimize performance in real-time.

The global Destination Floor Elevator System market size is projected to grow from US\$ million in 2024 to US\$ million in 2030; it is expected to grow at a CAGR of %from 2024 to 2030.

LP Information, Inc. (LPI) 'newest research report, the "Destination Floor Elevator System Industry Forecast" looks at past sales and reviews total world Destination Floor Elevator System sales in 2023, providing a comprehensive analysis by region and market sector of projected Destination Floor Elevator System sales for 2024 through 2030. With Destination Floor Elevator System sales broken down by region, market sector and sub-sector, this report provides a detailed analysis in US\$ millions of the world Destination Floor Elevator System industry.



This Insight Report provides a comprehensive analysis of the global Destination Floor Elevator System landscape and highlights key trends related to product segmentation, company formation, revenue, and market share, latest development, and M&A activity. This report also analyzes the strategies of leading global companies with a focus on Destination Floor Elevator System portfolios and capabilities, market entry strategies, market positions, and geographic footprints, to better understand these firms' unique position in an accelerating global Destination Floor Elevator System market.

This Insight Report evaluates the key market trends, drivers, and affecting factors shaping the global outlook for Destination Floor Elevator System and breaks down the forecast by Type, by Application, geography, and market size to highlight emerging pockets of opportunity. With a transparent methodology based on hundreds of bottom-up qualitative and quantitative market inputs, this study forecast offers a highly nuanced view of the current state and future trajectory in the global Destination Floor Elevator System.

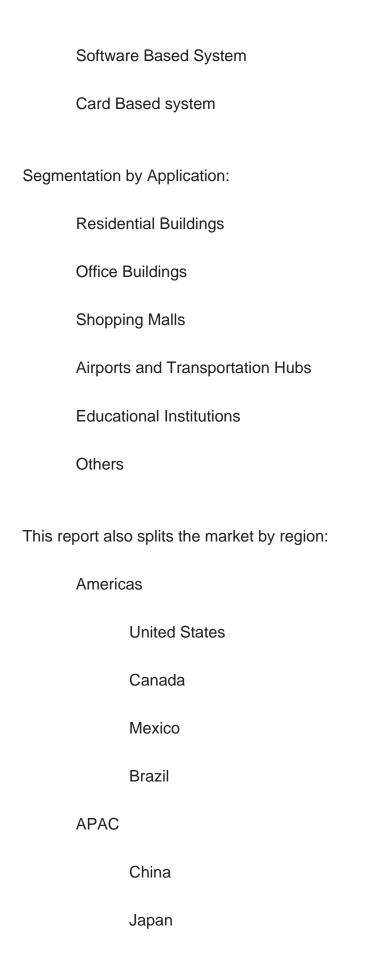
The Destination Floor Elevator System market is witnessing significant trends across various regions globally. Major sales regions include North America, Europe, Asia Pacific, and the Middle East. Among these, Asia Pacific stands out as a dominant market due to rapid urbanization, infrastructure development, and increasing demand for high-rise buildings in countries like China and India. Market concentration is primarily driven by key players such as Otis Elevator Company, KONE Corporation, Schindler Group, and Thyssenkrupp AG, who are focusing on technological advancements and innovative solutions. The market presents promising opportunities owing to the growing need for energy-efficient and smart elevator systems, especially in commercial and residential sectors. However, challenges persist in terms of high initial investments, stringent regulatory standards, and fluctuating raw material costs, which might hinder market growth in certain regions. Overall, the Destination Floor Elevator System market is poised for steady expansion driven by urbanization trends and advancements in building infrastructure.

This report presents a comprehensive overview, market shares, and growth opportunities of Destination Floor Elevator System market by product type, application, key manufacturers and key regions and countries.

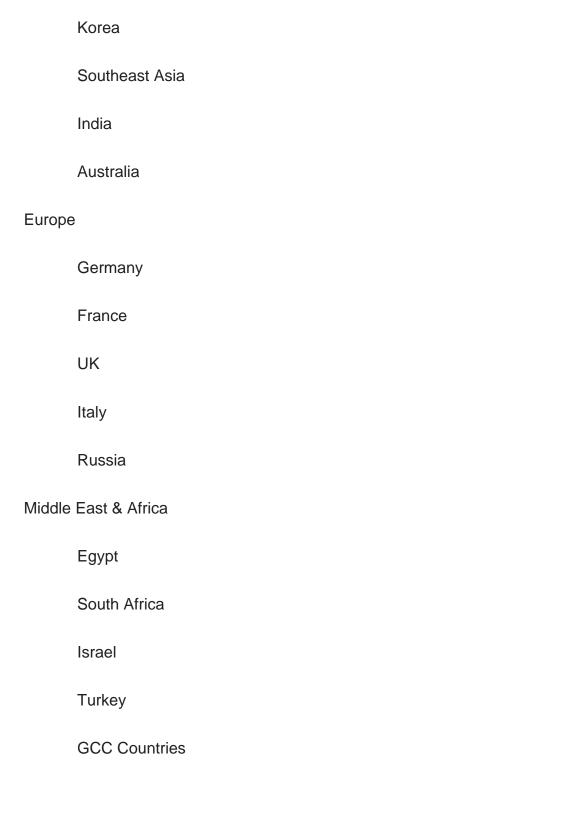
Segmentation by Type:

**Button Based System** 





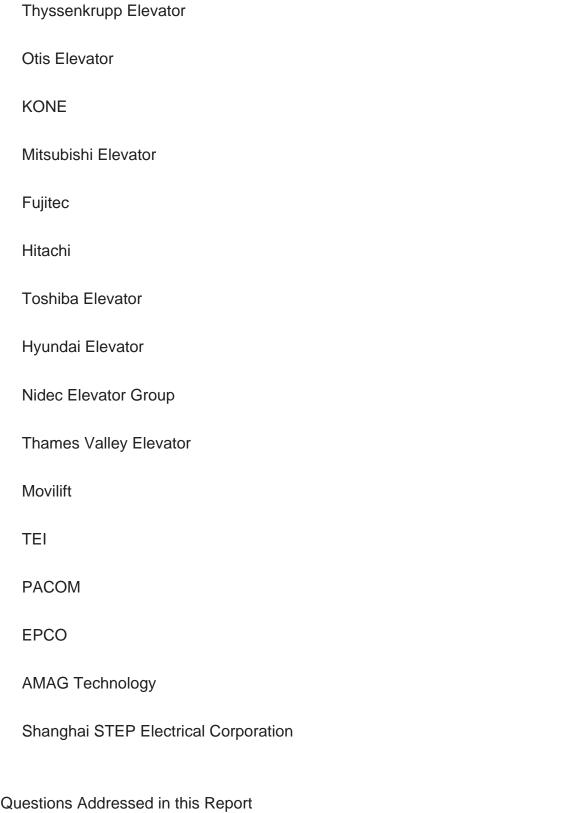




The below companies that are profiled have been selected based on inputs gathered from primary experts and analysing the company's coverage, product portfolio, its market penetration.

Schindler Group





Key Questions Addressed in this Report

What is the 10-year outlook for the global Destination Floor Elevator System market?

What factors are driving Destination Floor Elevator System market growth, globally and by region?



Which technologies are poised for the fastest growth by market and region?

How do Destination Floor Elevator System market opportunities vary by end market size?

How does Destination Floor Elevator System break out by Type, by Application?



#### **Contents**

#### 1 SCOPE OF THE REPORT

- 1.1 Market Introduction
- 1.2 Years Considered
- 1.3 Research Objectives
- 1.4 Market Research Methodology
- 1.5 Research Process and Data Source
- 1.6 Economic Indicators
- 1.7 Currency Considered
- 1.8 Market Estimation Caveats

#### **2 EXECUTIVE SUMMARY**

- 2.1 World Market Overview
- 2.1.1 Global Destination Floor Elevator System Annual Sales 2019-2030
- 2.1.2 World Current & Future Analysis for Destination Floor Elevator System by Geographic Region, 2019, 2023 & 2030
- 2.1.3 World Current & Future Analysis for Destination Floor Elevator System by Country/Region, 2019, 2023 & 2030
- 2.2 Destination Floor Elevator System Segment by Type
  - 2.2.1 Button Based System
  - 2.2.2 Software Based System
  - 2.2.3 Card Based system
- 2.3 Destination Floor Elevator System Sales by Type
- 2.3.1 Global Destination Floor Elevator System Sales Market Share by Type (2019-2024)
- 2.3.2 Global Destination Floor Elevator System Revenue and Market Share by Type (2019-2024)
- 2.3.3 Global Destination Floor Elevator System Sale Price by Type (2019-2024)
- 2.4 Destination Floor Elevator System Segment by Application
  - 2.4.1 Residential Buildings
  - 2.4.2 Office Buildings
  - 2.4.3 Shopping Malls
  - 2.4.4 Airports and Transportation Hubs
  - 2.4.5 Educational Institutions
  - 2.4.6 Others
- 2.5 Destination Floor Elevator System Sales by Application



- 2.5.1 Global Destination Floor Elevator System Sale Market Share by Application (2019-2024)
- 2.5.2 Global Destination Floor Elevator System Revenue and Market Share by Application (2019-2024)
- 2.5.3 Global Destination Floor Elevator System Sale Price by Application (2019-2024)

#### **3 GLOBAL BY COMPANY**

- 3.1 Global Destination Floor Elevator System Breakdown Data by Company
- 3.1.1 Global Destination Floor Elevator System Annual Sales by Company (2019-2024)
- 3.1.2 Global Destination Floor Elevator System Sales Market Share by Company (2019-2024)
- 3.2 Global Destination Floor Elevator System Annual Revenue by Company (2019-2024)
  - 3.2.1 Global Destination Floor Elevator System Revenue by Company (2019-2024)
- 3.2.2 Global Destination Floor Elevator System Revenue Market Share by Company (2019-2024)
- 3.3 Global Destination Floor Elevator System Sale Price by Company
- 3.4 Key Manufacturers Destination Floor Elevator System Producing Area Distribution, Sales Area, Product Type
- 3.4.1 Key Manufacturers Destination Floor Elevator System Product Location Distribution
- 3.4.2 Players Destination Floor Elevator System Products Offered
- 3.5 Market Concentration Rate Analysis
  - 3.5.1 Competition Landscape Analysis
  - 3.5.2 Concentration Ratio (CR3, CR5 and CR10) & (2019-2024)
- 3.6 New Products and Potential Entrants
- 3.7 Market M&A Activity & Strategy

# 4 WORLD HISTORIC REVIEW FOR DESTINATION FLOOR ELEVATOR SYSTEM BY GEOGRAPHIC REGION

- 4.1 World Historic Destination Floor Elevator System Market Size by Geographic Region (2019-2024)
- 4.1.1 Global Destination Floor Elevator System Annual Sales by Geographic Region (2019-2024)
- 4.1.2 Global Destination Floor Elevator System Annual Revenue by Geographic Region (2019-2024)



- 4.2 World Historic Destination Floor Elevator System Market Size by Country/Region (2019-2024)
- 4.2.1 Global Destination Floor Elevator System Annual Sales by Country/Region (2019-2024)
- 4.2.2 Global Destination Floor Elevator System Annual Revenue by Country/Region (2019-2024)
- 4.3 Americas Destination Floor Elevator System Sales Growth
- 4.4 APAC Destination Floor Elevator System Sales Growth
- 4.5 Europe Destination Floor Elevator System Sales Growth
- 4.6 Middle East & Africa Destination Floor Elevator System Sales Growth

#### **5 AMERICAS**

- 5.1 Americas Destination Floor Elevator System Sales by Country
  - 5.1.1 Americas Destination Floor Elevator System Sales by Country (2019-2024)
- 5.1.2 Americas Destination Floor Elevator System Revenue by Country (2019-2024)
- 5.2 Americas Destination Floor Elevator System Sales by Type (2019-2024)
- 5.3 Americas Destination Floor Elevator System Sales by Application (2019-2024)
- 5.4 United States
- 5.5 Canada
- 5.6 Mexico
- 5.7 Brazil

#### 6 APAC

- 6.1 APAC Destination Floor Elevator System Sales by Region
  - 6.1.1 APAC Destination Floor Elevator System Sales by Region (2019-2024)
  - 6.1.2 APAC Destination Floor Elevator System Revenue by Region (2019-2024)
- 6.2 APAC Destination Floor Elevator System Sales by Type (2019-2024)
- 6.3 APAC Destination Floor Elevator System Sales by Application (2019-2024)
- 6.4 China
- 6.5 Japan
- 6.6 South Korea
- 6.7 Southeast Asia
- 6.8 India
- 6.9 Australia
- 6.10 China Taiwan

#### **7 EUROPE**



- 7.1 Europe Destination Floor Elevator System by Country
  - 7.1.1 Europe Destination Floor Elevator System Sales by Country (2019-2024)
  - 7.1.2 Europe Destination Floor Elevator System Revenue by Country (2019-2024)
- 7.2 Europe Destination Floor Elevator System Sales by Type (2019-2024)
- 7.3 Europe Destination Floor Elevator System Sales by Application (2019-2024)
- 7.4 Germany
- 7.5 France
- 7.6 UK
- 7.7 Italy
- 7.8 Russia

#### **8 MIDDLE EAST & AFRICA**

- 8.1 Middle East & Africa Destination Floor Elevator System by Country
- 8.1.1 Middle East & Africa Destination Floor Elevator System Sales by Country (2019-2024)
- 8.1.2 Middle East & Africa Destination Floor Elevator System Revenue by Country (2019-2024)
- 8.2 Middle East & Africa Destination Floor Elevator System Sales by Type (2019-2024)
- 8.3 Middle East & Africa Destination Floor Elevator System Sales by Application (2019-2024)
- 8.4 Egypt
- 8.5 South Africa
- 8.6 Israel
- 8.7 Turkey
- 8.8 GCC Countries

#### 9 MARKET DRIVERS, CHALLENGES AND TRENDS

- 9.1 Market Drivers & Growth Opportunities
- 9.2 Market Challenges & Risks
- 9.3 Industry Trends

#### 10 MANUFACTURING COST STRUCTURE ANALYSIS

- 10.1 Raw Material and Suppliers
- 10.2 Manufacturing Cost Structure Analysis of Destination Floor Elevator System
- 10.3 Manufacturing Process Analysis of Destination Floor Elevator System



#### 10.4 Industry Chain Structure of Destination Floor Elevator System

#### 11 MARKETING, DISTRIBUTORS AND CUSTOMER

- 11.1 Sales Channel
  - 11.1.1 Direct Channels
  - 11.1.2 Indirect Channels
- 11.2 Destination Floor Elevator System Distributors
- 11.3 Destination Floor Elevator System Customer

# 12 WORLD FORECAST REVIEW FOR DESTINATION FLOOR ELEVATOR SYSTEM BY GEOGRAPHIC REGION

- 12.1 Global Destination Floor Elevator System Market Size Forecast by Region
- 12.1.1 Global Destination Floor Elevator System Forecast by Region (2025-2030)
- 12.1.2 Global Destination Floor Elevator System Annual Revenue Forecast by Region (2025-2030)
- 12.2 Americas Forecast by Country (2025-2030)
- 12.3 APAC Forecast by Region (2025-2030)
- 12.4 Europe Forecast by Country (2025-2030)
- 12.5 Middle East & Africa Forecast by Country (2025-2030)
- 12.6 Global Destination Floor Elevator System Forecast by Type (2025-2030)
- 12.7 Global Destination Floor Elevator System Forecast by Application (2025-2030)

#### 13 KEY PLAYERS ANALYSIS

- 13.1 Schindler Group
  - 13.1.1 Schindler Group Company Information
- 13.1.2 Schindler Group Destination Floor Elevator System Product Portfolios and Specifications
- 13.1.3 Schindler Group Destination Floor Elevator System Sales, Revenue, Price and Gross Margin (2019-2024)
  - 13.1.4 Schindler Group Main Business Overview
  - 13.1.5 Schindler Group Latest Developments
- 13.2 Thyssenkrupp Elevator
  - 13.2.1 Thyssenkrupp Elevator Company Information
- 13.2.2 Thyssenkrupp Elevator Destination Floor Elevator System Product Portfolios and Specifications
  - 13.2.3 Thyssenkrupp Elevator Destination Floor Elevator System Sales, Revenue,



- Price and Gross Margin (2019-2024)
  - 13.2.4 Thyssenkrupp Elevator Main Business Overview
  - 13.2.5 Thyssenkrupp Elevator Latest Developments
- 13.3 Otis Elevator
  - 13.3.1 Otis Elevator Company Information
- 13.3.2 Otis Elevator Destination Floor Elevator System Product Portfolios and Specifications
- 13.3.3 Otis Elevator Destination Floor Elevator System Sales, Revenue, Price and Gross Margin (2019-2024)
  - 13.3.4 Otis Elevator Main Business Overview
  - 13.3.5 Otis Elevator Latest Developments
- **13.4 KONE** 
  - 13.4.1 KONE Company Information
  - 13.4.2 KONE Destination Floor Elevator System Product Portfolios and Specifications
- 13.4.3 KONE Destination Floor Elevator System Sales, Revenue, Price and Gross Margin (2019-2024)
  - 13.4.4 KONE Main Business Overview
  - 13.4.5 KONE Latest Developments
- 13.5 Mitsubishi Elevator
  - 13.5.1 Mitsubishi Elevator Company Information
- 13.5.2 Mitsubishi Elevator Destination Floor Elevator System Product Portfolios and Specifications
- 13.5.3 Mitsubishi Elevator Destination Floor Elevator System Sales, Revenue, Price and Gross Margin (2019-2024)
  - 13.5.4 Mitsubishi Elevator Main Business Overview
  - 13.5.5 Mitsubishi Elevator Latest Developments
- 13.6 Fujitec
  - 13.6.1 Fujitec Company Information
  - 13.6.2 Fujitec Destination Floor Elevator System Product Portfolios and Specifications
- 13.6.3 Fujitec Destination Floor Elevator System Sales, Revenue, Price and Gross Margin (2019-2024)
  - 13.6.4 Fujitec Main Business Overview
  - 13.6.5 Fujitec Latest Developments
- 13.7 Hitachi
  - 13.7.1 Hitachi Company Information
  - 13.7.2 Hitachi Destination Floor Elevator System Product Portfolios and Specifications
- 13.7.3 Hitachi Destination Floor Elevator System Sales, Revenue, Price and Gross Margin (2019-2024)
- 13.7.4 Hitachi Main Business Overview



- 13.7.5 Hitachi Latest Developments
- 13.8 Toshiba Elevator
- 13.8.1 Toshiba Elevator Company Information
- 13.8.2 Toshiba Elevator Destination Floor Elevator System Product Portfolios and Specifications
- 13.8.3 Toshiba Elevator Destination Floor Elevator System Sales, Revenue, Price and Gross Margin (2019-2024)
  - 13.8.4 Toshiba Elevator Main Business Overview
  - 13.8.5 Toshiba Elevator Latest Developments
- 13.9 Hyundai Elevator
  - 13.9.1 Hyundai Elevator Company Information
- 13.9.2 Hyundai Elevator Destination Floor Elevator System Product Portfolios and Specifications
- 13.9.3 Hyundai Elevator Destination Floor Elevator System Sales, Revenue, Price and Gross Margin (2019-2024)
  - 13.9.4 Hyundai Elevator Main Business Overview
  - 13.9.5 Hyundai Elevator Latest Developments
- 13.10 Nidec Elevator Group
  - 13.10.1 Nidec Elevator Group Company Information
- 13.10.2 Nidec Elevator Group Destination Floor Elevator System Product Portfolios and Specifications
- 13.10.3 Nidec Elevator Group Destination Floor Elevator System Sales, Revenue, Price and Gross Margin (2019-2024)
  - 13.10.4 Nidec Elevator Group Main Business Overview
  - 13.10.5 Nidec Elevator Group Latest Developments
- 13.11 Thames Valley Elevator
  - 13.11.1 Thames Valley Elevator Company Information
- 13.11.2 Thames Valley Elevator Destination Floor Elevator System Product Portfolios and Specifications
- 13.11.3 Thames Valley Elevator Destination Floor Elevator System Sales, Revenue, Price and Gross Margin (2019-2024)
  - 13.11.4 Thames Valley Elevator Main Business Overview
  - 13.11.5 Thames Valley Elevator Latest Developments
- 13.12 Movilift
  - 13.12.1 Movilift Company Information
- 13.12.2 Movilift Destination Floor Elevator System Product Portfolios and Specifications
- 13.12.3 Movilift Destination Floor Elevator System Sales, Revenue, Price and Gross Margin (2019-2024)



- 13.12.4 Movilift Main Business Overview
- 13.12.5 Movilift Latest Developments
- 13.13 TEI
  - 13.13.1 TEI Company Information
  - 13.13.2 TEI Destination Floor Elevator System Product Portfolios and Specifications
- 13.13.3 TEI Destination Floor Elevator System Sales, Revenue, Price and Gross

Margin (2019-2024)

- 13.13.4 TEI Main Business Overview
- 13.13.5 TEI Latest Developments
- 13.14 PACOM
  - 13.14.1 PACOM Company Information
- 13.14.2 PACOM Destination Floor Elevator System Product Portfolios and

#### Specifications

- 13.14.3 PACOM Destination Floor Elevator System Sales, Revenue, Price and Gross Margin (2019-2024)
  - 13.14.4 PACOM Main Business Overview
  - 13.14.5 PACOM Latest Developments
- 13.15 EPCO
  - 13.15.1 EPCO Company Information
  - 13.15.2 EPCO Destination Floor Elevator System Product Portfolios and Specifications
- 13.15.3 EPCO Destination Floor Elevator System Sales, Revenue, Price and Gross Margin (2019-2024)
  - 13.15.4 EPCO Main Business Overview
  - 13.15.5 EPCO Latest Developments
- 13.16 AMAG Technology
  - 13.16.1 AMAG Technology Company Information
- 13.16.2 AMAG Technology Destination Floor Elevator System Product Portfolios and Specifications
- 13.16.3 AMAG Technology Destination Floor Elevator System Sales, Revenue, Price and Gross Margin (2019-2024)
  - 13.16.4 AMAG Technology Main Business Overview
  - 13.16.5 AMAG Technology Latest Developments
- 13.17 Shanghai STEP Electrical Corporation
  - 13.17.1 Shanghai STEP Electrical Corporation Company Information
- 13.17.2 Shanghai STEP Electrical Corporation Destination Floor Elevator System Product Portfolios and Specifications
- 13.17.3 Shanghai STEP Electrical Corporation Destination Floor Elevator System Sales, Revenue, Price and Gross Margin (2019-2024)
  - 13.17.4 Shanghai STEP Electrical Corporation Main Business Overview



## 13.17.5 Shanghai STEP Electrical Corporation Latest Developments

#### 14 RESEARCH FINDINGS AND CONCLUSION



#### **List Of Tables**

#### LIST OF TABLES

- Table 1. Destination Floor Elevator System Annual Sales CAGR by Geographic Region (2019, 2023 & 2030) & (\$ millions)
- Table 2. Destination Floor Elevator System Annual Sales CAGR by Country/Region (2019, 2023 & 2030) & (\$ millions)
- Table 3. Major Players of Button Based System
- Table 4. Major Players of Software Based System
- Table 5. Major Players of Card Based system
- Table 6. Global Destination Floor Elevator System Sales by Type (2019-2024) & (K Units)
- Table 7. Global Destination Floor Elevator System Sales Market Share by Type (2019-2024)
- Table 8. Global Destination Floor Elevator System Revenue by Type (2019-2024) & (\$ million)
- Table 9. Global Destination Floor Elevator System Revenue Market Share by Type (2019-2024)
- Table 10. Global Destination Floor Elevator System Sale Price by Type (2019-2024) & (US\$/Unit)
- Table 11. Global Destination Floor Elevator System Sale by Application (2019-2024) & (K Units)
- Table 12. Global Destination Floor Elevator System Sale Market Share by Application (2019-2024)
- Table 13. Global Destination Floor Elevator System Revenue by Application (2019-2024) & (\$ million)
- Table 14. Global Destination Floor Elevator System Revenue Market Share by Application (2019-2024)
- Table 15. Global Destination Floor Elevator System Sale Price by Application (2019-2024) & (US\$/Unit)
- Table 16. Global Destination Floor Elevator System Sales by Company (2019-2024) & (K Units)
- Table 17. Global Destination Floor Elevator System Sales Market Share by Company (2019-2024)
- Table 18. Global Destination Floor Elevator System Revenue by Company (2019-2024) & (\$ millions)
- Table 19. Global Destination Floor Elevator System Revenue Market Share by Company (2019-2024)



Table 20. Global Destination Floor Elevator System Sale Price by Company (2019-2024) & (US\$/Unit)

Table 21. Key Manufacturers Destination Floor Elevator System Producing Area Distribution and Sales Area

Table 22. Players Destination Floor Elevator System Products Offered

Table 23. Destination Floor Elevator System Concentration Ratio (CR3, CR5 and CR10) & (2019-2024)

Table 24. New Products and Potential Entrants

Table 25. Market M&A Activity & Strategy

Table 26. Global Destination Floor Elevator System Sales by Geographic Region (2019-2024) & (K Units)

Table 27. Global Destination Floor Elevator System Sales Market Share Geographic Region (2019-2024)

Table 28. Global Destination Floor Elevator System Revenue by Geographic Region (2019-2024) & (\$ millions)

Table 29. Global Destination Floor Elevator System Revenue Market Share by Geographic Region (2019-2024)

Table 30. Global Destination Floor Elevator System Sales by Country/Region (2019-2024) & (K Units)

Table 31. Global Destination Floor Elevator System Sales Market Share by Country/Region (2019-2024)

Table 32. Global Destination Floor Elevator System Revenue by Country/Region (2019-2024) & (\$ millions)

Table 33. Global Destination Floor Elevator System Revenue Market Share by Country/Region (2019-2024)

Table 34. Americas Destination Floor Elevator System Sales by Country (2019-2024) & (K Units)

Table 35. Americas Destination Floor Elevator System Sales Market Share by Country (2019-2024)

Table 36. Americas Destination Floor Elevator System Revenue by Country (2019-2024) & (\$ millions)

Table 37. Americas Destination Floor Elevator System Sales by Type (2019-2024) & (K Units)

Table 38. Americas Destination Floor Elevator System Sales by Application (2019-2024) & (K Units)

Table 39. APAC Destination Floor Elevator System Sales by Region (2019-2024) & (K Units)

Table 40. APAC Destination Floor Elevator System Sales Market Share by Region (2019-2024)



- Table 41. APAC Destination Floor Elevator System Revenue by Region (2019-2024) & (\$ millions)
- Table 42. APAC Destination Floor Elevator System Sales by Type (2019-2024) & (K Units)
- Table 43. APAC Destination Floor Elevator System Sales by Application (2019-2024) & (K Units)
- Table 44. Europe Destination Floor Elevator System Sales by Country (2019-2024) & (K Units)
- Table 45. Europe Destination Floor Elevator System Revenue by Country (2019-2024) & (\$ millions)
- Table 46. Europe Destination Floor Elevator System Sales by Type (2019-2024) & (K Units)
- Table 47. Europe Destination Floor Elevator System Sales by Application (2019-2024) & (K Units)
- Table 48. Middle East & Africa Destination Floor Elevator System Sales by Country (2019-2024) & (K Units)
- Table 49. Middle East & Africa Destination Floor Elevator System Revenue Market Share by Country (2019-2024)
- Table 50. Middle East & Africa Destination Floor Elevator System Sales by Type (2019-2024) & (K Units)
- Table 51. Middle East & Africa Destination Floor Elevator System Sales by Application (2019-2024) & (K Units)
- Table 52. Key Market Drivers & Growth Opportunities of Destination Floor Elevator System
- Table 53. Key Market Challenges & Risks of Destination Floor Elevator System
- Table 54. Key Industry Trends of Destination Floor Elevator System
- Table 55. Destination Floor Elevator System Raw Material
- Table 56. Key Suppliers of Raw Materials
- Table 57. Destination Floor Elevator System Distributors List
- Table 58. Destination Floor Elevator System Customer List
- Table 59. Global Destination Floor Elevator System Sales Forecast by Region (2025-2030) & (K Units)
- Table 60. Global Destination Floor Elevator System Revenue Forecast by Region (2025-2030) & (\$ millions)
- Table 61. Americas Destination Floor Elevator System Sales Forecast by Country (2025-2030) & (K Units)
- Table 62. Americas Destination Floor Elevator System Annual Revenue Forecast by Country (2025-2030) & (\$ millions)
- Table 63. APAC Destination Floor Elevator System Sales Forecast by Region



(2025-2030) & (K Units)

Table 64. APAC Destination Floor Elevator System Annual Revenue Forecast by Region (2025-2030) & (\$ millions)

Table 65. Europe Destination Floor Elevator System Sales Forecast by Country (2025-2030) & (K Units)

Table 66. Europe Destination Floor Elevator System Revenue Forecast by Country (2025-2030) & (\$ millions)

Table 67. Middle East & Africa Destination Floor Elevator System Sales Forecast by Country (2025-2030) & (K Units)

Table 68. Middle East & Africa Destination Floor Elevator System Revenue Forecast by Country (2025-2030) & (\$ millions)

Table 69. Global Destination Floor Elevator System Sales Forecast by Type (2025-2030) & (K Units)

Table 70. Global Destination Floor Elevator System Revenue Forecast by Type (2025-2030) & (\$ millions)

Table 71. Global Destination Floor Elevator System Sales Forecast by Application (2025-2030) & (K Units)

Table 72. Global Destination Floor Elevator System Revenue Forecast by Application (2025-2030) & (\$ millions)

Table 73. Schindler Group Basic Information, Destination Floor Elevator System Manufacturing Base, Sales Area and Its Competitors

Table 74. Schindler Group Destination Floor Elevator System Product Portfolios and Specifications

Table 75. Schindler Group Destination Floor Elevator System Sales (K Units), Revenue (\$ Million), Price (US\$/Unit) and Gross Margin (2019-2024)

Table 76. Schindler Group Main Business

Table 77. Schindler Group Latest Developments

Table 78. Thyssenkrupp Elevator Basic Information, Destination Floor Elevator System Manufacturing Base, Sales Area and Its Competitors

Table 79. Thyssenkrupp Elevator Destination Floor Elevator System Product Portfolios and Specifications

Table 80. Thyssenkrupp Elevator Destination Floor Elevator System Sales (K Units),

Revenue (\$ Million), Price (US\$/Unit) and Gross Margin (2019-2024)

Table 81. Thyssenkrupp Elevator Main Business

Table 82. Thyssenkrupp Elevator Latest Developments

Table 83. Otis Elevator Basic Information, Destination Floor Elevator System

Manufacturing Base, Sales Area and Its Competitors

Table 84. Otis Elevator Destination Floor Elevator System Product Portfolios and Specifications



Table 85. Otis Elevator Destination Floor Elevator System Sales (K Units), Revenue (\$ Million), Price (US\$/Unit) and Gross Margin (2019-2024)

Table 86. Otis Elevator Main Business

Table 87. Otis Elevator Latest Developments

Table 88. KONE Basic Information, Destination Floor Elevator System Manufacturing

Base, Sales Area and Its Competitors

Table 89. KONE Destination Floor Elevator System Product Portfolios and Specifications

Table 90. KONE Destination Floor Elevator System Sales (K Units), Revenue (\$

Million), Price (US\$/Unit) and Gross Margin (2019-2024)

Table 91. KONE Main Business

Table 92. KONE Latest Developments

Table 93. Mitsubishi Elevator Basic Information, Destination Floor Elevator System

Manufacturing Base, Sales Area and Its Competitors

Table 94. Mitsubishi Elevator Destination Floor Elevator System Product Portfolios and Specifications

Table 95. Mitsubishi Elevator Destination Floor Elevator System Sales (K Units),

Revenue (\$ Million), Price (US\$/Unit) and Gross Margin (2019-2024)

Table 96. Mitsubishi Elevator Main Business

Table 97. Mitsubishi Elevator Latest Developments

Table 98. Fujitec Basic Information, Destination Floor Elevator System Manufacturing

Base, Sales Area and Its Competitors

Table 99. Fujitec Destination Floor Elevator System Product Portfolios and Specifications

Table 100. Fujitec Destination Floor Elevator System Sales (K Units), Revenue (\$

Million), Price (US\$/Unit) and Gross Margin (2019-2024)

Table 101. Fujitec Main Business

Table 102. Fujitec Latest Developments

Table 103. Hitachi Basic Information, Destination Floor Elevator System Manufacturing

Base, Sales Area and Its Competitors

Table 104. Hitachi Destination Floor Elevator System Product Portfolios and

Specifications

Table 105. Hitachi Destination Floor Elevator System Sales (K Units), Revenue (\$

Million), Price (US\$/Unit) and Gross Margin (2019-2024)

Table 106. Hitachi Main Business

Table 107. Hitachi Latest Developments

Table 108. Toshiba Elevator Basic Information, Destination Floor Elevator System

Manufacturing Base, Sales Area and Its Competitors

Table 109. Toshiba Elevator Destination Floor Elevator System Product Portfolios and



#### Specifications

Table 110. Toshiba Elevator Destination Floor Elevator System Sales (K Units),

Revenue (\$ Million), Price (US\$/Unit) and Gross Margin (2019-2024)

Table 111. Toshiba Elevator Main Business

Table 112. Toshiba Elevator Latest Developments

Table 113. Hyundai Elevator Basic Information, Destination Floor Elevator System

Manufacturing Base, Sales Area and Its Competitors

Table 114. Hyundai Elevator Destination Floor Elevator System Product Portfolios and Specifications

Table 115. Hyundai Elevator Destination Floor Elevator System Sales (K Units),

Revenue (\$ Million), Price (US\$/Unit) and Gross Margin (2019-2024)

Table 116. Hyundai Elevator Main Business

Table 117. Hyundai Elevator Latest Developments

Table 118. Nidec Elevator Group Basic Information, Destination Floor Elevator System Manufacturing Base, Sales Area and Its Competitors

Table 119. Nidec Elevator Group Destination Floor Elevator System Product Portfolios and Specifications

Table 120. Nidec Elevator Group Destination Floor Elevator System Sales (K Units),

Revenue (\$ Million), Price (US\$/Unit) and Gross Margin (2019-2024)

Table 121. Nidec Elevator Group Main Business

Table 122. Nidec Elevator Group Latest Developments

Table 123. Thames Valley Elevator Basic Information, Destination Floor Elevator

System Manufacturing Base, Sales Area and Its Competitors

Table 124. Thames Valley Elevator Destination Floor Elevator System Product Portfolios and Specifications

Table 125. Thames Valley Elevator Destination Floor Elevator System Sales (K Units),

Revenue (\$ Million), Price (US\$/Unit) and Gross Margin (2019-2024)

Table 126. Thames Valley Elevator Main Business

Table 127. Thames Valley Elevator Latest Developments

Table 128. Movilift Basic Information, Destination Floor Elevator System Manufacturing

Base, Sales Area and Its Competitors

Table 129. Movilift Destination Floor Elevator System Product Portfolios and Specifications

Table 130. Movilift Destination Floor Elevator System Sales (K Units), Revenue (\$

Million), Price (US\$/Unit) and Gross Margin (2019-2024)

Table 131. Movilift Main Business

Table 132. Movilift Latest Developments

Table 133. TEI Basic Information, Destination Floor Elevator System Manufacturing

Base, Sales Area and Its Competitors



Table 134. TEI Destination Floor Elevator System Product Portfolios and Specifications

Table 135. TEI Destination Floor Elevator System Sales (K Units), Revenue (\$ Million),

Price (US\$/Unit) and Gross Margin (2019-2024)

Table 136. TEI Main Business

Table 137. TEI Latest Developments

Table 138. PACOM Basic Information, Destination Floor Elevator System Manufacturing

Base, Sales Area and Its Competitors

Table 139. PACOM Destination Floor Elevator System Product Portfolios and

Specifications

Table 140. PACOM Destination Floor Elevator System Sales (K Units), Revenue (\$

Million), Price (US\$/Unit) and Gross Margin (2019-2024)

Table 141. PACOM Main Business

Table 142. PACOM Latest Developments

Table 143. EPCO Basic Information, Destination Floor Elevator System Manufacturing

Base, Sales Area and Its Competitors

Table 144. EPCO Destination Floor Elevator System Product Portfolios and

Specifications

Table 145. EPCO Destination Floor Elevator System Sales (K Units), Revenue (\$

Million), Price (US\$/Unit) and Gross Margin (2019-2024)

Table 146. EPCO Main Business

Table 147. EPCO Latest Developments

Table 148. AMAG Technology Basic Information, Destination Floor Elevator System

Manufacturing Base, Sales Area and Its Competitors

Table 149. AMAG Technology Destination Floor Elevator System Product Portfolios and

**Specifications** 

Table 150. AMAG Technology Destination Floor Elevator System Sales (K Units),

Revenue (\$ Million), Price (US\$/Unit) and Gross Margin (2019-2024)

Table 151. AMAG Technology Main Business

Table 152. AMAG Technology Latest Developments

Table 153. Shanghai STEP Electrical Corporation Basic Information, Destination Floor

Elevator System Manufacturing Base, Sales Area and Its Competitors

Table 154. Shanghai STEP Electrical Corporation Destination Floor Elevator System

**Product Portfolios and Specifications** 

Table 155. Shanghai STEP Electrical Corporation Destination Floor Elevator System

Sales (K Units), Revenue (\$ Million), Price (US\$/Unit) and Gross Margin (2019-2024)

Table 156. Shanghai STEP Electrical Corporation Main Business

Table 157. Shanghai STEP Electrical Corporation Latest Developments



### **List Of Figures**

#### LIST OF FIGURES

- Figure 1. Picture of Destination Floor Elevator System
- Figure 2. Destination Floor Elevator System Report Years Considered
- Figure 3. Research Objectives
- Figure 4. Research Methodology
- Figure 5. Research Process and Data Source
- Figure 6. Global Destination Floor Elevator System Sales Growth Rate 2019-2030 (K Units)
- Figure 7. Global Destination Floor Elevator System Revenue Growth Rate 2019-2030 (\$ millions)
- Figure 8. Destination Floor Elevator System Sales by Geographic Region (2019, 2023 & 2030) & (\$ millions)
- Figure 9. Destination Floor Elevator System Sales Market Share by Country/Region (2023)
- Figure 10. Destination Floor Elevator System Sales Market Share by Country/Region (2019, 2023 & 2030)
- Figure 11. Product Picture of Button Based System
- Figure 12. Product Picture of Software Based System
- Figure 13. Product Picture of Card Based system
- Figure 14. Global Destination Floor Elevator System Sales Market Share by Type in 2023
- Figure 15. Global Destination Floor Elevator System Revenue Market Share by Type (2019-2024)
- Figure 16. Destination Floor Elevator System Consumed in Residential Buildings
- Figure 17. Global Destination Floor Elevator System Market: Residential Buildings (2019-2024) & (K Units)
- Figure 18. Destination Floor Elevator System Consumed in Office Buildings
- Figure 19. Global Destination Floor Elevator System Market: Office Buildings (2019-2024) & (K Units)
- Figure 20. Destination Floor Elevator System Consumed in Shopping Malls
- Figure 21. Global Destination Floor Elevator System Market: Shopping Malls (2019-2024) & (K Units)
- Figure 22. Destination Floor Elevator System Consumed in Airports and Transportation Hubs
- Figure 23. Global Destination Floor Elevator System Market: Airports and Transportation Hubs (2019-2024) & (K Units)



- Figure 24. Destination Floor Elevator System Consumed in Educational Institutions
- Figure 25. Global Destination Floor Elevator System Market: Educational Institutions (2019-2024) & (K Units)
- Figure 26. Destination Floor Elevator System Consumed in Others
- Figure 27. Global Destination Floor Elevator System Market: Others (2019-2024) & (K Units)
- Figure 28. Global Destination Floor Elevator System Sale Market Share by Application (2023)
- Figure 29. Global Destination Floor Elevator System Revenue Market Share by Application in 2023
- Figure 30. Destination Floor Elevator System Sales by Company in 2023 (K Units)
- Figure 31. Global Destination Floor Elevator System Sales Market Share by Company in 2023
- Figure 32. Destination Floor Elevator System Revenue by Company in 2023 (\$ millions)
- Figure 33. Global Destination Floor Elevator System Revenue Market Share by Company in 2023
- Figure 34. Global Destination Floor Elevator System Sales Market Share by Geographic Region (2019-2024)
- Figure 35. Global Destination Floor Elevator System Revenue Market Share by Geographic Region in 2023
- Figure 36. Americas Destination Floor Elevator System Sales 2019-2024 (K Units)
- Figure 37. Americas Destination Floor Elevator System Revenue 2019-2024 (\$ millions)
- Figure 38. APAC Destination Floor Elevator System Sales 2019-2024 (K Units)
- Figure 39. APAC Destination Floor Elevator System Revenue 2019-2024 (\$ millions)
- Figure 40. Europe Destination Floor Elevator System Sales 2019-2024 (K Units)
- Figure 41. Europe Destination Floor Elevator System Revenue 2019-2024 (\$ millions)
- Figure 42. Middle East & Africa Destination Floor Elevator System Sales 2019-2024 (K Units)
- Figure 43. Middle East & Africa Destination Floor Elevator System Revenue 2019-2024 (\$ millions)
- Figure 44. Americas Destination Floor Elevator System Sales Market Share by Country in 2023
- Figure 45. Americas Destination Floor Elevator System Revenue Market Share by Country (2019-2024)
- Figure 46. Americas Destination Floor Elevator System Sales Market Share by Type (2019-2024)
- Figure 47. Americas Destination Floor Elevator System Sales Market Share by Application (2019-2024)
- Figure 48. United States Destination Floor Elevator System Revenue Growth



- 2019-2024 (\$ millions)
- Figure 49. Canada Destination Floor Elevator System Revenue Growth 2019-2024 (\$ millions)
- Figure 50. Mexico Destination Floor Elevator System Revenue Growth 2019-2024 (\$ millions)
- Figure 51. Brazil Destination Floor Elevator System Revenue Growth 2019-2024 (\$ millions)
- Figure 52. APAC Destination Floor Elevator System Sales Market Share by Region in 2023
- Figure 53. APAC Destination Floor Elevator System Revenue Market Share by Region (2019-2024)
- Figure 54. APAC Destination Floor Elevator System Sales Market Share by Type (2019-2024)
- Figure 55. APAC Destination Floor Elevator System Sales Market Share by Application (2019-2024)
- Figure 56. China Destination Floor Elevator System Revenue Growth 2019-2024 (\$ millions)
- Figure 57. Japan Destination Floor Elevator System Revenue Growth 2019-2024 (\$ millions)
- Figure 58. South Korea Destination Floor Elevator System Revenue Growth 2019-2024 (\$ millions)
- Figure 59. Southeast Asia Destination Floor Elevator System Revenue Growth 2019-2024 (\$ millions)
- Figure 60. India Destination Floor Elevator System Revenue Growth 2019-2024 (\$ millions)
- Figure 61. Australia Destination Floor Elevator System Revenue Growth 2019-2024 (\$ millions)
- Figure 62. China Taiwan Destination Floor Elevator System Revenue Growth 2019-2024 (\$ millions)
- Figure 63. Europe Destination Floor Elevator System Sales Market Share by Country in 2023
- Figure 64. Europe Destination Floor Elevator System Revenue Market Share by Country (2019-2024)
- Figure 65. Europe Destination Floor Elevator System Sales Market Share by Type (2019-2024)
- Figure 66. Europe Destination Floor Elevator System Sales Market Share by Application (2019-2024)
- Figure 67. Germany Destination Floor Elevator System Revenue Growth 2019-2024 (\$ millions)



- Figure 68. France Destination Floor Elevator System Revenue Growth 2019-2024 (\$ millions)
- Figure 69. UK Destination Floor Elevator System Revenue Growth 2019-2024 (\$ millions)
- Figure 70. Italy Destination Floor Elevator System Revenue Growth 2019-2024 (\$ millions)
- Figure 71. Russia Destination Floor Elevator System Revenue Growth 2019-2024 (\$ millions)
- Figure 72. Middle East & Africa Destination Floor Elevator System Sales Market Share by Country (2019-2024)
- Figure 73. Middle East & Africa Destination Floor Elevator System Sales Market Share by Type (2019-2024)
- Figure 74. Middle East & Africa Destination Floor Elevator System Sales Market Share by Application (2019-2024)
- Figure 75. Egypt Destination Floor Elevator System Revenue Growth 2019-2024 (\$ millions)
- Figure 76. South Africa Destination Floor Elevator System Revenue Growth 2019-2024 (\$ millions)
- Figure 77. Israel Destination Floor Elevator System Revenue Growth 2019-2024 (\$ millions)
- Figure 78. Turkey Destination Floor Elevator System Revenue Growth 2019-2024 (\$ millions)
- Figure 79. GCC Countries Destination Floor Elevator System Revenue Growth 2019-2024 (\$ millions)
- Figure 80. Manufacturing Cost Structure Analysis of Destination Floor Elevator System in 2023
- Figure 81. Manufacturing Process Analysis of Destination Floor Elevator System
- Figure 82. Industry Chain Structure of Destination Floor Elevator System
- Figure 83. Channels of Distribution
- Figure 84. Global Destination Floor Elevator System Sales Market Forecast by Region (2025-2030)
- Figure 85. Global Destination Floor Elevator System Revenue Market Share Forecast by Region (2025-2030)
- Figure 86. Global Destination Floor Elevator System Sales Market Share Forecast by Type (2025-2030)
- Figure 87. Global Destination Floor Elevator System Revenue Market Share Forecast by Type (2025-2030)
- Figure 88. Global Destination Floor Elevator System Sales Market Share Forecast by Application (2025-2030)



Figure 89. Global Destination Floor Elevator System Revenue Market Share Forecast by Application (2025-2030)



#### I would like to order

Product name: Global Destination Floor Elevator System Market Growth 2024-2030

Product link: https://marketpublishers.com/r/G9C133FBCC3FEN.html

Price: US\$ 3,660.00 (Single User License / Electronic Delivery)

If you want to order Corporate License or Hard Copy, please, contact our Customer

Service:

info@marketpublishers.com

### **Payment**

First name: Last name:

To pay by Credit Card (Visa, MasterCard, American Express, PayPal), please, click button on product page <a href="https://marketpublishers.com/r/G9C133FBCC3FEN.html">https://marketpublishers.com/r/G9C133FBCC3FEN.html</a>

To pay by Wire Transfer, please, fill in your contact details in the form below:

Company:	
Address:	
City:	
Zip code:	
Country:	
Tel:	
Fax:	
Your message:	
**All fields are required	
Custumer signature	

Please, note that by ordering from marketpublishers.com you are agreeing to our Terms & Conditions at <a href="https://marketpublishers.com/docs/terms.html">https://marketpublishers.com/docs/terms.html</a>

To place an order via fax simply print this form, fill in the information below and fax the completed form to +44 20 7900 3970