

# Global Desktop Oxygen Plasma Cleaning Machine Market Growth 2024-2030

https://marketpublishers.com/r/GFEB50CB4844EN.html

Date: July 2024

Pages: 135

Price: US\$ 3,660.00 (Single User License)

ID: GFEB50CB4844EN

#### **Abstracts**

The report requires updating with new data and is sent in 48 hours after order is placed.

Desktop oxygen plasma cleaning machine is a small, portable oxygen plasma cleaning equipment that usually includes an oxygen supply system, a high-frequency generator, a reflector, a cleaning chamber and a control system. It has a simple structure, is easy to use, has a small footprint and low cost and is widely used in microelectronics, optoelectronics, medical equipment, chemical materials and other fields.

The global Desktop Oxygen Plasma Cleaning Machine market size is projected to grow from US\$ million in 2024 to US\$ million in 2030; it is expected to grow at a CAGR of %from 2024 to 2030.

LP Information, Inc. (LPI) 'newest research report, the "Desktop Oxygen Plasma Cleaning Machine Industry Forecast" looks at past sales and reviews total world Desktop Oxygen Plasma Cleaning Machine sales in 2023, providing a comprehensive analysis by region and market sector of projected Desktop Oxygen Plasma Cleaning Machine sales for 2024 through 2030. With Desktop Oxygen Plasma Cleaning Machine sales broken down by region, market sector and sub-sector, this report provides a detailed analysis in US\$ millions of the world Desktop Oxygen Plasma Cleaning Machine industry.

This Insight Report provides a comprehensive analysis of the global Desktop Oxygen Plasma Cleaning Machine landscape and highlights key trends related to product segmentation, company formation, revenue, and market share, latest development, and M&A activity. This report also analyzes the strategies of leading global companies with a focus on Desktop Oxygen Plasma Cleaning Machine portfolios and capabilities,



market entry strategies, market positions, and geographic footprints, to better understand these firms' unique position in an accelerating global Desktop Oxygen Plasma Cleaning Machine market.

This Insight Report evaluates the key market trends, drivers, and affecting factors shaping the global outlook for Desktop Oxygen Plasma Cleaning Machine and breaks down the forecast by Type, by Application, geography, and market size to highlight emerging pockets of opportunity. With a transparent methodology based on hundreds of bottom-up qualitative and quantitative market inputs, this study forecast offers a highly nuanced view of the current state and future trajectory in the global Desktop Oxygen Plasma Cleaning Machine.

United States market for Desktop Oxygen Plasma Cleaning Machine is estimated to increase from US\$ million in 2023 to US\$ million by 2030, at a CAGR of % from 2024 through 2030.

China market for Desktop Oxygen Plasma Cleaning Machine is estimated to increase from US\$ million in 2023 to US\$ million by 2030, at a CAGR of % from 2024 through 2030.

Europe market for Desktop Oxygen Plasma Cleaning Machine is estimated to increase from US\$ million in 2023 to US\$ million by 2030, at a CAGR of % from 2024 through 2030.

Global key Desktop Oxygen Plasma Cleaning Machine players cover Nordson MARCH, Plasmatreat, Bdtronic, Panasonic, PVA TePla, etc. In terms of revenue, the global two largest companies occupied for a share nearly

% in 2023.

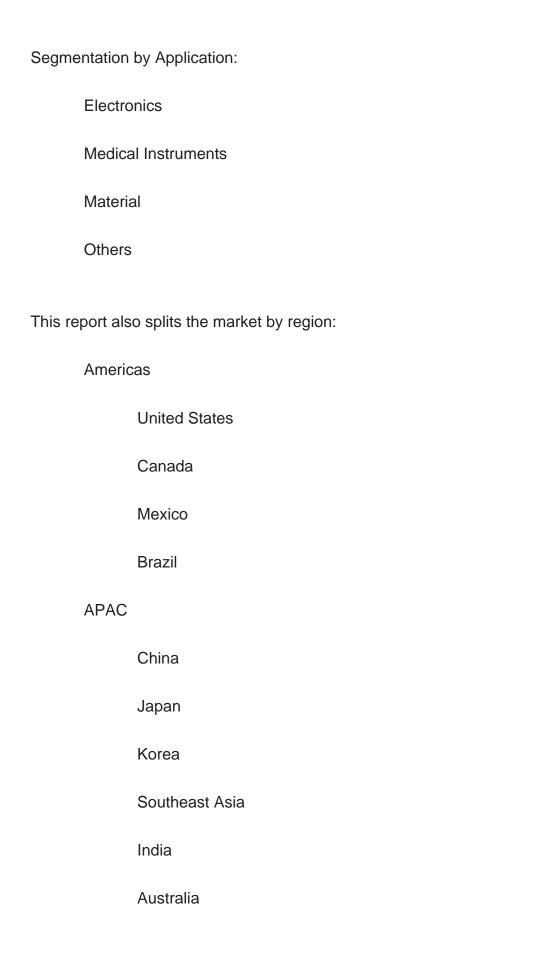
This report presents a comprehensive overview, market shares, and growth opportunities of Desktop Oxygen Plasma Cleaning Machine market by product type, application, key manufacturers and key regions and countries.

Segmentation by Type:

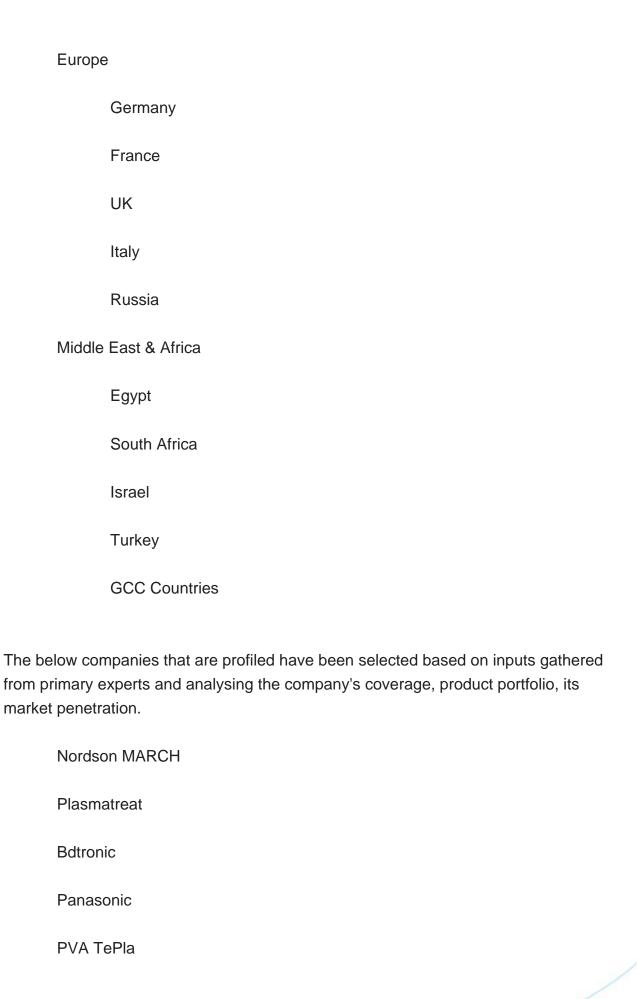
**Automatic Switching** 

Manual Switching

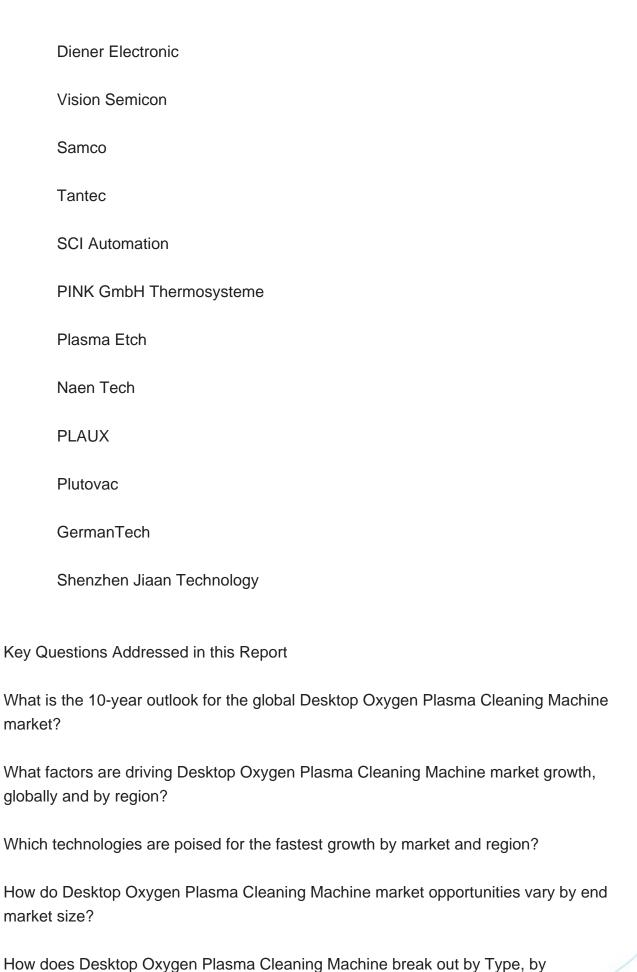












Global Desktop Oxygen Plasma Cleaning Machine Market Growth 2024-2030



Application?



#### **Contents**

#### 1 SCOPE OF THE REPORT

- 1.1 Market Introduction
- 1.2 Years Considered
- 1.3 Research Objectives
- 1.4 Market Research Methodology
- 1.5 Research Process and Data Source
- 1.6 Economic Indicators
- 1.7 Currency Considered
- 1.8 Market Estimation Caveats

#### **2 EXECUTIVE SUMMARY**

- 2.1 World Market Overview
  - 2.1.1 Global Desktop Oxygen Plasma Cleaning Machine Annual Sales 2019-2030
- 2.1.2 World Current & Future Analysis for Desktop Oxygen Plasma Cleaning Machine by Geographic Region, 2019, 2023 & 2030
- 2.1.3 World Current & Future Analysis for Desktop Oxygen Plasma Cleaning Machine by Country/Region, 2019, 2023 & 2030
- 2.2 Desktop Oxygen Plasma Cleaning Machine Segment by Type
  - 2.2.1 Automatic Switching
  - 2.2.2 Manual Switching
- 2.3 Desktop Oxygen Plasma Cleaning Machine Sales by Type
- 2.3.1 Global Desktop Oxygen Plasma Cleaning Machine Sales Market Share by Type (2019-2024)
- 2.3.2 Global Desktop Oxygen Plasma Cleaning Machine Revenue and Market Share by Type (2019-2024)
- 2.3.3 Global Desktop Oxygen Plasma Cleaning Machine Sale Price by Type (2019-2024)
- 2.4 Desktop Oxygen Plasma Cleaning Machine Segment by Application
  - 2.4.1 Electronics
  - 2.4.2 Medical Instruments
  - 2.4.3 Material
  - 2.4.4 Others
- 2.5 Desktop Oxygen Plasma Cleaning Machine Sales by Application
- 2.5.1 Global Desktop Oxygen Plasma Cleaning Machine Sale Market Share by Application (2019-2024)



- 2.5.2 Global Desktop Oxygen Plasma Cleaning Machine Revenue and Market Share by Application (2019-2024)
- 2.5.3 Global Desktop Oxygen Plasma Cleaning Machine Sale Price by Application (2019-2024)

#### **3 GLOBAL BY COMPANY**

- 3.1 Global Desktop Oxygen Plasma Cleaning Machine Breakdown Data by Company
- 3.1.1 Global Desktop Oxygen Plasma Cleaning Machine Annual Sales by Company (2019-2024)
- 3.1.2 Global Desktop Oxygen Plasma Cleaning Machine Sales Market Share by Company (2019-2024)
- 3.2 Global Desktop Oxygen Plasma Cleaning Machine Annual Revenue by Company (2019-2024)
- 3.2.1 Global Desktop Oxygen Plasma Cleaning Machine Revenue by Company (2019-2024)
- 3.2.2 Global Desktop Oxygen Plasma Cleaning Machine Revenue Market Share by Company (2019-2024)
- 3.3 Global Desktop Oxygen Plasma Cleaning Machine Sale Price by Company
- 3.4 Key Manufacturers Desktop Oxygen Plasma Cleaning Machine Producing Area Distribution, Sales Area, Product Type
- 3.4.1 Key Manufacturers Desktop Oxygen Plasma Cleaning Machine Product Location Distribution
- 3.4.2 Players Desktop Oxygen Plasma Cleaning Machine Products Offered
- 3.5 Market Concentration Rate Analysis
  - 3.5.1 Competition Landscape Analysis
  - 3.5.2 Concentration Ratio (CR3, CR5 and CR10) & (2019-2024)
- 3.6 New Products and Potential Entrants
- 3.7 Market M&A Activity & Strategy

# 4 WORLD HISTORIC REVIEW FOR DESKTOP OXYGEN PLASMA CLEANING MACHINE BY GEOGRAPHIC REGION

- 4.1 World Historic Desktop Oxygen Plasma Cleaning Machine Market Size by Geographic Region (2019-2024)
- 4.1.1 Global Desktop Oxygen Plasma Cleaning Machine Annual Sales by Geographic Region (2019-2024)
- 4.1.2 Global Desktop Oxygen Plasma Cleaning Machine Annual Revenue by Geographic Region (2019-2024)



- 4.2 World Historic Desktop Oxygen Plasma Cleaning Machine Market Size by Country/Region (2019-2024)
- 4.2.1 Global Desktop Oxygen Plasma Cleaning Machine Annual Sales by Country/Region (2019-2024)
- 4.2.2 Global Desktop Oxygen Plasma Cleaning Machine Annual Revenue by Country/Region (2019-2024)
- 4.3 Americas Desktop Oxygen Plasma Cleaning Machine Sales Growth
- 4.4 APAC Desktop Oxygen Plasma Cleaning Machine Sales Growth
- 4.5 Europe Desktop Oxygen Plasma Cleaning Machine Sales Growth
- 4.6 Middle East & Africa Desktop Oxygen Plasma Cleaning Machine Sales Growth

#### **5 AMERICAS**

- 5.1 Americas Desktop Oxygen Plasma Cleaning Machine Sales by Country
- 5.1.1 Americas Desktop Oxygen Plasma Cleaning Machine Sales by Country (2019-2024)
- 5.1.2 Americas Desktop Oxygen Plasma Cleaning Machine Revenue by Country (2019-2024)
- 5.2 Americas Desktop Oxygen Plasma Cleaning Machine Sales by Type (2019-2024)
- 5.3 Americas Desktop Oxygen Plasma Cleaning Machine Sales by Application (2019-2024)
- 5.4 United States
- 5.5 Canada
- 5.6 Mexico
- 5.7 Brazil

#### 6 APAC

- 6.1 APAC Desktop Oxygen Plasma Cleaning Machine Sales by Region
  - 6.1.1 APAC Desktop Oxygen Plasma Cleaning Machine Sales by Region (2019-2024)
- 6.1.2 APAC Desktop Oxygen Plasma Cleaning Machine Revenue by Region (2019-2024)
- 6.2 APAC Desktop Oxygen Plasma Cleaning Machine Sales by Type (2019-2024)
- 6.3 APAC Desktop Oxygen Plasma Cleaning Machine Sales by Application (2019-2024)
- 6.4 China
- 6.5 Japan
- 6.6 South Korea
- 6.7 Southeast Asia
- 6.8 India



- 6.9 Australia
- 6.10 China Taiwan

#### **7 EUROPE**

- 7.1 Europe Desktop Oxygen Plasma Cleaning Machine by Country
- 7.1.1 Europe Desktop Oxygen Plasma Cleaning Machine Sales by Country (2019-2024)
- 7.1.2 Europe Desktop Oxygen Plasma Cleaning Machine Revenue by Country (2019-2024)
- 7.2 Europe Desktop Oxygen Plasma Cleaning Machine Sales by Type (2019-2024)
- 7.3 Europe Desktop Oxygen Plasma Cleaning Machine Sales by Application (2019-2024)
- 7.4 Germany
- 7.5 France
- 7.6 UK
- 7.7 Italy
- 7.8 Russia

#### **8 MIDDLE EAST & AFRICA**

- 8.1 Middle East & Africa Desktop Oxygen Plasma Cleaning Machine by Country
- 8.1.1 Middle East & Africa Desktop Oxygen Plasma Cleaning Machine Sales by Country (2019-2024)
- 8.1.2 Middle East & Africa Desktop Oxygen Plasma Cleaning Machine Revenue by Country (2019-2024)
- 8.2 Middle East & Africa Desktop Oxygen Plasma Cleaning Machine Sales by Type (2019-2024)
- 8.3 Middle East & Africa Desktop Oxygen Plasma Cleaning Machine Sales by Application (2019-2024)
- 8.4 Egypt
- 8.5 South Africa
- 8.6 Israel
- 8.7 Turkey
- 8.8 GCC Countries

#### 9 MARKET DRIVERS, CHALLENGES AND TRENDS

9.1 Market Drivers & Growth Opportunities



- 9.2 Market Challenges & Risks
- 9.3 Industry Trends

#### 10 MANUFACTURING COST STRUCTURE ANALYSIS

- 10.1 Raw Material and Suppliers
- 10.2 Manufacturing Cost Structure Analysis of Desktop Oxygen Plasma Cleaning Machine
- 10.3 Manufacturing Process Analysis of Desktop Oxygen Plasma Cleaning Machine
- 10.4 Industry Chain Structure of Desktop Oxygen Plasma Cleaning Machine

#### 11 MARKETING, DISTRIBUTORS AND CUSTOMER

- 11.1 Sales Channel
  - 11.1.1 Direct Channels
  - 11.1.2 Indirect Channels
- 11.2 Desktop Oxygen Plasma Cleaning Machine Distributors
- 11.3 Desktop Oxygen Plasma Cleaning Machine Customer

# 12 WORLD FORECAST REVIEW FOR DESKTOP OXYGEN PLASMA CLEANING MACHINE BY GEOGRAPHIC REGION

- 12.1 Global Desktop Oxygen Plasma Cleaning Machine Market Size Forecast by Region
- 12.1.1 Global Desktop Oxygen Plasma Cleaning Machine Forecast by Region (2025-2030)
- 12.1.2 Global Desktop Oxygen Plasma Cleaning Machine Annual Revenue Forecast by Region (2025-2030)
- 12.2 Americas Forecast by Country (2025-2030)
- 12.3 APAC Forecast by Region (2025-2030)
- 12.4 Europe Forecast by Country (2025-2030)
- 12.5 Middle East & Africa Forecast by Country (2025-2030)
- 12.6 Global Desktop Oxygen Plasma Cleaning Machine Forecast by Type (2025-2030)
- 12.7 Global Desktop Oxygen Plasma Cleaning Machine Forecast by Application (2025-2030)

#### 13 KEY PLAYERS ANALYSIS

13.1 Nordson MARCH



- 13.1.1 Nordson MARCH Company Information
- 13.1.2 Nordson MARCH Desktop Oxygen Plasma Cleaning Machine Product Portfolios and Specifications
- 13.1.3 Nordson MARCH Desktop Oxygen Plasma Cleaning Machine Sales, Revenue, Price and Gross Margin (2019-2024)
- 13.1.4 Nordson MARCH Main Business Overview
- 13.1.5 Nordson MARCH Latest Developments
- 13.2 Plasmatreat
  - 13.2.1 Plasmatreat Company Information
- 13.2.2 Plasmatreat Desktop Oxygen Plasma Cleaning Machine Product Portfolios and Specifications
- 13.2.3 Plasmatreat Desktop Oxygen Plasma Cleaning Machine Sales, Revenue, Price and Gross Margin (2019-2024)
  - 13.2.4 Plasmatreat Main Business Overview
  - 13.2.5 Plasmatreat Latest Developments
- 13.3 Bdtronic
  - 13.3.1 Bdtronic Company Information
- 13.3.2 Bdtronic Desktop Oxygen Plasma Cleaning Machine Product Portfolios and Specifications
- 13.3.3 Bdtronic Desktop Oxygen Plasma Cleaning Machine Sales, Revenue, Price and Gross Margin (2019-2024)
  - 13.3.4 Bdtronic Main Business Overview
  - 13.3.5 Bdtronic Latest Developments
- 13.4 Panasonic
  - 13.4.1 Panasonic Company Information
- 13.4.2 Panasonic Desktop Oxygen Plasma Cleaning Machine Product Portfolios and Specifications
- 13.4.3 Panasonic Desktop Oxygen Plasma Cleaning Machine Sales, Revenue, Price and Gross Margin (2019-2024)
  - 13.4.4 Panasonic Main Business Overview
  - 13.4.5 Panasonic Latest Developments
- 13.5 PVA TePla
  - 13.5.1 PVA TePla Company Information
- 13.5.2 PVA TePla Desktop Oxygen Plasma Cleaning Machine Product Portfolios and Specifications
- 13.5.3 PVA TePla Desktop Oxygen Plasma Cleaning Machine Sales, Revenue, Price and Gross Margin (2019-2024)
  - 13.5.4 PVA TePla Main Business Overview
  - 13.5.5 PVA TePla Latest Developments



- 13.6 Diener Electronic
  - 13.6.1 Diener Electronic Company Information
- 13.6.2 Diener Electronic Desktop Oxygen Plasma Cleaning Machine Product Portfolios and Specifications
- 13.6.3 Diener Electronic Desktop Oxygen Plasma Cleaning Machine Sales, Revenue, Price and Gross Margin (2019-2024)
  - 13.6.4 Diener Electronic Main Business Overview
  - 13.6.5 Diener Electronic Latest Developments
- 13.7 Vision Semicon
  - 13.7.1 Vision Semicon Company Information
- 13.7.2 Vision Semicon Desktop Oxygen Plasma Cleaning Machine Product Portfolios and Specifications
- 13.7.3 Vision Semicon Desktop Oxygen Plasma Cleaning Machine Sales, Revenue, Price and Gross Margin (2019-2024)
  - 13.7.4 Vision Semicon Main Business Overview
  - 13.7.5 Vision Semicon Latest Developments
- 13.8 Samco
- 13.8.1 Samco Company Information
- 13.8.2 Samco Desktop Oxygen Plasma Cleaning Machine Product Portfolios and Specifications
- 13.8.3 Samco Desktop Oxygen Plasma Cleaning Machine Sales, Revenue, Price and Gross Margin (2019-2024)
  - 13.8.4 Samco Main Business Overview
  - 13.8.5 Samco Latest Developments
- 13.9 Tantec
  - 13.9.1 Tantec Company Information
- 13.9.2 Tantec Desktop Oxygen Plasma Cleaning Machine Product Portfolios and Specifications
- 13.9.3 Tantec Desktop Oxygen Plasma Cleaning Machine Sales, Revenue, Price and Gross Margin (2019-2024)
  - 13.9.4 Tantec Main Business Overview
  - 13.9.5 Tantec Latest Developments
- 13.10 SCI Automation
  - 13.10.1 SCI Automation Company Information
- 13.10.2 SCI Automation Desktop Oxygen Plasma Cleaning Machine Product Portfolios and Specifications
- 13.10.3 SCI Automation Desktop Oxygen Plasma Cleaning Machine Sales, Revenue, Price and Gross Margin (2019-2024)
  - 13.10.4 SCI Automation Main Business Overview



- 13.10.5 SCI Automation Latest Developments
- 13.11 PINK GmbH Thermosysteme
  - 13.11.1 PINK GmbH Thermosysteme Company Information
- 13.11.2 PINK GmbH Thermosysteme Desktop Oxygen Plasma Cleaning Machine Product Portfolios and Specifications
- 13.11.3 PINK GmbH Thermosysteme Desktop Oxygen Plasma Cleaning Machine Sales, Revenue, Price and Gross Margin (2019-2024)
  - 13.11.4 PINK GmbH Thermosysteme Main Business Overview
  - 13.11.5 PINK GmbH Thermosysteme Latest Developments
- 13.12 Plasma Etch
- 13.12.1 Plasma Etch Company Information
- 13.12.2 Plasma Etch Desktop Oxygen Plasma Cleaning Machine Product Portfolios and Specifications
- 13.12.3 Plasma Etch Desktop Oxygen Plasma Cleaning Machine Sales, Revenue, Price and Gross Margin (2019-2024)
  - 13.12.4 Plasma Etch Main Business Overview
  - 13.12.5 Plasma Etch Latest Developments
- 13.13 Naen Tech
  - 13.13.1 Naen Tech Company Information
- 13.13.2 Naen Tech Desktop Oxygen Plasma Cleaning Machine Product Portfolios and Specifications
- 13.13.3 Naen Tech Desktop Oxygen Plasma Cleaning Machine Sales, Revenue, Price and Gross Margin (2019-2024)
  - 13.13.4 Naen Tech Main Business Overview
  - 13.13.5 Naen Tech Latest Developments
- 13.14 PLAUX
  - 13.14.1 PLAUX Company Information
- 13.14.2 PLAUX Desktop Oxygen Plasma Cleaning Machine Product Portfolios and Specifications
- 13.14.3 PLAUX Desktop Oxygen Plasma Cleaning Machine Sales, Revenue, Price and Gross Margin (2019-2024)
  - 13.14.4 PLAUX Main Business Overview
  - 13.14.5 PLAUX Latest Developments
- 13.15 Plutovac
  - 13.15.1 Plutovac Company Information
- 13.15.2 Plutovac Desktop Oxygen Plasma Cleaning Machine Product Portfolios and Specifications
- 13.15.3 Plutovac Desktop Oxygen Plasma Cleaning Machine Sales, Revenue, Price and Gross Margin (2019-2024)



- 13.15.4 Plutovac Main Business Overview
- 13.15.5 Plutovac Latest Developments
- 13.16 GermanTech
  - 13.16.1 GermanTech Company Information
- 13.16.2 GermanTech Desktop Oxygen Plasma Cleaning Machine Product Portfolios and Specifications
- 13.16.3 GermanTech Desktop Oxygen Plasma Cleaning Machine Sales, Revenue, Price and Gross Margin (2019-2024)
  - 13.16.4 GermanTech Main Business Overview
  - 13.16.5 GermanTech Latest Developments
- 13.17 Shenzhen Jiaan Technology
  - 13.17.1 Shenzhen Jiaan Technology Company Information
- 13.17.2 Shenzhen Jiaan Technology Desktop Oxygen Plasma Cleaning Machine Product Portfolios and Specifications
- 13.17.3 Shenzhen Jiaan Technology Desktop Oxygen Plasma Cleaning Machine Sales, Revenue, Price and Gross Margin (2019-2024)
  - 13.17.4 Shenzhen Jiaan Technology Main Business Overview
  - 13.17.5 Shenzhen Jiaan Technology Latest Developments

#### 14 RESEARCH FINDINGS AND CONCLUSION



#### **List Of Tables**

#### LIST OF TABLES

Table 1. Desktop Oxygen Plasma Cleaning Machine Annual Sales CAGR by Geographic Region (2019, 2023 & 2030) & (\$ millions)

Table 2. Desktop Oxygen Plasma Cleaning Machine Annual Sales CAGR by Country/Region (2019, 2023 & 2030) & (\$ millions)

Table 3. Major Players of Automatic Switching

Table 4. Major Players of Manual Switching

Table 5. Global Desktop Oxygen Plasma Cleaning Machine Sales by Type (2019-2024) & (K Units)

Table 6. Global Desktop Oxygen Plasma Cleaning Machine Sales Market Share by Type (2019-2024)

Table 7. Global Desktop Oxygen Plasma Cleaning Machine Revenue by Type (2019-2024) & (\$ million)

Table 8. Global Desktop Oxygen Plasma Cleaning Machine Revenue Market Share by Type (2019-2024)

Table 9. Global Desktop Oxygen Plasma Cleaning Machine Sale Price by Type (2019-2024) & (US\$/Unit)

Table 10. Global Desktop Oxygen Plasma Cleaning Machine Sale by Application (2019-2024) & (K Units)

Table 11. Global Desktop Oxygen Plasma Cleaning Machine Sale Market Share by Application (2019-2024)

Table 12. Global Desktop Oxygen Plasma Cleaning Machine Revenue by Application (2019-2024) & (\$ million)

Table 13. Global Desktop Oxygen Plasma Cleaning Machine Revenue Market Share by Application (2019-2024)

Table 14. Global Desktop Oxygen Plasma Cleaning Machine Sale Price by Application (2019-2024) & (US\$/Unit)

Table 15. Global Desktop Oxygen Plasma Cleaning Machine Sales by Company (2019-2024) & (K Units)

Table 16. Global Desktop Oxygen Plasma Cleaning Machine Sales Market Share by Company (2019-2024)

Table 17. Global Desktop Oxygen Plasma Cleaning Machine Revenue by Company (2019-2024) & (\$ millions)

Table 18. Global Desktop Oxygen Plasma Cleaning Machine Revenue Market Share by Company (2019-2024)

Table 19. Global Desktop Oxygen Plasma Cleaning Machine Sale Price by Company



(2019-2024) & (US\$/Unit)

Table 20. Key Manufacturers Desktop Oxygen Plasma Cleaning Machine Producing Area Distribution and Sales Area

Table 21. Players Desktop Oxygen Plasma Cleaning Machine Products Offered

Table 22. Desktop Oxygen Plasma Cleaning Machine Concentration Ratio (CR3, CR5 and CR10) & (2019-2024)

Table 23. New Products and Potential Entrants

Table 24. Market M&A Activity & Strategy

Table 25. Global Desktop Oxygen Plasma Cleaning Machine Sales by Geographic Region (2019-2024) & (K Units)

Table 26. Global Desktop Oxygen Plasma Cleaning Machine Sales Market Share Geographic Region (2019-2024)

Table 27. Global Desktop Oxygen Plasma Cleaning Machine Revenue by Geographic Region (2019-2024) & (\$ millions)

Table 28. Global Desktop Oxygen Plasma Cleaning Machine Revenue Market Share by Geographic Region (2019-2024)

Table 29. Global Desktop Oxygen Plasma Cleaning Machine Sales by Country/Region (2019-2024) & (K Units)

Table 30. Global Desktop Oxygen Plasma Cleaning Machine Sales Market Share by Country/Region (2019-2024)

Table 31. Global Desktop Oxygen Plasma Cleaning Machine Revenue by Country/Region (2019-2024) & (\$ millions)

Table 32. Global Desktop Oxygen Plasma Cleaning Machine Revenue Market Share by Country/Region (2019-2024)

Table 33. Americas Desktop Oxygen Plasma Cleaning Machine Sales by Country (2019-2024) & (K Units)

Table 34. Americas Desktop Oxygen Plasma Cleaning Machine Sales Market Share by Country (2019-2024)

Table 35. Americas Desktop Oxygen Plasma Cleaning Machine Revenue by Country (2019-2024) & (\$ millions)

Table 36. Americas Desktop Oxygen Plasma Cleaning Machine Sales by Type (2019-2024) & (K Units)

Table 37. Americas Desktop Oxygen Plasma Cleaning Machine Sales by Application (2019-2024) & (K Units)

Table 38. APAC Desktop Oxygen Plasma Cleaning Machine Sales by Region (2019-2024) & (K Units)

Table 39. APAC Desktop Oxygen Plasma Cleaning Machine Sales Market Share by Region (2019-2024)

Table 40. APAC Desktop Oxygen Plasma Cleaning Machine Revenue by Region



(2019-2024) & (\$ millions)

Table 41. APAC Desktop Oxygen Plasma Cleaning Machine Sales by Type (2019-2024) & (K Units)

Table 42. APAC Desktop Oxygen Plasma Cleaning Machine Sales by Application (2019-2024) & (K Units)

Table 43. Europe Desktop Oxygen Plasma Cleaning Machine Sales by Country (2019-2024) & (K Units)

Table 44. Europe Desktop Oxygen Plasma Cleaning Machine Revenue by Country (2019-2024) & (\$ millions)

Table 45. Europe Desktop Oxygen Plasma Cleaning Machine Sales by Type (2019-2024) & (K Units)

Table 46. Europe Desktop Oxygen Plasma Cleaning Machine Sales by Application (2019-2024) & (K Units)

Table 47. Middle East & Africa Desktop Oxygen Plasma Cleaning Machine Sales by Country (2019-2024) & (K Units)

Table 48. Middle East & Africa Desktop Oxygen Plasma Cleaning Machine Revenue Market Share by Country (2019-2024)

Table 49. Middle East & Africa Desktop Oxygen Plasma Cleaning Machine Sales by Type (2019-2024) & (K Units)

Table 50. Middle East & Africa Desktop Oxygen Plasma Cleaning Machine Sales by Application (2019-2024) & (K Units)

Table 51. Key Market Drivers & Growth Opportunities of Desktop Oxygen Plasma Cleaning Machine

Table 52. Key Market Challenges & Risks of Desktop Oxygen Plasma Cleaning Machine

Table 53. Key Industry Trends of Desktop Oxygen Plasma Cleaning Machine

Table 54. Desktop Oxygen Plasma Cleaning Machine Raw Material

Table 55. Key Suppliers of Raw Materials

Table 56. Desktop Oxygen Plasma Cleaning Machine Distributors List

Table 57. Desktop Oxygen Plasma Cleaning Machine Customer List

Table 58. Global Desktop Oxygen Plasma Cleaning Machine Sales Forecast by Region (2025-2030) & (K Units)

Table 59. Global Desktop Oxygen Plasma Cleaning Machine Revenue Forecast by Region (2025-2030) & (\$ millions)

Table 60. Americas Desktop Oxygen Plasma Cleaning Machine Sales Forecast by Country (2025-2030) & (K Units)

Table 61. Americas Desktop Oxygen Plasma Cleaning Machine Annual Revenue Forecast by Country (2025-2030) & (\$ millions)

Table 62. APAC Desktop Oxygen Plasma Cleaning Machine Sales Forecast by Region



(2025-2030) & (K Units)

Table 63. APAC Desktop Oxygen Plasma Cleaning Machine Annual Revenue Forecast by Region (2025-2030) & (\$ millions)

Table 64. Europe Desktop Oxygen Plasma Cleaning Machine Sales Forecast by Country (2025-2030) & (K Units)

Table 65. Europe Desktop Oxygen Plasma Cleaning Machine Revenue Forecast by Country (2025-2030) & (\$ millions)

Table 66. Middle East & Africa Desktop Oxygen Plasma Cleaning Machine Sales Forecast by Country (2025-2030) & (K Units)

Table 67. Middle East & Africa Desktop Oxygen Plasma Cleaning Machine Revenue Forecast by Country (2025-2030) & (\$ millions)

Table 68. Global Desktop Oxygen Plasma Cleaning Machine Sales Forecast by Type (2025-2030) & (K Units)

Table 69. Global Desktop Oxygen Plasma Cleaning Machine Revenue Forecast by Type (2025-2030) & (\$ millions)

Table 70. Global Desktop Oxygen Plasma Cleaning Machine Sales Forecast by Application (2025-2030) & (K Units)

Table 71. Global Desktop Oxygen Plasma Cleaning Machine Revenue Forecast by Application (2025-2030) & (\$ millions)

Table 72. Nordson MARCH Basic Information, Desktop Oxygen Plasma Cleaning Machine Manufacturing Base, Sales Area and Its Competitors

Table 73. Nordson MARCH Desktop Oxygen Plasma Cleaning Machine Product Portfolios and Specifications

Table 74. Nordson MARCH Desktop Oxygen Plasma Cleaning Machine Sales (K Units),

Revenue (\$ Million), Price (US\$/Unit) and Gross Margin (2019-2024)

Table 75. Nordson MARCH Main Business

Table 76. Nordson MARCH Latest Developments

Table 77. Plasmatreat Basic Information, Desktop Oxygen Plasma Cleaning Machine Manufacturing Base, Sales Area and Its Competitors

Table 78. Plasmatreat Desktop Oxygen Plasma Cleaning Machine Product Portfolios and Specifications

Table 79. Plasmatreat Desktop Oxygen Plasma Cleaning Machine Sales (K Units),

Revenue (\$ Million), Price (US\$/Unit) and Gross Margin (2019-2024)

Table 80. Plasmatreat Main Business

Table 81. Plasmatreat Latest Developments

Table 82. Bdtronic Basic Information, Desktop Oxygen Plasma Cleaning Machine Manufacturing Base, Sales Area and Its Competitors

Table 83. Bdtronic Desktop Oxygen Plasma Cleaning Machine Product Portfolios and Specifications



Table 84. Bdtronic Desktop Oxygen Plasma Cleaning Machine Sales (K Units),

Revenue (\$ Million), Price (US\$/Unit) and Gross Margin (2019-2024)

Table 85. Bdtronic Main Business

Table 86. Bdtronic Latest Developments

Table 87. Panasonic Basic Information, Desktop Oxygen Plasma Cleaning Machine

Manufacturing Base, Sales Area and Its Competitors

Table 88. Panasonic Desktop Oxygen Plasma Cleaning Machine Product Portfolios and Specifications

Table 89. Panasonic Desktop Oxygen Plasma Cleaning Machine Sales (K Units),

Revenue (\$ Million), Price (US\$/Unit) and Gross Margin (2019-2024)

Table 90. Panasonic Main Business

Table 91. Panasonic Latest Developments

Table 92. PVA TePla Basic Information, Desktop Oxygen Plasma Cleaning Machine

Manufacturing Base, Sales Area and Its Competitors

Table 93. PVA TePla Desktop Oxygen Plasma Cleaning Machine Product Portfolios and Specifications

Table 94. PVA TePla Desktop Oxygen Plasma Cleaning Machine Sales (K Units),

Revenue (\$ Million), Price (US\$/Unit) and Gross Margin (2019-2024)

Table 95. PVA TePla Main Business

Table 96. PVA TePla Latest Developments

Table 97. Diener Electronic Basic Information, Desktop Oxygen Plasma Cleaning

Machine Manufacturing Base, Sales Area and Its Competitors

Table 98. Diener Electronic Desktop Oxygen Plasma Cleaning Machine Product

Portfolios and Specifications

Table 99. Diener Electronic Desktop Oxygen Plasma Cleaning Machine Sales (K Units),

Revenue (\$ Million), Price (US\$/Unit) and Gross Margin (2019-2024)

Table 100. Diener Electronic Main Business

Table 101. Diener Electronic Latest Developments

Table 102. Vision Semicon Basic Information, Desktop Oxygen Plasma Cleaning

Machine Manufacturing Base, Sales Area and Its Competitors

Table 103. Vision Semicon Desktop Oxygen Plasma Cleaning Machine Product

Portfolios and Specifications

Table 104. Vision Semicon Desktop Oxygen Plasma Cleaning Machine Sales (K Units),

Revenue (\$ Million), Price (US\$/Unit) and Gross Margin (2019-2024)

Table 105. Vision Semicon Main Business

Table 106. Vision Semicon Latest Developments

Table 107. Samco Basic Information, Desktop Oxygen Plasma Cleaning Machine

Manufacturing Base, Sales Area and Its Competitors

Table 108. Samco Desktop Oxygen Plasma Cleaning Machine Product Portfolios and



#### **Specifications**

Table 109. Samco Desktop Oxygen Plasma Cleaning Machine Sales (K Units),

Revenue (\$ Million), Price (US\$/Unit) and Gross Margin (2019-2024)

Table 110. Samco Main Business

Table 111. Samco Latest Developments

Table 112. Tantec Basic Information, Desktop Oxygen Plasma Cleaning Machine

Manufacturing Base, Sales Area and Its Competitors

Table 113. Tantec Desktop Oxygen Plasma Cleaning Machine Product Portfolios and Specifications

Table 114. Tantec Desktop Oxygen Plasma Cleaning Machine Sales (K Units),

Revenue (\$ Million), Price (US\$/Unit) and Gross Margin (2019-2024)

Table 115. Tantec Main Business

Table 116. Tantec Latest Developments

Table 117. SCI Automation Basic Information, Desktop Oxygen Plasma Cleaning

Machine Manufacturing Base, Sales Area and Its Competitors

Table 118. SCI Automation Desktop Oxygen Plasma Cleaning Machine Product

Portfolios and Specifications

Table 119. SCI Automation Desktop Oxygen Plasma Cleaning Machine Sales (K Units),

Revenue (\$ Million), Price (US\$/Unit) and Gross Margin (2019-2024)

Table 120. SCI Automation Main Business

Table 121. SCI Automation Latest Developments

Table 122. PINK GmbH Thermosysteme Basic Information, Desktop Oxygen Plasma

Cleaning Machine Manufacturing Base, Sales Area and Its Competitors

Table 123. PINK GmbH Thermosysteme Desktop Oxygen Plasma Cleaning Machine

Product Portfolios and Specifications

Table 124. PINK GmbH Thermosysteme Desktop Oxygen Plasma Cleaning Machine

Sales (K Units), Revenue (\$ Million), Price (US\$/Unit) and Gross Margin (2019-2024)

Table 125. PINK GmbH Thermosysteme Main Business

Table 126. PINK GmbH Thermosysteme Latest Developments

Table 127. Plasma Etch Basic Information, Desktop Oxygen Plasma Cleaning Machine

Manufacturing Base, Sales Area and Its Competitors

Table 128. Plasma Etch Desktop Oxygen Plasma Cleaning Machine Product Portfolios

and Specifications

Table 129. Plasma Etch Desktop Oxygen Plasma Cleaning Machine Sales (K Units),

Revenue (\$ Million), Price (US\$/Unit) and Gross Margin (2019-2024)

Table 130. Plasma Etch Main Business

Table 131. Plasma Etch Latest Developments

Table 132. Naen Tech Basic Information, Desktop Oxygen Plasma Cleaning Machine

Manufacturing Base, Sales Area and Its Competitors



Table 133. Naen Tech Desktop Oxygen Plasma Cleaning Machine Product Portfolios and Specifications

Table 134. Naen Tech Desktop Oxygen Plasma Cleaning Machine Sales (K Units),

Revenue (\$ Million), Price (US\$/Unit) and Gross Margin (2019-2024)

Table 135. Naen Tech Main Business

Table 136. Naen Tech Latest Developments

Table 137. PLAUX Basic Information, Desktop Oxygen Plasma Cleaning Machine

Manufacturing Base, Sales Area and Its Competitors

Table 138. PLAUX Desktop Oxygen Plasma Cleaning Machine Product Portfolios and Specifications

Table 139. PLAUX Desktop Oxygen Plasma Cleaning Machine Sales (K Units),

Revenue (\$ Million), Price (US\$/Unit) and Gross Margin (2019-2024)

Table 140. PLAUX Main Business

Table 141. PLAUX Latest Developments

Table 142. Plutovac Basic Information, Desktop Oxygen Plasma Cleaning Machine

Manufacturing Base, Sales Area and Its Competitors

Table 143. Plutovac Desktop Oxygen Plasma Cleaning Machine Product Portfolios and Specifications

Table 144. Plutovac Desktop Oxygen Plasma Cleaning Machine Sales (K Units),

Revenue (\$ Million), Price (US\$/Unit) and Gross Margin (2019-2024)

Table 145. Plutovac Main Business

Table 146. Plutovac Latest Developments

Table 147. GermanTech Basic Information, Desktop Oxygen Plasma Cleaning Machine Manufacturing Base, Sales Area and Its Competitors

Table 148. GermanTech Desktop Oxygen Plasma Cleaning Machine Product Portfolios and Specifications

Table 149. GermanTech Desktop Oxygen Plasma Cleaning Machine Sales (K Units),

Revenue (\$ Million), Price (US\$/Unit) and Gross Margin (2019-2024)

Table 150. GermanTech Main Business

Table 151. GermanTech Latest Developments

Table 152. Shenzhen Jiaan Technology Basic Information, Desktop Oxygen Plasma

Cleaning Machine Manufacturing Base, Sales Area and Its Competitors

Table 153. Shenzhen Jiaan Technology Desktop Oxygen Plasma Cleaning Machine Product Portfolios and Specifications

Table 154. Shenzhen Jiaan Technology Desktop Oxygen Plasma Cleaning Machine

Sales (K Units), Revenue (\$ Million), Price (US\$/Unit) and Gross Margin (2019-2024)

Table 155. Shenzhen Jiaan Technology Main Business

Table 156. Shenzhen Jiaan Technology Latest Developments



### **List Of Figures**

#### LIST OF FIGURES

- Figure 1. Picture of Desktop Oxygen Plasma Cleaning Machine
- Figure 2. Desktop Oxygen Plasma Cleaning Machine Report Years Considered
- Figure 3. Research Objectives
- Figure 4. Research Methodology
- Figure 5. Research Process and Data Source
- Figure 6. Global Desktop Oxygen Plasma Cleaning Machine Sales Growth Rate 2019-2030 (K Units)
- Figure 7. Global Desktop Oxygen Plasma Cleaning Machine Revenue Growth Rate 2019-2030 (\$ millions)
- Figure 8. Desktop Oxygen Plasma Cleaning Machine Sales by Geographic Region (2019, 2023 & 2030) & (\$ millions)
- Figure 9. Desktop Oxygen Plasma Cleaning Machine Sales Market Share by Country/Region (2023)
- Figure 10. Desktop Oxygen Plasma Cleaning Machine Sales Market Share by Country/Region (2019, 2023 & 2030)
- Figure 11. Product Picture of Automatic Switching
- Figure 12. Product Picture of Manual Switching
- Figure 13. Global Desktop Oxygen Plasma Cleaning Machine Sales Market Share by Type in 2023
- Figure 14. Global Desktop Oxygen Plasma Cleaning Machine Revenue Market Share by Type (2019-2024)
- Figure 15. Desktop Oxygen Plasma Cleaning Machine Consumed in Electronics
- Figure 16. Global Desktop Oxygen Plasma Cleaning Machine Market: Electronics (2019-2024) & (K Units)
- Figure 17. Desktop Oxygen Plasma Cleaning Machine Consumed in Medical Instruments
- Figure 18. Global Desktop Oxygen Plasma Cleaning Machine Market: Medical Instruments (2019-2024) & (K Units)
- Figure 19. Desktop Oxygen Plasma Cleaning Machine Consumed in Material
- Figure 20. Global Desktop Oxygen Plasma Cleaning Machine Market: Material (2019-2024) & (K Units)
- Figure 21. Desktop Oxygen Plasma Cleaning Machine Consumed in Others
- Figure 22. Global Desktop Oxygen Plasma Cleaning Machine Market: Others (2019-2024) & (K Units)
- Figure 23. Global Desktop Oxygen Plasma Cleaning Machine Sale Market Share by



Application (2023)

Figure 24. Global Desktop Oxygen Plasma Cleaning Machine Revenue Market Share by Application in 2023

Figure 25. Desktop Oxygen Plasma Cleaning Machine Sales by Company in 2023 (K Units)

Figure 26. Global Desktop Oxygen Plasma Cleaning Machine Sales Market Share by Company in 2023

Figure 27. Desktop Oxygen Plasma Cleaning Machine Revenue by Company in 2023 (\$ millions)

Figure 28. Global Desktop Oxygen Plasma Cleaning Machine Revenue Market Share by Company in 2023

Figure 29. Global Desktop Oxygen Plasma Cleaning Machine Sales Market Share by Geographic Region (2019-2024)

Figure 30. Global Desktop Oxygen Plasma Cleaning Machine Revenue Market Share by Geographic Region in 2023

Figure 31. Americas Desktop Oxygen Plasma Cleaning Machine Sales 2019-2024 (K Units)

Figure 32. Americas Desktop Oxygen Plasma Cleaning Machine Revenue 2019-2024 (\$ millions)

Figure 33. APAC Desktop Oxygen Plasma Cleaning Machine Sales 2019-2024 (K Units)

Figure 34. APAC Desktop Oxygen Plasma Cleaning Machine Revenue 2019-2024 (\$ millions)

Figure 35. Europe Desktop Oxygen Plasma Cleaning Machine Sales 2019-2024 (K Units)

Figure 36. Europe Desktop Oxygen Plasma Cleaning Machine Revenue 2019-2024 (\$ millions)

Figure 37. Middle East & Africa Desktop Oxygen Plasma Cleaning Machine Sales 2019-2024 (K Units)

Figure 38. Middle East & Africa Desktop Oxygen Plasma Cleaning Machine Revenue 2019-2024 (\$ millions)

Figure 39. Americas Desktop Oxygen Plasma Cleaning Machine Sales Market Share by Country in 2023

Figure 40. Americas Desktop Oxygen Plasma Cleaning Machine Revenue Market Share by Country (2019-2024)

Figure 41. Americas Desktop Oxygen Plasma Cleaning Machine Sales Market Share by Type (2019-2024)

Figure 42. Americas Desktop Oxygen Plasma Cleaning Machine Sales Market Share by Application (2019-2024)



Figure 43. United States Desktop Oxygen Plasma Cleaning Machine Revenue Growth 2019-2024 (\$ millions)

Figure 44. Canada Desktop Oxygen Plasma Cleaning Machine Revenue Growth 2019-2024 (\$ millions)

Figure 45. Mexico Desktop Oxygen Plasma Cleaning Machine Revenue Growth 2019-2024 (\$ millions)

Figure 46. Brazil Desktop Oxygen Plasma Cleaning Machine Revenue Growth 2019-2024 (\$ millions)

Figure 47. APAC Desktop Oxygen Plasma Cleaning Machine Sales Market Share by Region in 2023

Figure 48. APAC Desktop Oxygen Plasma Cleaning Machine Revenue Market Share by Region (2019-2024)

Figure 49. APAC Desktop Oxygen Plasma Cleaning Machine Sales Market Share by Type (2019-2024)

Figure 50. APAC Desktop Oxygen Plasma Cleaning Machine Sales Market Share by Application (2019-2024)

Figure 51. China Desktop Oxygen Plasma Cleaning Machine Revenue Growth 2019-2024 (\$ millions)

Figure 52. Japan Desktop Oxygen Plasma Cleaning Machine Revenue Growth 2019-2024 (\$ millions)

Figure 53. South Korea Desktop Oxygen Plasma Cleaning Machine Revenue Growth 2019-2024 (\$ millions)

Figure 54. Southeast Asia Desktop Oxygen Plasma Cleaning Machine Revenue Growth 2019-2024 (\$ millions)

Figure 55. India Desktop Oxygen Plasma Cleaning Machine Revenue Growth 2019-2024 (\$ millions)

Figure 56. Australia Desktop Oxygen Plasma Cleaning Machine Revenue Growth 2019-2024 (\$ millions)

Figure 57. China Taiwan Desktop Oxygen Plasma Cleaning Machine Revenue Growth 2019-2024 (\$ millions)

Figure 58. Europe Desktop Oxygen Plasma Cleaning Machine Sales Market Share by Country in 2023

Figure 59. Europe Desktop Oxygen Plasma Cleaning Machine Revenue Market Share by Country (2019-2024)

Figure 60. Europe Desktop Oxygen Plasma Cleaning Machine Sales Market Share by Type (2019-2024)

Figure 61. Europe Desktop Oxygen Plasma Cleaning Machine Sales Market Share by Application (2019-2024)

Figure 62. Germany Desktop Oxygen Plasma Cleaning Machine Revenue Growth



2019-2024 (\$ millions)

Figure 63. France Desktop Oxygen Plasma Cleaning Machine Revenue Growth 2019-2024 (\$ millions)

Figure 64. UK Desktop Oxygen Plasma Cleaning Machine Revenue Growth 2019-2024 (\$ millions)

Figure 65. Italy Desktop Oxygen Plasma Cleaning Machine Revenue Growth 2019-2024 (\$ millions)

Figure 66. Russia Desktop Oxygen Plasma Cleaning Machine Revenue Growth 2019-2024 (\$ millions)

Figure 67. Middle East & Africa Desktop Oxygen Plasma Cleaning Machine Sales Market Share by Country (2019-2024)

Figure 68. Middle East & Africa Desktop Oxygen Plasma Cleaning Machine Sales Market Share by Type (2019-2024)

Figure 69. Middle East & Africa Desktop Oxygen Plasma Cleaning Machine Sales Market Share by Application (2019-2024)

Figure 70. Egypt Desktop Oxygen Plasma Cleaning Machine Revenue Growth 2019-2024 (\$ millions)

Figure 71. South Africa Desktop Oxygen Plasma Cleaning Machine Revenue Growth 2019-2024 (\$ millions)

Figure 72. Israel Desktop Oxygen Plasma Cleaning Machine Revenue Growth 2019-2024 (\$ millions)

Figure 73. Turkey Desktop Oxygen Plasma Cleaning Machine Revenue Growth 2019-2024 (\$ millions)

Figure 74. GCC Countries Desktop Oxygen Plasma Cleaning Machine Revenue Growth 2019-2024 (\$ millions)

Figure 75. Manufacturing Cost Structure Analysis of Desktop Oxygen Plasma Cleaning Machine in 2023

Figure 76. Manufacturing Process Analysis of Desktop Oxygen Plasma Cleaning Machine

Figure 77. Industry Chain Structure of Desktop Oxygen Plasma Cleaning Machine

Figure 78. Channels of Distribution

Figure 79. Global Desktop Oxygen Plasma Cleaning Machine Sales Market Forecast by Region (2025-2030)

Figure 80. Global Desktop Oxygen Plasma Cleaning Machine Revenue Market Share Forecast by Region (2025-2030)

Figure 81. Global Desktop Oxygen Plasma Cleaning Machine Sales Market Share Forecast by Type (2025-2030)

Figure 82. Global Desktop Oxygen Plasma Cleaning Machine Revenue Market Share Forecast by Type (2025-2030)



Figure 83. Global Desktop Oxygen Plasma Cleaning Machine Sales Market Share Forecast by Application (2025-2030)

Figure 84. Global Desktop Oxygen Plasma Cleaning Machine Revenue Market Share Forecast by Application (2025-2030)



#### I would like to order

Product name: Global Desktop Oxygen Plasma Cleaning Machine Market Growth 2024-2030

Product link: <a href="https://marketpublishers.com/r/GFEB50CB4844EN.html">https://marketpublishers.com/r/GFEB50CB4844EN.html</a>

Price: US\$ 3,660.00 (Single User License / Electronic Delivery)

If you want to order Corporate License or Hard Copy, please, contact our Customer

Service:

info@marketpublishers.com

### **Payment**

To pay by Credit Card (Visa, MasterCard, American Express, PayPal), please, click button on product page <a href="https://marketpublishers.com/r/GFEB50CB4844EN.html">https://marketpublishers.com/r/GFEB50CB4844EN.html</a>

To pay by Wire Transfer, please, fill in your contact details in the form below:

First name:	
Last name:	
Email:	
Company:	
Address:	
City:	
Zip code:	
Country:	
Tel:	
Fax:	
Your message:	
	**All fields are required
	Custumer signature

& Conditions at <a href="https://marketpublishers.com/docs/terms.html">https://marketpublishers.com/docs/terms.html</a>

Please, note that by ordering from marketpublishers.com you are agreeing to our Terms

To place an order via fax simply print this form, fill in the information below and fax the completed form to +44 20 7900 3970