

# Global Desktop and Built-in Microwave Oven Market Growth 2024-2030

https://marketpublishers.com/r/GC3EF76E70D9EN.html

Date: January 2024

Pages: 119

Price: US\$ 3,660.00 (Single User License)

ID: GC3EF76E70D9EN

### **Abstracts**

The report requires updating with new data and is sent in 48 hours after order is placed.

According to our LPI (LP Information) latest study, the global Desktop and Built-in Microwave Oven market size was valued at US\$ million in 2023. With growing demand in downstream market, the Desktop and Built-in Microwave Oven is forecast to a readjusted size of US\$ million by 2030 with a CAGR of % during review period.

The research report highlights the growth potential of the global Desktop and Built-in Microwave Oven market. Desktop and Built-in Microwave Oven are expected to show stable growth in the future market. However, product differentiation, reducing costs, and supply chain optimization remain crucial for the widespread adoption of Desktop and Built-in Microwave Oven. Market players need to invest in research and development, forge strategic partnerships, and align their offerings with evolving consumer preferences to capitalize on the immense opportunities presented by the Desktop and Built-in Microwave Oven market.

#### Key Features:

The report on Desktop and Built-in Microwave Oven market reflects various aspects and provide valuable insights into the industry.

Market Size and Growth: The research report provide an overview of the current size and growth of the Desktop and Built-in Microwave Oven market. It may include historical data, market segmentation by Type (e.g., Desktop, Built-in), and regional breakdowns.

Market Drivers and Challenges: The report can identify and analyse the factors driving



the growth of the Desktop and Built-in Microwave Oven market, such as government regulations, environmental concerns, technological advancements, and changing consumer preferences. It can also highlight the challenges faced by the industry, including infrastructure limitations, range anxiety, and high upfront costs.

Competitive Landscape: The research report provides analysis of the competitive landscape within the Desktop and Built-in Microwave Oven market. It includes profiles of key players, their market share, strategies, and product offerings. The report can also highlight emerging players and their potential impact on the market.

Technological Developments: The research report can delve into the latest technological developments in the Desktop and Built-in Microwave Oven industry. This include advancements in Desktop and Built-in Microwave Oven technology, Desktop and Built-in Microwave Oven new entrants, Desktop and Built-in Microwave Oven new investment, and other innovations that are shaping the future of Desktop and Built-in Microwave Oven.

Downstream Procumbent Preference: The report can shed light on customer procumbent behaviour and adoption trends in the Desktop and Built-in Microwave Oven market. It includes factors influencing customer ' purchasing decisions, preferences for Desktop and Built-in Microwave Oven product.

Government Policies and Incentives: The research report analyse the impact of government policies and incentives on the Desktop and Built-in Microwave Oven market. This may include an assessment of regulatory frameworks, subsidies, tax incentives, and other measures aimed at promoting Desktop and Built-in Microwave Oven market. The report also evaluates the effectiveness of these policies in driving market growth.

Environmental Impact and Sustainability: The research report assess the environmental impact and sustainability aspects of the Desktop and Built-in Microwave Oven market.

Market Forecasts and Future Outlook: Based on the analysis conducted, the research report provide market forecasts and outlook for the Desktop and Built-in Microwave Oven industry. This includes projections of market size, growth rates, regional trends, and predictions on technological advancements and policy developments.

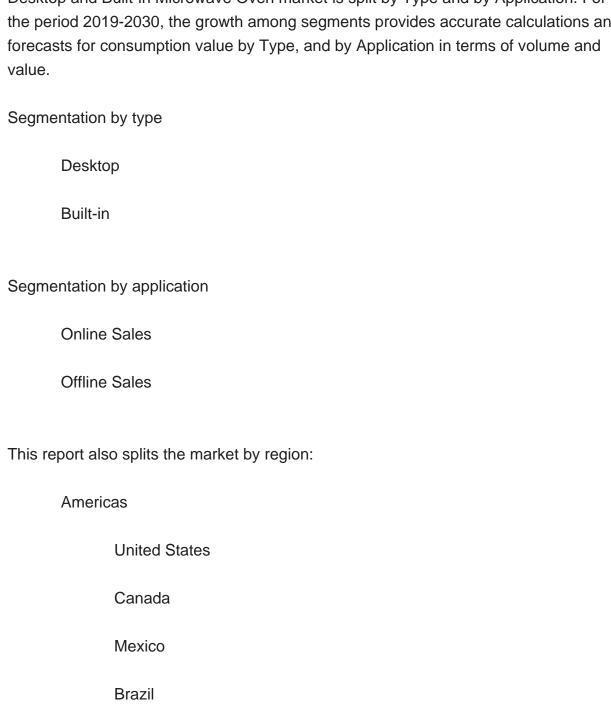
Recommendations and Opportunities: The report conclude with recommendations for industry stakeholders, policymakers, and investors. It highlights potential opportunities



for market players to capitalize on emerging trends, overcome challenges, and contribute to the growth and development of the Desktop and Built-in Microwave Oven market.

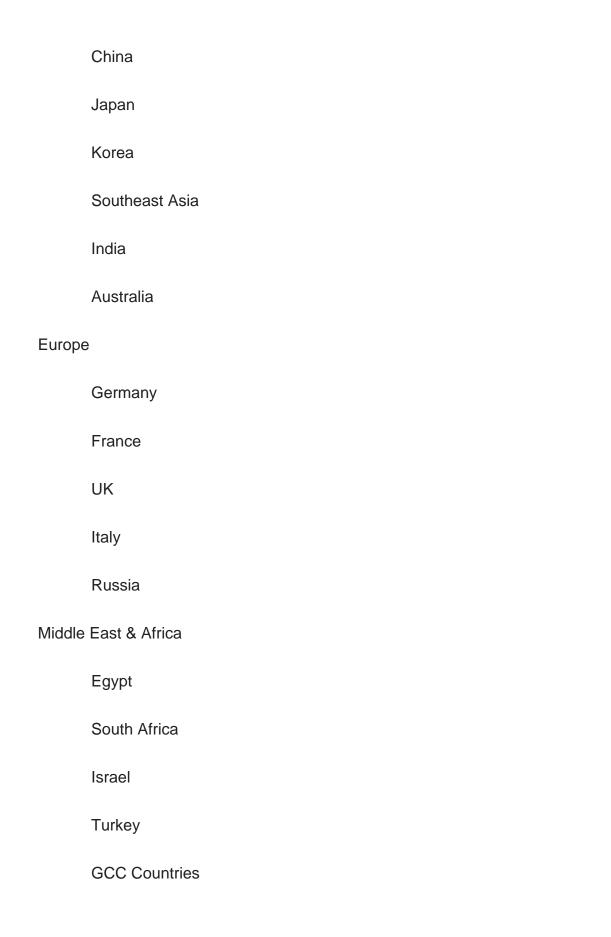
#### Market Segmentation:

Desktop and Built-in Microwave Oven market is split by Type and by Application. For the period 2019-2030, the growth among segments provides accurate calculations and



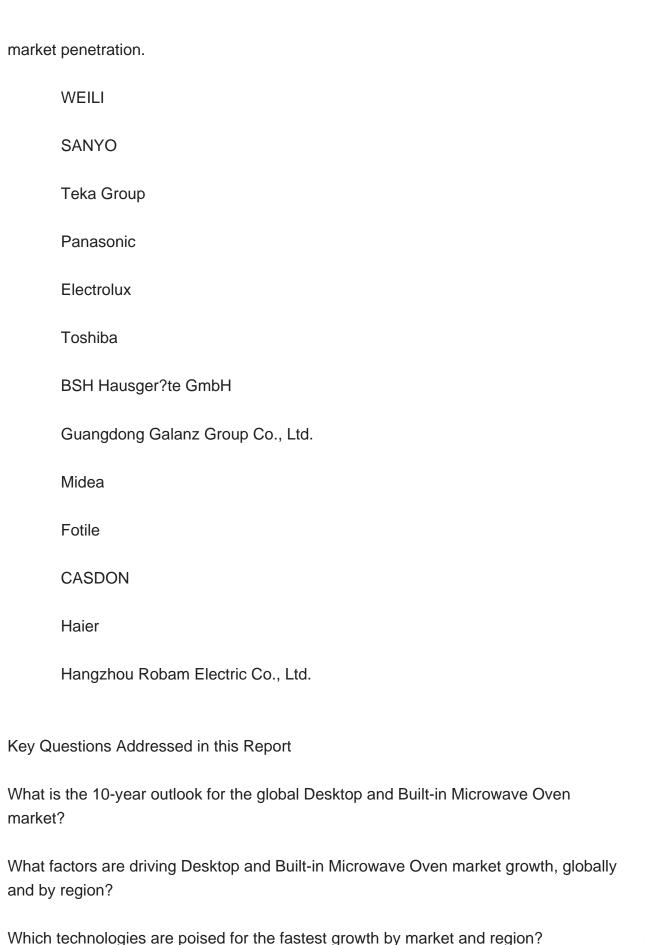
**APAC** 





The below companies that are profiled have been selected based on inputs gathered from primary experts and analyzing the company's coverage, product portfolio, its







How do Desktop and Built-in Microwave Oven market opportunities vary by end market size?

How does Desktop and Built-in Microwave Oven break out type, application?



#### **Contents**

#### 1 SCOPE OF THE REPORT

- 1.1 Market Introduction
- 1.2 Years Considered
- 1.3 Research Objectives
- 1.4 Market Research Methodology
- 1.5 Research Process and Data Source
- 1.6 Economic Indicators
- 1.7 Currency Considered
- 1.8 Market Estimation Caveats

#### **2 EXECUTIVE SUMMARY**

- 2.1 World Market Overview
  - 2.1.1 Global Desktop and Built-in Microwave Oven Annual Sales 2019-2030
- 2.1.2 World Current & Future Analysis for Desktop and Built-in Microwave Oven by Geographic Region, 2019, 2023 & 2030
- 2.1.3 World Current & Future Analysis for Desktop and Built-in Microwave Oven by Country/Region, 2019, 2023 & 2030
- 2.2 Desktop and Built-in Microwave Oven Segment by Type
  - 2.2.1 Desktop
  - 2.2.2 Built-in
- 2.3 Desktop and Built-in Microwave Oven Sales by Type
- 2.3.1 Global Desktop and Built-in Microwave Oven Sales Market Share by Type (2019-2024)
- 2.3.2 Global Desktop and Built-in Microwave Oven Revenue and Market Share by Type (2019-2024)
  - 2.3.3 Global Desktop and Built-in Microwave Oven Sale Price by Type (2019-2024)
- 2.4 Desktop and Built-in Microwave Oven Segment by Application
  - 2.4.1 Online Sales
  - 2.4.2 Offline Sales
- 2.5 Desktop and Built-in Microwave Oven Sales by Application
- 2.5.1 Global Desktop and Built-in Microwave Oven Sale Market Share by Application (2019-2024)
- 2.5.2 Global Desktop and Built-in Microwave Oven Revenue and Market Share by Application (2019-2024)
- 2.5.3 Global Desktop and Built-in Microwave Oven Sale Price by Application



(2019-2024)

#### 3 GLOBAL DESKTOP AND BUILT-IN MICROWAVE OVEN BY COMPANY

- 3.1 Global Desktop and Built-in Microwave Oven Breakdown Data by Company
- 3.1.1 Global Desktop and Built-in Microwave Oven Annual Sales by Company (2019-2024)
- 3.1.2 Global Desktop and Built-in Microwave Oven Sales Market Share by Company (2019-2024)
- 3.2 Global Desktop and Built-in Microwave Oven Annual Revenue by Company (2019-2024)
  - 3.2.1 Global Desktop and Built-in Microwave Oven Revenue by Company (2019-2024)
- 3.2.2 Global Desktop and Built-in Microwave Oven Revenue Market Share by Company (2019-2024)
- 3.3 Global Desktop and Built-in Microwave Oven Sale Price by Company
- 3.4 Key Manufacturers Desktop and Built-in Microwave Oven Producing Area Distribution, Sales Area, Product Type
- 3.4.1 Key Manufacturers Desktop and Built-in Microwave Oven Product Location Distribution
- 3.4.2 Players Desktop and Built-in Microwave Oven Products Offered
- 3.5 Market Concentration Rate Analysis
  - 3.5.1 Competition Landscape Analysis
  - 3.5.2 Concentration Ratio (CR3, CR5 and CR10) & (2019-2024)
- 3.6 New Products and Potential Entrants
- 3.7 Mergers & Acquisitions, Expansion

# 4 WORLD HISTORIC REVIEW FOR DESKTOP AND BUILT-IN MICROWAVE OVEN BY GEOGRAPHIC REGION

- 4.1 World Historic Desktop and Built-in Microwave Oven Market Size by Geographic Region (2019-2024)
- 4.1.1 Global Desktop and Built-in Microwave Oven Annual Sales by Geographic Region (2019-2024)
- 4.1.2 Global Desktop and Built-in Microwave Oven Annual Revenue by Geographic Region (2019-2024)
- 4.2 World Historic Desktop and Built-in Microwave Oven Market Size by Country/Region (2019-2024)
- 4.2.1 Global Desktop and Built-in Microwave Oven Annual Sales by Country/Region (2019-2024)



- 4.2.2 Global Desktop and Built-in Microwave Oven Annual Revenue by Country/Region (2019-2024)
- 4.3 Americas Desktop and Built-in Microwave Oven Sales Growth
- 4.4 APAC Desktop and Built-in Microwave Oven Sales Growth
- 4.5 Europe Desktop and Built-in Microwave Oven Sales Growth
- 4.6 Middle East & Africa Desktop and Built-in Microwave Oven Sales Growth

#### **5 AMERICAS**

- 5.1 Americas Desktop and Built-in Microwave Oven Sales by Country
  - 5.1.1 Americas Desktop and Built-in Microwave Oven Sales by Country (2019-2024)
- 5.1.2 Americas Desktop and Built-in Microwave Oven Revenue by Country (2019-2024)
- 5.2 Americas Desktop and Built-in Microwave Oven Sales by Type
- 5.3 Americas Desktop and Built-in Microwave Oven Sales by Application
- 5.4 United States
- 5.5 Canada
- 5.6 Mexico
- 5.7 Brazil

#### 6 APAC

- 6.1 APAC Desktop and Built-in Microwave Oven Sales by Region
- 6.1.1 APAC Desktop and Built-in Microwave Oven Sales by Region (2019-2024)
- 6.1.2 APAC Desktop and Built-in Microwave Oven Revenue by Region (2019-2024)
- 6.2 APAC Desktop and Built-in Microwave Oven Sales by Type
- 6.3 APAC Desktop and Built-in Microwave Oven Sales by Application
- 6.4 China
- 6.5 Japan
- 6.6 South Korea
- 6.7 Southeast Asia
- 6.8 India
- 6.9 Australia
- 6.10 China Taiwan

#### **7 EUROPE**

- 7.1 Europe Desktop and Built-in Microwave Oven by Country
  - 7.1.1 Europe Desktop and Built-in Microwave Oven Sales by Country (2019-2024)



- 7.1.2 Europe Desktop and Built-in Microwave Oven Revenue by Country (2019-2024)
- 7.2 Europe Desktop and Built-in Microwave Oven Sales by Type
- 7.3 Europe Desktop and Built-in Microwave Oven Sales by Application
- 7.4 Germany
- 7.5 France
- 7.6 UK
- 7.7 Italy
- 7.8 Russia

#### **8 MIDDLE EAST & AFRICA**

- 8.1 Middle East & Africa Desktop and Built-in Microwave Oven by Country
- 8.1.1 Middle East & Africa Desktop and Built-in Microwave Oven Sales by Country (2019-2024)
- 8.1.2 Middle East & Africa Desktop and Built-in Microwave Oven Revenue by Country (2019-2024)
- 8.2 Middle East & Africa Desktop and Built-in Microwave Oven Sales by Type
- 8.3 Middle East & Africa Desktop and Built-in Microwave Oven Sales by Application
- 8.4 Egypt
- 8.5 South Africa
- 8.6 Israel
- 8.7 Turkey
- 8.8 GCC Countries

#### 9 MARKET DRIVERS, CHALLENGES AND TRENDS

- 9.1 Market Drivers & Growth Opportunities
- 9.2 Market Challenges & Risks
- 9.3 Industry Trends

#### 10 MANUFACTURING COST STRUCTURE ANALYSIS

- 10.1 Raw Material and Suppliers
- 10.2 Manufacturing Cost Structure Analysis of Desktop and Built-in Microwave Oven
- 10.3 Manufacturing Process Analysis of Desktop and Built-in Microwave Oven
- 10.4 Industry Chain Structure of Desktop and Built-in Microwave Oven

#### 11 MARKETING, DISTRIBUTORS AND CUSTOMER



- 11.1 Sales Channel
  - 11.1.1 Direct Channels
  - 11.1.2 Indirect Channels
- 11.2 Desktop and Built-in Microwave Oven Distributors
- 11.3 Desktop and Built-in Microwave Oven Customer

# 12 WORLD FORECAST REVIEW FOR DESKTOP AND BUILT-IN MICROWAVE OVEN BY GEOGRAPHIC REGION

- 12.1 Global Desktop and Built-in Microwave Oven Market Size Forecast by Region
  - 12.1.1 Global Desktop and Built-in Microwave Oven Forecast by Region (2025-2030)
- 12.1.2 Global Desktop and Built-in Microwave Oven Annual Revenue Forecast by Region (2025-2030)
- 12.2 Americas Forecast by Country
- 12.3 APAC Forecast by Region
- 12.4 Europe Forecast by Country
- 12.5 Middle East & Africa Forecast by Country
- 12.6 Global Desktop and Built-in Microwave Oven Forecast by Type
- 12.7 Global Desktop and Built-in Microwave Oven Forecast by Application

#### 13 KEY PLAYERS ANALYSIS

- 13.1 WEILI
  - 13.1.1 WEILI Company Information
- 13.1.2 WEILI Desktop and Built-in Microwave Oven Product Portfolios and Specifications
- 13.1.3 WEILI Desktop and Built-in Microwave Oven Sales, Revenue, Price and Gross Margin (2019-2024)
  - 13.1.4 WEILI Main Business Overview
  - 13.1.5 WEILI Latest Developments
- **13.2 SANYO** 
  - 13.2.1 SANYO Company Information
- 13.2.2 SANYO Desktop and Built-in Microwave Oven Product Portfolios and Specifications
- 13.2.3 SANYO Desktop and Built-in Microwave Oven Sales, Revenue, Price and Gross Margin (2019-2024)
  - 13.2.4 SANYO Main Business Overview
  - 13.2.5 SANYO Latest Developments
- 13.3 Teka Group



- 13.3.1 Teka Group Company Information
- 13.3.2 Teka Group Desktop and Built-in Microwave Oven Product Portfolios and Specifications
- 13.3.3 Teka Group Desktop and Built-in Microwave Oven Sales, Revenue, Price and Gross Margin (2019-2024)
  - 13.3.4 Teka Group Main Business Overview
  - 13.3.5 Teka Group Latest Developments
- 13.4 Panasonic
  - 13.4.1 Panasonic Company Information
- 13.4.2 Panasonic Desktop and Built-in Microwave Oven Product Portfolios and Specifications
- 13.4.3 Panasonic Desktop and Built-in Microwave Oven Sales, Revenue, Price and Gross Margin (2019-2024)
  - 13.4.4 Panasonic Main Business Overview
  - 13.4.5 Panasonic Latest Developments
- 13.5 Electrolux
  - 13.5.1 Electrolux Company Information
- 13.5.2 Electrolux Desktop and Built-in Microwave Oven Product Portfolios and Specifications
- 13.5.3 Electrolux Desktop and Built-in Microwave Oven Sales, Revenue, Price and Gross Margin (2019-2024)
  - 13.5.4 Electrolux Main Business Overview
  - 13.5.5 Electrolux Latest Developments
- 13.6 Toshiba
  - 13.6.1 Toshiba Company Information
- 13.6.2 Toshiba Desktop and Built-in Microwave Oven Product Portfolios and Specifications
- 13.6.3 Toshiba Desktop and Built-in Microwave Oven Sales, Revenue, Price and Gross Margin (2019-2024)
  - 13.6.4 Toshiba Main Business Overview
  - 13.6.5 Toshiba Latest Developments
- 13.7 BSH Hausger?te GmbH
  - 13.7.1 BSH Hausger?te GmbH Company Information
- 13.7.2 BSH Hausger?te GmbH Desktop and Built-in Microwave Oven Product Portfolios and Specifications
- 13.7.3 BSH Hausger?te GmbH Desktop and Built-in Microwave Oven Sales, Revenue, Price and Gross Margin (2019-2024)
  - 13.7.4 BSH Hausger?te GmbH Main Business Overview
  - 13.7.5 BSH Hausger?te GmbH Latest Developments



- 13.8 Guangdong Galanz Group Co., Ltd.
  - 13.8.1 Guangdong Galanz Group Co., Ltd. Company Information
- 13.8.2 Guangdong Galanz Group Co., Ltd. Desktop and Built-in Microwave Oven

Product Portfolios and Specifications

- 13.8.3 Guangdong Galanz Group Co., Ltd. Desktop and Built-in Microwave Oven Sales, Revenue, Price and Gross Margin (2019-2024)
  - 13.8.4 Guangdong Galanz Group Co., Ltd. Main Business Overview
  - 13.8.5 Guangdong Galanz Group Co., Ltd. Latest Developments
- 13.9 Midea
  - 13.9.1 Midea Company Information
- 13.9.2 Midea Desktop and Built-in Microwave Oven Product Portfolios and Specifications
- 13.9.3 Midea Desktop and Built-in Microwave Oven Sales, Revenue, Price and Gross Margin (2019-2024)
  - 13.9.4 Midea Main Business Overview
  - 13.9.5 Midea Latest Developments
- 13.10 Fotile
  - 13.10.1 Fotile Company Information
- 13.10.2 Fotile Desktop and Built-in Microwave Oven Product Portfolios and Specifications
- 13.10.3 Fotile Desktop and Built-in Microwave Oven Sales, Revenue, Price and Gross Margin (2019-2024)
  - 13.10.4 Fotile Main Business Overview
  - 13.10.5 Fotile Latest Developments
- 13.11 CASDON
  - 13.11.1 CASDON Company Information
- 13.11.2 CASDON Desktop and Built-in Microwave Oven Product Portfolios and Specifications
- 13.11.3 CASDON Desktop and Built-in Microwave Oven Sales, Revenue, Price and Gross Margin (2019-2024)
  - 13.11.4 CASDON Main Business Overview
  - 13.11.5 CASDON Latest Developments
- 13.12 Haier
  - 13.12.1 Haier Company Information
- 13.12.2 Haier Desktop and Built-in Microwave Oven Product Portfolios and Specifications
- 13.12.3 Haier Desktop and Built-in Microwave Oven Sales, Revenue, Price and Gross Margin (2019-2024)
  - 13.12.4 Haier Main Business Overview



- 13.12.5 Haier Latest Developments
- 13.13 Hangzhou Robam Electric Co., Ltd.
  - 13.13.1 Hangzhou Robam Electric Co., Ltd. Company Information
- 13.13.2 Hangzhou Robam Electric Co., Ltd. Desktop and Built-in Microwave Oven Product Portfolios and Specifications
- 13.13.3 Hangzhou Robam Electric Co., Ltd. Desktop and Built-in Microwave Oven Sales, Revenue, Price and Gross Margin (2019-2024)
  - 13.13.4 Hangzhou Robam Electric Co., Ltd. Main Business Overview
  - 13.13.5 Hangzhou Robam Electric Co., Ltd. Latest Developments

#### 14 RESEARCH FINDINGS AND CONCLUSION



## **List Of Tables**

#### LIST OF TABLES

Table 1. Desktop and Built-in Microwave Oven Annual Sales CAGR by Geographic Region (2019, 2023 & 2030) & (\$ millions)

Table 2. Desktop and Built-in Microwave Oven Annual Sales CAGR by Country/Region (2019, 2023 & 2030) & (\$ millions)

Table 3. Major Players of Desktop

Table 4. Major Players of Built-in

Table 5. Global Desktop and Built-in Microwave Oven Sales by Type (2019-2024) & (K Units)

Table 6. Global Desktop and Built-in Microwave Oven Sales Market Share by Type (2019-2024)

Table 7. Global Desktop and Built-in Microwave Oven Revenue by Type (2019-2024) & (\$ million)

Table 8. Global Desktop and Built-in Microwave Oven Revenue Market Share by Type (2019-2024)

Table 9. Global Desktop and Built-in Microwave Oven Sale Price by Type (2019-2024) & (US\$/Unit)

Table 10. Global Desktop and Built-in Microwave Oven Sales by Application (2019-2024) & (K Units)

Table 11. Global Desktop and Built-in Microwave Oven Sales Market Share by Application (2019-2024)

Table 12. Global Desktop and Built-in Microwave Oven Revenue by Application (2019-2024)

Table 13. Global Desktop and Built-in Microwave Oven Revenue Market Share by Application (2019-2024)

Table 14. Global Desktop and Built-in Microwave Oven Sale Price by Application (2019-2024) & (US\$/Unit)

Table 15. Global Desktop and Built-in Microwave Oven Sales by Company (2019-2024) & (K Units)

Table 16. Global Desktop and Built-in Microwave Oven Sales Market Share by Company (2019-2024)

Table 17. Global Desktop and Built-in Microwave Oven Revenue by Company (2019-2024) (\$ Millions)

Table 18. Global Desktop and Built-in Microwave Oven Revenue Market Share by Company (2019-2024)

Table 19. Global Desktop and Built-in Microwave Oven Sale Price by Company



(2019-2024) & (US\$/Unit)

Table 20. Key Manufacturers Desktop and Built-in Microwave Oven Producing Area Distribution and Sales Area

Table 21. Players Desktop and Built-in Microwave Oven Products Offered

Table 22. Desktop and Built-in Microwave Oven Concentration Ratio (CR3, CR5 and CR10) & (2019-2024)

Table 23. New Products and Potential Entrants

Table 24. Mergers & Acquisitions, Expansion

Table 25. Global Desktop and Built-in Microwave Oven Sales by Geographic Region (2019-2024) & (K Units)

Table 26. Global Desktop and Built-in Microwave Oven Sales Market Share Geographic Region (2019-2024)

Table 27. Global Desktop and Built-in Microwave Oven Revenue by Geographic Region (2019-2024) & (\$ millions)

Table 28. Global Desktop and Built-in Microwave Oven Revenue Market Share by Geographic Region (2019-2024)

Table 29. Global Desktop and Built-in Microwave Oven Sales by Country/Region (2019-2024) & (K Units)

Table 30. Global Desktop and Built-in Microwave Oven Sales Market Share by Country/Region (2019-2024)

Table 31. Global Desktop and Built-in Microwave Oven Revenue by Country/Region (2019-2024) & (\$ millions)

Table 32. Global Desktop and Built-in Microwave Oven Revenue Market Share by Country/Region (2019-2024)

Table 33. Americas Desktop and Built-in Microwave Oven Sales by Country (2019-2024) & (K Units)

Table 34. Americas Desktop and Built-in Microwave Oven Sales Market Share by Country (2019-2024)

Table 35. Americas Desktop and Built-in Microwave Oven Revenue by Country (2019-2024) & (\$ Millions)

Table 36. Americas Desktop and Built-in Microwave Oven Revenue Market Share by Country (2019-2024)

Table 37. Americas Desktop and Built-in Microwave Oven Sales by Type (2019-2024) & (K Units)

Table 38. Americas Desktop and Built-in Microwave Oven Sales by Application (2019-2024) & (K Units)

Table 39. APAC Desktop and Built-in Microwave Oven Sales by Region (2019-2024) & (K Units)

Table 40. APAC Desktop and Built-in Microwave Oven Sales Market Share by Region



(2019-2024)

Table 41. APAC Desktop and Built-in Microwave Oven Revenue by Region (2019-2024) & (\$ Millions)

Table 42. APAC Desktop and Built-in Microwave Oven Revenue Market Share by Region (2019-2024)

Table 43. APAC Desktop and Built-in Microwave Oven Sales by Type (2019-2024) & (K Units)

Table 44. APAC Desktop and Built-in Microwave Oven Sales by Application (2019-2024) & (K Units)

Table 45. Europe Desktop and Built-in Microwave Oven Sales by Country (2019-2024) & (K Units)

Table 46. Europe Desktop and Built-in Microwave Oven Sales Market Share by Country (2019-2024)

Table 47. Europe Desktop and Built-in Microwave Oven Revenue by Country (2019-2024) & (\$ Millions)

Table 48. Europe Desktop and Built-in Microwave Oven Revenue Market Share by Country (2019-2024)

Table 49. Europe Desktop and Built-in Microwave Oven Sales by Type (2019-2024) & (K Units)

Table 50. Europe Desktop and Built-in Microwave Oven Sales by Application (2019-2024) & (K Units)

Table 51. Middle East & Africa Desktop and Built-in Microwave Oven Sales by Country (2019-2024) & (K Units)

Table 52. Middle East & Africa Desktop and Built-in Microwave Oven Sales Market Share by Country (2019-2024)

Table 53. Middle East & Africa Desktop and Built-in Microwave Oven Revenue by Country (2019-2024) & (\$ Millions)

Table 54. Middle East & Africa Desktop and Built-in Microwave Oven Revenue Market Share by Country (2019-2024)

Table 55. Middle East & Africa Desktop and Built-in Microwave Oven Sales by Type (2019-2024) & (K Units)

Table 56. Middle East & Africa Desktop and Built-in Microwave Oven Sales by Application (2019-2024) & (K Units)

Table 57. Key Market Drivers & Growth Opportunities of Desktop and Built-in Microwave Oven

Table 58. Key Market Challenges & Risks of Desktop and Built-in Microwave Oven

Table 59. Key Industry Trends of Desktop and Built-in Microwave Oven

Table 60. Desktop and Built-in Microwave Oven Raw Material

Table 61. Key Suppliers of Raw Materials



- Table 62. Desktop and Built-in Microwave Oven Distributors List
- Table 63. Desktop and Built-in Microwave Oven Customer List
- Table 64. Global Desktop and Built-in Microwave Oven Sales Forecast by Region (2025-2030) & (K Units)
- Table 65. Global Desktop and Built-in Microwave Oven Revenue Forecast by Region (2025-2030) & (\$ millions)
- Table 66. Americas Desktop and Built-in Microwave Oven Sales Forecast by Country (2025-2030) & (K Units)
- Table 67. Americas Desktop and Built-in Microwave Oven Revenue Forecast by Country (2025-2030) & (\$ millions)
- Table 68. APAC Desktop and Built-in Microwave Oven Sales Forecast by Region (2025-2030) & (K Units)
- Table 69. APAC Desktop and Built-in Microwave Oven Revenue Forecast by Region (2025-2030) & (\$ millions)
- Table 70. Europe Desktop and Built-in Microwave Oven Sales Forecast by Country (2025-2030) & (K Units)
- Table 71. Europe Desktop and Built-in Microwave Oven Revenue Forecast by Country (2025-2030) & (\$ millions)
- Table 72. Middle East & Africa Desktop and Built-in Microwave Oven Sales Forecast by Country (2025-2030) & (K Units)
- Table 73. Middle East & Africa Desktop and Built-in Microwave Oven Revenue Forecast by Country (2025-2030) & (\$ millions)
- Table 74. Global Desktop and Built-in Microwave Oven Sales Forecast by Type (2025-2030) & (K Units)
- Table 75. Global Desktop and Built-in Microwave Oven Revenue Forecast by Type (2025-2030) & (\$ Millions)
- Table 76. Global Desktop and Built-in Microwave Oven Sales Forecast by Application (2025-2030) & (K Units)
- Table 77. Global Desktop and Built-in Microwave Oven Revenue Forecast by Application (2025-2030) & (\$ Millions)
- Table 78. WEILI Basic Information, Desktop and Built-in Microwave Oven Manufacturing Base, Sales Area and Its Competitors
- Table 79. WEILI Desktop and Built-in Microwave Oven Product Portfolios and Specifications
- Table 80. WEILI Desktop and Built-in Microwave Oven Sales (K Units), Revenue (\$ Million), Price (US\$/Unit) and Gross Margin (2019-2024)
- Table 81. WEILI Main Business
- Table 82. WEILI Latest Developments
- Table 83. SANYO Basic Information, Desktop and Built-in Microwave Oven



Manufacturing Base, Sales Area and Its Competitors

Table 84. SANYO Desktop and Built-in Microwave Oven Product Portfolios and Specifications

Table 85. SANYO Desktop and Built-in Microwave Oven Sales (K Units), Revenue (\$ Million), Price (US\$/Unit) and Gross Margin (2019-2024)

Table 86. SANYO Main Business

Table 87. SANYO Latest Developments

Table 88. Teka Group Basic Information, Desktop and Built-in Microwave Oven Manufacturing Base, Sales Area and Its Competitors

Table 89. Teka Group Desktop and Built-in Microwave Oven Product Portfolios and Specifications

Table 90. Teka Group Desktop and Built-in Microwave Oven Sales (K Units), Revenue (\$ Million), Price (US\$/Unit) and Gross Margin (2019-2024)

Table 91. Teka Group Main Business

Table 92. Teka Group Latest Developments

Table 93. Panasonic Basic Information, Desktop and Built-in Microwave Oven Manufacturing Base, Sales Area and Its Competitors

Table 94. Panasonic Desktop and Built-in Microwave Oven Product Portfolios and Specifications

Table 95. Panasonic Desktop and Built-in Microwave Oven Sales (K Units), Revenue (\$ Million), Price (US\$/Unit) and Gross Margin (2019-2024)

Table 96. Panasonic Main Business

Table 97. Panasonic Latest Developments

Table 98. Electrolux Basic Information, Desktop and Built-in Microwave Oven

Manufacturing Base, Sales Area and Its Competitors

Table 99. Electrolux Desktop and Built-in Microwave Oven Product Portfolios and Specifications

Table 100. Electrolux Desktop and Built-in Microwave Oven Sales (K Units), Revenue (\$ Million), Price (US\$/Unit) and Gross Margin (2019-2024)

Table 101. Electrolux Main Business

Table 102. Electrolux Latest Developments

Table 103. Toshiba Basic Information, Desktop and Built-in Microwave Oven

Manufacturing Base, Sales Area and Its Competitors

Table 104. Toshiba Desktop and Built-in Microwave Oven Product Portfolios and Specifications

Table 105. Toshiba Desktop and Built-in Microwave Oven Sales (K Units), Revenue (\$ Million), Price (US\$/Unit) and Gross Margin (2019-2024)

Table 106. Toshiba Main Business

Table 107. Toshiba Latest Developments



Table 108. BSH Hausger?te GmbH Basic Information, Desktop and Built-in Microwave Oven Manufacturing Base, Sales Area and Its Competitors

Table 109. BSH Hausger?te GmbH Desktop and Built-in Microwave Oven Product Portfolios and Specifications

Table 110. BSH Hausger?te GmbH Desktop and Built-in Microwave Oven Sales (K

Units), Revenue (\$ Million), Price (US\$/Unit) and Gross Margin (2019-2024)

Table 111. BSH Hausger?te GmbH Main Business

Table 112. BSH Hausger?te GmbH Latest Developments

Table 113. Guangdong Galanz Group Co., Ltd. Basic Information, Desktop and Built-in

Microwave Oven Manufacturing Base, Sales Area and Its Competitors

Table 114. Guangdong Galanz Group Co., Ltd. Desktop and Built-in Microwave Oven Product Portfolios and Specifications

Table 115. Guangdong Galanz Group Co., Ltd. Desktop and Built-in Microwave Oven

Sales (K Units), Revenue (\$ Million), Price (US\$/Unit) and Gross Margin (2019-2024)

Table 116. Guangdong Galanz Group Co., Ltd. Main Business

Table 117. Guangdong Galanz Group Co., Ltd. Latest Developments

Table 118. Midea Basic Information, Desktop and Built-in Microwave Oven

Manufacturing Base, Sales Area and Its Competitors

Table 119. Midea Desktop and Built-in Microwave Oven Product Portfolios and Specifications

Table 120. Midea Desktop and Built-in Microwave Oven Sales (K Units), Revenue (\$ Million), Price (US\$/Unit) and Gross Margin (2019-2024)

Table 121. Midea Main Business

Table 122. Midea Latest Developments

Table 123. Fotile Basic Information, Desktop and Built-in Microwave Oven

Manufacturing Base, Sales Area and Its Competitors

Table 124. Fotile Desktop and Built-in Microwave Oven Product Portfolios and Specifications

Table 125. Fotile Desktop and Built-in Microwave Oven Sales (K Units), Revenue (\$

Million), Price (US\$/Unit) and Gross Margin (2019-2024)

Table 126. Fotile Main Business

Table 127. Fotile Latest Developments

Table 128. CASDON Basic Information, Desktop and Built-in Microwave Oven

Manufacturing Base, Sales Area and Its Competitors

Table 129. CASDON Desktop and Built-in Microwave Oven Product Portfolios and Specifications

Table 130. CASDON Desktop and Built-in Microwave Oven Sales (K Units), Revenue (\$ Million), Price (US\$/Unit) and Gross Margin (2019-2024)

Table 131. CASDON Main Business



Table 132. CASDON Latest Developments

Table 133. Haier Basic Information, Desktop and Built-in Microwave Oven

Manufacturing Base, Sales Area and Its Competitors

Table 134. Haier Desktop and Built-in Microwave Oven Product Portfolios and Specifications

Table 135. Haier Desktop and Built-in Microwave Oven Sales (K Units), Revenue (\$ Million), Price (US\$/Unit) and Gross Margin (2019-2024)

Table 136. Haier Main Business

Table 137. Haier Latest Developments

Table 138. Hangzhou Robam Electric Co., Ltd. Basic Information, Desktop and Built-in Microwave Oven Manufacturing Base, Sales Area and Its Competitors

Table 139. Hangzhou Robam Electric Co., Ltd. Desktop and Built-in Microwave Oven Product Portfolios and Specifications

Table 140. Hangzhou Robam Electric Co., Ltd. Desktop and Built-in Microwave Oven Sales (K Units), Revenue (\$ Million), Price (US\$/Unit) and Gross Margin (2019-2024)

Table 141. Hangzhou Robam Electric Co., Ltd. Main Business

Table 142. Hangzhou Robam Electric Co., Ltd. Latest Developments



# **List Of Figures**

#### **LIST OF FIGURES**

- Figure 1. Picture of Desktop and Built-in Microwave Oven
- Figure 2. Desktop and Built-in Microwave Oven Report Years Considered
- Figure 3. Research Objectives
- Figure 4. Research Methodology
- Figure 5. Research Process and Data Source
- Figure 6. Global Desktop and Built-in Microwave Oven Sales Growth Rate 2019-2030 (K Units)
- Figure 7. Global Desktop and Built-in Microwave Oven Revenue Growth Rate 2019-2030 (\$ Millions)
- Figure 8. Desktop and Built-in Microwave Oven Sales by Region (2019, 2023 & 2030) & (\$ Millions)
- Figure 9. Product Picture of Desktop
- Figure 10. Product Picture of Built-in
- Figure 11. Global Desktop and Built-in Microwave Oven Sales Market Share by Type in 2023
- Figure 12. Global Desktop and Built-in Microwave Oven Revenue Market Share by Type (2019-2024)
- Figure 13. Desktop and Built-in Microwave Oven Consumed in Online Sales
- Figure 14. Global Desktop and Built-in Microwave Oven Market: Online Sales (2019-2024) & (K Units)
- Figure 15. Desktop and Built-in Microwave Oven Consumed in Offline Sales
- Figure 16. Global Desktop and Built-in Microwave Oven Market: Offline Sales (2019-2024) & (K Units)
- Figure 17. Global Desktop and Built-in Microwave Oven Sales Market Share by Application (2023)
- Figure 18. Global Desktop and Built-in Microwave Oven Revenue Market Share by Application in 2023
- Figure 19. Desktop and Built-in Microwave Oven Sales Market by Company in 2023 (K Units)
- Figure 20. Global Desktop and Built-in Microwave Oven Sales Market Share by Company in 2023
- Figure 21. Desktop and Built-in Microwave Oven Revenue Market by Company in 2023 (\$ Million)
- Figure 22. Global Desktop and Built-in Microwave Oven Revenue Market Share by Company in 2023



- Figure 23. Global Desktop and Built-in Microwave Oven Sales Market Share by Geographic Region (2019-2024)
- Figure 24. Global Desktop and Built-in Microwave Oven Revenue Market Share by Geographic Region in 2023
- Figure 25. Americas Desktop and Built-in Microwave Oven Sales 2019-2024 (K Units)
- Figure 26. Americas Desktop and Built-in Microwave Oven Revenue 2019-2024 (\$ Millions)
- Figure 27. APAC Desktop and Built-in Microwave Oven Sales 2019-2024 (K Units)
- Figure 28. APAC Desktop and Built-in Microwave Oven Revenue 2019-2024 (\$ Millions)
- Figure 29. Europe Desktop and Built-in Microwave Oven Sales 2019-2024 (K Units)
- Figure 30. Europe Desktop and Built-in Microwave Oven Revenue 2019-2024 (\$ Millions)
- Figure 31. Middle East & Africa Desktop and Built-in Microwave Oven Sales 2019-2024 (K Units)
- Figure 32. Middle East & Africa Desktop and Built-in Microwave Oven Revenue 2019-2024 (\$ Millions)
- Figure 33. Americas Desktop and Built-in Microwave Oven Sales Market Share by Country in 2023
- Figure 34. Americas Desktop and Built-in Microwave Oven Revenue Market Share by Country in 2023
- Figure 35. Americas Desktop and Built-in Microwave Oven Sales Market Share by Type (2019-2024)
- Figure 36. Americas Desktop and Built-in Microwave Oven Sales Market Share by Application (2019-2024)
- Figure 37. United States Desktop and Built-in Microwave Oven Revenue Growth 2019-2024 (\$ Millions)
- Figure 38. Canada Desktop and Built-in Microwave Oven Revenue Growth 2019-2024 (\$ Millions)
- Figure 39. Mexico Desktop and Built-in Microwave Oven Revenue Growth 2019-2024 (\$ Millions)
- Figure 40. Brazil Desktop and Built-in Microwave Oven Revenue Growth 2019-2024 (\$ Millions)
- Figure 41. APAC Desktop and Built-in Microwave Oven Sales Market Share by Region in 2023
- Figure 42. APAC Desktop and Built-in Microwave Oven Revenue Market Share by Regions in 2023
- Figure 43. APAC Desktop and Built-in Microwave Oven Sales Market Share by Type (2019-2024)
- Figure 44. APAC Desktop and Built-in Microwave Oven Sales Market Share by



Application (2019-2024)

Figure 45. China Desktop and Built-in Microwave Oven Revenue Growth 2019-2024 (\$ Millions)

Figure 46. Japan Desktop and Built-in Microwave Oven Revenue Growth 2019-2024 (\$ Millions)

Figure 47. South Korea Desktop and Built-in Microwave Oven Revenue Growth 2019-2024 (\$ Millions)

Figure 48. Southeast Asia Desktop and Built-in Microwave Oven Revenue Growth 2019-2024 (\$ Millions)

Figure 49. India Desktop and Built-in Microwave Oven Revenue Growth 2019-2024 (\$ Millions)

Figure 50. Australia Desktop and Built-in Microwave Oven Revenue Growth 2019-2024 (\$ Millions)

Figure 51. China Taiwan Desktop and Built-in Microwave Oven Revenue Growth 2019-2024 (\$ Millions)

Figure 52. Europe Desktop and Built-in Microwave Oven Sales Market Share by Country in 2023

Figure 53. Europe Desktop and Built-in Microwave Oven Revenue Market Share by Country in 2023

Figure 54. Europe Desktop and Built-in Microwave Oven Sales Market Share by Type (2019-2024)

Figure 55. Europe Desktop and Built-in Microwave Oven Sales Market Share by Application (2019-2024)

Figure 56. Germany Desktop and Built-in Microwave Oven Revenue Growth 2019-2024 (\$ Millions)

Figure 57. France Desktop and Built-in Microwave Oven Revenue Growth 2019-2024 (\$ Millions)

Figure 58. UK Desktop and Built-in Microwave Oven Revenue Growth 2019-2024 (\$ Millions)

Figure 59. Italy Desktop and Built-in Microwave Oven Revenue Growth 2019-2024 (\$ Millions)

Figure 60. Russia Desktop and Built-in Microwave Oven Revenue Growth 2019-2024 (\$ Millions)

Figure 61. Middle East & Africa Desktop and Built-in Microwave Oven Sales Market Share by Country in 2023

Figure 62. Middle East & Africa Desktop and Built-in Microwave Oven Revenue Market Share by Country in 2023

Figure 63. Middle East & Africa Desktop and Built-in Microwave Oven Sales Market Share by Type (2019-2024)



Figure 64. Middle East & Africa Desktop and Built-in Microwave Oven Sales Market Share by Application (2019-2024)

Figure 65. Egypt Desktop and Built-in Microwave Oven Revenue Growth 2019-2024 (\$ Millions)

Figure 66. South Africa Desktop and Built-in Microwave Oven Revenue Growth 2019-2024 (\$ Millions)

Figure 67. Israel Desktop and Built-in Microwave Oven Revenue Growth 2019-2024 (\$ Millions)

Figure 68. Turkey Desktop and Built-in Microwave Oven Revenue Growth 2019-2024 (\$ Millions)

Figure 69. GCC Country Desktop and Built-in Microwave Oven Revenue Growth 2019-2024 (\$ Millions)

Figure 70. Manufacturing Cost Structure Analysis of Desktop and Built-in Microwave Oven in 2023

Figure 71. Manufacturing Process Analysis of Desktop and Built-in Microwave Oven

Figure 72. Industry Chain Structure of Desktop and Built-in Microwave Oven

Figure 73. Channels of Distribution

Figure 74. Global Desktop and Built-in Microwave Oven Sales Market Forecast by Region (2025-2030)

Figure 75. Global Desktop and Built-in Microwave Oven Revenue Market Share Forecast by Region (2025-2030)

Figure 76. Global Desktop and Built-in Microwave Oven Sales Market Share Forecast by Type (2025-2030)

Figure 77. Global Desktop and Built-in Microwave Oven Revenue Market Share Forecast by Type (2025-2030)

Figure 78. Global Desktop and Built-in Microwave Oven Sales Market Share Forecast by Application (2025-2030)

Figure 79. Global Desktop and Built-in Microwave Oven Revenue Market Share Forecast by Application (2025-2030)



#### I would like to order

Product name: Global Desktop and Built-in Microwave Oven Market Growth 2024-2030

Product link: https://marketpublishers.com/r/GC3EF76E70D9EN.html

Price: US\$ 3,660.00 (Single User License / Electronic Delivery)

If you want to order Corporate License or Hard Copy, please, contact our Customer

Service:

info@marketpublishers.com

# **Payment**

First name:

To pay by Credit Card (Visa, MasterCard, American Express, PayPal), please, click button on product page <a href="https://marketpublishers.com/r/GC3EF76E70D9EN.html">https://marketpublishers.com/r/GC3EF76E70D9EN.html</a>

To pay by Wire Transfer, please, fill in your contact details in the form below:

Last name:	
Email:	
Company:	
Address:	
City:	
Zip code:	
Country:	
Tel:	
Fax:	
Your message:	
	**All fields are required
	Custumer signature

Please, note that by ordering from marketpublishers.com you are agreeing to our Terms & Conditions at <a href="https://marketpublishers.com/docs/terms.html">https://marketpublishers.com/docs/terms.html</a>

To place an order via fax simply print this form, fill in the information below and fax the completed form to +44 20 7900 3970