

Global Denture Cleaning Paste Market Growth 2024-2030

https://marketpublishers.com/r/G12C590FA95BEN.html

Date: May 2024

Pages: 120

Price: US\$ 3,660.00 (Single User License)

ID: G12C590FA95BEN

Abstracts

The report requires updating with new data and is sent in 48 hours after order is placed.

According to our LPI (LP Information) latest study, the global Denture Cleaning Paste market size was valued at US\$ million in 2023. With growing demand in downstream market, the Denture Cleaning Paste is forecast to a readjusted size of US\$ million by 2030 with a CAGR of % during review period.

The research report highlights the growth potential of the global Denture Cleaning Paste market. Denture Cleaning Paste are expected to show stable growth in the future market. However, product differentiation, reducing costs, and supply chain optimization remain crucial for the widespread adoption of Denture Cleaning Paste. Market players need to invest in research and development, forge strategic partnerships, and align their offerings with evolving consumer preferences to capitalize on the immense opportunities presented by the Denture Cleaning Paste market.

Key Features:

The report on Denture Cleaning Paste market reflects various aspects and provide valuable insights into the industry.

Market Size and Growth: The research report provide an overview of the current size and growth of the Denture Cleaning Paste market. It may include historical data, market segmentation by Type (e.g., Sterilization Rate: 99.9%, Sterilization Rate: 99.99%), and regional breakdowns.

Market Drivers and Challenges: The report can identify and analyse the factors driving



the growth of the Denture Cleaning Paste market, such as government regulations, environmental concerns, technological advancements, and changing consumer preferences. It can also highlight the challenges faced by the industry, including infrastructure limitations, range anxiety, and high upfront costs.

Competitive Landscape: The research report provides analysis of the competitive landscape within the Denture Cleaning Paste market. It includes profiles of key players, their market share, strategies, and product offerings. The report can also highlight emerging players and their potential impact on the market.

Technological Developments: The research report can delve into the latest technological developments in the Denture Cleaning Paste industry. This include advancements in Denture Cleaning Paste technology, Denture Cleaning Paste new entrants, Denture Cleaning Paste new investment, and other innovations that are shaping the future of Denture Cleaning Paste.

Downstream Procumbent Preference: The report can shed light on customer procumbent behaviour and adoption trends in the Denture Cleaning Paste market. It includes factors influencing customer 'purchasing decisions, preferences for Denture Cleaning Paste product.

Government Policies and Incentives: The research report analyse the impact of government policies and incentives on the Denture Cleaning Paste market. This may include an assessment of regulatory frameworks, subsidies, tax incentives, and other measures aimed at promoting Denture Cleaning Paste market. The report also evaluates the effectiveness of these policies in driving market growth.

Environmental Impact and Sustainability: The research report assess the environmental impact and sustainability aspects of the Denture Cleaning Paste market.

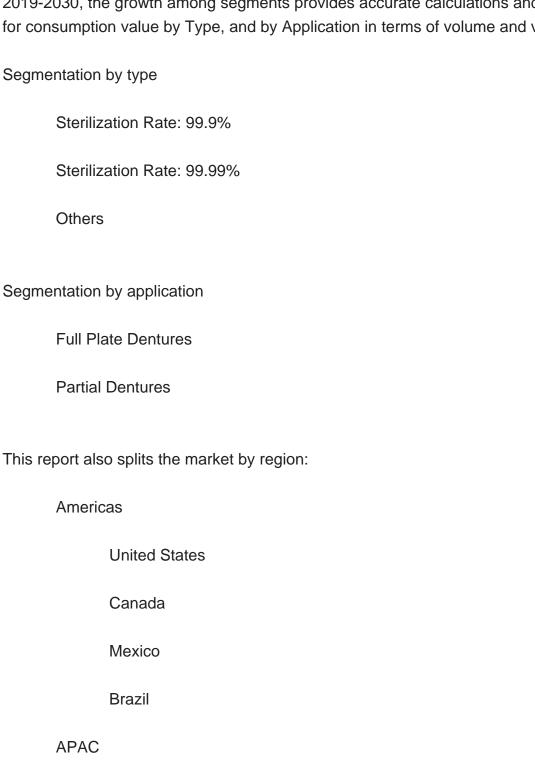
Market Forecasts and Future Outlook: Based on the analysis conducted, the research report provide market forecasts and outlook for the Denture Cleaning Paste industry. This includes projections of market size, growth rates, regional trends, and predictions on technological advancements and policy developments.

Recommendations and Opportunities: The report conclude with recommendations for industry stakeholders, policymakers, and investors. It highlights potential opportunities for market players to capitalize on emerging trends, overcome challenges, and contribute to the growth and development of the Denture Cleaning Paste market.



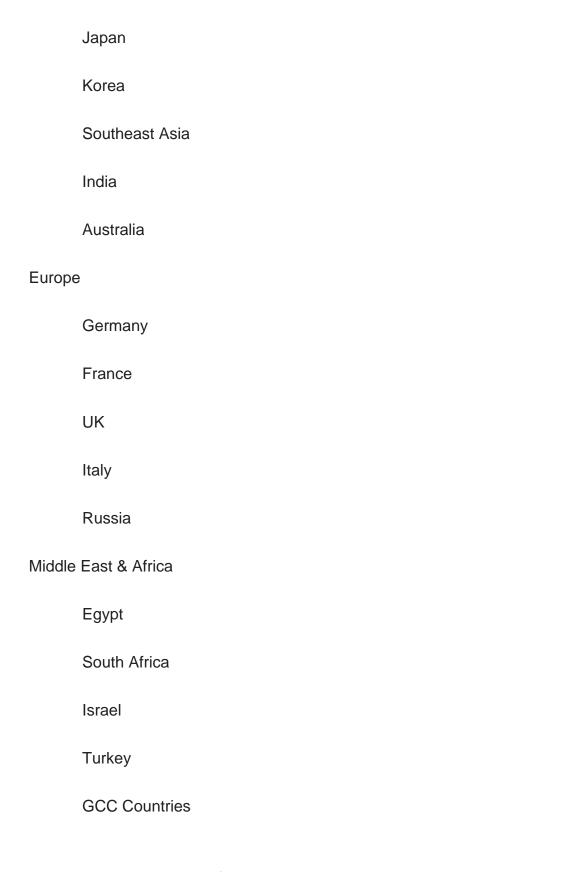
Market Segmentation:

Denture Cleaning Paste market is split by Type and by Application. For the period 2019-2030, the growth among segments provides accurate calculations and forecasts for consumption value by Type, and by Application in terms of volume and value.



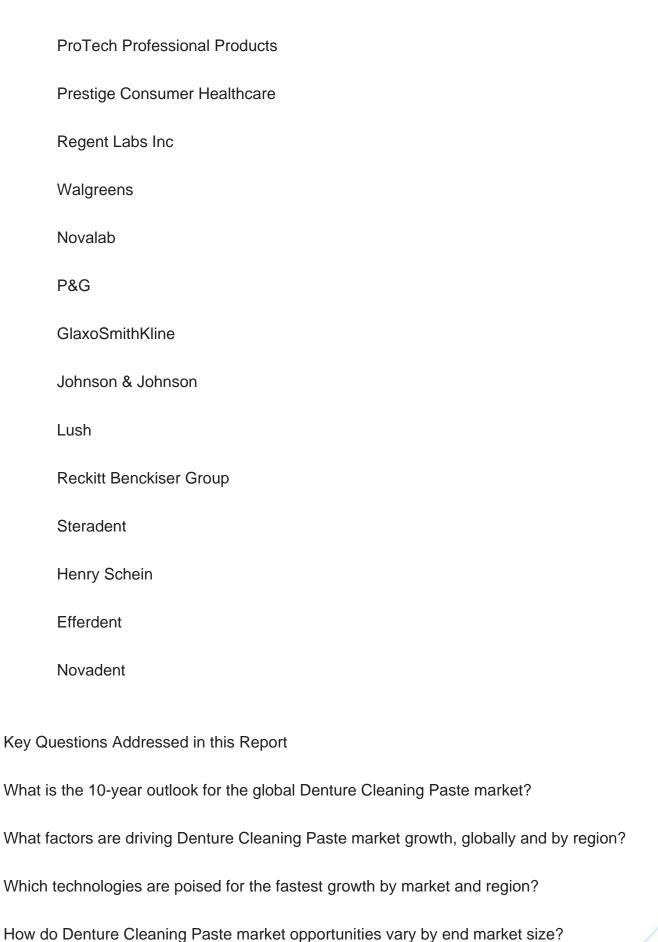
China





The below companies that are profiled have been selected based on inputs gathered from primary experts and analyzing the company's coverage, product portfolio, its market penetration.







How does Denture Cleaning Paste break out type, application?



Contents

1 SCOPE OF THE REPORT

- 1.1 Market Introduction
- 1.2 Years Considered
- 1.3 Research Objectives
- 1.4 Market Research Methodology
- 1.5 Research Process and Data Source
- 1.6 Economic Indicators
- 1.7 Currency Considered
- 1.8 Market Estimation Caveats

2 EXECUTIVE SUMMARY

- 2.1 World Market Overview
 - 2.1.1 Global Denture Cleaning Paste Annual Sales 2019-2030
- 2.1.2 World Current & Future Analysis for Denture Cleaning Paste by Geographic Region, 2019, 2023 & 2030
- 2.1.3 World Current & Future Analysis for Denture Cleaning Paste by Country/Region, 2019, 2023 & 2030
- 2.2 Denture Cleaning Paste Segment by Type
 - 2.2.1 Sterilization Rate: 99.9%
 - 2.2.2 Sterilization Rate: 99.99%
 - 2.2.3 Others
- 2.3 Denture Cleaning Paste Sales by Type
 - 2.3.1 Global Denture Cleaning Paste Sales Market Share by Type (2019-2024)
 - 2.3.2 Global Denture Cleaning Paste Revenue and Market Share by Type (2019-2024)
 - 2.3.3 Global Denture Cleaning Paste Sale Price by Type (2019-2024)
- 2.4 Denture Cleaning Paste Segment by Application
 - 2.4.1 Full Plate Dentures
 - 2.4.2 Partial Dentures
- 2.5 Denture Cleaning Paste Sales by Application
 - 2.5.1 Global Denture Cleaning Paste Sale Market Share by Application (2019-2024)
- 2.5.2 Global Denture Cleaning Paste Revenue and Market Share by Application (2019-2024)
 - 2.5.3 Global Denture Cleaning Paste Sale Price by Application (2019-2024)

3 GLOBAL DENTURE CLEANING PASTE BY COMPANY



- 3.1 Global Denture Cleaning Paste Breakdown Data by Company
- 3.1.1 Global Denture Cleaning Paste Annual Sales by Company (2019-2024)
- 3.1.2 Global Denture Cleaning Paste Sales Market Share by Company (2019-2024)
- 3.2 Global Denture Cleaning Paste Annual Revenue by Company (2019-2024)
 - 3.2.1 Global Denture Cleaning Paste Revenue by Company (2019-2024)
- 3.2.2 Global Denture Cleaning Paste Revenue Market Share by Company (2019-2024)
- 3.3 Global Denture Cleaning Paste Sale Price by Company
- 3.4 Key Manufacturers Denture Cleaning Paste Producing Area Distribution, Sales Area, Product Type
 - 3.4.1 Key Manufacturers Denture Cleaning Paste Product Location Distribution
 - 3.4.2 Players Denture Cleaning Paste Products Offered
- 3.5 Market Concentration Rate Analysis
 - 3.5.1 Competition Landscape Analysis
 - 3.5.2 Concentration Ratio (CR3, CR5 and CR10) & (2019-2024)
- 3.6 New Products and Potential Entrants
- 3.7 Mergers & Acquisitions, Expansion

4 WORLD HISTORIC REVIEW FOR DENTURE CLEANING PASTE BY GEOGRAPHIC REGION

- 4.1 World Historic Denture Cleaning Paste Market Size by Geographic Region (2019-2024)
 - 4.1.1 Global Denture Cleaning Paste Annual Sales by Geographic Region (2019-2024)
- 4.1.2 Global Denture Cleaning Paste Annual Revenue by Geographic Region (2019-2024)
- 4.2 World Historic Denture Cleaning Paste Market Size by Country/Region (2019-2024)
 - 4.2.1 Global Denture Cleaning Paste Annual Sales by Country/Region (2019-2024)
- 4.2.2 Global Denture Cleaning Paste Annual Revenue by Country/Region (2019-2024)
- 4.3 Americas Denture Cleaning Paste Sales Growth
- 4.4 APAC Denture Cleaning Paste Sales Growth
- 4.5 Europe Denture Cleaning Paste Sales Growth
- 4.6 Middle East & Africa Denture Cleaning Paste Sales Growth

5 AMERICAS

- 5.1 Americas Denture Cleaning Paste Sales by Country
 - 5.1.1 Americas Denture Cleaning Paste Sales by Country (2019-2024)



- 5.1.2 Americas Denture Cleaning Paste Revenue by Country (2019-2024)
- 5.2 Americas Denture Cleaning Paste Sales by Type
- 5.3 Americas Denture Cleaning Paste Sales by Application
- 5.4 United States
- 5.5 Canada
- 5.6 Mexico
- 5.7 Brazil

6 APAC

- 6.1 APAC Denture Cleaning Paste Sales by Region
- 6.1.1 APAC Denture Cleaning Paste Sales by Region (2019-2024)
- 6.1.2 APAC Denture Cleaning Paste Revenue by Region (2019-2024)
- 6.2 APAC Denture Cleaning Paste Sales by Type
- 6.3 APAC Denture Cleaning Paste Sales by Application
- 6.4 China
- 6.5 Japan
- 6.6 South Korea
- 6.7 Southeast Asia
- 6.8 India
- 6.9 Australia
- 6.10 China Taiwan

7 EUROPE

- 7.1 Europe Denture Cleaning Paste by Country
 - 7.1.1 Europe Denture Cleaning Paste Sales by Country (2019-2024)
 - 7.1.2 Europe Denture Cleaning Paste Revenue by Country (2019-2024)
- 7.2 Europe Denture Cleaning Paste Sales by Type
- 7.3 Europe Denture Cleaning Paste Sales by Application
- 7.4 Germany
- 7.5 France
- 7.6 UK
- 7.7 Italy
- 7.8 Russia

8 MIDDLE EAST & AFRICA

8.1 Middle East & Africa Denture Cleaning Paste by Country



- 8.1.1 Middle East & Africa Denture Cleaning Paste Sales by Country (2019-2024)
- 8.1.2 Middle East & Africa Denture Cleaning Paste Revenue by Country (2019-2024)
- 8.2 Middle East & Africa Denture Cleaning Paste Sales by Type
- 8.3 Middle East & Africa Denture Cleaning Paste Sales by Application
- 8.4 Egypt
- 8.5 South Africa
- 8.6 Israel
- 8.7 Turkey
- 8.8 GCC Countries

9 MARKET DRIVERS, CHALLENGES AND TRENDS

- 9.1 Market Drivers & Growth Opportunities
- 9.2 Market Challenges & Risks
- 9.3 Industry Trends

10 MANUFACTURING COST STRUCTURE ANALYSIS

- 10.1 Raw Material and Suppliers
- 10.2 Manufacturing Cost Structure Analysis of Denture Cleaning Paste
- 10.3 Manufacturing Process Analysis of Denture Cleaning Paste
- 10.4 Industry Chain Structure of Denture Cleaning Paste

11 MARKETING, DISTRIBUTORS AND CUSTOMER

- 11.1 Sales Channel
 - 11.1.1 Direct Channels
 - 11.1.2 Indirect Channels
- 11.2 Denture Cleaning Paste Distributors
- 11.3 Denture Cleaning Paste Customer

12 WORLD FORECAST REVIEW FOR DENTURE CLEANING PASTE BY GEOGRAPHIC REGION

- 12.1 Global Denture Cleaning Paste Market Size Forecast by Region
 - 12.1.1 Global Denture Cleaning Paste Forecast by Region (2025-2030)
- 12.1.2 Global Denture Cleaning Paste Annual Revenue Forecast by Region (2025-2030)
- 12.2 Americas Forecast by Country



- 12.3 APAC Forecast by Region
- 12.4 Europe Forecast by Country
- 12.5 Middle East & Africa Forecast by Country
- 12.6 Global Denture Cleaning Paste Forecast by Type
- 12.7 Global Denture Cleaning Paste Forecast by Application

13 KEY PLAYERS ANALYSIS

- 13.1 ProTech Professional Products
 - 13.1.1 ProTech Professional Products Company Information
- 13.1.2 ProTech Professional Products Denture Cleaning Paste Product Portfolios and Specifications
- 13.1.3 ProTech Professional Products Denture Cleaning Paste Sales, Revenue, Price and Gross Margin (2019-2024)
 - 13.1.4 ProTech Professional Products Main Business Overview
 - 13.1.5 ProTech Professional Products Latest Developments
- 13.2 Prestige Consumer Healthcare
 - 13.2.1 Prestige Consumer Healthcare Company Information
- 13.2.2 Prestige Consumer Healthcare Denture Cleaning Paste Product Portfolios and Specifications
- 13.2.3 Prestige Consumer Healthcare Denture Cleaning Paste Sales, Revenue, Price and Gross Margin (2019-2024)
 - 13.2.4 Prestige Consumer Healthcare Main Business Overview
 - 13.2.5 Prestige Consumer Healthcare Latest Developments
- 13.3 Regent Labs Inc
 - 13.3.1 Regent Labs Inc Company Information
 - 13.3.2 Regent Labs Inc Denture Cleaning Paste Product Portfolios and Specifications
- 13.3.3 Regent Labs Inc Denture Cleaning Paste Sales, Revenue, Price and Gross Margin (2019-2024)
 - 13.3.4 Regent Labs Inc Main Business Overview
 - 13.3.5 Regent Labs Inc Latest Developments
- 13.4 Walgreens
 - 13.4.1 Walgreens Company Information
 - 13.4.2 Walgreens Denture Cleaning Paste Product Portfolios and Specifications
- 13.4.3 Walgreens Denture Cleaning Paste Sales, Revenue, Price and Gross Margin (2019-2024)
 - 13.4.4 Walgreens Main Business Overview
 - 13.4.5 Walgreens Latest Developments
- 13.5 Novalab



- 13.5.1 Novalab Company Information
- 13.5.2 Novalab Denture Cleaning Paste Product Portfolios and Specifications
- 13.5.3 Novalab Denture Cleaning Paste Sales, Revenue, Price and Gross Margin (2019-2024)
 - 13.5.4 Novalab Main Business Overview
 - 13.5.5 Novalab Latest Developments
- 13.6 P&G
 - 13.6.1 P&G Company Information
 - 13.6.2 P&G Denture Cleaning Paste Product Portfolios and Specifications
- 13.6.3 P&G Denture Cleaning Paste Sales, Revenue, Price and Gross Margin (2019-2024)
 - 13.6.4 P&G Main Business Overview
 - 13.6.5 P&G Latest Developments
- 13.7 GlaxoSmithKline
 - 13.7.1 GlaxoSmithKline Company Information
 - 13.7.2 GlaxoSmithKline Denture Cleaning Paste Product Portfolios and Specifications
- 13.7.3 GlaxoSmithKline Denture Cleaning Paste Sales, Revenue, Price and Gross Margin (2019-2024)
 - 13.7.4 GlaxoSmithKline Main Business Overview
 - 13.7.5 GlaxoSmithKline Latest Developments
- 13.8 Johnson & Johnson
 - 13.8.1 Johnson & Johnson Company Information
- 13.8.2 Johnson & Johnson Denture Cleaning Paste Product Portfolios and Specifications
- 13.8.3 Johnson & Johnson Denture Cleaning Paste Sales, Revenue, Price and Gross Margin (2019-2024)
 - 13.8.4 Johnson & Johnson Main Business Overview
 - 13.8.5 Johnson & Johnson Latest Developments
- 13.9 Lush
 - 13.9.1 Lush Company Information
 - 13.9.2 Lush Denture Cleaning Paste Product Portfolios and Specifications
- 13.9.3 Lush Denture Cleaning Paste Sales, Revenue, Price and Gross Margin (2019-2024)
 - 13.9.4 Lush Main Business Overview
 - 13.9.5 Lush Latest Developments
- 13.10 Reckitt Benckiser Group
 - 13.10.1 Reckitt Benckiser Group Company Information
- 13.10.2 Reckitt Benckiser Group Denture Cleaning Paste Product Portfolios and Specifications



- 13.10.3 Reckitt Benckiser Group Denture Cleaning Paste Sales, Revenue, Price and Gross Margin (2019-2024)
 - 13.10.4 Reckitt Benckiser Group Main Business Overview
 - 13.10.5 Reckitt Benckiser Group Latest Developments
- 13.11 Steradent
 - 13.11.1 Steradent Company Information
 - 13.11.2 Steradent Denture Cleaning Paste Product Portfolios and Specifications
- 13.11.3 Steradent Denture Cleaning Paste Sales, Revenue, Price and Gross Margin (2019-2024)
 - 13.11.4 Steradent Main Business Overview
 - 13.11.5 Steradent Latest Developments
- 13.12 Henry Schein
- 13.12.1 Henry Schein Company Information
- 13.12.2 Henry Schein Denture Cleaning Paste Product Portfolios and Specifications
- 13.12.3 Henry Schein Denture Cleaning Paste Sales, Revenue, Price and Gross Margin (2019-2024)
 - 13.12.4 Henry Schein Main Business Overview
 - 13.12.5 Henry Schein Latest Developments
- 13.13 Efferdent
 - 13.13.1 Efferdent Company Information
 - 13.13.2 Efferdent Denture Cleaning Paste Product Portfolios and Specifications
- 13.13.3 Efferdent Denture Cleaning Paste Sales, Revenue, Price and Gross Margin (2019-2024)
 - 13.13.4 Efferdent Main Business Overview
 - 13.13.5 Efferdent Latest Developments
- 13.14 Novadent
 - 13.14.1 Novadent Company Information
 - 13.14.2 Novadent Denture Cleaning Paste Product Portfolios and Specifications
- 13.14.3 Novadent Denture Cleaning Paste Sales, Revenue, Price and Gross Margin (2019-2024)
 - 13.14.4 Novadent Main Business Overview
 - 13.14.5 Novadent Latest Developments

14 RESEARCH FINDINGS AND CONCLUSION



List Of Tables

LIST OF TABLES

- Table 1. Denture Cleaning Paste Annual Sales CAGR by Geographic Region (2019,
- 2023 & 2030) & (\$ millions)
- Table 2. Denture Cleaning Paste Annual Sales CAGR by Country/Region (2019, 2023 &
- 2030) & (\$ millions)
- Table 3. Major Players of Sterilization Rate: 99.9%
- Table 4. Major Players of Sterilization Rate: 99.99%
- Table 5. Major Players of Others
- Table 6. Global Denture Cleaning Paste Sales by Type (2019-2024) & (Ton)
- Table 7. Global Denture Cleaning Paste Sales Market Share by Type (2019-2024)
- Table 8. Global Denture Cleaning Paste Revenue by Type (2019-2024) & (\$ million)
- Table 9. Global Denture Cleaning Paste Revenue Market Share by Type (2019-2024)
- Table 10. Global Denture Cleaning Paste Sale Price by Type (2019-2024) & (US\$/Kg)
- Table 11. Global Denture Cleaning Paste Sales by Application (2019-2024) & (Ton)
- Table 12. Global Denture Cleaning Paste Sales Market Share by Application (2019-2024)
- Table 13. Global Denture Cleaning Paste Revenue by Application (2019-2024)
- Table 14. Global Denture Cleaning Paste Revenue Market Share by Application (2019-2024)
- Table 15. Global Denture Cleaning Paste Sale Price by Application (2019-2024) & (US\$/Kg)
- Table 16. Global Denture Cleaning Paste Sales by Company (2019-2024) & (Ton)
- Table 17. Global Denture Cleaning Paste Sales Market Share by Company (2019-2024)
- Table 18. Global Denture Cleaning Paste Revenue by Company (2019-2024) (\$ Millions)
- Table 19. Global Denture Cleaning Paste Revenue Market Share by Company (2019-2024)
- Table 20. Global Denture Cleaning Paste Sale Price by Company (2019-2024) & (US\$/Kg)
- Table 21. Key Manufacturers Denture Cleaning Paste Producing Area Distribution and Sales Area
- Table 22. Players Denture Cleaning Paste Products Offered
- Table 23. Denture Cleaning Paste Concentration Ratio (CR3, CR5 and CR10) & (2019-2024)
- Table 24. New Products and Potential Entrants
- Table 25. Mergers & Acquisitions, Expansion



- Table 26. Global Denture Cleaning Paste Sales by Geographic Region (2019-2024) & (Ton)
- Table 27. Global Denture Cleaning Paste Sales Market Share Geographic Region (2019-2024)
- Table 28. Global Denture Cleaning Paste Revenue by Geographic Region (2019-2024) & (\$ millions)
- Table 29. Global Denture Cleaning Paste Revenue Market Share by Geographic Region (2019-2024)
- Table 30. Global Denture Cleaning Paste Sales by Country/Region (2019-2024) & (Ton)
- Table 31. Global Denture Cleaning Paste Sales Market Share by Country/Region (2019-2024)
- Table 32. Global Denture Cleaning Paste Revenue by Country/Region (2019-2024) & (\$ millions)
- Table 33. Global Denture Cleaning Paste Revenue Market Share by Country/Region (2019-2024)
- Table 34. Americas Denture Cleaning Paste Sales by Country (2019-2024) & (Ton)
- Table 35. Americas Denture Cleaning Paste Sales Market Share by Country (2019-2024)
- Table 36. Americas Denture Cleaning Paste Revenue by Country (2019-2024) & (\$ Millions)
- Table 37. Americas Denture Cleaning Paste Revenue Market Share by Country (2019-2024)
- Table 38. Americas Denture Cleaning Paste Sales by Type (2019-2024) & (Ton)
- Table 39. Americas Denture Cleaning Paste Sales by Application (2019-2024) & (Ton)
- Table 40. APAC Denture Cleaning Paste Sales by Region (2019-2024) & (Ton)
- Table 41. APAC Denture Cleaning Paste Sales Market Share by Region (2019-2024)
- Table 42. APAC Denture Cleaning Paste Revenue by Region (2019-2024) & (\$ Millions)
- Table 43. APAC Denture Cleaning Paste Revenue Market Share by Region (2019-2024)
- Table 44. APAC Denture Cleaning Paste Sales by Type (2019-2024) & (Ton)
- Table 45. APAC Denture Cleaning Paste Sales by Application (2019-2024) & (Ton)
- Table 46. Europe Denture Cleaning Paste Sales by Country (2019-2024) & (Ton)
- Table 47. Europe Denture Cleaning Paste Sales Market Share by Country (2019-2024)
- Table 48. Europe Denture Cleaning Paste Revenue by Country (2019-2024) & (\$ Millions)
- Table 49. Europe Denture Cleaning Paste Revenue Market Share by Country (2019-2024)
- Table 50. Europe Denture Cleaning Paste Sales by Type (2019-2024) & (Ton)
- Table 51. Europe Denture Cleaning Paste Sales by Application (2019-2024) & (Ton)



- Table 52. Middle East & Africa Denture Cleaning Paste Sales by Country (2019-2024) & (Ton)
- Table 53. Middle East & Africa Denture Cleaning Paste Sales Market Share by Country (2019-2024)
- Table 54. Middle East & Africa Denture Cleaning Paste Revenue by Country (2019-2024) & (\$ Millions)
- Table 55. Middle East & Africa Denture Cleaning Paste Revenue Market Share by Country (2019-2024)
- Table 56. Middle East & Africa Denture Cleaning Paste Sales by Type (2019-2024) & (Ton)
- Table 57. Middle East & Africa Denture Cleaning Paste Sales by Application (2019-2024) & (Ton)
- Table 58. Key Market Drivers & Growth Opportunities of Denture Cleaning Paste
- Table 59. Key Market Challenges & Risks of Denture Cleaning Paste
- Table 60. Key Industry Trends of Denture Cleaning Paste
- Table 61. Denture Cleaning Paste Raw Material
- Table 62. Key Suppliers of Raw Materials
- Table 63. Denture Cleaning Paste Distributors List
- Table 64. Denture Cleaning Paste Customer List
- Table 65. Global Denture Cleaning Paste Sales Forecast by Region (2025-2030) & (Ton)
- Table 66. Global Denture Cleaning Paste Revenue Forecast by Region (2025-2030) & (\$ millions)
- Table 67. Americas Denture Cleaning Paste Sales Forecast by Country (2025-2030) & (Ton)
- Table 68. Americas Denture Cleaning Paste Revenue Forecast by Country (2025-2030) & (\$ millions)
- Table 69. APAC Denture Cleaning Paste Sales Forecast by Region (2025-2030) & (Ton)
- Table 70. APAC Denture Cleaning Paste Revenue Forecast by Region (2025-2030) & (\$ millions)
- Table 71. Europe Denture Cleaning Paste Sales Forecast by Country (2025-2030) & (Ton)
- Table 72. Europe Denture Cleaning Paste Revenue Forecast by Country (2025-2030) & (\$ millions)
- Table 73. Middle East & Africa Denture Cleaning Paste Sales Forecast by Country (2025-2030) & (Ton)
- Table 74. Middle East & Africa Denture Cleaning Paste Revenue Forecast by Country (2025-2030) & (\$ millions)



Table 75. Global Denture Cleaning Paste Sales Forecast by Type (2025-2030) & (Ton)

Table 76. Global Denture Cleaning Paste Revenue Forecast by Type (2025-2030) & (\$ Millions)

Table 77. Global Denture Cleaning Paste Sales Forecast by Application (2025-2030) & (Ton)

Table 78. Global Denture Cleaning Paste Revenue Forecast by Application (2025-2030) & (\$ Millions)

Table 79. ProTech Professional Products Basic Information, Denture Cleaning Paste Manufacturing Base, Sales Area and Its Competitors

Table 80. ProTech Professional Products Denture Cleaning Paste Product Portfolios and Specifications

Table 81. ProTech Professional Products Denture Cleaning Paste Sales (Ton),

Revenue (\$ Million), Price (US\$/Kg) and Gross Margin (2019-2024)

Table 82. ProTech Professional Products Main Business

Table 83. ProTech Professional Products Latest Developments

Table 84. Prestige Consumer Healthcare Basic Information, Denture Cleaning Paste Manufacturing Base, Sales Area and Its Competitors

Table 85. Prestige Consumer Healthcare Denture Cleaning Paste Product Portfolios and Specifications

Table 86. Prestige Consumer Healthcare Denture Cleaning Paste Sales (Ton),

Revenue (\$ Million), Price (US\$/Kg) and Gross Margin (2019-2024)

Table 87. Prestige Consumer Healthcare Main Business

Table 88. Prestige Consumer Healthcare Latest Developments

Table 89. Regent Labs Inc Basic Information, Denture Cleaning Paste Manufacturing

Base, Sales Area and Its Competitors

Table 90. Regent Labs Inc Denture Cleaning Paste Product Portfolios and Specifications

Table 91. Regent Labs Inc Denture Cleaning Paste Sales (Ton), Revenue (\$ Million),

Price (US\$/Kg) and Gross Margin (2019-2024)

Table 92. Regent Labs Inc Main Business

Table 93. Regent Labs Inc Latest Developments

Table 94. Walgreens Basic Information, Denture Cleaning Paste Manufacturing Base,

Sales Area and Its Competitors

Table 95. Walgreens Denture Cleaning Paste Product Portfolios and Specifications

Table 96. Walgreens Denture Cleaning Paste Sales (Ton), Revenue (\$ Million), Price

(US\$/Kg) and Gross Margin (2019-2024)

Table 97. Walgreens Main Business

Table 98. Walgreens Latest Developments

Table 99. Novalab Basic Information, Denture Cleaning Paste Manufacturing Base,



Sales Area and Its Competitors

Table 100. Novalab Denture Cleaning Paste Product Portfolios and Specifications

Table 101. Novalab Denture Cleaning Paste Sales (Ton), Revenue (\$ Million), Price

(US\$/Kg) and Gross Margin (2019-2024)

Table 102. Novalab Main Business

Table 103. Novalab Latest Developments

Table 104. P&G Basic Information, Denture Cleaning Paste Manufacturing Base, Sales

Area and Its Competitors

Table 105. P&G Denture Cleaning Paste Product Portfolios and Specifications

Table 106. P&G Denture Cleaning Paste Sales (Ton), Revenue (\$ Million), Price

(US\$/Kg) and Gross Margin (2019-2024)

Table 107. P&G Main Business

Table 108. P&G Latest Developments

Table 109. GlaxoSmithKline Basic Information, Denture Cleaning Paste Manufacturing

Base, Sales Area and Its Competitors

Table 110. GlaxoSmithKline Denture Cleaning Paste Product Portfolios and

Specifications

Table 111. GlaxoSmithKline Denture Cleaning Paste Sales (Ton), Revenue (\$ Million),

Price (US\$/Kg) and Gross Margin (2019-2024)

Table 112. GlaxoSmithKline Main Business

Table 113. GlaxoSmithKline Latest Developments

Table 114. Johnson & Johnson Basic Information, Denture Cleaning Paste

Manufacturing Base, Sales Area and Its Competitors

Table 115. Johnson & Johnson Denture Cleaning Paste Product Portfolios and

Specifications

Table 116. Johnson & Johnson Denture Cleaning Paste Sales (Ton), Revenue (\$

Million), Price (US\$/Kg) and Gross Margin (2019-2024)

Table 117. Johnson & Johnson Main Business

Table 118. Johnson & Johnson Latest Developments

Table 119. Lush Basic Information, Denture Cleaning Paste Manufacturing Base, Sales

Area and Its Competitors

Table 120. Lush Denture Cleaning Paste Product Portfolios and Specifications

Table 121. Lush Denture Cleaning Paste Sales (Ton), Revenue (\$ Million), Price

(US\$/Kg) and Gross Margin (2019-2024)

Table 122. Lush Main Business

Table 123. Lush Latest Developments

Table 124. Reckitt Benckiser Group Basic Information, Denture Cleaning Paste

Manufacturing Base, Sales Area and Its Competitors

Table 125. Reckitt Benckiser Group Denture Cleaning Paste Product Portfolios and



Specifications

Table 126. Reckitt Benckiser Group Denture Cleaning Paste Sales (Ton), Revenue (\$ Million), Price (US\$/Kg) and Gross Margin (2019-2024)

Table 127. Reckitt Benckiser Group Main Business

Table 128. Reckitt Benckiser Group Latest Developments

Table 129. Steradent Basic Information, Denture Cleaning Paste Manufacturing Base, Sales Area and Its Competitors

Table 130. Steradent Denture Cleaning Paste Product Portfolios and Specifications

Table 131. Steradent Denture Cleaning Paste Sales (Ton), Revenue (\$ Million), Price (US\$/Kg) and Gross Margin (2019-2024)

Table 132. Steradent Main Business

Table 133. Steradent Latest Developments

Table 134. Henry Schein Basic Information, Denture Cleaning Paste Manufacturing

Base, Sales Area and Its Competitors

Table 135. Henry Schein Denture Cleaning Paste Product Portfolios and Specifications

Table 136. Henry Schein Denture Cleaning Paste Sales (Ton), Revenue (\$ Million),

Price (US\$/Kg) and Gross Margin (2019-2024)

Table 137. Henry Schein Main Business

Table 138. Henry Schein Latest Developments

Table 139. Efferdent Basic Information, Denture Cleaning Paste Manufacturing Base,

Sales Area and Its Competitors

Table 140. Efferdent Denture Cleaning Paste Product Portfolios and Specifications

Table 141. Efferdent Denture Cleaning Paste Sales (Ton), Revenue (\$ Million), Price (US\$/Kg) and Gross Margin (2019-2024)

Table 142. Efferdent Main Business

Table 143. Efferdent Latest Developments

Table 144. Novadent Basic Information, Denture Cleaning Paste Manufacturing Base,

Sales Area and Its Competitors

Table 145. Novadent Denture Cleaning Paste Product Portfolios and Specifications

Table 146. Novadent Denture Cleaning Paste Sales (Ton), Revenue (\$ Million), Price

(US\$/Kg) and Gross Margin (2019-2024)

Table 147. Novadent Main Business

Table 148. Novadent Latest Developments



List Of Figures

LIST OF FIGURES

- Figure 1. Picture of Denture Cleaning Paste
- Figure 2. Denture Cleaning Paste Report Years Considered
- Figure 3. Research Objectives
- Figure 4. Research Methodology
- Figure 5. Research Process and Data Source
- Figure 6. Global Denture Cleaning Paste Sales Growth Rate 2019-2030 (Ton)
- Figure 7. Global Denture Cleaning Paste Revenue Growth Rate 2019-2030 (\$ Millions)
- Figure 8. Denture Cleaning Paste Sales by Region (2019, 2023 & 2030) & (\$ Millions)
- Figure 9. Product Picture of Sterilization Rate: 99.9%
- Figure 10. Product Picture of Sterilization Rate: 99.99%
- Figure 11. Product Picture of Others
- Figure 12. Global Denture Cleaning Paste Sales Market Share by Type in 2023
- Figure 13. Global Denture Cleaning Paste Revenue Market Share by Type (2019-2024)
- Figure 14. Denture Cleaning Paste Consumed in Full Plate Dentures
- Figure 15. Global Denture Cleaning Paste Market: Full Plate Dentures (2019-2024) & (Ton)
- Figure 16. Denture Cleaning Paste Consumed in Partial Dentures
- Figure 17. Global Denture Cleaning Paste Market: Partial Dentures (2019-2024) & (Ton)
- Figure 18. Global Denture Cleaning Paste Sales Market Share by Application (2023)
- Figure 19. Global Denture Cleaning Paste Revenue Market Share by Application in 2023
- Figure 20. Denture Cleaning Paste Sales Market by Company in 2023 (Ton)
- Figure 21. Global Denture Cleaning Paste Sales Market Share by Company in 2023
- Figure 22. Denture Cleaning Paste Revenue Market by Company in 2023 (\$ Million)
- Figure 23. Global Denture Cleaning Paste Revenue Market Share by Company in 2023
- Figure 24. Global Denture Cleaning Paste Sales Market Share by Geographic Region (2019-2024)
- Figure 25. Global Denture Cleaning Paste Revenue Market Share by Geographic Region in 2023
- Figure 26. Americas Denture Cleaning Paste Sales 2019-2024 (Ton)
- Figure 27. Americas Denture Cleaning Paste Revenue 2019-2024 (\$ Millions)
- Figure 28. APAC Denture Cleaning Paste Sales 2019-2024 (Ton)
- Figure 29. APAC Denture Cleaning Paste Revenue 2019-2024 (\$ Millions)
- Figure 30. Europe Denture Cleaning Paste Sales 2019-2024 (Ton)
- Figure 31. Europe Denture Cleaning Paste Revenue 2019-2024 (\$ Millions)



- Figure 32. Middle East & Africa Denture Cleaning Paste Sales 2019-2024 (Ton)
- Figure 33. Middle East & Africa Denture Cleaning Paste Revenue 2019-2024 (\$ Millions)
- Figure 34. Americas Denture Cleaning Paste Sales Market Share by Country in 2023
- Figure 35. Americas Denture Cleaning Paste Revenue Market Share by Country in 2023
- Figure 36. Americas Denture Cleaning Paste Sales Market Share by Type (2019-2024)
- Figure 37. Americas Denture Cleaning Paste Sales Market Share by Application (2019-2024)
- Figure 38. United States Denture Cleaning Paste Revenue Growth 2019-2024 (\$ Millions)
- Figure 39. Canada Denture Cleaning Paste Revenue Growth 2019-2024 (\$ Millions)
- Figure 40. Mexico Denture Cleaning Paste Revenue Growth 2019-2024 (\$ Millions)
- Figure 41. Brazil Denture Cleaning Paste Revenue Growth 2019-2024 (\$ Millions)
- Figure 42. APAC Denture Cleaning Paste Sales Market Share by Region in 2023
- Figure 43. APAC Denture Cleaning Paste Revenue Market Share by Regions in 2023
- Figure 44. APAC Denture Cleaning Paste Sales Market Share by Type (2019-2024)
- Figure 45. APAC Denture Cleaning Paste Sales Market Share by Application (2019-2024)
- Figure 46. China Denture Cleaning Paste Revenue Growth 2019-2024 (\$ Millions)
- Figure 47. Japan Denture Cleaning Paste Revenue Growth 2019-2024 (\$ Millions)
- Figure 48. South Korea Denture Cleaning Paste Revenue Growth 2019-2024 (\$ Millions)
- Figure 49. Southeast Asia Denture Cleaning Paste Revenue Growth 2019-2024 (\$ Millions)
- Figure 50. India Denture Cleaning Paste Revenue Growth 2019-2024 (\$ Millions)
- Figure 51. Australia Denture Cleaning Paste Revenue Growth 2019-2024 (\$ Millions)
- Figure 52. China Taiwan Denture Cleaning Paste Revenue Growth 2019-2024 (\$ Millions)
- Figure 53. Europe Denture Cleaning Paste Sales Market Share by Country in 2023
- Figure 54. Europe Denture Cleaning Paste Revenue Market Share by Country in 2023
- Figure 55. Europe Denture Cleaning Paste Sales Market Share by Type (2019-2024)
- Figure 56. Europe Denture Cleaning Paste Sales Market Share by Application (2019-2024)
- Figure 57. Germany Denture Cleaning Paste Revenue Growth 2019-2024 (\$ Millions)
- Figure 58. France Denture Cleaning Paste Revenue Growth 2019-2024 (\$ Millions)
- Figure 59. UK Denture Cleaning Paste Revenue Growth 2019-2024 (\$ Millions)
- Figure 60. Italy Denture Cleaning Paste Revenue Growth 2019-2024 (\$ Millions)
- Figure 61. Russia Denture Cleaning Paste Revenue Growth 2019-2024 (\$ Millions)



Figure 62. Middle East & Africa Denture Cleaning Paste Sales Market Share by Country in 2023

Figure 63. Middle East & Africa Denture Cleaning Paste Revenue Market Share by Country in 2023

Figure 64. Middle East & Africa Denture Cleaning Paste Sales Market Share by Type (2019-2024)

Figure 65. Middle East & Africa Denture Cleaning Paste Sales Market Share by Application (2019-2024)

Figure 66. Egypt Denture Cleaning Paste Revenue Growth 2019-2024 (\$ Millions)

Figure 67. South Africa Denture Cleaning Paste Revenue Growth 2019-2024 (\$ Millions)

Figure 68. Israel Denture Cleaning Paste Revenue Growth 2019-2024 (\$ Millions)

Figure 69. Turkey Denture Cleaning Paste Revenue Growth 2019-2024 (\$ Millions)

Figure 70. GCC Country Denture Cleaning Paste Revenue Growth 2019-2024 (\$ Millions)

Figure 71. Manufacturing Cost Structure Analysis of Denture Cleaning Paste in 2023

Figure 72. Manufacturing Process Analysis of Denture Cleaning Paste

Figure 73. Industry Chain Structure of Denture Cleaning Paste

Figure 74. Channels of Distribution

Figure 75. Global Denture Cleaning Paste Sales Market Forecast by Region (2025-2030)

Figure 76. Global Denture Cleaning Paste Revenue Market Share Forecast by Region (2025-2030)

Figure 77. Global Denture Cleaning Paste Sales Market Share Forecast by Type (2025-2030)

Figure 78. Global Denture Cleaning Paste Revenue Market Share Forecast by Type (2025-2030)

Figure 79. Global Denture Cleaning Paste Sales Market Share Forecast by Application (2025-2030)

Figure 80. Global Denture Cleaning Paste Revenue Market Share Forecast by Application (2025-2030)



I would like to order

Product name: Global Denture Cleaning Paste Market Growth 2024-2030

Product link: https://marketpublishers.com/r/G12C590FA95BEN.html

Price: US\$ 3,660.00 (Single User License / Electronic Delivery)

If you want to order Corporate License or Hard Copy, please, contact our Customer

Service:

info@marketpublishers.com

Payment

To pay by Credit Card (Visa, MasterCard, American Express, PayPal), please, click button on product page https://marketpublishers.com/r/G12C590FA95BEN.html

To pay by Wire Transfer, please, fill in your contact details in the form below:

First name:	
Last name:	
Email:	
Company:	
Address:	
City:	
Zip code:	
Country:	
Tel:	
Fax:	
Your message:	
	**All fields are required
	Custumer signature

Please, note that by ordering from marketpublishers.com you are agreeing to our Terms & Conditions at https://marketpublishers.com/docs/terms.html

To place an order via fax simply print this form, fill in the information below and fax the completed form to +44 20 7900 3970