

Global Dental X-ray Tube Market Growth 2024-2030

https://marketpublishers.com/r/GF3192BEF6AFEN.html

Date: January 2024

Pages: 107

Price: US\$ 3,660.00 (Single User License)

ID: GF3192BEF6AFEN

Abstracts

The report requires updating with new data and is sent in 48 hours after order is placed.

According to our LPI (LP Information) latest study, the global Dental X-ray Tube market size was valued at US\$ 198.5 million in 2023. With growing demand in downstream market, the Dental X-ray Tube is forecast to a readjusted size of US\$ 326.4 million by 2030 with a CAGR of 7.4% during review period.

The research report highlights the growth potential of the global Dental X-ray Tube market. Dental X-ray Tube are expected to show stable growth in the future market. However, product differentiation, reducing costs, and supply chain optimization remain crucial for the widespread adoption of Dental X-ray Tube. Market players need to invest in research and development, forge strategic partnerships, and align their offerings with evolving consumer preferences to capitalize on the immense opportunities presented by the Dental X-ray Tube market.

An X-ray tube is an energy converter. It receives electrical energy and converts it into two other forms: x-radiation and heat. The heat is an undesirable byproduct. X-ray tubes are designed and constructed to maximize X-ray production and to dissipate heat as rapidly as possible.

The top 5 manufacturers held about 50.25% of the market share in 2019.

Key Features:

The report on Dental X-ray Tube market reflects various aspects and provide valuable insights into the industry.

Market Size and Growth: The research report provide an overview of the current size



and growth of the Dental X-ray Tube market. It may include historical data, market segmentation by Type (e.g., Stationary Anode, Rotating Anode), and regional breakdowns.

Market Drivers and Challenges: The report can identify and analyse the factors driving the growth of the Dental X-ray Tube market, such as government regulations, environmental concerns, technological advancements, and changing consumer preferences. It can also highlight the challenges faced by the industry, including infrastructure limitations, range anxiety, and high upfront costs.

Competitive Landscape: The research report provides analysis of the competitive landscape within the Dental X-ray Tube market. It includes profiles of key players, their market share, strategies, and product offerings. The report can also highlight emerging players and their potential impact on the market.

Technological Developments: The research report can delve into the latest technological developments in the Dental X-ray Tube industry. This include advancements in Dental X-ray Tube technology, Dental X-ray Tube new entrants, Dental X-ray Tube new investment, and other innovations that are shaping the future of Dental X-ray Tube.

Downstream Procumbent Preference: The report can shed light on customer procumbent behaviour and adoption trends in the Dental X-ray Tube market. It includes factors influencing customer ' purchasing decisions, preferences for Dental X-ray Tube product.

Government Policies and Incentives: The research report analyse the impact of government policies and incentives on the Dental X-ray Tube market. This may include an assessment of regulatory frameworks, subsidies, tax incentives, and other measures aimed at promoting Dental X-ray Tube market. The report also evaluates the effectiveness of these policies in driving market growth.

Environmental Impact and Sustainability: The research report assess the environmental impact and sustainability aspects of the Dental X-ray Tube market.

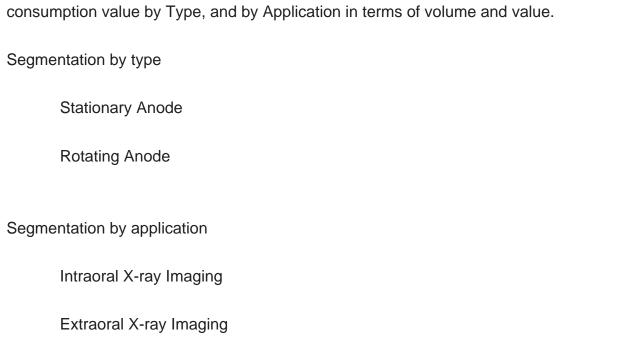
Market Forecasts and Future Outlook: Based on the analysis conducted, the research report provide market forecasts and outlook for the Dental X-ray Tube industry. This includes projections of market size, growth rates, regional trends, and predictions on technological advancements and policy developments.



Recommendations and Opportunities: The report conclude with recommendations for industry stakeholders, policymakers, and investors. It highlights potential opportunities for market players to capitalize on emerging trends, overcome challenges, and contribute to the growth and development of the Dental X-ray Tube market.

Market Segmentation:

Dental X-ray Tube market is split by Type and by Application. For the period 2019-2030, the growth among segments provides accurate calculations and forecasts for consumption value by Type, and by Application in terms of volume and value.



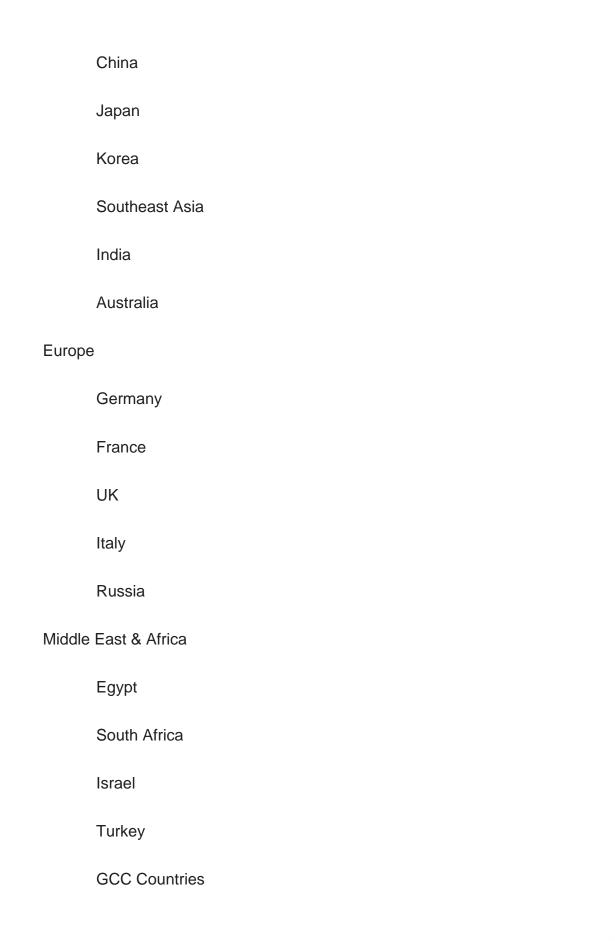
This report also splits the market by region:

Americ	cas
	United States
	Canada
	Mexico

APAC

Brazil

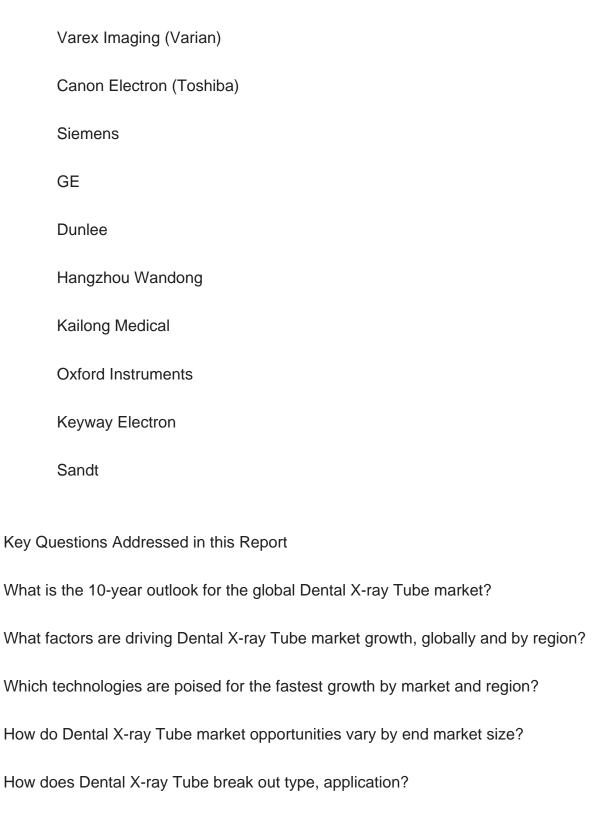




The below companies that are profiled have been selected based on inputs gathered



from primary experts and analyzing the company's coverage, product portfolio, its market penetration.





Contents

1 SCOPE OF THE REPORT

- 1.1 Market Introduction
- 1.2 Years Considered
- 1.3 Research Objectives
- 1.4 Market Research Methodology
- 1.5 Research Process and Data Source
- 1.6 Economic Indicators
- 1.7 Currency Considered
- 1.8 Market Estimation Caveats

2 EXECUTIVE SUMMARY

- 2.1 World Market Overview
 - 2.1.1 Global Dental X-ray Tube Annual Sales 2019-2030
- 2.1.2 World Current & Future Analysis for Dental X-ray Tube by Geographic Region, 2019, 2023 & 2030
- 2.1.3 World Current & Future Analysis for Dental X-ray Tube by Country/Region, 2019, 2023 & 2030
- 2.2 Dental X-ray Tube Segment by Type
 - 2.2.1 Stationary Anode
 - 2.2.2 Rotating Anode
- 2.3 Dental X-ray Tube Sales by Type
 - 2.3.1 Global Dental X-ray Tube Sales Market Share by Type (2019-2024)
 - 2.3.2 Global Dental X-ray Tube Revenue and Market Share by Type (2019-2024)
 - 2.3.3 Global Dental X-ray Tube Sale Price by Type (2019-2024)
- 2.4 Dental X-ray Tube Segment by Application
 - 2.4.1 Intraoral X-ray Imaging
 - 2.4.2 Extraoral X-ray Imaging
- 2.5 Dental X-ray Tube Sales by Application
 - 2.5.1 Global Dental X-ray Tube Sale Market Share by Application (2019-2024)
- 2.5.2 Global Dental X-ray Tube Revenue and Market Share by Application (2019-2024)
 - 2.5.3 Global Dental X-ray Tube Sale Price by Application (2019-2024)

3 GLOBAL DENTAL X-RAY TUBE BY COMPANY



- 3.1 Global Dental X-ray Tube Breakdown Data by Company
 - 3.1.1 Global Dental X-ray Tube Annual Sales by Company (2019-2024)
 - 3.1.2 Global Dental X-ray Tube Sales Market Share by Company (2019-2024)
- 3.2 Global Dental X-ray Tube Annual Revenue by Company (2019-2024)
 - 3.2.1 Global Dental X-ray Tube Revenue by Company (2019-2024)
 - 3.2.2 Global Dental X-ray Tube Revenue Market Share by Company (2019-2024)
- 3.3 Global Dental X-ray Tube Sale Price by Company
- 3.4 Key Manufacturers Dental X-ray Tube Producing Area Distribution, Sales Area, Product Type
 - 3.4.1 Key Manufacturers Dental X-ray Tube Product Location Distribution
 - 3.4.2 Players Dental X-ray Tube Products Offered
- 3.5 Market Concentration Rate Analysis
 - 3.5.1 Competition Landscape Analysis
 - 3.5.2 Concentration Ratio (CR3, CR5 and CR10) & (2019-2024)
- 3.6 New Products and Potential Entrants
- 3.7 Mergers & Acquisitions, Expansion

4 WORLD HISTORIC REVIEW FOR DENTAL X-RAY TUBE BY GEOGRAPHIC REGION

- 4.1 World Historic Dental X-ray Tube Market Size by Geographic Region (2019-2024)
- 4.1.1 Global Dental X-ray Tube Annual Sales by Geographic Region (2019-2024)
- 4.1.2 Global Dental X-ray Tube Annual Revenue by Geographic Region (2019-2024)
- 4.2 World Historic Dental X-ray Tube Market Size by Country/Region (2019-2024)
 - 4.2.1 Global Dental X-ray Tube Annual Sales by Country/Region (2019-2024)
 - 4.2.2 Global Dental X-ray Tube Annual Revenue by Country/Region (2019-2024)
- 4.3 Americas Dental X-ray Tube Sales Growth
- 4.4 APAC Dental X-ray Tube Sales Growth
- 4.5 Europe Dental X-ray Tube Sales Growth
- 4.6 Middle East & Africa Dental X-ray Tube Sales Growth

5 AMERICAS

- 5.1 Americas Dental X-ray Tube Sales by Country
 - 5.1.1 Americas Dental X-ray Tube Sales by Country (2019-2024)
 - 5.1.2 Americas Dental X-ray Tube Revenue by Country (2019-2024)
- 5.2 Americas Dental X-ray Tube Sales by Type
- 5.3 Americas Dental X-ray Tube Sales by Application
- 5.4 United States



- 5.5 Canada
- 5.6 Mexico
- 5.7 Brazil

6 APAC

- 6.1 APAC Dental X-ray Tube Sales by Region
 - 6.1.1 APAC Dental X-ray Tube Sales by Region (2019-2024)
 - 6.1.2 APAC Dental X-ray Tube Revenue by Region (2019-2024)
- 6.2 APAC Dental X-ray Tube Sales by Type
- 6.3 APAC Dental X-ray Tube Sales by Application
- 6.4 China
- 6.5 Japan
- 6.6 South Korea
- 6.7 Southeast Asia
- 6.8 India
- 6.9 Australia
- 6.10 China Taiwan

7 EUROPE

- 7.1 Europe Dental X-ray Tube by Country
 - 7.1.1 Europe Dental X-ray Tube Sales by Country (2019-2024)
- 7.1.2 Europe Dental X-ray Tube Revenue by Country (2019-2024)
- 7.2 Europe Dental X-ray Tube Sales by Type
- 7.3 Europe Dental X-ray Tube Sales by Application
- 7.4 Germany
- 7.5 France
- 7.6 UK
- 7.7 Italy
- 7.8 Russia

8 MIDDLE EAST & AFRICA

- 8.1 Middle East & Africa Dental X-ray Tube by Country
 - 8.1.1 Middle East & Africa Dental X-ray Tube Sales by Country (2019-2024)
 - 8.1.2 Middle East & Africa Dental X-ray Tube Revenue by Country (2019-2024)
- 8.2 Middle East & Africa Dental X-ray Tube Sales by Type
- 8.3 Middle East & Africa Dental X-ray Tube Sales by Application



- 8.4 Egypt
- 8.5 South Africa
- 8.6 Israel
- 8.7 Turkey
- 8.8 GCC Countries

9 MARKET DRIVERS, CHALLENGES AND TRENDS

- 9.1 Market Drivers & Growth Opportunities
- 9.2 Market Challenges & Risks
- 9.3 Industry Trends

10 MANUFACTURING COST STRUCTURE ANALYSIS

- 10.1 Raw Material and Suppliers
- 10.2 Manufacturing Cost Structure Analysis of Dental X-ray Tube
- 10.3 Manufacturing Process Analysis of Dental X-ray Tube
- 10.4 Industry Chain Structure of Dental X-ray Tube

11 MARKETING, DISTRIBUTORS AND CUSTOMER

- 11.1 Sales Channel
 - 11.1.1 Direct Channels
 - 11.1.2 Indirect Channels
- 11.2 Dental X-ray Tube Distributors
- 11.3 Dental X-ray Tube Customer

12 WORLD FORECAST REVIEW FOR DENTAL X-RAY TUBE BY GEOGRAPHIC REGION

- 12.1 Global Dental X-ray Tube Market Size Forecast by Region
 - 12.1.1 Global Dental X-ray Tube Forecast by Region (2025-2030)
 - 12.1.2 Global Dental X-ray Tube Annual Revenue Forecast by Region (2025-2030)
- 12.2 Americas Forecast by Country
- 12.3 APAC Forecast by Region
- 12.4 Europe Forecast by Country
- 12.5 Middle East & Africa Forecast by Country
- 12.6 Global Dental X-ray Tube Forecast by Type
- 12.7 Global Dental X-ray Tube Forecast by Application



13 KEY PLAYERS ANALYSIS

- 13.1 Varex Imaging (Varian)
 - 13.1.1 Varex Imaging (Varian) Company Information
 - 13.1.2 Varex Imaging (Varian) Dental X-ray Tube Product Portfolios and Specifications
- 13.1.3 Varex Imaging (Varian) Dental X-ray Tube Sales, Revenue, Price and Gross Margin (2019-2024)
 - 13.1.4 Varex Imaging (Varian) Main Business Overview
 - 13.1.5 Varex Imaging (Varian) Latest Developments
- 13.2 Canon Electron (Toshiba)
 - 13.2.1 Canon Electron (Toshiba) Company Information
- 13.2.2 Canon Electron (Toshiba) Dental X-ray Tube Product Portfolios and Specifications
- 13.2.3 Canon Electron (Toshiba) Dental X-ray Tube Sales, Revenue, Price and Gross Margin (2019-2024)
 - 13.2.4 Canon Electron (Toshiba) Main Business Overview
 - 13.2.5 Canon Electron (Toshiba) Latest Developments
- 13.3 Siemens
 - 13.3.1 Siemens Company Information
 - 13.3.2 Siemens Dental X-ray Tube Product Portfolios and Specifications
- 13.3.3 Siemens Dental X-ray Tube Sales, Revenue, Price and Gross Margin (2019-2024)
 - 13.3.4 Siemens Main Business Overview
 - 13.3.5 Siemens Latest Developments
- 13.4 GE
 - 13.4.1 GE Company Information
 - 13.4.2 GE Dental X-ray Tube Product Portfolios and Specifications
 - 13.4.3 GE Dental X-ray Tube Sales, Revenue, Price and Gross Margin (2019-2024)
 - 13.4.4 GE Main Business Overview
 - 13.4.5 GE Latest Developments
- 13.5 Dunlee
 - 13.5.1 Dunlee Company Information
 - 13.5.2 Dunlee Dental X-ray Tube Product Portfolios and Specifications
- 13.5.3 Dunlee Dental X-ray Tube Sales, Revenue, Price and Gross Margin (2019-2024)
 - 13.5.4 Dunlee Main Business Overview
 - 13.5.5 Dunlee Latest Developments
- 13.6 Hangzhou Wandong



- 13.6.1 Hangzhou Wandong Company Information
- 13.6.2 Hangzhou Wandong Dental X-ray Tube Product Portfolios and Specifications
- 13.6.3 Hangzhou Wandong Dental X-ray Tube Sales, Revenue, Price and Gross Margin (2019-2024)
 - 13.6.4 Hangzhou Wandong Main Business Overview
 - 13.6.5 Hangzhou Wandong Latest Developments
- 13.7 Kailong Medical
 - 13.7.1 Kailong Medical Company Information
 - 13.7.2 Kailong Medical Dental X-ray Tube Product Portfolios and Specifications
- 13.7.3 Kailong Medical Dental X-ray Tube Sales, Revenue, Price and Gross Margin (2019-2024)
 - 13.7.4 Kailong Medical Main Business Overview
 - 13.7.5 Kailong Medical Latest Developments
- 13.8 Oxford Instruments
 - 13.8.1 Oxford Instruments Company Information
 - 13.8.2 Oxford Instruments Dental X-ray Tube Product Portfolios and Specifications
- 13.8.3 Oxford Instruments Dental X-ray Tube Sales, Revenue, Price and Gross Margin (2019-2024)
 - 13.8.4 Oxford Instruments Main Business Overview
 - 13.8.5 Oxford Instruments Latest Developments
- 13.9 Keyway Electron
 - 13.9.1 Keyway Electron Company Information
 - 13.9.2 Keyway Electron Dental X-ray Tube Product Portfolios and Specifications
- 13.9.3 Keyway Electron Dental X-ray Tube Sales, Revenue, Price and Gross Margin (2019-2024)
 - 13.9.4 Keyway Electron Main Business Overview
 - 13.9.5 Keyway Electron Latest Developments
- 13.10 Sandt
 - 13.10.1 Sandt Company Information
 - 13.10.2 Sandt Dental X-ray Tube Product Portfolios and Specifications
- 13.10.3 Sandt Dental X-ray Tube Sales, Revenue, Price and Gross Margin (2019-2024)
 - 13.10.4 Sandt Main Business Overview
 - 13.10.5 Sandt Latest Developments

14 RESEARCH FINDINGS AND CONCLUSION



List Of Tables

LIST OF TABLES

- Table 1. Dental X-ray Tube Annual Sales CAGR by Geographic Region (2019, 2023 &
- 2030) & (\$ millions)
- Table 2. Dental X-ray Tube Annual Sales CAGR by Country/Region (2019, 2023 &
- 2030) & (\$ millions)
- Table 3. Major Players of Stationary Anode
- Table 4. Major Players of Rotating Anode
- Table 5. Global Dental X-ray Tube Sales by Type (2019-2024) & (Unit)
- Table 6. Global Dental X-ray Tube Sales Market Share by Type (2019-2024)
- Table 7. Global Dental X-ray Tube Revenue by Type (2019-2024) & (\$ million)
- Table 8. Global Dental X-ray Tube Revenue Market Share by Type (2019-2024)
- Table 9. Global Dental X-ray Tube Sale Price by Type (2019-2024) & (K USD/Unit)
- Table 10. Global Dental X-ray Tube Sales by Application (2019-2024) & (Unit)
- Table 11. Global Dental X-ray Tube Sales Market Share by Application (2019-2024)
- Table 12. Global Dental X-ray Tube Revenue by Application (2019-2024)
- Table 13. Global Dental X-ray Tube Revenue Market Share by Application (2019-2024)
- Table 14. Global Dental X-ray Tube Sale Price by Application (2019-2024) & (K USD/Unit)
- Table 15. Global Dental X-ray Tube Sales by Company (2019-2024) & (Unit)
- Table 16. Global Dental X-ray Tube Sales Market Share by Company (2019-2024)
- Table 17. Global Dental X-ray Tube Revenue by Company (2019-2024) (\$ Millions)
- Table 18. Global Dental X-ray Tube Revenue Market Share by Company (2019-2024)
- Table 19. Global Dental X-ray Tube Sale Price by Company (2019-2024) & (K USD/Unit)
- Table 20. Key Manufacturers Dental X-ray Tube Producing Area Distribution and Sales Area
- Table 21. Players Dental X-ray Tube Products Offered
- Table 22. Dental X-ray Tube Concentration Ratio (CR3, CR5 and CR10) & (2019-2024)
- Table 23. New Products and Potential Entrants
- Table 24. Mergers & Acquisitions, Expansion
- Table 25. Global Dental X-ray Tube Sales by Geographic Region (2019-2024) & (Unit)
- Table 26. Global Dental X-ray Tube Sales Market Share Geographic Region (2019-2024)
- Table 27. Global Dental X-ray Tube Revenue by Geographic Region (2019-2024) & (\$ millions)
- Table 28. Global Dental X-ray Tube Revenue Market Share by Geographic Region



(2019-2024)

Table 29. Global Dental X-ray Tube Sales by Country/Region (2019-2024) & (Unit)

Table 30. Global Dental X-ray Tube Sales Market Share by Country/Region (2019-2024)

Table 31. Global Dental X-ray Tube Revenue by Country/Region (2019-2024) & (\$ millions)

Table 32. Global Dental X-ray Tube Revenue Market Share by Country/Region (2019-2024)

Table 33. Americas Dental X-ray Tube Sales by Country (2019-2024) & (Unit)

Table 34. Americas Dental X-ray Tube Sales Market Share by Country (2019-2024)

Table 35. Americas Dental X-ray Tube Revenue by Country (2019-2024) & (\$ Millions)

Table 36. Americas Dental X-ray Tube Revenue Market Share by Country (2019-2024)

Table 37. Americas Dental X-ray Tube Sales by Type (2019-2024) & (Unit)

Table 38. Americas Dental X-ray Tube Sales by Application (2019-2024) & (Unit)

Table 39. APAC Dental X-ray Tube Sales by Region (2019-2024) & (Unit)

Table 40. APAC Dental X-ray Tube Sales Market Share by Region (2019-2024)

Table 41. APAC Dental X-ray Tube Revenue by Region (2019-2024) & (\$ Millions)

Table 42. APAC Dental X-ray Tube Revenue Market Share by Region (2019-2024)

Table 43. APAC Dental X-ray Tube Sales by Type (2019-2024) & (Unit)

Table 44. APAC Dental X-ray Tube Sales by Application (2019-2024) & (Unit)

Table 45. Europe Dental X-ray Tube Sales by Country (2019-2024) & (Unit)

Table 46. Europe Dental X-ray Tube Sales Market Share by Country (2019-2024)

Table 47. Europe Dental X-ray Tube Revenue by Country (2019-2024) & (\$ Millions)

Table 48. Europe Dental X-ray Tube Revenue Market Share by Country (2019-2024)

Table 49. Europe Dental X-ray Tube Sales by Type (2019-2024) & (Unit)

Table 50. Europe Dental X-ray Tube Sales by Application (2019-2024) & (Unit)

Table 51. Middle East & Africa Dental X-ray Tube Sales by Country (2019-2024) & (Unit)

Table 52. Middle East & Africa Dental X-ray Tube Sales Market Share by Country (2019-2024)

Table 53. Middle East & Africa Dental X-ray Tube Revenue by Country (2019-2024) & (\$ Millions)

Table 54. Middle East & Africa Dental X-ray Tube Revenue Market Share by Country (2019-2024)

Table 55. Middle East & Africa Dental X-ray Tube Sales by Type (2019-2024) & (Unit)

Table 56. Middle East & Africa Dental X-ray Tube Sales by Application (2019-2024) & (Unit)

Table 57. Key Market Drivers & Growth Opportunities of Dental X-ray Tube

Table 58. Key Market Challenges & Risks of Dental X-ray Tube



- Table 59. Key Industry Trends of Dental X-ray Tube
- Table 60. Dental X-ray Tube Raw Material
- Table 61. Key Suppliers of Raw Materials
- Table 62. Dental X-ray Tube Distributors List
- Table 63. Dental X-ray Tube Customer List
- Table 64. Global Dental X-ray Tube Sales Forecast by Region (2025-2030) & (Unit)
- Table 65. Global Dental X-ray Tube Revenue Forecast by Region (2025-2030) & (\$ millions)
- Table 66. Americas Dental X-ray Tube Sales Forecast by Country (2025-2030) & (Unit)
- Table 67. Americas Dental X-ray Tube Revenue Forecast by Country (2025-2030) & (\$ millions)
- Table 68. APAC Dental X-ray Tube Sales Forecast by Region (2025-2030) & (Unit)
- Table 69. APAC Dental X-ray Tube Revenue Forecast by Region (2025-2030) & (\$ millions)
- Table 70. Europe Dental X-ray Tube Sales Forecast by Country (2025-2030) & (Unit)
- Table 71. Europe Dental X-ray Tube Revenue Forecast by Country (2025-2030) & (\$ millions)
- Table 72. Middle East & Africa Dental X-ray Tube Sales Forecast by Country (2025-2030) & (Unit)
- Table 73. Middle East & Africa Dental X-ray Tube Revenue Forecast by Country (2025-2030) & (\$ millions)
- Table 74. Global Dental X-ray Tube Sales Forecast by Type (2025-2030) & (Unit)
- Table 75. Global Dental X-ray Tube Revenue Forecast by Type (2025-2030) & (\$ Millions)
- Table 76. Global Dental X-ray Tube Sales Forecast by Application (2025-2030) & (Unit)
- Table 77. Global Dental X-ray Tube Revenue Forecast by Application (2025-2030) & (\$ Millions)
- Table 78. Varex Imaging (Varian) Basic Information, Dental X-ray Tube Manufacturing Base, Sales Area and Its Competitors
- Table 79. Varex Imaging (Varian) Dental X-ray Tube Product Portfolios and Specifications
- Table 80. Varex Imaging (Varian) Dental X-ray Tube Sales (Unit), Revenue (\$ Million),
- Price (K USD/Unit) and Gross Margin (2019-2024)
- Table 81. Varex Imaging (Varian) Main Business
- Table 82. Varex Imaging (Varian) Latest Developments
- Table 83. Canon Electron (Toshiba) Basic Information, Dental X-ray Tube
- Manufacturing Base, Sales Area and Its Competitors
- Table 84. Canon Electron (Toshiba) Dental X-ray Tube Product Portfolios and Specifications



Table 85. Canon Electron (Toshiba) Dental X-ray Tube Sales (Unit), Revenue (\$

Million), Price (K USD/Unit) and Gross Margin (2019-2024)

Table 86. Canon Electron (Toshiba) Main Business

Table 87. Canon Electron (Toshiba) Latest Developments

Table 88. Siemens Basic Information, Dental X-ray Tube Manufacturing Base, Sales

Area and Its Competitors

Table 89. Siemens Dental X-ray Tube Product Portfolios and Specifications

Table 90. Siemens Dental X-ray Tube Sales (Unit), Revenue (\$ Million), Price (K

USD/Unit) and Gross Margin (2019-2024)

Table 91. Siemens Main Business

Table 92. Siemens Latest Developments

Table 93. GE Basic Information, Dental X-ray Tube Manufacturing Base, Sales Area

and Its Competitors

Table 94. GE Dental X-ray Tube Product Portfolios and Specifications

Table 95. GE Dental X-ray Tube Sales (Unit), Revenue (\$ Million), Price (K USD/Unit)

and Gross Margin (2019-2024)

Table 96. GE Main Business

Table 97. GE Latest Developments

Table 98. Dunlee Basic Information, Dental X-ray Tube Manufacturing Base, Sales Area

and Its Competitors

Table 99. Dunlee Dental X-ray Tube Product Portfolios and Specifications

Table 100. Dunlee Dental X-ray Tube Sales (Unit), Revenue (\$ Million), Price (K

USD/Unit) and Gross Margin (2019-2024)

Table 101. Dunlee Main Business

Table 102. Dunlee Latest Developments

Table 103. Hangzhou Wandong Basic Information, Dental X-ray Tube Manufacturing

Base, Sales Area and Its Competitors

Table 104. Hangzhou Wandong Dental X-ray Tube Product Portfolios and

Specifications

Table 105. Hangzhou Wandong Dental X-ray Tube Sales (Unit), Revenue (\$ Million),

Price (K USD/Unit) and Gross Margin (2019-2024)

Table 106. Hangzhou Wandong Main Business

Table 107. Hangzhou Wandong Latest Developments

Table 108. Kailong Medical Basic Information, Dental X-ray Tube Manufacturing Base,

Sales Area and Its Competitors

Table 109. Kailong Medical Dental X-ray Tube Product Portfolios and Specifications

Table 110. Kailong Medical Dental X-ray Tube Sales (Unit), Revenue (\$ Million), Price

(K USD/Unit) and Gross Margin (2019-2024)

Table 111. Kailong Medical Main Business



Table 112. Kailong Medical Latest Developments

Table 113. Oxford Instruments Basic Information, Dental X-ray Tube Manufacturing

Base, Sales Area and Its Competitors

Table 114. Oxford Instruments Dental X-ray Tube Product Portfolios and Specifications

Table 115. Oxford Instruments Dental X-ray Tube Sales (Unit), Revenue (\$ Million),

Price (K USD/Unit) and Gross Margin (2019-2024)

Table 116. Oxford Instruments Main Business

Table 117. Oxford Instruments Latest Developments

Table 118. Keyway Electron Basic Information, Dental X-ray Tube Manufacturing Base,

Sales Area and Its Competitors

Table 119. Keyway Electron Dental X-ray Tube Product Portfolios and Specifications

Table 120. Keyway Electron Dental X-ray Tube Sales (Unit), Revenue (\$ Million), Price

(K USD/Unit) and Gross Margin (2019-2024)

Table 121. Keyway Electron Main Business

Table 122. Keyway Electron Latest Developments

Table 123. Sandt Basic Information, Dental X-ray Tube Manufacturing Base, Sales Area

and Its Competitors

Table 124. Sandt Dental X-ray Tube Product Portfolios and Specifications

Table 125. Sandt Dental X-ray Tube Sales (Unit), Revenue (\$ Million), Price (K

USD/Unit) and Gross Margin (2019-2024)

Table 126. Sandt Main Business

Table 127. Sandt Latest Developments



List Of Figures

LIST OF FIGURES

- Figure 1. Picture of Dental X-ray Tube
- Figure 2. Dental X-ray Tube Report Years Considered
- Figure 3. Research Objectives
- Figure 4. Research Methodology
- Figure 5. Research Process and Data Source
- Figure 6. Global Dental X-ray Tube Sales Growth Rate 2019-2030 (Unit)
- Figure 7. Global Dental X-ray Tube Revenue Growth Rate 2019-2030 (\$ Millions)
- Figure 8. Dental X-ray Tube Sales by Region (2019, 2023 & 2030) & (\$ Millions)
- Figure 9. Product Picture of Stationary Anode
- Figure 10. Product Picture of Rotating Anode
- Figure 11. Global Dental X-ray Tube Sales Market Share by Type in 2023
- Figure 12. Global Dental X-ray Tube Revenue Market Share by Type (2019-2024)
- Figure 13. Dental X-ray Tube Consumed in Intraoral X-ray Imaging
- Figure 14. Global Dental X-ray Tube Market: Intraoral X-ray Imaging (2019-2024) & (Unit)
- Figure 15. Dental X-ray Tube Consumed in Extraoral X-ray Imaging
- Figure 16. Global Dental X-ray Tube Market: Extraoral X-ray Imaging (2019-2024) & (Unit)
- Figure 17. Global Dental X-ray Tube Sales Market Share by Application (2023)
- Figure 18. Global Dental X-ray Tube Revenue Market Share by Application in 2023
- Figure 19. Dental X-ray Tube Sales Market by Company in 2023 (Unit)
- Figure 20. Global Dental X-ray Tube Sales Market Share by Company in 2023
- Figure 21. Dental X-ray Tube Revenue Market by Company in 2023 (\$ Million)
- Figure 22. Global Dental X-ray Tube Revenue Market Share by Company in 2023
- Figure 23. Global Dental X-ray Tube Sales Market Share by Geographic Region (2019-2024)
- Figure 24. Global Dental X-ray Tube Revenue Market Share by Geographic Region in 2023
- Figure 25. Americas Dental X-ray Tube Sales 2019-2024 (Unit)
- Figure 26. Americas Dental X-ray Tube Revenue 2019-2024 (\$ Millions)
- Figure 27. APAC Dental X-ray Tube Sales 2019-2024 (Unit)
- Figure 28. APAC Dental X-ray Tube Revenue 2019-2024 (\$ Millions)
- Figure 29. Europe Dental X-ray Tube Sales 2019-2024 (Unit)
- Figure 30. Europe Dental X-ray Tube Revenue 2019-2024 (\$ Millions)
- Figure 31. Middle East & Africa Dental X-ray Tube Sales 2019-2024 (Unit)



- Figure 32. Middle East & Africa Dental X-ray Tube Revenue 2019-2024 (\$ Millions)
- Figure 33. Americas Dental X-ray Tube Sales Market Share by Country in 2023
- Figure 34. Americas Dental X-ray Tube Revenue Market Share by Country in 2023
- Figure 35. Americas Dental X-ray Tube Sales Market Share by Type (2019-2024)
- Figure 36. Americas Dental X-ray Tube Sales Market Share by Application (2019-2024)
- Figure 37. United States Dental X-ray Tube Revenue Growth 2019-2024 (\$ Millions)
- Figure 38. Canada Dental X-ray Tube Revenue Growth 2019-2024 (\$ Millions)
- Figure 39. Mexico Dental X-ray Tube Revenue Growth 2019-2024 (\$ Millions)
- Figure 40. Brazil Dental X-ray Tube Revenue Growth 2019-2024 (\$ Millions)
- Figure 41. APAC Dental X-ray Tube Sales Market Share by Region in 2023
- Figure 42. APAC Dental X-ray Tube Revenue Market Share by Regions in 2023
- Figure 43. APAC Dental X-ray Tube Sales Market Share by Type (2019-2024)
- Figure 44. APAC Dental X-ray Tube Sales Market Share by Application (2019-2024)
- Figure 45. China Dental X-ray Tube Revenue Growth 2019-2024 (\$ Millions)
- Figure 46. Japan Dental X-ray Tube Revenue Growth 2019-2024 (\$ Millions)
- Figure 47. South Korea Dental X-ray Tube Revenue Growth 2019-2024 (\$ Millions)
- Figure 48. Southeast Asia Dental X-ray Tube Revenue Growth 2019-2024 (\$ Millions)
- Figure 49. India Dental X-ray Tube Revenue Growth 2019-2024 (\$ Millions)
- Figure 50. Australia Dental X-ray Tube Revenue Growth 2019-2024 (\$ Millions)
- Figure 51. China Taiwan Dental X-ray Tube Revenue Growth 2019-2024 (\$ Millions)
- Figure 52. Europe Dental X-ray Tube Sales Market Share by Country in 2023
- Figure 53. Europe Dental X-ray Tube Revenue Market Share by Country in 2023
- Figure 54. Europe Dental X-ray Tube Sales Market Share by Type (2019-2024)
- Figure 55. Europe Dental X-ray Tube Sales Market Share by Application (2019-2024)
- Figure 56. Germany Dental X-ray Tube Revenue Growth 2019-2024 (\$ Millions)
- Figure 57. France Dental X-ray Tube Revenue Growth 2019-2024 (\$ Millions)
- Figure 58. UK Dental X-ray Tube Revenue Growth 2019-2024 (\$ Millions)
- Figure 59. Italy Dental X-ray Tube Revenue Growth 2019-2024 (\$ Millions)
- Figure 60. Russia Dental X-ray Tube Revenue Growth 2019-2024 (\$ Millions)
- Figure 61. Middle East & Africa Dental X-ray Tube Sales Market Share by Country in 2023
- Figure 62. Middle East & Africa Dental X-ray Tube Revenue Market Share by Country in 2023
- Figure 63. Middle East & Africa Dental X-ray Tube Sales Market Share by Type (2019-2024)
- Figure 64. Middle East & Africa Dental X-ray Tube Sales Market Share by Application (2019-2024)
- Figure 65. Egypt Dental X-ray Tube Revenue Growth 2019-2024 (\$ Millions)
- Figure 66. South Africa Dental X-ray Tube Revenue Growth 2019-2024 (\$ Millions)



- Figure 67. Israel Dental X-ray Tube Revenue Growth 2019-2024 (\$ Millions)
- Figure 68. Turkey Dental X-ray Tube Revenue Growth 2019-2024 (\$ Millions)
- Figure 69. GCC Country Dental X-ray Tube Revenue Growth 2019-2024 (\$ Millions)
- Figure 70. Manufacturing Cost Structure Analysis of Dental X-ray Tube in 2023
- Figure 71. Manufacturing Process Analysis of Dental X-ray Tube
- Figure 72. Industry Chain Structure of Dental X-ray Tube
- Figure 73. Channels of Distribution
- Figure 74. Global Dental X-ray Tube Sales Market Forecast by Region (2025-2030)
- Figure 75. Global Dental X-ray Tube Revenue Market Share Forecast by Region (2025-2030)
- Figure 76. Global Dental X-ray Tube Sales Market Share Forecast by Type (2025-2030)
- Figure 77. Global Dental X-ray Tube Revenue Market Share Forecast by Type (2025-2030)
- Figure 78. Global Dental X-ray Tube Sales Market Share Forecast by Application (2025-2030)
- Figure 79. Global Dental X-ray Tube Revenue Market Share Forecast by Application (2025-2030)



I would like to order

Product name: Global Dental X-ray Tube Market Growth 2024-2030

Product link: https://marketpublishers.com/r/GF3192BEF6AFEN.html

Price: US\$ 3,660.00 (Single User License / Electronic Delivery)

If you want to order Corporate License or Hard Copy, please, contact our Customer

Service:

info@marketpublishers.com

Payment

First name:

To pay by Credit Card (Visa, MasterCard, American Express, PayPal), please, click button on product page https://marketpublishers.com/r/GF3192BEF6AFEN.html

To pay by Wire Transfer, please, fill in your contact details in the form below:

Last name:	
Email:	
Company:	
Address:	
City:	
Zip code:	
Country:	
Tel:	
Fax:	
Your message:	
	**All fields are required
	Custumer signature
	Custumer signature

Please, note that by ordering from marketpublishers.com you are agreeing to our Terms & Conditions at https://marketpublishers.com/docs/terms.html

To place an order via fax simply print this form, fill in the information below and fax the completed form to +44 20 7900 3970