

Global Data Center Monitoring Systems(DCMS) Market Growth 2019-2024

https://marketpublishers.com/r/G78B9989417EN.html

Date: August 2019

Pages: 158

Price: US\$ 3,660.00 (Single User License)

ID: G78B9989417EN

Abstracts

The report requires updating with new data and is sent in 48 hours after order is placed.

According to this study, over the next five years the Data Center Monitoring Systems(DCMS) market will register a xx% CAGR in terms of revenue, the global market size will reach US\$ xx million by 2024, from US\$ xx million in 2019. In particular, this report presents the global market share (sales and revenue) of key companies in Data Center Monitoring Systems(DCMS) business, shared in Chapter 3.

This report presents a comprehensive overview, market shares, and growth opportunities of Data Center Monitoring Systems(DCMS) market by product type, application, key manufacturers and key regions and countries.

This study considers the Data Center Monitoring Systems(DCMS) value and volume generated from the sales of the following segments:

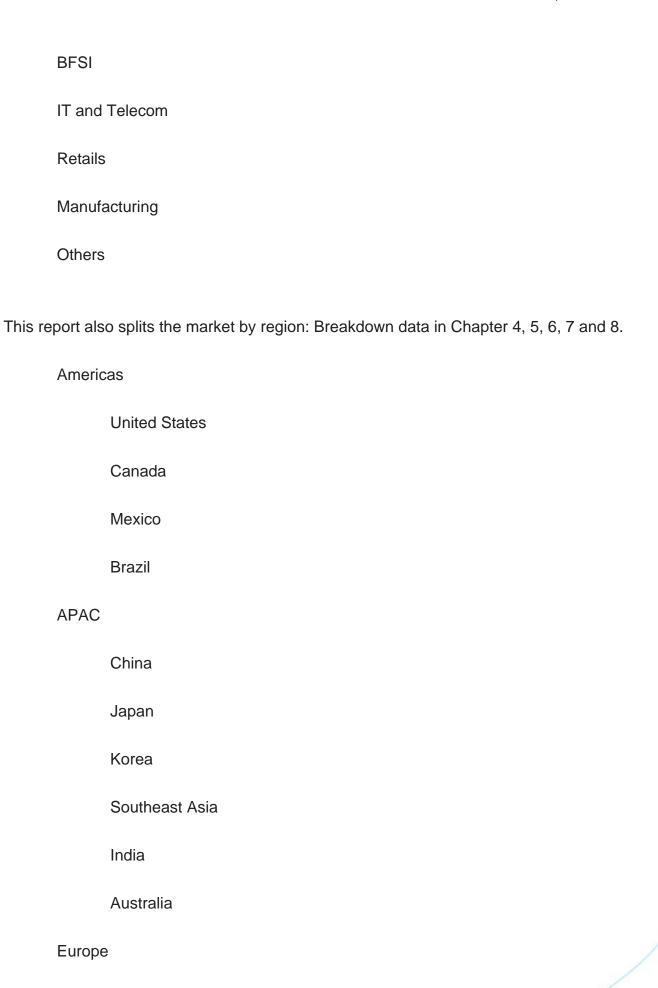
Segmentation by product type: breakdown data from 2014 to 2019, in Section 2.3; and forecast to 2024 in section 11.7.

Cloud-based

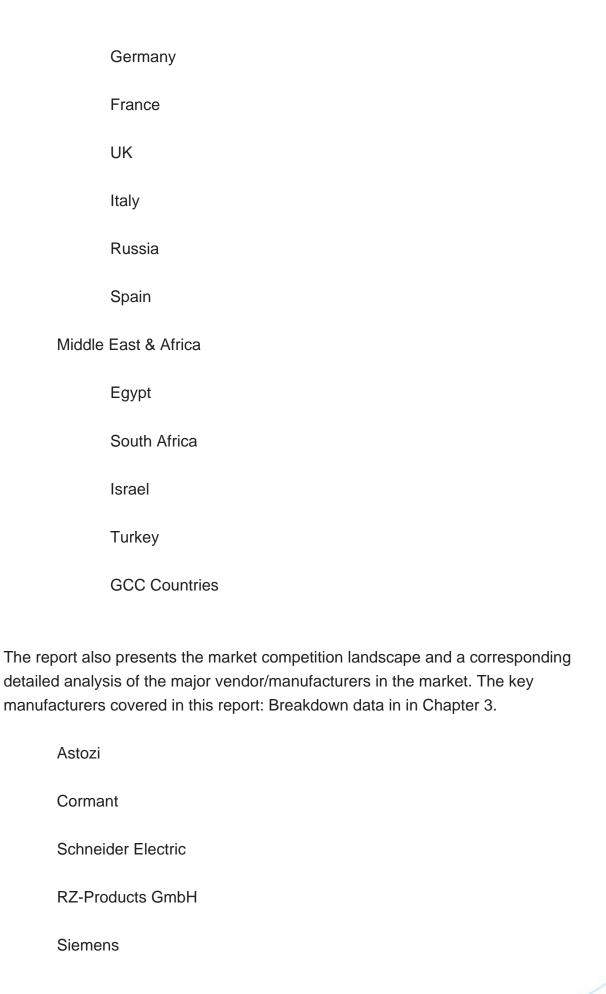
Internal Deployment

Segmentation by application: breakdown data from 2014 to 2019, in Section 2.4; and forecast to 2024 in section 11.8.

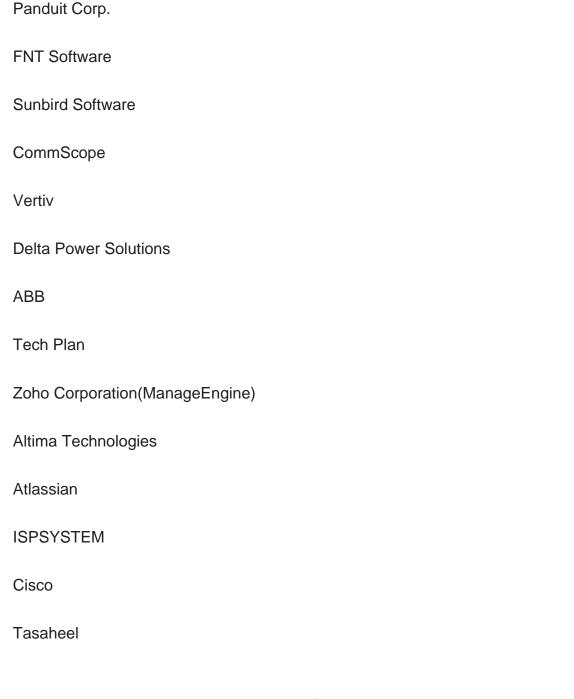












In addition, this report discusses the key drivers influencing market growth, opportunities, the challenges and the risks faced by key manufacturers and the market as a whole. It also analyzes key emerging trends and their impact on present and future development.

Research objectives

To study and analyze the global Data Center Monitoring Systems(DCMS) consumption (value & volume) by key regions/countries, product type and application, history data from 2014 to 2018, and forecast to 2024.



To understand the structure of Data Center Monitoring Systems(DCMS) market by identifying its various subsegments.

Focuses on the key global Data Center Monitoring Systems(DCMS) manufacturers, to define, describe and analyze the sales volume, value, market share, market competition landscape, SWOT analysis and development plans in next few years.

To analyze the Data Center Monitoring Systems(DCMS) with respect to individual growth trends, future prospects, and their contribution to the total market.

To share detailed information about the key factors influencing the growth of the market (growth potential, opportunities, drivers, industry-specific challenges and risks).

To project the consumption of Data Center Monitoring Systems(DCMS) submarkets, with respect to key regions (along with their respective key countries).

To analyze competitive developments such as expansions, agreements, new product launches, and acquisitions in the market.

To strategically profile the key players and comprehensively analyze their growth strategies.



Contents

Global Data Center Monitoring Systems(DCMS) Market Growth 2019-2024

1 SCOPE OF THE REPORT

- 1.1 Market Introduction
- 1.2 Research Objectives
- 1.3 Years Considered
- 1.4 Market Research Methodology
- 1.5 Economic Indicators
- 1.6 Currency Considered

2 EXECUTIVE SUMMARY

- 2.1 World Market Overview
- 2.1.1 Global Data Center Monitoring Systems(DCMS) Consumption 2014-2024
- 2.1.2 Data Center Monitoring Systems(DCMS) Consumption CAGR by Region
- 2.2 Data Center Monitoring Systems(DCMS) Segment by Type
 - 2.2.1 Cloud-based
 - 2.2.2 Internal Deployment
- 2.3 Data Center Monitoring Systems(DCMS) Consumption by Type
- 2.3.1 Global Data Center Monitoring Systems(DCMS) Consumption Market Share by Type (2014-2019)
- 2.3.2 Global Data Center Monitoring Systems(DCMS) Revenue and Market Share by Type (2014-2019)
- 2.3.3 Global Data Center Monitoring Systems(DCMS) Sale Price by Type (2014-2019)
- 2.4 Data Center Monitoring Systems(DCMS) Segment by Application
 - 2.4.1 BFSI
 - 2.4.2 IT and Telecom
 - 2.4.3 Retails
 - 2.4.4 Manufacturing
 - 2.4.5 Others
- 2.5 Data Center Monitoring Systems(DCMS) Consumption by Application
- 2.5.1 Global Data Center Monitoring Systems(DCMS) Consumption Market Share by Application (2014-2019)
- 2.5.2 Global Data Center Monitoring Systems(DCMS) Value and Market Share by Application (2014-2019)
- 2.5.3 Global Data Center Monitoring Systems(DCMS) Sale Price by Application



(2014-2019)

3 GLOBAL DATA CENTER MONITORING SYSTEMS(DCMS) BY MANUFACTURERS

- 3.1 Global Data Center Monitoring Systems(DCMS) Sales Market Share by Manufacturers
- 3.1.1 Global Data Center Monitoring Systems(DCMS) Sales by Manufacturers (2017-2019)
- 3.1.2 Global Data Center Monitoring Systems(DCMS) Sales Market Share by Manufacturers (2017-2019)
- 3.2 Global Data Center Monitoring Systems(DCMS) Revenue Market Share by Manufacturers
- 3.2.1 Global Data Center Monitoring Systems(DCMS) Revenue by Manufacturers (2017-2019)
- 3.2.2 Global Data Center Monitoring Systems(DCMS) Revenue Market Share by Manufacturers (2017-2019)
- 3.3 Global Data Center Monitoring Systems(DCMS) Sale Price by Manufacturers
- 3.4 Global Data Center Monitoring Systems(DCMS) Manufacturing Base Distribution, Sales Area, Product Types by Manufacturers
- 3.4.1 Global Data Center Monitoring Systems(DCMS) Manufacturing Base Distribution and Sales Area by Manufacturers
 - 3.4.2 Players Data Center Monitoring Systems(DCMS) Products Offered
- 3.5 Market Concentration Rate Analysis
 - 3.5.1 Competition Landscape Analysis
 - 3.5.2 Concentration Ratio (CR3, CR5 and CR10) (2017-2019)
- 3.6 New Products and Potential Entrants
- 3.7 Mergers & Acquisitions, Expansion

4 DATA CENTER MONITORING SYSTEMS(DCMS) BY REGIONS

- 4.1 Data Center Monitoring Systems(DCMS) by Regions
- 4.1.1 Global Data Center Monitoring Systems(DCMS) Consumption by Regions
- 4.1.2 Global Data Center Monitoring Systems(DCMS) Value by Regions
- 4.2 Americas Data Center Monitoring Systems(DCMS) Consumption Growth
- 4.3 APAC Data Center Monitoring Systems(DCMS) Consumption Growth
- 4.4 Europe Data Center Monitoring Systems(DCMS) Consumption Growth
- 4.5 Middle East & Africa Data Center Monitoring Systems(DCMS) Consumption Growth



5 AMERICAS

- 5.1 Americas Data Center Monitoring Systems(DCMS) Consumption by Countries
- 5.1.1 Americas Data Center Monitoring Systems(DCMS) Consumption by Countries (2014-2019)
- 5.1.2 Americas Data Center Monitoring Systems(DCMS) Value by Countries (2014-2019)
- 5.2 Americas Data Center Monitoring Systems(DCMS) Consumption by Type
- 5.3 Americas Data Center Monitoring Systems(DCMS) Consumption by Application
- 5.4 United States
- 5.5 Canada
- 5.6 Mexico
- 5.7 Key Economic Indicators of Few Americas Countries

6 APAC

- 6.1 APAC Data Center Monitoring Systems(DCMS) Consumption by Countries
- 6.1.1 APAC Data Center Monitoring Systems(DCMS) Consumption by Countries (2014-2019)
 - 6.1.2 APAC Data Center Monitoring Systems(DCMS) Value by Countries (2014-2019)
- 6.2 APAC Data Center Monitoring Systems(DCMS) Consumption by Type
- 6.3 APAC Data Center Monitoring Systems(DCMS) Consumption by Application
- 6.4 China
- 6.5 Japan
- 6.6 Korea
- 6.7 Southeast Asia
- 6.8 India
- 6.9 Australia
- 6.10 Key Economic Indicators of Few APAC Countries

7 EUROPE

- 7.1 Europe Data Center Monitoring Systems(DCMS) by Countries
- 7.1.1 Europe Data Center Monitoring Systems(DCMS) Consumption by Countries (2014-2019)
- 7.1.2 Europe Data Center Monitoring Systems(DCMS) Value by Countries (2014-2019)
- 7.2 Europe Data Center Monitoring Systems(DCMS) Consumption by Type
- 7.3 Europe Data Center Monitoring Systems(DCMS) Consumption by Application



- 7.4 Germany
- 7.5 France
- 7.6 UK
- 7.7 Italy
- 7.8 Russia
- 7.9 Spain
- 7.10 Key Economic Indicators of Few Europe Countries

8 MIDDLE EAST & AFRICA

- 8.1 Middle East & Africa Data Center Monitoring Systems(DCMS) by Countries
- 8.1.1 Middle East & Africa Data Center Monitoring Systems(DCMS) Consumption by Countries (2014-2019)
- 8.1.2 Middle East & Africa Data Center Monitoring Systems(DCMS) Value by Countries (2014-2019)
- 8.2 Middle East & Africa Data Center Monitoring Systems(DCMS) Consumption by Type
- 8.3 Middle East & Africa Data Center Monitoring Systems(DCMS) Consumption by Application
- 8.4 Egypt
- 8.5 South Africa
- 8.6 Israel
- 8.7 Turkey
- 8.8 GCC Countries

9 MARKET DRIVERS, CHALLENGES AND TRENDS

- 9.1 Market Drivers and Impact
 - 9.1.1 Growing Demand from Key Regions
 - 9.1.2 Growing Demand from Key Applications and Potential Industries
- 9.2 Market Challenges and Impact
- 9.3 Market Trends

10 MARKETING, DISTRIBUTORS AND CUSTOMER

- 10.1 Sales Channel
 - 10.1.1 Direct Channels
 - 10.1.2 Indirect Channels
- 10.2 Data Center Monitoring Systems(DCMS) Distributors



10.3 Data Center Monitoring Systems(DCMS) Customer

11 GLOBAL DATA CENTER MONITORING SYSTEMS(DCMS) MARKET FORECAST

- 11.1 Global Data Center Monitoring Systems(DCMS) Consumption Forecast (2019-2024)
- 11.2 Global Data Center Monitoring Systems(DCMS) Forecast by Regions
- 11.2.1 Global Data Center Monitoring Systems(DCMS) Forecast by Regions (2019-2024)
- 11.2.2 Global Data Center Monitoring Systems(DCMS) Value Forecast by Regions (2019-2024)
 - 11.2.3 Americas Consumption Forecast
 - 11.2.4 APAC Consumption Forecast
 - 11.2.5 Europe Consumption Forecast
 - 11.2.6 Middle East & Africa Consumption Forecast
- 11.3 Americas Forecast by Countries
 - 11.3.1 United States Market Forecast
 - 11.3.2 Canada Market Forecast
 - 11.3.3 Mexico Market Forecast
 - 11.3.4 Brazil Market Forecast
- 11.4 APAC Forecast by Countries
 - 11.4.1 China Market Forecast
 - 11.4.2 Japan Market Forecast
 - 11.4.3 Korea Market Forecast
 - 11.4.4 Southeast Asia Market Forecast
 - 11.4.5 India Market Forecast
- 11.4.6 Australia Market Forecast
- 11.5 Europe Forecast by Countries
 - 11.5.1 Germany Market Forecast
 - 11.5.2 France Market Forecast
 - 11.5.3 UK Market Forecast
 - 11.5.4 Italy Market Forecast
 - 11.5.5 Russia Market Forecast
 - 11.5.6 Spain Market Forecast
- 11.6 Middle East & Africa Forecast by Countries
 - 11.6.1 Egypt Market Forecast
- 11.6.2 South Africa Market Forecast
- 11.6.3 Israel Market Forecast
- 11.6.4 Turkey Market Forecast



- 11.6.5 GCC Countries Market Forecast
- 11.7 Global Data Center Monitoring Systems(DCMS) Forecast by Type
- 11.8 Global Data Center Monitoring Systems(DCMS) Forecast by Application

12 KEY PLAYERS ANALYSIS

- 12.1 Astozi
 - 12.1.1 Company Details
 - 12.1.2 Data Center Monitoring Systems(DCMS) Product Offered
 - 12.1.3 Astozi Data Center Monitoring Systems(DCMS) Sales, Revenue, Price and

Gross Margin (2017-2019)

- 12.1.4 Main Business Overview
- 12.1.5 Astozi News
- 12.2 Cormant
 - 12.2.1 Company Details
 - 12.2.2 Data Center Monitoring Systems(DCMS) Product Offered
- 12.2.3 Cormant Data Center Monitoring Systems(DCMS) Sales, Revenue, Price and

Gross Margin (2017-2019)

- 12.2.4 Main Business Overview
- 12.2.5 Cormant News
- 12.3 Schneider Electric
 - 12.3.1 Company Details
 - 12.3.2 Data Center Monitoring Systems(DCMS) Product Offered
 - 12.3.3 Schneider Electric Data Center Monitoring Systems(DCMS) Sales, Revenue,

Price and Gross Margin (2017-2019)

- 12.3.4 Main Business Overview
- 12.3.5 Schneider Electric News
- 12.4 RZ-Products GmbH
 - 12.4.1 Company Details
 - 12.4.2 Data Center Monitoring Systems(DCMS) Product Offered
 - 12.4.3 RZ-Products GmbH Data Center Monitoring Systems(DCMS) Sales, Revenue,

Price and Gross Margin (2017-2019)

- 12.4.4 Main Business Overview
- 12.4.5 RZ-Products GmbH News
- 12.5 Siemens
 - 12.5.1 Company Details
 - 12.5.2 Data Center Monitoring Systems(DCMS) Product Offered
- 12.5.3 Siemens Data Center Monitoring Systems(DCMS) Sales, Revenue, Price and Gross Margin (2017-2019)



- 12.5.4 Main Business Overview
- 12.5.5 Siemens News
- 12.6 Panduit Corp.
 - 12.6.1 Company Details
 - 12.6.2 Data Center Monitoring Systems(DCMS) Product Offered
- 12.6.3 Panduit Corp. Data Center Monitoring Systems(DCMS) Sales, Revenue, Price and Gross Margin (2017-2019)
 - 12.6.4 Main Business Overview
 - 12.6.5 Panduit Corp. News
- 12.7 FNT Software
 - 12.7.1 Company Details
 - 12.7.2 Data Center Monitoring Systems(DCMS) Product Offered
- 12.7.3 FNT Software Data Center Monitoring Systems(DCMS) Sales, Revenue, Price and Gross Margin (2017-2019)
 - 12.7.4 Main Business Overview
 - 12.7.5 FNT Software News
- 12.8 Sunbird Software
 - 12.8.1 Company Details
 - 12.8.2 Data Center Monitoring Systems(DCMS) Product Offered
 - 12.8.3 Sunbird Software Data Center Monitoring Systems(DCMS) Sales, Revenue,

Price and Gross Margin (2017-2019)

- 12.8.4 Main Business Overview
- 12.8.5 Sunbird Software News
- 12.9 CommScope
 - 12.9.1 Company Details
 - 12.9.2 Data Center Monitoring Systems(DCMS) Product Offered
- 12.9.3 CommScope Data Center Monitoring Systems(DCMS) Sales, Revenue, Price and Gross Margin (2017-2019)
 - 12.9.4 Main Business Overview
 - 12.9.5 CommScope News
- 12.10 Vertiv
 - 12.10.1 Company Details
 - 12.10.2 Data Center Monitoring Systems(DCMS) Product Offered
- 12.10.3 Vertiv Data Center Monitoring Systems(DCMS) Sales, Revenue, Price and Gross Margin (2017-2019)
 - 12.10.4 Main Business Overview
 - 12.10.5 Vertiv News
- 12.11 Delta Power Solutions
- 12.12 ABB



- 12.13 Tech Plan
- 12.14 Zoho Corporation(ManageEngine)
- 12.15 Altima Technologies
- 12.16 Atlassian
- 12.17 ISPSYSTEM
- 12.18 Cisco
- 12.19 Tasaheel

13 RESEARCH FINDINGS AND CONCLUSION



List Of Tables

LIST OF TABLES AND FIGURES

Figure Picture of Data Center Monitoring Systems(DCMS)

Table Product Specifications of Data Center Monitoring Systems(DCMS)

Figure Data Center Monitoring Systems(DCMS) Report Years Considered

Figure Market Research Methodology

Figure Global Data Center Monitoring Systems(DCMS) Consumption Growth Rate 2014-2024 ()

Figure Global Data Center Monitoring Systems(DCMS) Value Growth Rate 2014-2024 (\$ Millions)

Table Data Center Monitoring Systems(DCMS) Consumption CAGR by Region 2014-2024 (\$ Millions)

Figure Product Picture of Cloud-based

Table Major Players of Cloud-based

Figure Product Picture of Internal Deployment

Table Major Players of Internal Deployment

Table Global Consumption Sales by Type (2014-2019)

Table Global Data Center Monitoring Systems(DCMS) Consumption Market Share by Type (2014-2019)

Figure Global Data Center Monitoring Systems(DCMS) Consumption Market Share by Type (2014-2019)

Table Global Data Center Monitoring Systems(DCMS) Revenue by Type (2014-2019) (\$ million)

Table Global Data Center Monitoring Systems(DCMS) Value Market Share by Type (2014-2019) (\$ Millions)

Figure Global Data Center Monitoring Systems(DCMS) Value Market Share by Type (2014-2019)

Table Global Data Center Monitoring Systems(DCMS) Sale Price by Type (2014-2019) Figure Data Center Monitoring Systems(DCMS) Consumed in BFSI

Figure Global Data Center Monitoring Systems(DCMS) Market: BFSI (2014-2019) ()

Figure Global Data Center Monitoring Systems(DCMS) Market: BFSI (2014-2019) (\$ Millions)

Figure Data Center Monitoring Systems(DCMS) Consumed in IT and Telecom Figure Global Data Center Monitoring Systems(DCMS) Market: IT and Telecom (2014-2019) ()

Figure Global Data Center Monitoring Systems(DCMS) Market: IT and Telecom (2014-2019) (\$ Millions)



Figure Data Center Monitoring Systems(DCMS) Consumed in Retails

Figure Global Data Center Monitoring Systems(DCMS) Market: Retails (2014-2019) ()

Figure Global Data Center Monitoring Systems(DCMS) Market: Retails (2014-2019) (\$ Millions)

Figure Data Center Monitoring Systems(DCMS) Consumed in Manufacturing Figure Global Data Center Monitoring Systems(DCMS) Market: Manufacturing (2014-2019) ()

Figure Global Data Center Monitoring Systems(DCMS) Market: Manufacturing (2014-2019) (\$ Millions)

Figure Data Center Monitoring Systems(DCMS) Consumed in Others

Figure Global Data Center Monitoring Systems(DCMS) Market: Others (2014-2019) ()

Figure Global Data Center Monitoring Systems(DCMS) Market: Others (2014-2019) (\$ Millions)

Table Global Consumption Sales by Application (2014-2019)

Table Global Data Center Monitoring Systems(DCMS) Consumption Market Share by Application (2014-2019)

Figure Global Data Center Monitoring Systems(DCMS) Consumption Market Share by Application (2014-2019)

Table Global Data Center Monitoring Systems(DCMS) Value by Application (2014-2019)

Table Global Data Center Monitoring Systems(DCMS) Value Market Share by Application (2014-2019)

Figure Global Data Center Monitoring Systems(DCMS) Value Market Share by Application (2014-2019)

Table Global Data Center Monitoring Systems(DCMS) Sale Price by Application (2014-2019)

Table Global Data Center Monitoring Systems(DCMS) Sales by Manufacturers (2017-2019) ()

Table Global Data Center Monitoring Systems(DCMS) Sales Market Share by Manufacturers (2017-2019)

Figure Global Data Center Monitoring Systems(DCMS) Sales Market Share by Manufacturers in 2017

Figure Global Data Center Monitoring Systems(DCMS) Sales Market Share by Manufacturers in 2018

Table Global Data Center Monitoring Systems(DCMS) Revenue by Manufacturers (2017-2019) (\$ Millions)

Table Global Data Center Monitoring Systems(DCMS) Revenue Market Share by Manufacturers (2017-2019)

Figure Global Data Center Monitoring Systems(DCMS) Revenue Market Share by



Manufacturers in 2017

Figure Global Data Center Monitoring Systems(DCMS) Revenue Market Share by Manufacturers in 2018

Table Global Data Center Monitoring Systems(DCMS) Sale Price by Manufacturers (2017-2019)

Figure Global Data Center Monitoring Systems(DCMS) Sale Price by Manufacturers in 2018

Table Global Data Center Monitoring Systems(DCMS) Manufacturing Base Distribution and Sales Area by Manufacturers

Table Players Data Center Monitoring Systems(DCMS) Products Offered Table Data Center Monitoring Systems(DCMS) Concentration Ratio (CR3, CR5 and CR10) (2017-2019)

Table Global Data Center Monitoring Systems(DCMS) Consumption by Regions 2014-2019 ()

Table Global Data Center Monitoring Systems(DCMS) Consumption Market Share by Regions 2014-2019

Figure Global Data Center Monitoring Systems(DCMS) Consumption Market Share by Regions 2014-2019

Table Global Data Center Monitoring Systems(DCMS) Value by Regions 2014-2019 (\$ Millions)

Table Global Data Center Monitoring Systems(DCMS) Value Market Share by Regions 2014-2019

Figure Global Data Center Monitoring Systems(DCMS) Value Market Share by Regions 2014-2019

Figure Americas Data Center Monitoring Systems(DCMS) Consumption 2014-2019 ()

Figure Americas Data Center Monitoring Systems(DCMS) Value 2014-2019 (\$ Millions)

Figure APAC Data Center Monitoring Systems(DCMS) Consumption 2014-2019 ()

Figure APAC Data Center Monitoring Systems(DCMS) Value 2014-2019 (\$ Millions)

Figure Europe Data Center Monitoring Systems(DCMS) Consumption 2014-2019 ()

Figure Europe Data Center Monitoring Systems(DCMS) Value 2014-2019 (\$ Millions)

Figure Middle East & Africa Data Center Monitoring Systems(DCMS) Consumption 2014-2019 ()

Figure Middle East & Africa Data Center Monitoring Systems(DCMS) Value 2014-2019 (\$ Millions)

Table Americas Data Center Monitoring Systems(DCMS) Consumption by Countries (2014-2019) ()

Table Americas Data Center Monitoring Systems(DCMS) Consumption Market Share by Countries (2014-2019)

Figure Americas Data Center Monitoring Systems(DCMS) Consumption Market Share



by Countries in 2018

Table Americas Data Center Monitoring Systems(DCMS) Value by Countries (2014-2019) (\$ Millions)

Table Americas Data Center Monitoring Systems(DCMS) Value Market Share by Countries (2014-2019)

Figure Americas Data Center Monitoring Systems(DCMS) Value Market Share by Countries in 2018

Table Americas Data Center Monitoring Systems(DCMS) Consumption by Type (2014-2019) ()

Table Americas Data Center Monitoring Systems(DCMS) Consumption Market Share by Type (2014-2019)

Figure Americas Data Center Monitoring Systems(DCMS) Consumption Market Share by Type in 2018

Table Americas Data Center Monitoring Systems(DCMS) Consumption by Application (2014-2019) ()

Table Americas Data Center Monitoring Systems(DCMS) Consumption Market Share by Application (2014-2019)

Figure Americas Data Center Monitoring Systems(DCMS) Consumption Market Share by Application in 2018

Figure United States Data Center Monitoring Systems(DCMS) Consumption Growth 2014-2019 ()

Figure United States Data Center Monitoring Systems(DCMS) Value Growth 2014-2019 (\$ Millions)

Figure Canada Data Center Monitoring Systems(DCMS) Consumption Growth 2014-2019 ()

Figure Canada Data Center Monitoring Systems(DCMS) Value Growth 2014-2019 (\$ Millions)

Figure Mexico Data Center Monitoring Systems(DCMS) Consumption Growth 2014-2019 ()

Figure Mexico Data Center Monitoring Systems(DCMS) Value Growth 2014-2019 (\$ Millions)

Table APAC Data Center Monitoring Systems(DCMS) Consumption by Countries (2014-2019) ()

Table APAC Data Center Monitoring Systems(DCMS) Consumption Market Share by Countries (2014-2019)

Figure APAC Data Center Monitoring Systems(DCMS) Consumption Market Share by Countries in 2018

Table APAC Data Center Monitoring Systems(DCMS) Value by Countries (2014-2019) (\$ Millions)



Table APAC Data Center Monitoring Systems(DCMS) Value Market Share by Countries (2014-2019)

Figure APAC Data Center Monitoring Systems(DCMS) Value Market Share by Countries in 2018

Table APAC Data Center Monitoring Systems(DCMS) Consumption by Type (2014-2019) ()

Table APAC Data Center Monitoring Systems(DCMS) Consumption Market Share by Type (2014-2019)

Figure APAC Data Center Monitoring Systems(DCMS) Consumption Market Share by Type in 2018

Table APAC Data Center Monitoring Systems(DCMS) Consumption by Application (2014-2019) ()

Table APAC Data Center Monitoring Systems(DCMS) Consumption Market Share by Application (2014-2019)

Figure APAC Data Center Monitoring Systems(DCMS) Consumption Market Share by Application in 2018

Figure China Data Center Monitoring Systems(DCMS) Consumption Growth 2014-2019 ()

Figure China Data Center Monitoring Systems(DCMS) Value Growth 2014-2019 (\$ Millions)

Figure Japan Data Center Monitoring Systems(DCMS) Consumption Growth 2014-2019 ()

Figure Japan Data Center Monitoring Systems(DCMS) Value Growth 2014-2019 (\$ Millions)

Figure Korea Data Center Monitoring Systems(DCMS) Consumption Growth 2014-2019 ()

Figure Korea Data Center Monitoring Systems(DCMS) Value Growth 2014-2019 (\$ Millions)

Figure Southeast Asia Data Center Monitoring Systems(DCMS) Consumption Growth 2014-2019 ()

Figure Southeast Asia Data Center Monitoring Systems(DCMS) Value Growth 2014-2019 (\$ Millions)

Figure India Data Center Monitoring Systems(DCMS) Consumption Growth 2014-2019 ()

Figure India Data Center Monitoring Systems(DCMS) Value Growth 2014-2019 (\$ Millions)

Figure Australia Data Center Monitoring Systems(DCMS) Consumption Growth 2014-2019 ()

Figure Australia Data Center Monitoring Systems(DCMS) Value Growth 2014-2019 (\$



Millions)

Table Europe Data Center Monitoring Systems(DCMS) Consumption by Countries (2014-2019) ()

Table Europe Data Center Monitoring Systems(DCMS) Consumption Market Share by Countries (2014-2019)

Figure Europe Data Center Monitoring Systems(DCMS) Consumption Market Share by Countries in 2018

Table Europe Data Center Monitoring Systems(DCMS) Value by Countries (2014-2019) (\$ Millions)

Table Europe Data Center Monitoring Systems(DCMS) Value Market Share by Countries (2014-2019)

Figure Europe Data Center Monitoring Systems(DCMS) Value Market Share by Countries in 2018

Table Europe Data Center Monitoring Systems(DCMS) Consumption by Type (2014-2019) ()

Table Europe Data Center Monitoring Systems(DCMS) Consumption Market Share by Type (2014-2019)

Figure Europe Data Center Monitoring Systems(DCMS) Consumption Market Share by Type in 2018

Table Europe Data Center Monitoring Systems(DCMS) Consumption by Application (2014-2019) ()

Table Europe Data Center Monitoring Systems(DCMS) Consumption Market Share by Application (2014-2019)

Figure Europe Data Center Monitoring Systems(DCMS) Consumption Market Share by Application in 2018

Figure Germany Data Center Monitoring Systems(DCMS) Consumption Growth 2014-2019 ()

Figure Germany Data Center Monitoring Systems(DCMS) Value Growth 2014-2019 (\$ Millions)

Figure France Data Center Monitoring Systems(DCMS) Consumption Growth 2014-2019 ()

Figure France Data Center Monitoring Systems(DCMS) Value Growth 2014-2019 (\$ Millions)

Figure UK Data Center Monitoring Systems(DCMS) Consumption Growth 2014-2019 () Figure UK Data Center Monitoring Systems(DCMS) Value Growth 2014-2019 (\$ Millions)

Figure Italy Data Center Monitoring Systems(DCMS) Consumption Growth 2014-2019 () Figure Italy Data Center Monitoring Systems(DCMS) Value Growth 2014-2019 (\$ Millions)



Figure Russia Data Center Monitoring Systems(DCMS) Consumption Growth 2014-2019 ()

Figure Russia Data Center Monitoring Systems(DCMS) Value Growth 2014-2019 (\$ Millions)

Figure Spain Data Center Monitoring Systems(DCMS) Consumption Growth 2014-2019 ()

Figure Spain Data Center Monitoring Systems(DCMS) Value Growth 2014-2019 (\$ Millions)

Table Middle East & Africa Data Center Monitoring Systems(DCMS) Consumption by Countries (2014-2019) ()

Table Middle East & Africa Data Center Monitoring Systems(DCMS) Consumption Market Share by Countries (2014-2019)

Figure Middle East & Africa Data Center Monitoring Systems(DCMS) Consumption Market Share by Countries in 2018

Table Middle East & Africa Data Center Monitoring Systems(DCMS) Value by Countries (2014-2019) (\$ Millions)

Table Middle East & Africa Data Center Monitoring Systems(DCMS) Value Market Share by Countries (2014-2019)

Figure Middle East & Africa Data Center Monitoring Systems(DCMS) Value Market Share by Countries in 2018

Table Middle East & Africa Data Center Monitoring Systems(DCMS) Consumption by Type (2014-2019) ()

Table Middle East & Africa Data Center Monitoring Systems(DCMS) Consumption Market Share by Type (2014-2019)

Figure Middle East & Africa Data Center Monitoring Systems(DCMS) Consumption Market Share by Type in 2018

Table Middle East & Africa Data Center Monitoring Systems(DCMS) Consumption by Application (2014-2019) ()

Table Middle East & Africa Data Center Monitoring Systems(DCMS) Consumption Market Share by Application (2014-2019)

Figure Middle East & Africa Data Center Monitoring Systems(DCMS) Consumption Market Share by Application in 2018

Figure Egypt Data Center Monitoring Systems(DCMS) Consumption Growth 2014-2019 ()

Figure Egypt Data Center Monitoring Systems(DCMS) Value Growth 2014-2019 (\$ Millions)

Figure South Africa Data Center Monitoring Systems(DCMS) Consumption Growth 2014-2019 ()

Figure South Africa Data Center Monitoring Systems(DCMS) Value Growth 2014-2019



(\$ Millions)

Figure Israel Data Center Monitoring Systems(DCMS) Consumption Growth 2014-2019 ()

Figure Israel Data Center Monitoring Systems(DCMS) Value Growth 2014-2019 (\$ Millions)

Figure Turkey Data Center Monitoring Systems(DCMS) Consumption Growth 2014-2019 ()

Figure Turkey Data Center Monitoring Systems(DCMS) Value Growth 2014-2019 (\$ Millions)

Figure GCC Countries Data Center Monitoring Systems(DCMS) Consumption Growth 2014-2019 ()

Figure GCC Countries Data Center Monitoring Systems(DCMS) Value Growth 2014-2019 (\$ Millions)

Table Data Center Monitoring Systems(DCMS) Distributors List

Table Data Center Monitoring Systems(DCMS) Customer List

Figure Global Data Center Monitoring Systems(DCMS) Consumption Growth Rate Forecast (2019-2024) ()

Figure Global Data Center Monitoring Systems(DCMS) Value Growth Rate Forecast (2019-2024) (\$ Millions)

Table Global Data Center Monitoring Systems(DCMS) Consumption Forecast by Countries (2019-2024) ()

Table Global Data Center Monitoring Systems(DCMS) Consumption Market Forecast by Regions

Table Global Data Center Monitoring Systems(DCMS) Value Forecast by Countries (2019-2024) (\$ Millions)

Table Global Data Center Monitoring Systems(DCMS) Value Market Share Forecast by Regions

Figure Americas Data Center Monitoring Systems(DCMS) Consumption 2019-2024 ()

Figure Americas Data Center Monitoring Systems(DCMS) Value 2019-2024 (\$ Millions)

Figure APAC Data Center Monitoring Systems(DCMS) Consumption 2019-2024 ()

Figure APAC Data Center Monitoring Systems(DCMS) Value 2019-2024 (\$ Millions)

Figure Europe Data Center Monitoring Systems(DCMS) Consumption 2019-2024 ()

Figure Europe Data Center Monitoring Systems(DCMS) Value 2019-2024 (\$ Millions)

Figure Middle East & Africa Data Center Monitoring Systems(DCMS) Consumption 2019-2024 ()

Figure Middle East & Africa Data Center Monitoring Systems(DCMS) Value 2019-2024 (\$ Millions)

Figure United States Data Center Monitoring Systems(DCMS) Consumption 2019-2024 ()



Figure United States Data Center Monitoring Systems(DCMS) Value 2019-2024 (\$ Millions)

Figure Canada Data Center Monitoring Systems(DCMS) Consumption 2019-2024 ()
Figure Canada Data Center Monitoring Systems(DCMS) Value 2019-2024 (\$ Millions)
Figure Mexico Data Center Monitoring Systems(DCMS) Consumption 2019-2024 ()
Figure Mexico Data Center Monitoring Systems(DCMS) Value 2019-2024 (\$ Millions)
Figure Brazil Data Center Monitoring Systems(DCMS) Consumption 2019-2024 ()
Figure Brazil Data Center Monitoring Systems(DCMS) Value 2019-2024 (\$ Millions)
Figure China Data Center Monitoring Systems(DCMS) Consumption 2019-2024 ()
Figure China Data Center Monitoring Systems(DCMS) Value 2019-2024 (\$ Millions)
Figure Japan Data Center Monitoring Systems(DCMS) Consumption 2019-2024 ()
Figure Japan Data Center Monitoring Systems(DCMS) Value 2019-2024 (\$ Millions)
Figure Korea Data Center Monitoring Systems(DCMS) Consumption 2019-2024 ()
Figure Korea Data Center Monitoring Systems(DCMS) Value 2019-2024 (\$ Millions)
Figure Southeast Asia Data Center Monitoring Systems(DCMS) Consumption 2019-2024 ()

Figure Southeast Asia Data Center Monitoring Systems(DCMS) Value 2019-2024 (\$ Millions)

Figure India Data Center Monitoring Systems(DCMS) Consumption 2019-2024 () Figure India Data Center Monitoring Systems(DCMS) Value 2019-2024 (\$ Millions) Figure Australia Data Center Monitoring Systems(DCMS) Consumption 2019-2024 () Figure Australia Data Center Monitoring Systems(DCMS) Value 2019-2024 (\$ Millions) Figure Germany Data Center Monitoring Systems(DCMS) Consumption 2019-2024 () Figure Germany Data Center Monitoring Systems(DCMS) Value 2019-2024 (\$ Millions) Figure France Data Center Monitoring Systems(DCMS) Consumption 2019-2024 () Figure France Data Center Monitoring Systems(DCMS) Value 2019-2024 (\$ Millions) Figure UK Data Center Monitoring Systems(DCMS) Consumption 2019-2024 () Figure UK Data Center Monitoring Systems(DCMS) Value 2019-2024 (\$ Millions) Figure Italy Data Center Monitoring Systems(DCMS) Consumption 2019-2024 () Figure Italy Data Center Monitoring Systems(DCMS) Value 2019-2024 (\$ Millions) Figure Russia Data Center Monitoring Systems(DCMS) Consumption 2019-2024 () Figure Russia Data Center Monitoring Systems(DCMS) Value 2019-2024 (\$ Millions) Figure Spain Data Center Monitoring Systems(DCMS) Consumption 2019-2024 () Figure Spain Data Center Monitoring Systems(DCMS) Value 2019-2024 (\$ Millions) Figure Egypt Data Center Monitoring Systems(DCMS) Consumption 2019-2024 () Figure Egypt Data Center Monitoring Systems(DCMS) Value 2019-2024 (\$ Millions) Figure South Africa Data Center Monitoring Systems(DCMS) Consumption 2019-2024 ()

Figure South Africa Data Center Monitoring Systems(DCMS) Value 2019-2024 (\$



Millions)

Figure Israel Data Center Monitoring Systems(DCMS) Consumption 2019-2024 ()

Figure Israel Data Center Monitoring Systems(DCMS) Value 2019-2024 (\$ Millions)

Figure Turkey Data Center Monitoring Systems(DCMS) Consumption 2019-2024 ()

Figure Turkey Data Center Monitoring Systems(DCMS) Value 2019-2024 (\$ Millions)

Figure GCC Countries Data Center Monitoring Systems(DCMS) Consumption 2019-2024 ()

Figure GCC Countries Data Center Monitoring Systems(DCMS) Value 2019-2024 (\$ Millions)

Table Global Data Center Monitoring Systems(DCMS) Consumption Forecast by Type (2019-2024) ()

Table Global Data Center Monitoring Systems(DCMS) Consumption Market Share Forecast by Type (2019-2024)

Table Global Data Center Monitoring Systems(DCMS) Value Forecast by Type (2019-2024) (\$ Millions)

Table Global Data Center Monitoring Systems(DCMS) Value Market Share Forecast by Type (2019-2024)

Table Global Data Center Monitoring Systems(DCMS) Consumption Forecast by Application (2019-2024) ()

Table Global Data Center Monitoring Systems(DCMS) Consumption Market Share Forecast by Application (2019-2024)

Table Global Data Center Monitoring Systems(DCMS) Value Forecast by Application (2019-2024) (\$ Millions)

Table Global Data Center Monitoring Systems(DCMS) Value Market Share Forecast by Application (2019-2024)

Table Astozi Basic Information, Manufacturing Base, Sales Area and Its Competitors Table Astozi Data Center Monitoring Systems(DCMS) Sales, Revenue, Price and Gross Margin (2017-2019)

Figure Astozi Data Center Monitoring Systems(DCMS) Market Share (2017-2019)
Table Cormant Basic Information, Manufacturing Base, Sales Area and Its Competitors
Table Cormant Data Center Monitoring Systems(DCMS) Sales, Revenue, Price and
Gross Margin (2017-2019)

Figure Cormant Data Center Monitoring Systems(DCMS) Market Share (2017-2019) Table Schneider Electric Basic Information, Manufacturing Base, Sales Area and Its Competitors

Table Schneider Electric Data Center Monitoring Systems(DCMS) Sales, Revenue, Price and Gross Margin (2017-2019)

Figure Schneider Electric Data Center Monitoring Systems(DCMS) Market Share (2017-2019)



Table RZ-Products GmbH Basic Information, Manufacturing Base, Sales Area and Its Competitors

Table RZ-Products GmbH Data Center Monitoring Systems(DCMS) Sales, Revenue, Price and Gross Margin (2017-2019)

Figure RZ-Products GmbH Data Center Monitoring Systems(DCMS) Market Share (2017-2019)

Table Siemens Basic Information, Manufacturing Base, Sales Area and Its Competitors Table Siemens Data Center Monitoring Systems(DCMS) Sales, Revenue, Price and Gross Margin (2017-2019)

Figure Siemens Data Center Monitoring Systems(DCMS) Market Share (2017-2019) Table Panduit Corp. Basic Information, Manufacturing Base, Sales Area and Its Competitors

Table Panduit Corp. Data Center Monitoring Systems(DCMS) Sales, Revenue, Price and Gross Margin (2017-2019)

Figure Panduit Corp. Data Center Monitoring Systems(DCMS) Market Share (2017-2019)

Table FNT Software Basic Information, Manufacturing Base, Sales Area and Its Competitors

Table FNT Software Data Center Monitoring Systems(DCMS) Sales, Revenue, Price and Gross Margin (2017-2019)

Figure FNT Software Data Center Monitoring Systems(DCMS) Market Share (2017-2019)

Table Sunbird Software Basic Information, Manufacturing Base, Sales Area and Its Competitors

Table Sunbird Software Data Center Monitoring Systems(DCMS) Sales, Revenue, Price and Gross Margin (2017-2019)

Figure Sunbird Software Data Center Monitoring Systems(DCMS) Market Share (2017-2019)

Table CommScope Basic Information, Manufacturing Base, Sales Area and Its Competitors

Table CommScope Data Center Monitoring Systems(DCMS) Sales, Revenue, Price and Gross Margin (2017-2019)

Figure CommScope Data Center Monitoring Systems(DCMS) Market Share (2017-2019)

Table Vertiv Basic Information, Manufacturing Base, Sales Area and Its Competitors Table Vertiv Data Center Monitoring Systems(DCMS) Sales, Revenue, Price and Gross Margin (2017-2019)

Figure Vertiv Data Center Monitoring Systems(DCMS) Market Share (2017-2019)
Table Delta Power Solutions Basic Information, Manufacturing Base, Sales Area and Its



Competitors

Table ABB Basic Information, Manufacturing Base, Sales Area and Its Competitors Table Tech Plan Basic Information, Manufacturing Base, Sales Area and Its Competitors

Table Zoho Corporation(ManageEngine) Basic Information, Manufacturing Base, Sales Area and Its Competitors

Table Altima Technologies Basic Information, Manufacturing Base, Sales Area and Its Competitors

Table Atlassian Basic Information, Manufacturing Base, Sales Area and Its Competitors Table ISPSYSTEM Basic Information, Manufacturing Base, Sales Area and Its Competitors

Table Cisco Basic Information, Manufacturing Base, Sales Area and Its Competitors
Table Tasaheel Basic Information, Manufacturing Base, Sales Area and Its Competitors



I would like to order

Product name: Global Data Center Monitoring Systems(DCMS) Market Growth 2019-2024

Product link: https://marketpublishers.com/r/G78B9989417EN.html

Price: US\$ 3,660.00 (Single User License / Electronic Delivery)

If you want to order Corporate License or Hard Copy, please, contact our Customer

Service:

info@marketpublishers.com

Payment

To pay by Credit Card (Visa, MasterCard, American Express, PayPal), please, click button on product page https://marketpublishers.com/r/G78B9989417EN.html

To pay by Wire Transfer, please, fill in your contact details in the form below:

First name:	
Last name:	
Email:	
Company:	
Address:	
City:	
Zip code:	
Country:	
Tel:	
Fax:	
Your message:	
	**All fields are required
	Custumer signature

Please, note that by ordering from marketpublishers.com you are agreeing to our Terms & Conditions at https://marketpublishers.com/docs/terms.html

To place an order via fax simply print this form, fill in the information below and fax the completed form to +44 20 7900 3970