

Global Cylindrical Battery Case Market Growth 2023-2029

https://marketpublishers.com/r/G5F258A7EB1DEN.html

Date: August 2023

Pages: 129

Price: US\$ 3,660.00 (Single User License)

ID: G5F258A7EB1DEN

Abstracts

The report requires updating with new data and is sent in 48 hours after order is placed.

According to our (LP Info Research) latest study, the global Cylindrical Battery Case market size was valued at US\$ million in 2022. With growing demand in downstream market and recovery from influence of COVID-19 and the Russia-Ukraine War, the Cylindrical Battery Case is forecast to a readjusted size of US\$ million by 2029 with a CAGR of % during review period.

The research report highlights the growth potential of the global Cylindrical Battery Case market. With recovery from influence of COVID-19 and the Russia-Ukraine War, Cylindrical Battery Case are expected to show stable growth in the future market. However, product differentiation, reducing costs, and supply chain optimization remain crucial for the widespread adoption of Cylindrical Battery Case. Market players need to invest in research and development, forge strategic partnerships, and align their offerings with evolving consumer preferences to capitalize on the immense opportunities presented by the Cylindrical Battery Case market.

Key Features:

The report on Cylindrical Battery Case market reflects various aspects and provide valuable insights into the industry.

Market Size and Growth: The research report provide an overview of the current size and growth of the Cylindrical Battery Case market. It may include historical data, market segmentation by Type (e.g., Steel, Aluminum), and regional breakdowns.



Market Drivers and Challenges: The report can identify and analyse the factors driving the growth of the Cylindrical Battery Case market, such as government regulations, environmental concerns, technological advancements, and changing consumer preferences. It can also highlight the challenges faced by the industry, including infrastructure limitations, range anxiety, and high upfront costs.

Competitive Landscape: The research report provides analysis of the competitive landscape within the Cylindrical Battery Case market. It includes profiles of key players, their market share, strategies, and product offerings. The report can also highlight emerging players and their potential impact on the market.

Technological Developments: The research report can delve into the latest technological developments in the Cylindrical Battery Case industry. This include advancements in Cylindrical Battery Case technology, Cylindrical Battery Case new entrants, Cylindrical Battery Case new investment, and other innovations that are shaping the future of Cylindrical Battery Case.

Downstream Procumbent Preference: The report can shed light on customer procumbent behaviour and adoption trends in the Cylindrical Battery Case market. It includes factors influencing customer 'purchasing decisions, preferences for Cylindrical Battery Case product.

Government Policies and Incentives: The research report analyse the impact of government policies and incentives on the Cylindrical Battery Case market. This may include an assessment of regulatory frameworks, subsidies, tax incentives, and other measures aimed at promoting Cylindrical Battery Case market. The report also evaluates the effectiveness of these policies in driving market growth.

Environmental Impact and Sustainability: The research report assess the environmental impact and sustainability aspects of the Cylindrical Battery Case market.

Market Forecasts and Future Outlook: Based on the analysis conducted, the research report provide market forecasts and outlook for the Cylindrical Battery Case industry. This includes projections of market size, growth rates, regional trends, and predictions on technological advancements and policy developments.

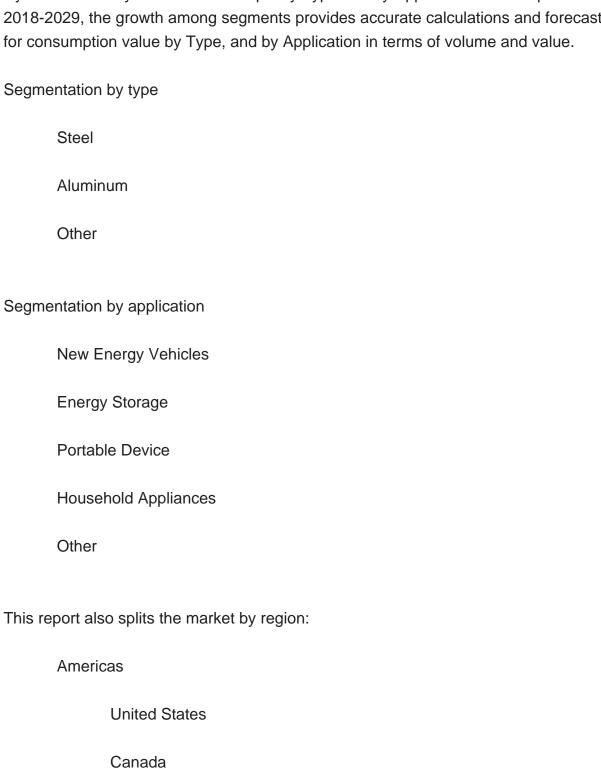
Recommendations and Opportunities: The report conclude with recommendations for industry stakeholders, policymakers, and investors. It highlights potential opportunities for market players to capitalize on emerging trends, overcome challenges, and



contribute to the growth and development of the Cylindrical Battery Case market.

Market Segmentation:

Cylindrical Battery Case market is split by Type and by Application. For the period 2018-2029, the growth among segments provides accurate calculations and forecasts



Mexico

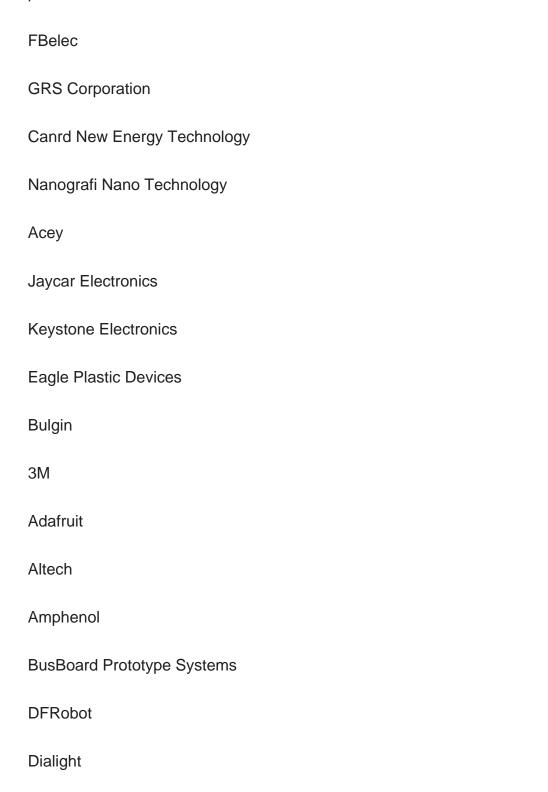


	Brazil	
APAC		
	China	
	Japan	
	Korea	
	Southeast Asia	
	India	
	Australia	
Europe		
	Germany	
	France	
	UK	
	Italy	
	Russia	
Middle East & Africa		
	Egypt	
	South Africa	
	Israel	
	Turkey	

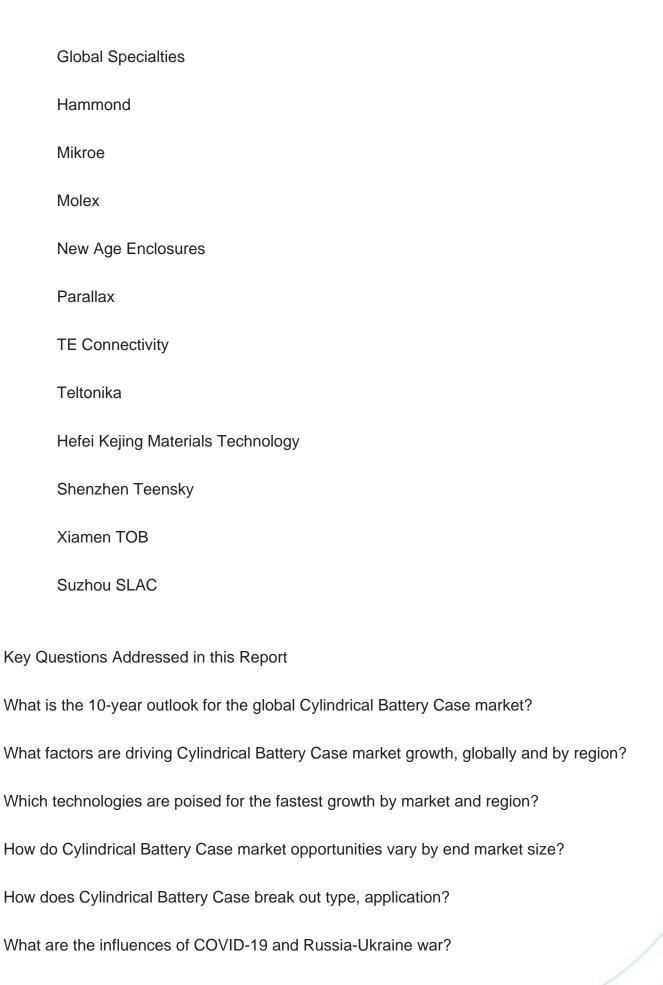


GCC Countries

The below companies that are profiled have been selected based on inputs gathered from primary experts and analyzing the company's coverage, product portfolio, its market penetration.









Contents

1 SCOPE OF THE REPORT

- 1.1 Market Introduction
- 1.2 Years Considered
- 1.3 Research Objectives
- 1.4 Market Research Methodology
- 1.5 Research Process and Data Source
- 1.6 Economic Indicators
- 1.7 Currency Considered
- 1.8 Market Estimation Caveats

2 EXECUTIVE SUMMARY

- 2.1 World Market Overview
 - 2.1.1 Global Cylindrical Battery Case Annual Sales 2018-2029
- 2.1.2 World Current & Future Analysis for Cylindrical Battery Case by Geographic Region, 2018, 2022 & 2029
- 2.1.3 World Current & Future Analysis for Cylindrical Battery Case by Country/Region, 2018, 2022 & 2029
- 2.2 Cylindrical Battery Case Segment by Type
 - 2.2.1 Steel
 - 2.2.2 Aluminum
 - 2.2.3 Other
- 2.3 Cylindrical Battery Case Sales by Type
 - 2.3.1 Global Cylindrical Battery Case Sales Market Share by Type (2018-2023)
 - 2.3.2 Global Cylindrical Battery Case Revenue and Market Share by Type (2018-2023)
 - 2.3.3 Global Cylindrical Battery Case Sale Price by Type (2018-2023)
- 2.4 Cylindrical Battery Case Segment by Application
 - 2.4.1 New Energy Vehicles
 - 2.4.2 Energy Storage
 - 2.4.3 Portable Device
 - 2.4.4 Household Appliances
 - 2.4.5 Other
- 2.5 Cylindrical Battery Case Sales by Application
 - 2.5.1 Global Cylindrical Battery Case Sale Market Share by Application (2018-2023)
- 2.5.2 Global Cylindrical Battery Case Revenue and Market Share by Application (2018-2023)



2.5.3 Global Cylindrical Battery Case Sale Price by Application (2018-2023)

3 GLOBAL CYLINDRICAL BATTERY CASE BY COMPANY

- 3.1 Global Cylindrical Battery Case Breakdown Data by Company
- 3.1.1 Global Cylindrical Battery Case Annual Sales by Company (2018-2023)
- 3.1.2 Global Cylindrical Battery Case Sales Market Share by Company (2018-2023)
- 3.2 Global Cylindrical Battery Case Annual Revenue by Company (2018-2023)
 - 3.2.1 Global Cylindrical Battery Case Revenue by Company (2018-2023)
- 3.2.2 Global Cylindrical Battery Case Revenue Market Share by Company (2018-2023)
- 3.3 Global Cylindrical Battery Case Sale Price by Company
- 3.4 Key Manufacturers Cylindrical Battery Case Producing Area Distribution, Sales Area, Product Type
 - 3.4.1 Key Manufacturers Cylindrical Battery Case Product Location Distribution
 - 3.4.2 Players Cylindrical Battery Case Products Offered
- 3.5 Market Concentration Rate Analysis
 - 3.5.1 Competition Landscape Analysis
 - 3.5.2 Concentration Ratio (CR3, CR5 and CR10) & (2018-2023)
- 3.6 New Products and Potential Entrants
- 3.7 Mergers & Acquisitions, Expansion

4 WORLD HISTORIC REVIEW FOR CYLINDRICAL BATTERY CASE BY GEOGRAPHIC REGION

- 4.1 World Historic Cylindrical Battery Case Market Size by Geographic Region (2018-2023)
- 4.1.1 Global Cylindrical Battery Case Annual Sales by Geographic Region (2018-2023)
- 4.1.2 Global Cylindrical Battery Case Annual Revenue by Geographic Region (2018-2023)
- 4.2 World Historic Cylindrical Battery Case Market Size by Country/Region (2018-2023)
 - 4.2.1 Global Cylindrical Battery Case Annual Sales by Country/Region (2018-2023)
- 4.2.2 Global Cylindrical Battery Case Annual Revenue by Country/Region (2018-2023)
- 4.3 Americas Cylindrical Battery Case Sales Growth
- 4.4 APAC Cylindrical Battery Case Sales Growth
- 4.5 Europe Cylindrical Battery Case Sales Growth
- 4.6 Middle East & Africa Cylindrical Battery Case Sales Growth



5 AMERICAS

- 5.1 Americas Cylindrical Battery Case Sales by Country
 - 5.1.1 Americas Cylindrical Battery Case Sales by Country (2018-2023)
 - 5.1.2 Americas Cylindrical Battery Case Revenue by Country (2018-2023)
- 5.2 Americas Cylindrical Battery Case Sales by Type
- 5.3 Americas Cylindrical Battery Case Sales by Application
- 5.4 United States
- 5.5 Canada
- 5.6 Mexico
- 5.7 Brazil

6 APAC

- 6.1 APAC Cylindrical Battery Case Sales by Region
 - 6.1.1 APAC Cylindrical Battery Case Sales by Region (2018-2023)
 - 6.1.2 APAC Cylindrical Battery Case Revenue by Region (2018-2023)
- 6.2 APAC Cylindrical Battery Case Sales by Type
- 6.3 APAC Cylindrical Battery Case Sales by Application
- 6.4 China
- 6.5 Japan
- 6.6 South Korea
- 6.7 Southeast Asia
- 6.8 India
- 6.9 Australia
- 6.10 China Taiwan

7 EUROPE

- 7.1 Europe Cylindrical Battery Case by Country
 - 7.1.1 Europe Cylindrical Battery Case Sales by Country (2018-2023)
 - 7.1.2 Europe Cylindrical Battery Case Revenue by Country (2018-2023)
- 7.2 Europe Cylindrical Battery Case Sales by Type
- 7.3 Europe Cylindrical Battery Case Sales by Application
- 7.4 Germany
- 7.5 France
- 7.6 UK
- 7.7 Italy
- 7.8 Russia



8 MIDDLE EAST & AFRICA

- 8.1 Middle East & Africa Cylindrical Battery Case by Country
 - 8.1.1 Middle East & Africa Cylindrical Battery Case Sales by Country (2018-2023)
 - 8.1.2 Middle East & Africa Cylindrical Battery Case Revenue by Country (2018-2023)
- 8.2 Middle East & Africa Cylindrical Battery Case Sales by Type
- 8.3 Middle East & Africa Cylindrical Battery Case Sales by Application
- 8.4 Egypt
- 8.5 South Africa
- 8.6 Israel
- 8.7 Turkey
- 8.8 GCC Countries

9 MARKET DRIVERS, CHALLENGES AND TRENDS

- 9.1 Market Drivers & Growth Opportunities
- 9.2 Market Challenges & Risks
- 9.3 Industry Trends

10 MANUFACTURING COST STRUCTURE ANALYSIS

- 10.1 Raw Material and Suppliers
- 10.2 Manufacturing Cost Structure Analysis of Cylindrical Battery Case
- 10.3 Manufacturing Process Analysis of Cylindrical Battery Case
- 10.4 Industry Chain Structure of Cylindrical Battery Case

11 MARKETING, DISTRIBUTORS AND CUSTOMER

- 11.1 Sales Channel
 - 11.1.1 Direct Channels
- 11.1.2 Indirect Channels
- 11.2 Cylindrical Battery Case Distributors
- 11.3 Cylindrical Battery Case Customer

12 WORLD FORECAST REVIEW FOR CYLINDRICAL BATTERY CASE BY GEOGRAPHIC REGION

12.1 Global Cylindrical Battery Case Market Size Forecast by Region



- 12.1.1 Global Cylindrical Battery Case Forecast by Region (2024-2029)
- 12.1.2 Global Cylindrical Battery Case Annual Revenue Forecast by Region (2024-2029)
- 12.2 Americas Forecast by Country
- 12.3 APAC Forecast by Region
- 12.4 Europe Forecast by Country
- 12.5 Middle East & Africa Forecast by Country
- 12.6 Global Cylindrical Battery Case Forecast by Type
- 12.7 Global Cylindrical Battery Case Forecast by Application

13 KEY PLAYERS ANALYSIS

- 13.1 FBelec
 - 13.1.1 FBelec Company Information
 - 13.1.2 FBelec Cylindrical Battery Case Product Portfolios and Specifications
- 13.1.3 FBelec Cylindrical Battery Case Sales, Revenue, Price and Gross Margin (2018-2023)
 - 13.1.4 FBelec Main Business Overview
 - 13.1.5 FBelec Latest Developments
- 13.2 GRS Corporation
 - 13.2.1 GRS Corporation Company Information
 - 13.2.2 GRS Corporation Cylindrical Battery Case Product Portfolios and Specifications
- 13.2.3 GRS Corporation Cylindrical Battery Case Sales, Revenue, Price and Gross Margin (2018-2023)
 - 13.2.4 GRS Corporation Main Business Overview
 - 13.2.5 GRS Corporation Latest Developments
- 13.3 Canrd New Energy Technology
 - 13.3.1 Canrd New Energy Technology Company Information
- 13.3.2 Canrd New Energy Technology Cylindrical Battery Case Product Portfolios and Specifications
- 13.3.3 Canrd New Energy Technology Cylindrical Battery Case Sales, Revenue, Price and Gross Margin (2018-2023)
 - 13.3.4 Canrd New Energy Technology Main Business Overview
 - 13.3.5 Canrd New Energy Technology Latest Developments
- 13.4 Nanografi Nano Technology
 - 13.4.1 Nanografi Nano Technology Company Information
- 13.4.2 Nanografi Nano Technology Cylindrical Battery Case Product Portfolios and Specifications
 - 13.4.3 Nanografi Nano Technology Cylindrical Battery Case Sales, Revenue, Price



and Gross Margin (2018-2023)

- 13.4.4 Nanografi Nano Technology Main Business Overview
- 13.4.5 Nanografi Nano Technology Latest Developments

13.5 Acey

- 13.5.1 Acey Company Information
- 13.5.2 Acey Cylindrical Battery Case Product Portfolios and Specifications
- 13.5.3 Acey Cylindrical Battery Case Sales, Revenue, Price and Gross Margin (2018-2023)
 - 13.5.4 Acey Main Business Overview
 - 13.5.5 Acey Latest Developments
- 13.6 Jaycar Electronics
 - 13.6.1 Jaycar Electronics Company Information
- 13.6.2 Jaycar Electronics Cylindrical Battery Case Product Portfolios and Specifications
- 13.6.3 Jaycar Electronics Cylindrical Battery Case Sales, Revenue, Price and Gross Margin (2018-2023)
 - 13.6.4 Jaycar Electronics Main Business Overview
 - 13.6.5 Jaycar Electronics Latest Developments
- 13.7 Keystone Electronics
 - 13.7.1 Keystone Electronics Company Information
- 13.7.2 Keystone Electronics Cylindrical Battery Case Product Portfolios and Specifications
- 13.7.3 Keystone Electronics Cylindrical Battery Case Sales, Revenue, Price and Gross Margin (2018-2023)
 - 13.7.4 Keystone Electronics Main Business Overview
 - 13.7.5 Keystone Electronics Latest Developments
- 13.8 Eagle Plastic Devices
- 13.8.1 Eagle Plastic Devices Company Information
- 13.8.2 Eagle Plastic Devices Cylindrical Battery Case Product Portfolios and Specifications
- 13.8.3 Eagle Plastic Devices Cylindrical Battery Case Sales, Revenue, Price and Gross Margin (2018-2023)
 - 13.8.4 Eagle Plastic Devices Main Business Overview
 - 13.8.5 Eagle Plastic Devices Latest Developments
- 13.9 Bulgin
 - 13.9.1 Bulgin Company Information
 - 13.9.2 Bulgin Cylindrical Battery Case Product Portfolios and Specifications
- 13.9.3 Bulgin Cylindrical Battery Case Sales, Revenue, Price and Gross Margin (2018-2023)



- 13.9.4 Bulgin Main Business Overview
- 13.9.5 Bulgin Latest Developments
- 13.10 3M
 - 13.10.1 3M Company Information
 - 13.10.2 3M Cylindrical Battery Case Product Portfolios and Specifications
- 13.10.3 3M Cylindrical Battery Case Sales, Revenue, Price and Gross Margin (2018-2023)
 - 13.10.4 3M Main Business Overview
 - 13.10.5 3M Latest Developments
- 13.11 Adafruit
 - 13.11.1 Adafruit Company Information
 - 13.11.2 Adafruit Cylindrical Battery Case Product Portfolios and Specifications
- 13.11.3 Adafruit Cylindrical Battery Case Sales, Revenue, Price and Gross Margin (2018-2023)
 - 13.11.4 Adafruit Main Business Overview
 - 13.11.5 Adafruit Latest Developments
- 13.12 Altech
 - 13.12.1 Altech Company Information
 - 13.12.2 Altech Cylindrical Battery Case Product Portfolios and Specifications
- 13.12.3 Altech Cylindrical Battery Case Sales, Revenue, Price and Gross Margin (2018-2023)
 - 13.12.4 Altech Main Business Overview
 - 13.12.5 Altech Latest Developments
- 13.13 Amphenol
 - 13.13.1 Amphenol Company Information
 - 13.13.2 Amphenol Cylindrical Battery Case Product Portfolios and Specifications
- 13.13.3 Amphenol Cylindrical Battery Case Sales, Revenue, Price and Gross Margin (2018-2023)
 - 13.13.4 Amphenol Main Business Overview
 - 13.13.5 Amphenol Latest Developments
- 13.14 BusBoard Prototype Systems
 - 13.14.1 BusBoard Prototype Systems Company Information
- 13.14.2 BusBoard Prototype Systems Cylindrical Battery Case Product Portfolios and Specifications
- 13.14.3 BusBoard Prototype Systems Cylindrical Battery Case Sales, Revenue, Price and Gross Margin (2018-2023)
 - 13.14.4 BusBoard Prototype Systems Main Business Overview
 - 13.14.5 BusBoard Prototype Systems Latest Developments
- 13.15 DFRobot



- 13.15.1 DFRobot Company Information
- 13.15.2 DFRobot Cylindrical Battery Case Product Portfolios and Specifications
- 13.15.3 DFRobot Cylindrical Battery Case Sales, Revenue, Price and Gross Margin (2018-2023)
 - 13.15.4 DFRobot Main Business Overview
- 13.15.5 DFRobot Latest Developments
- 13.16 Dialight
 - 13.16.1 Dialight Company Information
 - 13.16.2 Dialight Cylindrical Battery Case Product Portfolios and Specifications
- 13.16.3 Dialight Cylindrical Battery Case Sales, Revenue, Price and Gross Margin (2018-2023)
 - 13.16.4 Dialight Main Business Overview
 - 13.16.5 Dialight Latest Developments
- 13.17 Global Specialties
 - 13.17.1 Global Specialties Company Information
- 13.17.2 Global Specialties Cylindrical Battery Case Product Portfolios and Specifications
- 13.17.3 Global Specialties Cylindrical Battery Case Sales, Revenue, Price and Gross Margin (2018-2023)
 - 13.17.4 Global Specialties Main Business Overview
 - 13.17.5 Global Specialties Latest Developments
- 13.18 Hammond
 - 13.18.1 Hammond Company Information
- 13.18.2 Hammond Cylindrical Battery Case Product Portfolios and Specifications
- 13.18.3 Hammond Cylindrical Battery Case Sales, Revenue, Price and Gross Margin (2018-2023)
 - 13.18.4 Hammond Main Business Overview
 - 13.18.5 Hammond Latest Developments
- 13.19 Mikroe
 - 13.19.1 Mikroe Company Information
 - 13.19.2 Mikroe Cylindrical Battery Case Product Portfolios and Specifications
- 13.19.3 Mikroe Cylindrical Battery Case Sales, Revenue, Price and Gross Margin (2018-2023)
 - 13.19.4 Mikroe Main Business Overview
 - 13.19.5 Mikroe Latest Developments
- 13.20 Molex
 - 13.20.1 Molex Company Information
 - 13.20.2 Molex Cylindrical Battery Case Product Portfolios and Specifications
- 13.20.3 Molex Cylindrical Battery Case Sales, Revenue, Price and Gross Margin



(2018-2023)

- 13.20.4 Molex Main Business Overview
- 13.20.5 Molex Latest Developments
- 13.21 New Age Enclosures
 - 13.21.1 New Age Enclosures Company Information
- 13.21.2 New Age Enclosures Cylindrical Battery Case Product Portfolios and Specifications
- 13.21.3 New Age Enclosures Cylindrical Battery Case Sales, Revenue, Price and Gross Margin (2018-2023)
 - 13.21.4 New Age Enclosures Main Business Overview
 - 13.21.5 New Age Enclosures Latest Developments
- 13.22 Parallax
 - 13.22.1 Parallax Company Information
- 13.22.2 Parallax Cylindrical Battery Case Product Portfolios and Specifications
- 13.22.3 Parallax Cylindrical Battery Case Sales, Revenue, Price and Gross Margin (2018-2023)
 - 13.22.4 Parallax Main Business Overview
 - 13.22.5 Parallax Latest Developments
- 13.23 TE Connectivity
 - 13.23.1 TE Connectivity Company Information
 - 13.23.2 TE Connectivity Cylindrical Battery Case Product Portfolios and Specifications
- 13.23.3 TE Connectivity Cylindrical Battery Case Sales, Revenue, Price and Gross Margin (2018-2023)
 - 13.23.4 TE Connectivity Main Business Overview
 - 13.23.5 TE Connectivity Latest Developments
- 13.24 Teltonika
 - 13.24.1 Teltonika Company Information
 - 13.24.2 Teltonika Cylindrical Battery Case Product Portfolios and Specifications
- 13.24.3 Teltonika Cylindrical Battery Case Sales, Revenue, Price and Gross Margin (2018-2023)
 - 13.24.4 Teltonika Main Business Overview
 - 13.24.5 Teltonika Latest Developments
- 13.25 Hefei Kejing Materials Technology
 - 13.25.1 Hefei Kejing Materials Technology Company Information
- 13.25.2 Hefei Kejing Materials Technology Cylindrical Battery Case Product Portfolios and Specifications
- 13.25.3 Hefei Kejing Materials Technology Cylindrical Battery Case Sales, Revenue, Price and Gross Margin (2018-2023)
 - 13.25.4 Hefei Kejing Materials Technology Main Business Overview



- 13.25.5 Hefei Kejing Materials Technology Latest Developments
- 13.26 Shenzhen Teensky
- 13.26.1 Shenzhen Teensky Company Information
- 13.26.2 Shenzhen Teensky Cylindrical Battery Case Product Portfolios and Specifications
- 13.26.3 Shenzhen Teensky Cylindrical Battery Case Sales, Revenue, Price and Gross Margin (2018-2023)
 - 13.26.4 Shenzhen Teensky Main Business Overview
 - 13.26.5 Shenzhen Teensky Latest Developments
- 13.27 Xiamen TOB
- 13.27.1 Xiamen TOB Company Information
- 13.27.2 Xiamen TOB Cylindrical Battery Case Product Portfolios and Specifications
- 13.27.3 Xiamen TOB Cylindrical Battery Case Sales, Revenue, Price and Gross Margin (2018-2023)
 - 13.27.4 Xiamen TOB Main Business Overview
 - 13.27.5 Xiamen TOB Latest Developments
- 13.28 Suzhou SLAC
 - 13.28.1 Suzhou SLAC Company Information
- 13.28.2 Suzhou SLAC Cylindrical Battery Case Product Portfolios and Specifications
- 13.28.3 Suzhou SLAC Cylindrical Battery Case Sales, Revenue, Price and Gross Margin (2018-2023)
 - 13.28.4 Suzhou SLAC Main Business Overview
 - 13.28.5 Suzhou SLAC Latest Developments

14 RESEARCH FINDINGS AND CONCLUSION



List Of Tables

LIST OF TABLES

- Table 1. Cylindrical Battery Case Annual Sales CAGR by Geographic Region (2018, 2022 & 2029) & (\$ millions)
- Table 2. Cylindrical Battery Case Annual Sales CAGR by Country/Region (2018, 2022 & 2029) & (\$ millions)
- Table 3. Major Players of Steel
- Table 4. Major Players of Aluminum
- Table 5. Major Players of Other
- Table 6. Global Cylindrical Battery Case Sales by Type (2018-2023) & (K Units)
- Table 7. Global Cylindrical Battery Case Sales Market Share by Type (2018-2023)
- Table 8. Global Cylindrical Battery Case Revenue by Type (2018-2023) & (\$ million)
- Table 9. Global Cylindrical Battery Case Revenue Market Share by Type (2018-2023)
- Table 10. Global Cylindrical Battery Case Sale Price by Type (2018-2023) & (US\$/Unit)
- Table 11. Global Cylindrical Battery Case Sales by Application (2018-2023) & (K Units)
- Table 12. Global Cylindrical Battery Case Sales Market Share by Application (2018-2023)
- Table 13. Global Cylindrical Battery Case Revenue by Application (2018-2023)
- Table 14. Global Cylindrical Battery Case Revenue Market Share by Application (2018-2023)
- Table 15. Global Cylindrical Battery Case Sale Price by Application (2018-2023) & (US\$/Unit)
- Table 16. Global Cylindrical Battery Case Sales by Company (2018-2023) & (K Units)
- Table 17. Global Cylindrical Battery Case Sales Market Share by Company (2018-2023)
- Table 18. Global Cylindrical Battery Case Revenue by Company (2018-2023) (\$ Millions)
- Table 19. Global Cylindrical Battery Case Revenue Market Share by Company (2018-2023)
- Table 20. Global Cylindrical Battery Case Sale Price by Company (2018-2023) & (US\$/Unit)
- Table 21. Key Manufacturers Cylindrical Battery Case Producing Area Distribution and Sales Area
- Table 22. Players Cylindrical Battery Case Products Offered
- Table 23. Cylindrical Battery Case Concentration Ratio (CR3, CR5 and CR10) & (2018-2023)
- Table 24. New Products and Potential Entrants
- Table 25. Mergers & Acquisitions, Expansion



- Table 26. Global Cylindrical Battery Case Sales by Geographic Region (2018-2023) & (K Units)
- Table 27. Global Cylindrical Battery Case Sales Market Share Geographic Region (2018-2023)
- Table 28. Global Cylindrical Battery Case Revenue by Geographic Region (2018-2023) & (\$ millions)
- Table 29. Global Cylindrical Battery Case Revenue Market Share by Geographic Region (2018-2023)
- Table 30. Global Cylindrical Battery Case Sales by Country/Region (2018-2023) & (K Units)
- Table 31. Global Cylindrical Battery Case Sales Market Share by Country/Region (2018-2023)
- Table 32. Global Cylindrical Battery Case Revenue by Country/Region (2018-2023) & (\$ millions)
- Table 33. Global Cylindrical Battery Case Revenue Market Share by Country/Region (2018-2023)
- Table 34. Americas Cylindrical Battery Case Sales by Country (2018-2023) & (K Units)
- Table 35. Americas Cylindrical Battery Case Sales Market Share by Country (2018-2023)
- Table 36. Americas Cylindrical Battery Case Revenue by Country (2018-2023) & (\$ Millions)
- Table 37. Americas Cylindrical Battery Case Revenue Market Share by Country (2018-2023)
- Table 38. Americas Cylindrical Battery Case Sales by Type (2018-2023) & (K Units)
- Table 39. Americas Cylindrical Battery Case Sales by Application (2018-2023) & (K Units)
- Table 40. APAC Cylindrical Battery Case Sales by Region (2018-2023) & (K Units)
- Table 41. APAC Cylindrical Battery Case Sales Market Share by Region (2018-2023)
- Table 42. APAC Cylindrical Battery Case Revenue by Region (2018-2023) & (\$ Millions)
- Table 43. APAC Cylindrical Battery Case Revenue Market Share by Region (2018-2023)
- Table 44. APAC Cylindrical Battery Case Sales by Type (2018-2023) & (K Units)
- Table 45. APAC Cylindrical Battery Case Sales by Application (2018-2023) & (K Units)
- Table 46. Europe Cylindrical Battery Case Sales by Country (2018-2023) & (K Units)
- Table 47. Europe Cylindrical Battery Case Sales Market Share by Country (2018-2023)
- Table 48. Europe Cylindrical Battery Case Revenue by Country (2018-2023) & (\$ Millions)
- Table 49. Europe Cylindrical Battery Case Revenue Market Share by Country (2018-2023)



- Table 50. Europe Cylindrical Battery Case Sales by Type (2018-2023) & (K Units)
- Table 51. Europe Cylindrical Battery Case Sales by Application (2018-2023) & (K Units)
- Table 52. Middle East & Africa Cylindrical Battery Case Sales by Country (2018-2023) & (K Units)
- Table 53. Middle East & Africa Cylindrical Battery Case Sales Market Share by Country (2018-2023)
- Table 54. Middle East & Africa Cylindrical Battery Case Revenue by Country (2018-2023) & (\$ Millions)
- Table 55. Middle East & Africa Cylindrical Battery Case Revenue Market Share by Country (2018-2023)
- Table 56. Middle East & Africa Cylindrical Battery Case Sales by Type (2018-2023) & (K Units)
- Table 57. Middle East & Africa Cylindrical Battery Case Sales by Application (2018-2023) & (K Units)
- Table 58. Key Market Drivers & Growth Opportunities of Cylindrical Battery Case
- Table 59. Key Market Challenges & Risks of Cylindrical Battery Case
- Table 60. Key Industry Trends of Cylindrical Battery Case
- Table 61. Cylindrical Battery Case Raw Material
- Table 62. Key Suppliers of Raw Materials
- Table 63. Cylindrical Battery Case Distributors List
- Table 64. Cylindrical Battery Case Customer List
- Table 65. Global Cylindrical Battery Case Sales Forecast by Region (2024-2029) & (K Units)
- Table 66. Global Cylindrical Battery Case Revenue Forecast by Region (2024-2029) & (\$ millions)
- Table 67. Americas Cylindrical Battery Case Sales Forecast by Country (2024-2029) & (K Units)
- Table 68. Americas Cylindrical Battery Case Revenue Forecast by Country (2024-2029) & (\$ millions)
- Table 69. APAC Cylindrical Battery Case Sales Forecast by Region (2024-2029) & (K Units)
- Table 70. APAC Cylindrical Battery Case Revenue Forecast by Region (2024-2029) & (\$ millions)
- Table 71. Europe Cylindrical Battery Case Sales Forecast by Country (2024-2029) & (K Units)
- Table 72. Europe Cylindrical Battery Case Revenue Forecast by Country (2024-2029) & (\$ millions)
- Table 73. Middle East & Africa Cylindrical Battery Case Sales Forecast by Country (2024-2029) & (K Units)



Table 74. Middle East & Africa Cylindrical Battery Case Revenue Forecast by Country (2024-2029) & (\$ millions)

Table 75. Global Cylindrical Battery Case Sales Forecast by Type (2024-2029) & (K Units)

Table 76. Global Cylindrical Battery Case Revenue Forecast by Type (2024-2029) & (\$ Millions)

Table 77. Global Cylindrical Battery Case Sales Forecast by Application (2024-2029) & (K Units)

Table 78. Global Cylindrical Battery Case Revenue Forecast by Application (2024-2029) & (\$ Millions)

Table 79. FBelec Basic Information, Cylindrical Battery Case Manufacturing Base, Sales Area and Its Competitors

Table 80. FBelec Cylindrical Battery Case Product Portfolios and Specifications

Table 81. FBelec Cylindrical Battery Case Sales (K Units), Revenue (\$ Million), Price (US\$/Unit) and Gross Margin (2018-2023)

Table 82. FBelec Main Business

Table 83. FBelec Latest Developments

Table 84. GRS Corporation Basic Information, Cylindrical Battery Case Manufacturing Base, Sales Area and Its Competitors

Table 85. GRS Corporation Cylindrical Battery Case Product Portfolios and Specifications

Table 86. GRS Corporation Cylindrical Battery Case Sales (K Units), Revenue (\$ Million), Price (US\$/Unit) and Gross Margin (2018-2023)

Table 87. GRS Corporation Main Business

Table 88. GRS Corporation Latest Developments

Table 89. Canrd New Energy Technology Basic Information, Cylindrical Battery Case Manufacturing Base, Sales Area and Its Competitors

Table 90. Canrd New Energy Technology Cylindrical Battery Case Product Portfolios and Specifications

Table 91. Canrd New Energy Technology Cylindrical Battery Case Sales (K Units),

Revenue (\$ Million), Price (US\$/Unit) and Gross Margin (2018-2023)

Table 92. Canrd New Energy Technology Main Business

Table 93. Canrd New Energy Technology Latest Developments

Table 94. Nanografi Nano Technology Basic Information, Cylindrical Battery Case Manufacturing Base, Sales Area and Its Competitors

Table 95. Nanografi Nano Technology Cylindrical Battery Case Product Portfolios and Specifications

Table 96. Nanografi Nano Technology Cylindrical Battery Case Sales (K Units),

Revenue (\$ Million), Price (US\$/Unit) and Gross Margin (2018-2023)



Table 97. Nanografi Nano Technology Main Business

Table 98. Nanografi Nano Technology Latest Developments

Table 99. Acey Basic Information, Cylindrical Battery Case Manufacturing Base, Sales Area and Its Competitors

Table 100. Acey Cylindrical Battery Case Product Portfolios and Specifications

Table 101. Acey Cylindrical Battery Case Sales (K Units), Revenue (\$ Million), Price

(US\$/Unit) and Gross Margin (2018-2023)

Table 102. Acey Main Business

Table 103. Acey Latest Developments

Table 104. Jaycar Electronics Basic Information, Cylindrical Battery Case Manufacturing

Base, Sales Area and Its Competitors

Table 105. Jaycar Electronics Cylindrical Battery Case Product Portfolios and Specifications

Table 106. Jaycar Electronics Cylindrical Battery Case Sales (K Units), Revenue (\$

Million), Price (US\$/Unit) and Gross Margin (2018-2023)

Table 107. Jaycar Electronics Main Business

Table 108. Jaycar Electronics Latest Developments

Table 109. Keystone Electronics Basic Information, Cylindrical Battery Case

Manufacturing Base, Sales Area and Its Competitors

Table 110. Keystone Electronics Cylindrical Battery Case Product Portfolios and Specifications

Table 111. Keystone Electronics Cylindrical Battery Case Sales (K Units), Revenue (\$

Million), Price (US\$/Unit) and Gross Margin (2018-2023)

Table 112. Keystone Electronics Main Business

Table 113. Keystone Electronics Latest Developments

Table 114. Eagle Plastic Devices Basic Information, Cylindrical Battery Case

Manufacturing Base, Sales Area and Its Competitors

Table 115. Eagle Plastic Devices Cylindrical Battery Case Product Portfolios and Specifications

Table 116. Eagle Plastic Devices Cylindrical Battery Case Sales (K Units), Revenue (\$

Million), Price (US\$/Unit) and Gross Margin (2018-2023)

Table 117. Eagle Plastic Devices Main Business

Table 118. Eagle Plastic Devices Latest Developments

Table 119. Bulgin Basic Information, Cylindrical Battery Case Manufacturing Base,

Sales Area and Its Competitors

Table 120. Bulgin Cylindrical Battery Case Product Portfolios and Specifications

Table 121. Bulgin Cylindrical Battery Case Sales (K Units), Revenue (\$ Million), Price

(US\$/Unit) and Gross Margin (2018-2023)

Table 122. Bulgin Main Business



Table 123. Bulgin Latest Developments

Table 124. 3M Basic Information, Cylindrical Battery Case Manufacturing Base, Sales Area and Its Competitors

Table 125. 3M Cylindrical Battery Case Product Portfolios and Specifications

Table 126. 3M Cylindrical Battery Case Sales (K Units), Revenue (\$ Million), Price

(US\$/Unit) and Gross Margin (2018-2023)

Table 127. 3M Main Business

Table 128. 3M Latest Developments

Table 129. Adafruit Basic Information, Cylindrical Battery Case Manufacturing Base,

Sales Area and Its Competitors

Table 130. Adafruit Cylindrical Battery Case Product Portfolios and Specifications

Table 131. Adafruit Cylindrical Battery Case Sales (K Units), Revenue (\$ Million), Price

(US\$/Unit) and Gross Margin (2018-2023)

Table 132. Adafruit Main Business

Table 133. Adafruit Latest Developments

Table 134. Altech Basic Information, Cylindrical Battery Case Manufacturing Base,

Sales Area and Its Competitors

Table 135. Altech Cylindrical Battery Case Product Portfolios and Specifications

Table 136. Altech Cylindrical Battery Case Sales (K Units), Revenue (\$ Million), Price

(US\$/Unit) and Gross Margin (2018-2023)

Table 137. Altech Main Business

Table 138. Altech Latest Developments

Table 139. Amphenol Basic Information, Cylindrical Battery Case Manufacturing Base,

Sales Area and Its Competitors

Table 140. Amphenol Cylindrical Battery Case Product Portfolios and Specifications

Table 141. Amphenol Cylindrical Battery Case Sales (K Units), Revenue (\$ Million),

Price (US\$/Unit) and Gross Margin (2018-2023)

Table 142. Amphenol Main Business

Table 143. Amphenol Latest Developments

Table 144. BusBoard Prototype Systems Basic Information, Cylindrical Battery Case

Manufacturing Base, Sales Area and Its Competitors

Table 145. BusBoard Prototype Systems Cylindrical Battery Case Product Portfolios

and Specifications

Table 146. BusBoard Prototype Systems Cylindrical Battery Case Sales (K Units),

Revenue (\$ Million), Price (US\$/Unit) and Gross Margin (2018-2023)

Table 147. BusBoard Prototype Systems Main Business

Table 148. BusBoard Prototype Systems Latest Developments

Table 149. DFRobot Basic Information, Cylindrical Battery Case Manufacturing Base,

Sales Area and Its Competitors



Table 150. DFRobot Cylindrical Battery Case Product Portfolios and Specifications

Table 151. DFRobot Cylindrical Battery Case Sales (K Units), Revenue (\$ Million), Price

(US\$/Unit) and Gross Margin (2018-2023)

Table 152. DFRobot Main Business

Table 153. DFRobot Latest Developments

Table 154. Dialight Basic Information, Cylindrical Battery Case Manufacturing Base,

Sales Area and Its Competitors

Table 155. Dialight Cylindrical Battery Case Product Portfolios and Specifications

Table 156. Dialight Cylindrical Battery Case Sales (K Units), Revenue (\$ Million), Price

(US\$/Unit) and Gross Margin (2018-2023)

Table 157. Dialight Main Business

Table 158. Dialight Latest Developments

Table 159. Global Specialties Basic Information, Cylindrical Battery Case Manufacturing

Base, Sales Area and Its Competitors

Table 160. Global Specialties Cylindrical Battery Case Product Portfolios and

Specifications

Table 161. Global Specialties Cylindrical Battery Case Sales (K Units), Revenue (\$

Million), Price (US\$/Unit) and Gross Margin (2018-2023)

Table 162. Global Specialties Main Business

Table 163. Global Specialties Latest Developments

Table 164. Hammond Basic Information, Cylindrical Battery Case Manufacturing Base,

Sales Area and Its Competitors

Table 165. Hammond Cylindrical Battery Case Product Portfolios and Specifications

Table 166. Hammond Cylindrical Battery Case Sales (K Units), Revenue (\$ Million),

Price (US\$/Unit) and Gross Margin (2018-2023)

Table 167. Hammond Main Business

Table 168. Hammond Latest Developments

Table 169. Mikroe Basic Information, Cylindrical Battery Case Manufacturing Base,

Sales Area and Its Competitors

Table 170. Mikroe Cylindrical Battery Case Product Portfolios and Specifications

Table 171. Mikroe Cylindrical Battery Case Sales (K Units), Revenue (\$ Million), Price

(US\$/Unit) and Gross Margin (2018-2023)

Table 172. Mikroe Main Business

Table 173. Mikroe Latest Developments

Table 174. Molex Basic Information, Cylindrical Battery Case Manufacturing Base,

Sales Area and Its Competitors

Table 175. Molex Cylindrical Battery Case Product Portfolios and Specifications

Table 176. Molex Cylindrical Battery Case Sales (K Units), Revenue (\$ Million), Price

(US\$/Unit) and Gross Margin (2018-2023)



Table 177. Molex Main Business

Table 178. Molex Latest Developments

Table 179. New Age Enclosures Basic Information, Cylindrical Battery Case

Manufacturing Base, Sales Area and Its Competitors

Table 180. New Age Enclosures Cylindrical Battery Case Product Portfolios and Specifications

Table 181. New Age Enclosures Cylindrical Battery Case Sales (K Units), Revenue (\$ Million), Price (US\$/Unit) and Gross Margin (2018-2023)

Table 182. New Age Enclosures Main Business

Table 183. New Age Enclosures Latest Developments

Table 184. Parallax Basic Information, Cylindrical Battery Case Manufacturing Base,

Sales Area and Its Competitors

Table 185. Parallax Cylindrical Battery Case Product Portfolios and Specifications

Table 186. Parallax Cylindrical Battery Case Sales (K Units), Revenue (\$ Million), Price (US\$/Unit) and Gross Margin (2018-2023)

Table 187. Parallax Main Business

Table 188. Parallax Latest Developments

Table 189. TE Connectivity Basic Information, Cylindrical Battery Case Manufacturing

Base, Sales Area and Its Competitors

Table 190. TE Connectivity Cylindrical Battery Case Product Portfolios and Specifications

Table 191. TE Connectivity Cylindrical Battery Case Sales (K Units), Revenue (\$

Million), Price (US\$/Unit) and Gross Margin (2018-2023)

Table 192. TE Connectivity Main Business

Table 193. TE Connectivity Latest Developments

Table 194. Teltonika Basic Information, Cylindrical Battery Case Manufacturing Base,

Sales Area and Its Competitors

Table 195. Teltonika Cylindrical Battery Case Product Portfolios and Specifications

Table 196. Teltonika Cylindrical Battery Case Sales (K Units), Revenue (\$ Million), Price

(US\$/Unit) and Gross Margin (2018-2023)

Table 197. Teltonika Main Business

Table 198. Teltonika Latest Developments

Table 199. Hefei Kejing Materials Technology Basic Information, Cylindrical Battery

Case Manufacturing Base, Sales Area and Its Competitors

Table 200. Hefei Kejing Materials Technology Cylindrical Battery Case Product

Portfolios and Specifications

Table 201. Hefei Kejing Materials Technology Cylindrical Battery Case Sales (K Units),

Revenue (\$ Million), Price (US\$/Unit) and Gross Margin (2018-2023)

Table 202. Hefei Kejing Materials Technology Main Business



Table 203. Hefei Kejing Materials Technology Latest Developments

Table 204. Shenzhen Teensky Basic Information, Cylindrical Battery Case

Manufacturing Base, Sales Area and Its Competitors

Table 205. Shenzhen Teensky Cylindrical Battery Case Product Portfolios and Specifications

Table 206. Shenzhen Teensky Cylindrical Battery Case Sales (K Units), Revenue (\$ Million), Price (US\$/Unit) and Gross Margin (2018-2023)

Table 207. Shenzhen Teensky Main Business

Table 208. Shenzhen Teensky Latest Developments

Table 209. Xiamen TOB Basic Information, Cylindrical Battery Case Manufacturing

Base, Sales Area and Its Competitors

Table 210. Xiamen TOB Cylindrical Battery Case Product Portfolios and Specifications

Table 211. Xiamen TOB Cylindrical Battery Case Sales (K Units), Revenue (\$ Million),

Price (US\$/Unit) and Gross Margin (2018-2023)

Table 212. Xiamen TOB Main Business

Table 213. Xiamen TOB Latest Developments

Table 214. Suzhou SLAC Basic Information, Cylindrical Battery Case Manufacturing

Base, Sales Area and Its Competitors

Table 215. Suzhou SLAC Cylindrical Battery Case Product Portfolios and Specifications

Table 216. Suzhou SLAC Cylindrical Battery Case Sales (K Units), Revenue (\$ Million),

Price (US\$/Unit) and Gross Margin (2018-2023)

Table 217. Suzhou SLAC Main Business

Table 218. Suzhou SLAC Latest Developments



List Of Figures

LIST OF FIGURES

- Figure 1. Picture of Cylindrical Battery Case
- Figure 2. Cylindrical Battery Case Report Years Considered
- Figure 3. Research Objectives
- Figure 4. Research Methodology
- Figure 5. Research Process and Data Source
- Figure 6. Global Cylindrical Battery Case Sales Growth Rate 2018-2029 (K Units)
- Figure 7. Global Cylindrical Battery Case Revenue Growth Rate 2018-2029 (\$ Millions)
- Figure 8. Cylindrical Battery Case Sales by Region (2018, 2022 & 2029) & (\$ Millions)
- Figure 9. Product Picture of Steel
- Figure 10. Product Picture of Aluminum
- Figure 11. Product Picture of Other
- Figure 12. Global Cylindrical Battery Case Sales Market Share by Type in 2022
- Figure 13. Global Cylindrical Battery Case Revenue Market Share by Type (2018-2023)
- Figure 14. Cylindrical Battery Case Consumed in New Energy Vehicles
- Figure 15. Global Cylindrical Battery Case Market: New Energy Vehicles (2018-2023) & (K Units)
- Figure 16. Cylindrical Battery Case Consumed in Energy Storage
- Figure 17. Global Cylindrical Battery Case Market: Energy Storage (2018-2023) & (K Units)
- Figure 18. Cylindrical Battery Case Consumed in Portable Device
- Figure 19. Global Cylindrical Battery Case Market: Portable Device (2018-2023) & (K Units)
- Figure 20. Cylindrical Battery Case Consumed in Household Appliances
- Figure 21. Global Cylindrical Battery Case Market: Household Appliances (2018-2023) & (K Units)
- Figure 22. Cylindrical Battery Case Consumed in Other
- Figure 23. Global Cylindrical Battery Case Market: Other (2018-2023) & (K Units)
- Figure 24. Global Cylindrical Battery Case Sales Market Share by Application (2022)
- Figure 25. Global Cylindrical Battery Case Revenue Market Share by Application in 2022
- Figure 26. Cylindrical Battery Case Sales Market by Company in 2022 (K Units)
- Figure 27. Global Cylindrical Battery Case Sales Market Share by Company in 2022
- Figure 28. Cylindrical Battery Case Revenue Market by Company in 2022 (\$ Million)
- Figure 29. Global Cylindrical Battery Case Revenue Market Share by Company in 2022
- Figure 30. Global Cylindrical Battery Case Sales Market Share by Geographic Region



(2018-2023)

- Figure 31. Global Cylindrical Battery Case Revenue Market Share by Geographic Region in 2022
- Figure 32. Americas Cylindrical Battery Case Sales 2018-2023 (K Units)
- Figure 33. Americas Cylindrical Battery Case Revenue 2018-2023 (\$ Millions)
- Figure 34. APAC Cylindrical Battery Case Sales 2018-2023 (K Units)
- Figure 35. APAC Cylindrical Battery Case Revenue 2018-2023 (\$ Millions)
- Figure 36. Europe Cylindrical Battery Case Sales 2018-2023 (K Units)
- Figure 37. Europe Cylindrical Battery Case Revenue 2018-2023 (\$ Millions)
- Figure 38. Middle East & Africa Cylindrical Battery Case Sales 2018-2023 (K Units)
- Figure 39. Middle East & Africa Cylindrical Battery Case Revenue 2018-2023 (\$ Millions)
- Figure 40. Americas Cylindrical Battery Case Sales Market Share by Country in 2022
- Figure 41. Americas Cylindrical Battery Case Revenue Market Share by Country in 2022
- Figure 42. Americas Cylindrical Battery Case Sales Market Share by Type (2018-2023)
- Figure 43. Americas Cylindrical Battery Case Sales Market Share by Application (2018-2023)
- Figure 44. United States Cylindrical Battery Case Revenue Growth 2018-2023 (\$ Millions)
- Figure 45. Canada Cylindrical Battery Case Revenue Growth 2018-2023 (\$ Millions)
- Figure 46. Mexico Cylindrical Battery Case Revenue Growth 2018-2023 (\$ Millions)
- Figure 47. Brazil Cylindrical Battery Case Revenue Growth 2018-2023 (\$ Millions)
- Figure 48. APAC Cylindrical Battery Case Sales Market Share by Region in 2022
- Figure 49. APAC Cylindrical Battery Case Revenue Market Share by Regions in 2022
- Figure 50. APAC Cylindrical Battery Case Sales Market Share by Type (2018-2023)
- Figure 51. APAC Cylindrical Battery Case Sales Market Share by Application (2018-2023)
- Figure 52. China Cylindrical Battery Case Revenue Growth 2018-2023 (\$ Millions)
- Figure 53. Japan Cylindrical Battery Case Revenue Growth 2018-2023 (\$ Millions)
- Figure 54. South Korea Cylindrical Battery Case Revenue Growth 2018-2023 (\$ Millions)
- Figure 55. Southeast Asia Cylindrical Battery Case Revenue Growth 2018-2023 (\$ Millions)
- Figure 56. India Cylindrical Battery Case Revenue Growth 2018-2023 (\$ Millions)
- Figure 57. Australia Cylindrical Battery Case Revenue Growth 2018-2023 (\$ Millions)
- Figure 58. China Taiwan Cylindrical Battery Case Revenue Growth 2018-2023 (\$ Millions)
- Figure 59. Europe Cylindrical Battery Case Sales Market Share by Country in 2022



- Figure 60. Europe Cylindrical Battery Case Revenue Market Share by Country in 2022
- Figure 61. Europe Cylindrical Battery Case Sales Market Share by Type (2018-2023)
- Figure 62. Europe Cylindrical Battery Case Sales Market Share by Application (2018-2023)
- Figure 63. Germany Cylindrical Battery Case Revenue Growth 2018-2023 (\$ Millions)
- Figure 64. France Cylindrical Battery Case Revenue Growth 2018-2023 (\$ Millions)
- Figure 65. UK Cylindrical Battery Case Revenue Growth 2018-2023 (\$ Millions)
- Figure 66. Italy Cylindrical Battery Case Revenue Growth 2018-2023 (\$ Millions)
- Figure 67. Russia Cylindrical Battery Case Revenue Growth 2018-2023 (\$ Millions)
- Figure 68. Middle East & Africa Cylindrical Battery Case Sales Market Share by Country in 2022
- Figure 69. Middle East & Africa Cylindrical Battery Case Revenue Market Share by Country in 2022
- Figure 70. Middle East & Africa Cylindrical Battery Case Sales Market Share by Type (2018-2023)
- Figure 71. Middle East & Africa Cylindrical Battery Case Sales Market Share by Application (2018-2023)
- Figure 72. Egypt Cylindrical Battery Case Revenue Growth 2018-2023 (\$ Millions)
- Figure 73. South Africa Cylindrical Battery Case Revenue Growth 2018-2023 (\$ Millions)
- Figure 74. Israel Cylindrical Battery Case Revenue Growth 2018-2023 (\$ Millions)
- Figure 75. Turkey Cylindrical Battery Case Revenue Growth 2018-2023 (\$ Millions)
- Figure 76. GCC Country Cylindrical Battery Case Revenue Growth 2018-2023 (\$ Millions)
- Figure 77. Manufacturing Cost Structure Analysis of Cylindrical Battery Case in 2022
- Figure 78. Manufacturing Process Analysis of Cylindrical Battery Case
- Figure 79. Industry Chain Structure of Cylindrical Battery Case
- Figure 80. Channels of Distribution
- Figure 81. Global Cylindrical Battery Case Sales Market Forecast by Region (2024-2029)
- Figure 82. Global Cylindrical Battery Case Revenue Market Share Forecast by Region (2024-2029)
- Figure 83. Global Cylindrical Battery Case Sales Market Share Forecast by Type (2024-2029)
- Figure 84. Global Cylindrical Battery Case Revenue Market Share Forecast by Type (2024-2029)
- Figure 85. Global Cylindrical Battery Case Sales Market Share Forecast by Application (2024-2029)
- Figure 86. Global Cylindrical Battery Case Revenue Market Share Forecast by



Application (2024-2029)



I would like to order

Product name: Global Cylindrical Battery Case Market Growth 2023-2029

Product link: https://marketpublishers.com/r/G5F258A7EB1DEN.html

Price: US\$ 3,660.00 (Single User License / Electronic Delivery)

If you want to order Corporate License or Hard Copy, please, contact our Customer

Service:

info@marketpublishers.com

Payment

First name:

To pay by Credit Card (Visa, MasterCard, American Express, PayPal), please, click button on product page https://marketpublishers.com/r/G5F258A7EB1DEN.html

To pay by Wire Transfer, please, fill in your contact details in the form below:

Last name:	
Email:	
Company:	
Address:	
City:	
Zip code:	
Country:	
Tel:	
Fax:	
Your message:	
	**All fields are required
	Custumer signature

To place an order via fax simply print this form, fill in the information below

Please, note that by ordering from marketpublishers.com you are agreeing to our Terms

and fax the completed form to +44 20 7900 3970

& Conditions at https://marketpublishers.com/docs/terms.html