

Global Cyanoacrylate Adhesive Market Growth 2024-2030

https://marketpublishers.com/r/GB694685A9AEN.html

Date: March 2024

Pages: 152

Price: US\$ 3,660.00 (Single User License)

ID: GB694685A9AEN

Abstracts

The report requires updating with new data and is sent in 48 hours after order is placed.

According to our LPI (LP Information) latest study, the global Cyanoacrylate Adhesive market size was valued at US\$ million in 2023. With growing demand in downstream market, the Cyanoacrylate Adhesive is forecast to a readjusted size of US\$ million by 2030 with a CAGR of % during review period.

The research report highlights the growth potential of the global Cyanoacrylate Adhesive market. Cyanoacrylate Adhesive are expected to show stable growth in the future market. However, product differentiation, reducing costs, and supply chain optimization remain crucial for the widespread adoption of Cyanoacrylate Adhesive. Market players need to invest in research and development, forge strategic partnerships, and align their offerings with evolving consumer preferences to capitalize on the immense opportunities presented by the Cyanoacrylate Adhesive market.

Key Features:

The report on Cyanoacrylate Adhesive market reflects various aspects and provide valuable insights into the industry.

Market Size and Growth: The research report provide an overview of the current size and growth of the Cyanoacrylate Adhesive market. It may include historical data, market segmentation by Type (e.g., Alkoxy-ethyl-based, Ethyl-ester-based), and regional breakdowns.

Market Drivers and Challenges: The report can identify and analyse the factors driving



the growth of the Cyanoacrylate Adhesive market, such as government regulations, environmental concerns, technological advancements, and changing consumer preferences. It can also highlight the challenges faced by the industry, including infrastructure limitations, range anxiety, and high upfront costs.

Competitive Landscape: The research report provides analysis of the competitive landscape within the Cyanoacrylate Adhesive market. It includes profiles of key players, their market share, strategies, and product offerings. The report can also highlight emerging players and their potential impact on the market.

Technological Developments: The research report can delve into the latest technological developments in the Cyanoacrylate Adhesive industry. This include advancements in Cyanoacrylate Adhesive technology, Cyanoacrylate Adhesive new entrants, Cyanoacrylate Adhesive new investment, and other innovations that are shaping the future of Cyanoacrylate Adhesive.

Downstream Procumbent Preference: The report can shed light on customer procumbent behaviour and adoption trends in the Cyanoacrylate Adhesive market. It includes factors influencing customer ' purchasing decisions, preferences for Cyanoacrylate Adhesive product.

Government Policies and Incentives: The research report analyse the impact of government policies and incentives on the Cyanoacrylate Adhesive market. This may include an assessment of regulatory frameworks, subsidies, tax incentives, and other measures aimed at promoting Cyanoacrylate Adhesive market. The report also evaluates the effectiveness of these policies in driving market growth.

Environmental Impact and Sustainability: The research report assess the environmental impact and sustainability aspects of the Cyanoacrylate Adhesive market.

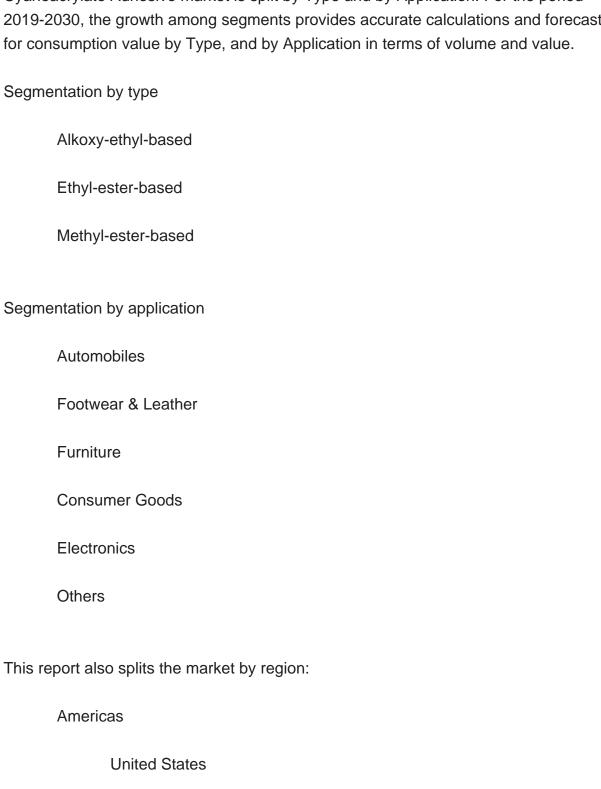
Market Forecasts and Future Outlook: Based on the analysis conducted, the research report provide market forecasts and outlook for the Cyanoacrylate Adhesive industry. This includes projections of market size, growth rates, regional trends, and predictions on technological advancements and policy developments.

Recommendations and Opportunities: The report conclude with recommendations for industry stakeholders, policymakers, and investors. It highlights potential opportunities for market players to capitalize on emerging trends, overcome challenges, and contribute to the growth and development of the Cyanoacrylate Adhesive market.



Market Segmentation:

Cyanoacrylate Adhesive market is split by Type and by Application. For the period 2019-2030, the growth among segments provides accurate calculations and forecasts



Canada



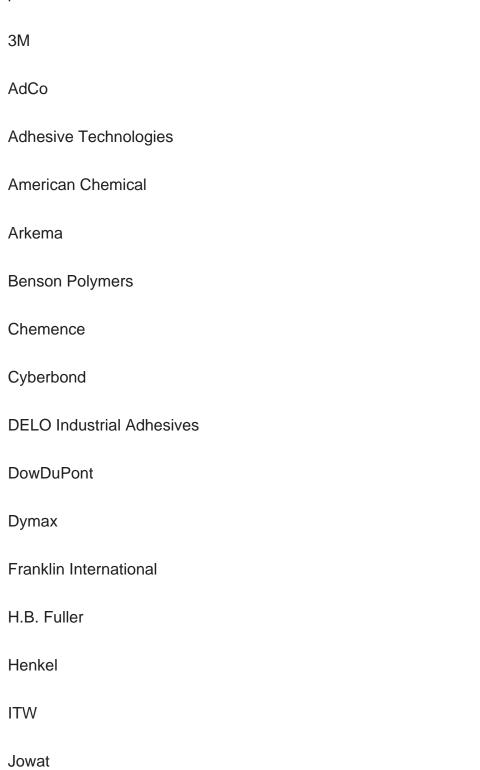
	Mexico	
	Brazil	
APAC		
	China	
	Japan	
	Korea	
	Southeast Asia	
	India	
	Australia	
Europe		
	Germany	
	France	
	UK	
	Italy	
	Russia	
Middle East & Africa		
	Egypt	
	South Africa	
	Israel	

Turkey

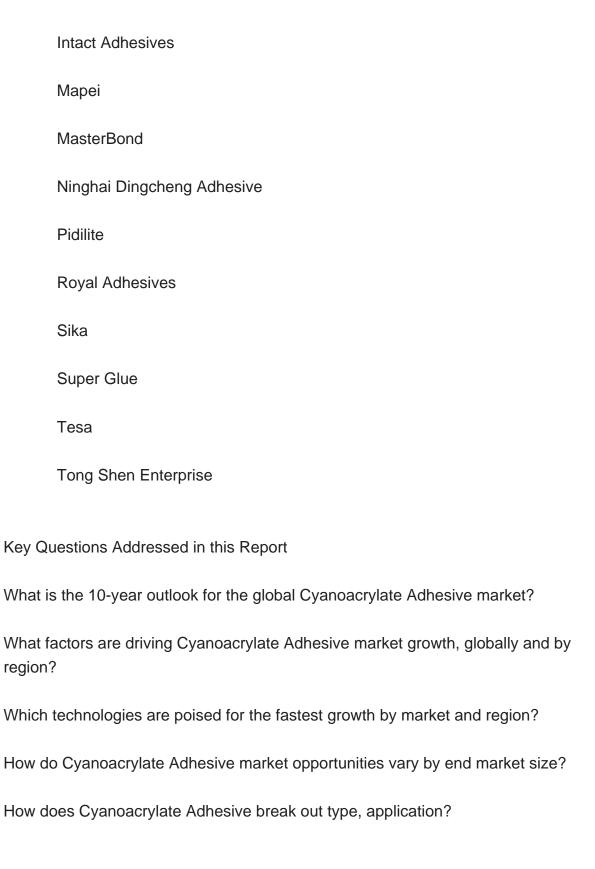


GCC Countries

The below companies that are profiled have been selected based on inputs gathered from primary experts and analyzing the company's coverage, product portfolio, its market penetration.









Contents

1 SCOPE OF THE REPORT

- 1.1 Market Introduction
- 1.2 Years Considered
- 1.3 Research Objectives
- 1.4 Market Research Methodology
- 1.5 Research Process and Data Source
- 1.6 Economic Indicators
- 1.7 Currency Considered
- 1.8 Market Estimation Caveats

2 EXECUTIVE SUMMARY

- 2.1 World Market Overview
 - 2.1.1 Global Cyanoacrylate Adhesive Annual Sales 2019-2030
- 2.1.2 World Current & Future Analysis for Cyanoacrylate Adhesive by Geographic Region, 2019, 2023 & 2030
- 2.1.3 World Current & Future Analysis for Cyanoacrylate Adhesive by Country/Region, 2019, 2023 & 2030
- 2.2 Cyanoacrylate Adhesive Segment by Type
 - 2.2.1 Alkoxy-ethyl-based
 - 2.2.2 Ethyl-ester-based
 - 2.2.3 Methyl-ester-based
- 2.3 Cyanoacrylate Adhesive Sales by Type
 - 2.3.1 Global Cyanoacrylate Adhesive Sales Market Share by Type (2019-2024)
- 2.3.2 Global Cyanoacrylate Adhesive Revenue and Market Share by Type (2019-2024)
 - 2.3.3 Global Cyanoacrylate Adhesive Sale Price by Type (2019-2024)
- 2.4 Cyanoacrylate Adhesive Segment by Application
 - 2.4.1 Automobiles
 - 2.4.2 Footwear & Leather
 - 2.4.3 Furniture
 - 2.4.4 Consumer Goods
 - 2.4.5 Electronics
 - 2.4.6 Others
- 2.5 Cyanoacrylate Adhesive Sales by Application
- 2.5.1 Global Cyanoacrylate Adhesive Sale Market Share by Application (2019-2024)



- 2.5.2 Global Cyanoacrylate Adhesive Revenue and Market Share by Application (2019-2024)
 - 2.5.3 Global Cyanoacrylate Adhesive Sale Price by Application (2019-2024)

3 GLOBAL CYANOACRYLATE ADHESIVE BY COMPANY

- 3.1 Global Cyanoacrylate Adhesive Breakdown Data by Company
 - 3.1.1 Global Cyanoacrylate Adhesive Annual Sales by Company (2019-2024)
 - 3.1.2 Global Cyanoacrylate Adhesive Sales Market Share by Company (2019-2024)
- 3.2 Global Cyanoacrylate Adhesive Annual Revenue by Company (2019-2024)
 - 3.2.1 Global Cyanoacrylate Adhesive Revenue by Company (2019-2024)
- 3.2.2 Global Cyanoacrylate Adhesive Revenue Market Share by Company (2019-2024)
- 3.3 Global Cyanoacrylate Adhesive Sale Price by Company
- 3.4 Key Manufacturers Cyanoacrylate Adhesive Producing Area Distribution, Sales Area, Product Type
 - 3.4.1 Key Manufacturers Cyanoacrylate Adhesive Product Location Distribution
 - 3.4.2 Players Cyanoacrylate Adhesive Products Offered
- 3.5 Market Concentration Rate Analysis
 - 3.5.1 Competition Landscape Analysis
 - 3.5.2 Concentration Ratio (CR3, CR5 and CR10) & (2019-2024)
- 3.6 New Products and Potential Entrants
- 3.7 Mergers & Acquisitions, Expansion

4 WORLD HISTORIC REVIEW FOR CYANOACRYLATE ADHESIVE BY GEOGRAPHIC REGION

- 4.1 World Historic Cyanoacrylate Adhesive Market Size by Geographic Region (2019-2024)
- 4.1.1 Global Cyanoacrylate Adhesive Annual Sales by Geographic Region (2019-2024)
- 4.1.2 Global Cyanoacrylate Adhesive Annual Revenue by Geographic Region (2019-2024)
- 4.2 World Historic Cyanoacrylate Adhesive Market Size by Country/Region (2019-2024)
- 4.2.1 Global Cyanoacrylate Adhesive Annual Sales by Country/Region (2019-2024)
- 4.2.2 Global Cyanoacrylate Adhesive Annual Revenue by Country/Region (2019-2024)
- 4.3 Americas Cyanoacrylate Adhesive Sales Growth
- 4.4 APAC Cyanoacrylate Adhesive Sales Growth
- 4.5 Europe Cyanoacrylate Adhesive Sales Growth



4.6 Middle East & Africa Cyanoacrylate Adhesive Sales Growth

5 AMERICAS

- 5.1 Americas Cyanoacrylate Adhesive Sales by Country
 - 5.1.1 Americas Cyanoacrylate Adhesive Sales by Country (2019-2024)
- 5.1.2 Americas Cyanoacrylate Adhesive Revenue by Country (2019-2024)
- 5.2 Americas Cyanoacrylate Adhesive Sales by Type
- 5.3 Americas Cyanoacrylate Adhesive Sales by Application
- 5.4 United States
- 5.5 Canada
- 5.6 Mexico
- 5.7 Brazil

6 APAC

- 6.1 APAC Cyanoacrylate Adhesive Sales by Region
 - 6.1.1 APAC Cyanoacrylate Adhesive Sales by Region (2019-2024)
 - 6.1.2 APAC Cyanoacrylate Adhesive Revenue by Region (2019-2024)
- 6.2 APAC Cyanoacrylate Adhesive Sales by Type
- 6.3 APAC Cyanoacrylate Adhesive Sales by Application
- 6.4 China
- 6.5 Japan
- 6.6 South Korea
- 6.7 Southeast Asia
- 6.8 India
- 6.9 Australia
- 6.10 China Taiwan

7 EUROPE

- 7.1 Europe Cyanoacrylate Adhesive by Country
 - 7.1.1 Europe Cyanoacrylate Adhesive Sales by Country (2019-2024)
 - 7.1.2 Europe Cyanoacrylate Adhesive Revenue by Country (2019-2024)
- 7.2 Europe Cyanoacrylate Adhesive Sales by Type
- 7.3 Europe Cyanoacrylate Adhesive Sales by Application
- 7.4 Germany
- 7.5 France
- 7.6 UK



- 7.7 Italy
- 7.8 Russia

8 MIDDLE EAST & AFRICA

- 8.1 Middle East & Africa Cyanoacrylate Adhesive by Country
 - 8.1.1 Middle East & Africa Cyanoacrylate Adhesive Sales by Country (2019-2024)
 - 8.1.2 Middle East & Africa Cyanoacrylate Adhesive Revenue by Country (2019-2024)
- 8.2 Middle East & Africa Cyanoacrylate Adhesive Sales by Type
- 8.3 Middle East & Africa Cyanoacrylate Adhesive Sales by Application
- 8.4 Egypt
- 8.5 South Africa
- 8.6 Israel
- 8.7 Turkey
- 8.8 GCC Countries

9 MARKET DRIVERS, CHALLENGES AND TRENDS

- 9.1 Market Drivers & Growth Opportunities
- 9.2 Market Challenges & Risks
- 9.3 Industry Trends

10 MANUFACTURING COST STRUCTURE ANALYSIS

- 10.1 Raw Material and Suppliers
- 10.2 Manufacturing Cost Structure Analysis of Cyanoacrylate Adhesive
- 10.3 Manufacturing Process Analysis of Cyanoacrylate Adhesive
- 10.4 Industry Chain Structure of Cyanoacrylate Adhesive

11 MARKETING, DISTRIBUTORS AND CUSTOMER

- 11.1 Sales Channel
 - 11.1.1 Direct Channels
 - 11.1.2 Indirect Channels
- 11.2 Cyanoacrylate Adhesive Distributors
- 11.3 Cyanoacrylate Adhesive Customer

12 WORLD FORECAST REVIEW FOR CYANOACRYLATE ADHESIVE BY GEOGRAPHIC REGION



- 12.1 Global Cyanoacrylate Adhesive Market Size Forecast by Region
 - 12.1.1 Global Cyanoacrylate Adhesive Forecast by Region (2025-2030)
- 12.1.2 Global Cyanoacrylate Adhesive Annual Revenue Forecast by Region (2025-2030)
- 12.2 Americas Forecast by Country
- 12.3 APAC Forecast by Region
- 12.4 Europe Forecast by Country
- 12.5 Middle East & Africa Forecast by Country
- 12.6 Global Cyanoacrylate Adhesive Forecast by Type
- 12.7 Global Cyanoacrylate Adhesive Forecast by Application

13 KEY PLAYERS ANALYSIS

- 13.1 3M
 - 13.1.1 3M Company Information
 - 13.1.2 3M Cyanoacrylate Adhesive Product Portfolios and Specifications
- 13.1.3 3M Cyanoacrylate Adhesive Sales, Revenue, Price and Gross Margin (2019-2024)
 - 13.1.4 3M Main Business Overview
 - 13.1.5 3M Latest Developments
- 13.2 AdCo
 - 13.2.1 AdCo Company Information
 - 13.2.2 AdCo Cyanoacrylate Adhesive Product Portfolios and Specifications
- 13.2.3 AdCo Cyanoacrylate Adhesive Sales, Revenue, Price and Gross Margin (2019-2024)
 - 13.2.4 AdCo Main Business Overview
 - 13.2.5 AdCo Latest Developments
- 13.3 Adhesive Technologies
 - 13.3.1 Adhesive Technologies Company Information
- 13.3.2 Adhesive Technologies Cyanoacrylate Adhesive Product Portfolios and Specifications
- 13.3.3 Adhesive Technologies Cyanoacrylate Adhesive Sales, Revenue, Price and Gross Margin (2019-2024)
 - 13.3.4 Adhesive Technologies Main Business Overview
 - 13.3.5 Adhesive Technologies Latest Developments
- 13.4 American Chemical
 - 13.4.1 American Chemical Company Information
 - 13.4.2 American Chemical Cyanoacrylate Adhesive Product Portfolios and



Specifications

- 13.4.3 American Chemical Cyanoacrylate Adhesive Sales, Revenue, Price and Gross Margin (2019-2024)
 - 13.4.4 American Chemical Main Business Overview
 - 13.4.5 American Chemical Latest Developments
- 13.5 Arkema
 - 13.5.1 Arkema Company Information
 - 13.5.2 Arkema Cyanoacrylate Adhesive Product Portfolios and Specifications
- 13.5.3 Arkema Cyanoacrylate Adhesive Sales, Revenue, Price and Gross Margin (2019-2024)
 - 13.5.4 Arkema Main Business Overview
 - 13.5.5 Arkema Latest Developments
- 13.6 Benson Polymers
 - 13.6.1 Benson Polymers Company Information
- 13.6.2 Benson Polymers Cyanoacrylate Adhesive Product Portfolios and Specifications
- 13.6.3 Benson Polymers Cyanoacrylate Adhesive Sales, Revenue, Price and Gross Margin (2019-2024)
 - 13.6.4 Benson Polymers Main Business Overview
 - 13.6.5 Benson Polymers Latest Developments
- 13.7 Chemence
 - 13.7.1 Chemence Company Information
 - 13.7.2 Chemence Cyanoacrylate Adhesive Product Portfolios and Specifications
- 13.7.3 Chemence Cyanoacrylate Adhesive Sales, Revenue, Price and Gross Margin (2019-2024)
 - 13.7.4 Chemence Main Business Overview
 - 13.7.5 Chemence Latest Developments
- 13.8 Cyberbond
 - 13.8.1 Cyberbond Company Information
 - 13.8.2 Cyberbond Cyanoacrylate Adhesive Product Portfolios and Specifications
- 13.8.3 Cyberbond Cyanoacrylate Adhesive Sales, Revenue, Price and Gross Margin (2019-2024)
 - 13.8.4 Cyberbond Main Business Overview
 - 13.8.5 Cyberbond Latest Developments
- 13.9 DELO Industrial Adhesives
 - 13.9.1 DELO Industrial Adhesives Company Information
- 13.9.2 DELO Industrial Adhesives Cyanoacrylate Adhesive Product Portfolios and Specifications
- 13.9.3 DELO Industrial Adhesives Cyanoacrylate Adhesive Sales, Revenue, Price and



Gross Margin (2019-2024)

- 13.9.4 DELO Industrial Adhesives Main Business Overview
- 13.9.5 DELO Industrial Adhesives Latest Developments
- 13.10 DowDuPont
 - 13.10.1 DowDuPont Company Information
 - 13.10.2 DowDuPont Cyanoacrylate Adhesive Product Portfolios and Specifications
- 13.10.3 DowDuPont Cyanoacrylate Adhesive Sales, Revenue, Price and Gross Margin (2019-2024)
 - 13.10.4 DowDuPont Main Business Overview
 - 13.10.5 DowDuPont Latest Developments
- 13.11 Dymax
 - 13.11.1 Dymax Company Information
 - 13.11.2 Dymax Cyanoacrylate Adhesive Product Portfolios and Specifications
- 13.11.3 Dymax Cyanoacrylate Adhesive Sales, Revenue, Price and Gross Margin (2019-2024)
 - 13.11.4 Dymax Main Business Overview
 - 13.11.5 Dymax Latest Developments
- 13.12 Franklin International
 - 13.12.1 Franklin International Company Information
- 13.12.2 Franklin International Cyanoacrylate Adhesive Product Portfolios and Specifications
- 13.12.3 Franklin International Cyanoacrylate Adhesive Sales, Revenue, Price and Gross Margin (2019-2024)
 - 13.12.4 Franklin International Main Business Overview
 - 13.12.5 Franklin International Latest Developments
- 13.13 H.B. Fuller
 - 13.13.1 H.B. Fuller Company Information
 - 13.13.2 H.B. Fuller Cyanoacrylate Adhesive Product Portfolios and Specifications
- 13.13.3 H.B. Fuller Cyanoacrylate Adhesive Sales, Revenue, Price and Gross Margin (2019-2024)
 - 13.13.4 H.B. Fuller Main Business Overview
 - 13.13.5 H.B. Fuller Latest Developments
- 13.14 Henkel
 - 13.14.1 Henkel Company Information
 - 13.14.2 Henkel Cyanoacrylate Adhesive Product Portfolios and Specifications
- 13.14.3 Henkel Cyanoacrylate Adhesive Sales, Revenue, Price and Gross Margin (2019-2024)
 - 13.14.4 Henkel Main Business Overview
 - 13.14.5 Henkel Latest Developments



- 13.15 ITW
- 13.15.1 ITW Company Information
- 13.15.2 ITW Cyanoacrylate Adhesive Product Portfolios and Specifications
- 13.15.3 ITW Cyanoacrylate Adhesive Sales, Revenue, Price and Gross Margin (2019-2024)
 - 13.15.4 ITW Main Business Overview
 - 13.15.5 ITW Latest Developments
- 13.16 Jowat
 - 13.16.1 Jowat Company Information
 - 13.16.2 Jowat Cyanoacrylate Adhesive Product Portfolios and Specifications
- 13.16.3 Jowat Cyanoacrylate Adhesive Sales, Revenue, Price and Gross Margin (2019-2024)
 - 13.16.4 Jowat Main Business Overview
 - 13.16.5 Jowat Latest Developments
- 13.17 Intact Adhesives
 - 13.17.1 Intact Adhesives Company Information
- 13.17.2 Intact Adhesives Cyanoacrylate Adhesive Product Portfolios and Specifications
- 13.17.3 Intact Adhesives Cyanoacrylate Adhesive Sales, Revenue, Price and Gross Margin (2019-2024)
 - 13.17.4 Intact Adhesives Main Business Overview
 - 13.17.5 Intact Adhesives Latest Developments
- 13.18 Mapei
 - 13.18.1 Mapei Company Information
 - 13.18.2 Mapei Cyanoacrylate Adhesive Product Portfolios and Specifications
- 13.18.3 Mapei Cyanoacrylate Adhesive Sales, Revenue, Price and Gross Margin (2019-2024)
 - 13.18.4 Mapei Main Business Overview
 - 13.18.5 Mapei Latest Developments
- 13.19 MasterBond
 - 13.19.1 MasterBond Company Information
 - 13.19.2 MasterBond Cyanoacrylate Adhesive Product Portfolios and Specifications
- 13.19.3 MasterBond Cyanoacrylate Adhesive Sales, Revenue, Price and Gross Margin (2019-2024)
 - 13.19.4 MasterBond Main Business Overview
 - 13.19.5 MasterBond Latest Developments
- 13.20 Ninghai Dingcheng Adhesive
 - 13.20.1 Ninghai Dingcheng Adhesive Company Information
 - 13.20.2 Ninghai Dingcheng Adhesive Cyanoacrylate Adhesive Product Portfolios and



Specifications

- 13.20.3 Ninghai Dingcheng Adhesive Cyanoacrylate Adhesive Sales, Revenue, Price and Gross Margin (2019-2024)
 - 13.20.4 Ninghai Dingcheng Adhesive Main Business Overview
 - 13.20.5 Ninghai Dingcheng Adhesive Latest Developments
- 13.21 Pidilite
 - 13.21.1 Pidilite Company Information
 - 13.21.2 Pidilite Cyanoacrylate Adhesive Product Portfolios and Specifications
- 13.21.3 Pidilite Cyanoacrylate Adhesive Sales, Revenue, Price and Gross Margin (2019-2024)
 - 13.21.4 Pidilite Main Business Overview
 - 13.21.5 Pidilite Latest Developments
- 13.22 Royal Adhesives
 - 13.22.1 Royal Adhesives Company Information
- 13.22.2 Royal Adhesives Cyanoacrylate Adhesive Product Portfolios and

Specifications

- 13.22.3 Royal Adhesives Cyanoacrylate Adhesive Sales, Revenue, Price and Gross Margin (2019-2024)
 - 13.22.4 Royal Adhesives Main Business Overview
 - 13.22.5 Royal Adhesives Latest Developments
- 13.23 Sika
 - 13.23.1 Sika Company Information
 - 13.23.2 Sika Cyanoacrylate Adhesive Product Portfolios and Specifications
- 13.23.3 Sika Cyanoacrylate Adhesive Sales, Revenue, Price and Gross Margin (2019-2024)
 - 13.23.4 Sika Main Business Overview
 - 13.23.5 Sika Latest Developments
- 13.24 Super Glue
 - 13.24.1 Super Glue Company Information
 - 13.24.2 Super Glue Cyanoacrylate Adhesive Product Portfolios and Specifications
- 13.24.3 Super Glue Cyanoacrylate Adhesive Sales, Revenue, Price and Gross Margin (2019-2024)
 - 13.24.4 Super Glue Main Business Overview
 - 13.24.5 Super Glue Latest Developments
- 13.25 Tesa
 - 13.25.1 Tesa Company Information
 - 13.25.2 Tesa Cyanoacrylate Adhesive Product Portfolios and Specifications
- 13.25.3 Tesa Cyanoacrylate Adhesive Sales, Revenue, Price and Gross Margin (2019-2024)



- 13.25.4 Tesa Main Business Overview
- 13.25.5 Tesa Latest Developments
- 13.26 Tong Shen Enterprise
 - 13.26.1 Tong Shen Enterprise Company Information
- 13.26.2 Tong Shen Enterprise Cyanoacrylate Adhesive Product Portfolios and Specifications
- 13.26.3 Tong Shen Enterprise Cyanoacrylate Adhesive Sales, Revenue, Price and Gross Margin (2019-2024)
 - 13.26.4 Tong Shen Enterprise Main Business Overview
 - 13.26.5 Tong Shen Enterprise Latest Developments

14 RESEARCH FINDINGS AND CONCLUSION



List Of Tables

LIST OF TABLES

- Table 1. Cyanoacrylate Adhesive Annual Sales CAGR by Geographic Region (2019, 2023 & 2030) & (\$ millions)
- Table 2. Cyanoacrylate Adhesive Annual Sales CAGR by Country/Region (2019, 2023 & 2030) & (\$ millions)
- Table 3. Major Players of Alkoxy-ethyl-based
- Table 4. Major Players of Ethyl-ester-based
- Table 5. Major Players of Methyl-ester-based
- Table 6. Global Cyanoacrylate Adhesive Sales by Type (2019-2024) & (K MT)
- Table 7. Global Cyanoacrylate Adhesive Sales Market Share by Type (2019-2024)
- Table 8. Global Cyanoacrylate Adhesive Revenue by Type (2019-2024) & (\$ million)
- Table 9. Global Cyanoacrylate Adhesive Revenue Market Share by Type (2019-2024)
- Table 10. Global Cyanoacrylate Adhesive Sale Price by Type (2019-2024) & (USD/MT)
- Table 11. Global Cyanoacrylate Adhesive Sales by Application (2019-2024) & (K MT)
- Table 12. Global Cyanoacrylate Adhesive Sales Market Share by Application (2019-2024)
- Table 13. Global Cyanoacrylate Adhesive Revenue by Application (2019-2024)
- Table 14. Global Cyanoacrylate Adhesive Revenue Market Share by Application (2019-2024)
- Table 15. Global Cyanoacrylate Adhesive Sale Price by Application (2019-2024) & (USD/MT)
- Table 16. Global Cyanoacrylate Adhesive Sales by Company (2019-2024) & (K MT)
- Table 17. Global Cyanoacrylate Adhesive Sales Market Share by Company (2019-2024)
- Table 18. Global Cyanoacrylate Adhesive Revenue by Company (2019-2024) (\$ Millions)
- Table 19. Global Cyanoacrylate Adhesive Revenue Market Share by Company (2019-2024)
- Table 20. Global Cyanoacrylate Adhesive Sale Price by Company (2019-2024) & (USD/MT)
- Table 21. Key Manufacturers Cyanoacrylate Adhesive Producing Area Distribution and Sales Area
- Table 22. Players Cyanoacrylate Adhesive Products Offered
- Table 23. Cyanoacrylate Adhesive Concentration Ratio (CR3, CR5 and CR10) & (2019-2024)
- Table 24. New Products and Potential Entrants



- Table 25. Mergers & Acquisitions, Expansion
- Table 26. Global Cyanoacrylate Adhesive Sales by Geographic Region (2019-2024) & (K MT)
- Table 27. Global Cyanoacrylate Adhesive Sales Market Share Geographic Region (2019-2024)
- Table 28. Global Cyanoacrylate Adhesive Revenue by Geographic Region (2019-2024) & (\$ millions)
- Table 29. Global Cyanoacrylate Adhesive Revenue Market Share by Geographic Region (2019-2024)
- Table 30. Global Cyanoacrylate Adhesive Sales by Country/Region (2019-2024) & (K MT)
- Table 31. Global Cyanoacrylate Adhesive Sales Market Share by Country/Region (2019-2024)
- Table 32. Global Cyanoacrylate Adhesive Revenue by Country/Region (2019-2024) & (\$ millions)
- Table 33. Global Cyanoacrylate Adhesive Revenue Market Share by Country/Region (2019-2024)
- Table 34. Americas Cyanoacrylate Adhesive Sales by Country (2019-2024) & (K MT)
- Table 35. Americas Cyanoacrylate Adhesive Sales Market Share by Country (2019-2024)
- Table 36. Americas Cyanoacrylate Adhesive Revenue by Country (2019-2024) & (\$ Millions)
- Table 37. Americas Cyanoacrylate Adhesive Revenue Market Share by Country (2019-2024)
- Table 38. Americas Cyanoacrylate Adhesive Sales by Type (2019-2024) & (K MT)
- Table 39. Americas Cyanoacrylate Adhesive Sales by Application (2019-2024) & (K MT)
- Table 40. APAC Cyanoacrylate Adhesive Sales by Region (2019-2024) & (K MT)
- Table 41. APAC Cyanoacrylate Adhesive Sales Market Share by Region (2019-2024)
- Table 42. APAC Cyanoacrylate Adhesive Revenue by Region (2019-2024) & (\$ Millions)
- Table 43. APAC Cyanoacrylate Adhesive Revenue Market Share by Region (2019-2024)
- Table 44. APAC Cyanoacrylate Adhesive Sales by Type (2019-2024) & (K MT)
- Table 45. APAC Cyanoacrylate Adhesive Sales by Application (2019-2024) & (K MT)
- Table 46. Europe Cyanoacrylate Adhesive Sales by Country (2019-2024) & (K MT)
- Table 47. Europe Cyanoacrylate Adhesive Sales Market Share by Country (2019-2024)
- Table 48. Europe Cyanoacrylate Adhesive Revenue by Country (2019-2024) & (\$ Millions)
- Table 49. Europe Cyanoacrylate Adhesive Revenue Market Share by Country



(2019-2024)

Table 50. Europe Cyanoacrylate Adhesive Sales by Type (2019-2024) & (K MT)

Table 51. Europe Cyanoacrylate Adhesive Sales by Application (2019-2024) & (K MT)

Table 52. Middle East & Africa Cyanoacrylate Adhesive Sales by Country (2019-2024) & (K MT)

Table 53. Middle East & Africa Cyanoacrylate Adhesive Sales Market Share by Country (2019-2024)

Table 54. Middle East & Africa Cyanoacrylate Adhesive Revenue by Country (2019-2024) & (\$ Millions)

Table 55. Middle East & Africa Cyanoacrylate Adhesive Revenue Market Share by Country (2019-2024)

Table 56. Middle East & Africa Cyanoacrylate Adhesive Sales by Type (2019-2024) & (K MT)

Table 57. Middle East & Africa Cyanoacrylate Adhesive Sales by Application (2019-2024) & (K MT)

Table 58. Key Market Drivers & Growth Opportunities of Cyanoacrylate Adhesive

Table 59. Key Market Challenges & Risks of Cyanoacrylate Adhesive

Table 60. Key Industry Trends of Cyanoacrylate Adhesive

Table 61. Cyanoacrylate Adhesive Raw Material

Table 62. Key Suppliers of Raw Materials

Table 63. Cyanoacrylate Adhesive Distributors List

Table 64. Cyanoacrylate Adhesive Customer List

Table 65. Global Cyanoacrylate Adhesive Sales Forecast by Region (2025-2030) & (K MT)

Table 66. Global Cyanoacrylate Adhesive Revenue Forecast by Region (2025-2030) & (\$ millions)

Table 67. Americas Cyanoacrylate Adhesive Sales Forecast by Country (2025-2030) & (K MT)

Table 68. Americas Cyanoacrylate Adhesive Revenue Forecast by Country (2025-2030) & (\$ millions)

Table 69. APAC Cyanoacrylate Adhesive Sales Forecast by Region (2025-2030) & (K MT)

Table 70. APAC Cyanoacrylate Adhesive Revenue Forecast by Region (2025-2030) & (\$ millions)

Table 71. Europe Cyanoacrylate Adhesive Sales Forecast by Country (2025-2030) & (K MT)

Table 72. Europe Cyanoacrylate Adhesive Revenue Forecast by Country (2025-2030) & (\$ millions)

Table 73. Middle East & Africa Cyanoacrylate Adhesive Sales Forecast by Country



(2025-2030) & (K MT)

Table 74. Middle East & Africa Cyanoacrylate Adhesive Revenue Forecast by Country (2025-2030) & (\$ millions)

Table 75. Global Cyanoacrylate Adhesive Sales Forecast by Type (2025-2030) & (K MT)

Table 76. Global Cyanoacrylate Adhesive Revenue Forecast by Type (2025-2030) & (\$ Millions)

Table 77. Global Cyanoacrylate Adhesive Sales Forecast by Application (2025-2030) & (K MT)

Table 78. Global Cyanoacrylate Adhesive Revenue Forecast by Application (2025-2030) & (\$ Millions)

Table 79. 3M Basic Information, Cyanoacrylate Adhesive Manufacturing Base, Sales Area and Its Competitors

Table 80. 3M Cyanoacrylate Adhesive Product Portfolios and Specifications

Table 81. 3M Cyanoacrylate Adhesive Sales (K MT), Revenue (\$ Million), Price (USD/MT) and Gross Margin (2019-2024)

Table 82. 3M Main Business

Table 83. 3M Latest Developments

Table 84. AdCo Basic Information, Cyanoacrylate Adhesive Manufacturing Base, Sales Area and Its Competitors

Table 85. AdCo Cyanoacrylate Adhesive Product Portfolios and Specifications

Table 86. AdCo Cyanoacrylate Adhesive Sales (K MT), Revenue (\$ Million), Price (USD/MT) and Gross Margin (2019-2024)

Table 87. AdCo Main Business

Table 88. AdCo Latest Developments

Table 89. Adhesive Technologies Basic Information, Cyanoacrylate Adhesive Manufacturing Base, Sales Area and Its Competitors

Table 90. Adhesive Technologies Cyanoacrylate Adhesive Product Portfolios and Specifications

Table 91. Adhesive Technologies Cyanoacrylate Adhesive Sales (K MT), Revenue (\$ Million), Price (USD/MT) and Gross Margin (2019-2024)

Table 92. Adhesive Technologies Main Business

Table 93. Adhesive Technologies Latest Developments

Table 94. American Chemical Basic Information, Cyanoacrylate Adhesive

Manufacturing Base, Sales Area and Its Competitors

Table 95. American Chemical Cyanoacrylate Adhesive Product Portfolios and Specifications

Table 96. American Chemical Cyanoacrylate Adhesive Sales (K MT), Revenue (\$ Million), Price (USD/MT) and Gross Margin (2019-2024)



Table 97. American Chemical Main Business

Table 98. American Chemical Latest Developments

Table 99. Arkema Basic Information, Cyanoacrylate Adhesive Manufacturing Base,

Sales Area and Its Competitors

Table 100. Arkema Cyanoacrylate Adhesive Product Portfolios and Specifications

Table 101. Arkema Cyanoacrylate Adhesive Sales (K MT), Revenue (\$ Million), Price

(USD/MT) and Gross Margin (2019-2024)

Table 102. Arkema Main Business

Table 103. Arkema Latest Developments

Table 104. Benson Polymers Basic Information, Cyanoacrylate Adhesive Manufacturing

Base, Sales Area and Its Competitors

Table 105. Benson Polymers Cyanoacrylate Adhesive Product Portfolios and

Specifications

Table 106. Benson Polymers Cyanoacrylate Adhesive Sales (K MT), Revenue (\$

Million), Price (USD/MT) and Gross Margin (2019-2024)

Table 107. Benson Polymers Main Business

Table 108. Benson Polymers Latest Developments

Table 109. Chemence Basic Information, Cyanoacrylate Adhesive Manufacturing Base,

Sales Area and Its Competitors

Table 110. Chemence Cyanoacrylate Adhesive Product Portfolios and Specifications

Table 111. Chemence Cyanoacrylate Adhesive Sales (K MT), Revenue (\$ Million),

Price (USD/MT) and Gross Margin (2019-2024)

Table 112. Chemence Main Business

Table 113. Chemence Latest Developments

Table 114. Cyberbond Basic Information, Cyanoacrylate Adhesive Manufacturing Base,

Sales Area and Its Competitors

Table 115. Cyberbond Cyanoacrylate Adhesive Product Portfolios and Specifications

Table 116. Cyberbond Cyanoacrylate Adhesive Sales (K MT), Revenue (\$ Million),

Price (USD/MT) and Gross Margin (2019-2024)

Table 117. Cyberbond Main Business

Table 118. Cyberbond Latest Developments

Table 119. DELO Industrial Adhesives Basic Information, Cyanoacrylate Adhesive

Manufacturing Base, Sales Area and Its Competitors

Table 120. DELO Industrial Adhesives Cyanoacrylate Adhesive Product Portfolios and **Specifications**

Table 121. DELO Industrial Adhesives Cyanoacrylate Adhesive Sales (K MT), Revenue

(\$ Million), Price (USD/MT) and Gross Margin (2019-2024)

Table 122. DELO Industrial Adhesives Main Business

Table 123. DELO Industrial Adhesives Latest Developments



Table 124. DowDuPont Basic Information, Cyanoacrylate Adhesive Manufacturing

Base, Sales Area and Its Competitors

Table 125. DowDuPont Cyanoacrylate Adhesive Product Portfolios and Specifications

Table 126. DowDuPont Cyanoacrylate Adhesive Sales (K MT), Revenue (\$ Million),

Price (USD/MT) and Gross Margin (2019-2024)

Table 127. DowDuPont Main Business

Table 128. DowDuPont Latest Developments

Table 129. Dymax Basic Information, Cyanoacrylate Adhesive Manufacturing Base,

Sales Area and Its Competitors

Table 130. Dymax Cyanoacrylate Adhesive Product Portfolios and Specifications

Table 131. Dymax Cyanoacrylate Adhesive Sales (K MT), Revenue (\$ Million), Price

(USD/MT) and Gross Margin (2019-2024)

Table 132. Dymax Main Business

Table 133. Dymax Latest Developments

Table 134. Franklin International Basic Information, Cyanoacrylate Adhesive

Manufacturing Base, Sales Area and Its Competitors

Table 135. Franklin International Cyanoacrylate Adhesive Product Portfolios and Specifications

Table 136. Franklin International Cyanoacrylate Adhesive Sales (K MT), Revenue (\$

Million), Price (USD/MT) and Gross Margin (2019-2024)

Table 137. Franklin International Main Business

Table 138. Franklin International Latest Developments

Table 139. H.B. Fuller Basic Information, Cyanoacrylate Adhesive Manufacturing Base,

Sales Area and Its Competitors

Table 140. H.B. Fuller Cyanoacrylate Adhesive Product Portfolios and Specifications

Table 141. H.B. Fuller Cyanoacrylate Adhesive Sales (K MT), Revenue (\$ Million), Price

(USD/MT) and Gross Margin (2019-2024)

Table 142. H.B. Fuller Main Business

Table 143. H.B. Fuller Latest Developments

Table 144. Henkel Basic Information, Cyanoacrylate Adhesive Manufacturing Base,

Sales Area and Its Competitors

Table 145. Henkel Cyanoacrylate Adhesive Product Portfolios and Specifications

Table 146. Henkel Cyanoacrylate Adhesive Sales (K MT), Revenue (\$ Million), Price

(USD/MT) and Gross Margin (2019-2024)

Table 147. Henkel Main Business

Table 148. Henkel Latest Developments

Table 149. ITW Basic Information, Cyanoacrylate Adhesive Manufacturing Base, Sales

Area and Its Competitors

Table 150. ITW Cyanoacrylate Adhesive Product Portfolios and Specifications



Table 151. ITW Cyanoacrylate Adhesive Sales (K MT), Revenue (\$ Million), Price

(USD/MT) and Gross Margin (2019-2024)

Table 152. ITW Main Business

Table 153. ITW Latest Developments

Table 154. Jowat Basic Information, Cyanoacrylate Adhesive Manufacturing Base,

Sales Area and Its Competitors

Table 155. Jowat Cyanoacrylate Adhesive Product Portfolios and Specifications

Table 156. Jowat Cyanoacrylate Adhesive Sales (K MT), Revenue (\$ Million), Price

(USD/MT) and Gross Margin (2019-2024)

Table 157. Jowat Main Business

Table 158. Jowat Latest Developments

Table 159. Intact Adhesives Basic Information, Cyanoacrylate Adhesive Manufacturing

Base, Sales Area and Its Competitors

Table 160. Intact Adhesives Cyanoacrylate Adhesive Product Portfolios and

Specifications

Table 161. Intact Adhesives Cyanoacrylate Adhesive Sales (K MT), Revenue (\$ Million),

Price (USD/MT) and Gross Margin (2019-2024)

Table 162. Intact Adhesives Main Business

Table 163. Intact Adhesives Latest Developments

Table 164. Mapei Basic Information, Cyanoacrylate Adhesive Manufacturing Base,

Sales Area and Its Competitors

Table 165. Mapei Cyanoacrylate Adhesive Product Portfolios and Specifications

Table 166. Mapei Cyanoacrylate Adhesive Sales (K MT), Revenue (\$ Million), Price

(USD/MT) and Gross Margin (2019-2024)

Table 167. Mapei Main Business

Table 168. Mapei Latest Developments

Table 169. MasterBond Basic Information, Cyanoacrylate Adhesive Manufacturing

Base, Sales Area and Its Competitors

Table 170. MasterBond Cyanoacrylate Adhesive Product Portfolios and Specifications

Table 171. MasterBond Cyanoacrylate Adhesive Sales (K MT), Revenue (\$ Million),

Price (USD/MT) and Gross Margin (2019-2024)

Table 172. MasterBond Main Business

Table 173. MasterBond Latest Developments

Table 174. Ninghai Dingcheng Adhesive Basic Information, Cyanoacrylate Adhesive

Manufacturing Base, Sales Area and Its Competitors

Table 175. Ninghai Dingcheng Adhesive Cyanoacrylate Adhesive Product Portfolios

and Specifications

Table 176. Ninghai Dingcheng Adhesive Cyanoacrylate Adhesive Sales (K MT),

Revenue (\$ Million), Price (USD/MT) and Gross Margin (2019-2024)



Table 177. Ninghai Dingcheng Adhesive Main Business

Table 178. Ninghai Dingcheng Adhesive Latest Developments

Table 179. Pidilite Basic Information, Cyanoacrylate Adhesive Manufacturing Base,

Sales Area and Its Competitors

Table 180. Pidilite Cyanoacrylate Adhesive Product Portfolios and Specifications

Table 181. Pidilite Cyanoacrylate Adhesive Sales (K MT), Revenue (\$ Million), Price

(USD/MT) and Gross Margin (2019-2024)

Table 182. Pidilite Main Business

Table 183. Pidilite Latest Developments

Table 184. Royal Adhesives Basic Information, Cyanoacrylate Adhesive Manufacturing

Base, Sales Area and Its Competitors

Table 185. Royal Adhesives Cyanoacrylate Adhesive Product Portfolios and

Specifications

Table 186. Royal Adhesives Cyanoacrylate Adhesive Sales (K MT), Revenue (\$

Million), Price (USD/MT) and Gross Margin (2019-2024)

Table 187. Royal Adhesives Main Business

Table 188. Royal Adhesives Latest Developments

Table 189. Sika Basic Information, Cyanoacrylate Adhesive Manufacturing Base, Sales

Area and Its Competitors

Table 190. Sika Cyanoacrylate Adhesive Product Portfolios and Specifications

Table 191. Sika Cyanoacrylate Adhesive Sales (K MT), Revenue (\$ Million), Price

(USD/MT) and Gross Margin (2019-2024)

Table 192. Sika Main Business

Table 193. Sika Latest Developments

Table 194. Super Glue Basic Information, Cyanoacrylate Adhesive Manufacturing Base,

Sales Area and Its Competitors

Table 195. Super Glue Cyanoacrylate Adhesive Product Portfolios and Specifications

Table 196. Super Glue Cyanoacrylate Adhesive Sales (K MT), Revenue (\$ Million),

Price (USD/MT) and Gross Margin (2019-2024)

Table 197. Super Glue Main Business

Table 198. Super Glue Latest Developments

Table 199. Tesa Basic Information, Cyanoacrylate Adhesive Manufacturing Base, Sales

Area and Its Competitors

Table 200. Tesa Cyanoacrylate Adhesive Product Portfolios and Specifications

Table 201. Tesa Cyanoacrylate Adhesive Sales (K MT), Revenue (\$ Million), Price

(USD/MT) and Gross Margin (2019-2024)

Table 202. Tesa Main Business

Table 203. Tesa Latest Developments

Table 204. Tong Shen Enterprise Basic Information, Cyanoacrylate Adhesive



Manufacturing Base, Sales Area and Its Competitors

Table 205. Tong Shen Enterprise Cyanoacrylate Adhesive Product Portfolios and Specifications

Table 206. Tong Shen Enterprise Cyanoacrylate Adhesive Sales (K MT), Revenue (\$ Million), Price (USD/MT) and Gross Margin (2019-2024)

Table 207. Tong Shen Enterprise Main Business

Table 208. Tong Shen Enterprise Latest Developments



List Of Figures

LIST OF FIGURES

- Figure 1. Picture of Cyanoacrylate Adhesive
- Figure 2. Cyanoacrylate Adhesive Report Years Considered
- Figure 3. Research Objectives
- Figure 4. Research Methodology
- Figure 5. Research Process and Data Source
- Figure 6. Global Cyanoacrylate Adhesive Sales Growth Rate 2019-2030 (K MT)
- Figure 7. Global Cyanoacrylate Adhesive Revenue Growth Rate 2019-2030 (\$ Millions)
- Figure 8. Cyanoacrylate Adhesive Sales by Region (2019, 2023 & 2030) & (\$ Millions)
- Figure 9. Product Picture of Alkoxy-ethyl-based
- Figure 10. Product Picture of Ethyl-ester-based
- Figure 11. Product Picture of Methyl-ester-based
- Figure 12. Global Cyanoacrylate Adhesive Sales Market Share by Type in 2023
- Figure 13. Global Cyanoacrylate Adhesive Revenue Market Share by Type (2019-2024)
- Figure 14. Cyanoacrylate Adhesive Consumed in Automobiles
- Figure 15. Global Cyanoacrylate Adhesive Market: Automobiles (2019-2024) & (K MT)
- Figure 16. Cyanoacrylate Adhesive Consumed in Footwear & Leather
- Figure 17. Global Cyanoacrylate Adhesive Market: Footwear & Leather (2019-2024) & (K MT)
- Figure 18. Cyanoacrylate Adhesive Consumed in Furniture
- Figure 19. Global Cyanoacrylate Adhesive Market: Furniture (2019-2024) & (K MT)
- Figure 20. Cyanoacrylate Adhesive Consumed in Consumer Goods
- Figure 21. Global Cyanoacrylate Adhesive Market: Consumer Goods (2019-2024) & (K MT)
- Figure 22. Cyanoacrylate Adhesive Consumed in Electronics
- Figure 23. Global Cyanoacrylate Adhesive Market: Electronics (2019-2024) & (K MT)
- Figure 24. Cyanoacrylate Adhesive Consumed in Others
- Figure 25. Global Cyanoacrylate Adhesive Market: Others (2019-2024) & (K MT)
- Figure 26. Global Cyanoacrylate Adhesive Sales Market Share by Application (2023)
- Figure 27. Global Cyanoacrylate Adhesive Revenue Market Share by Application in 2023
- Figure 28. Cyanoacrylate Adhesive Sales Market by Company in 2023 (K MT)
- Figure 29. Global Cyanoacrylate Adhesive Sales Market Share by Company in 2023
- Figure 30. Cyanoacrylate Adhesive Revenue Market by Company in 2023 (\$ Million)
- Figure 31. Global Cyanoacrylate Adhesive Revenue Market Share by Company in 2023
- Figure 32. Global Cyanoacrylate Adhesive Sales Market Share by Geographic Region,



(2019-2024)

- Figure 33. Global Cyanoacrylate Adhesive Revenue Market Share by Geographic Region in 2023
- Figure 34. Americas Cyanoacrylate Adhesive Sales 2019-2024 (K MT)
- Figure 35. Americas Cyanoacrylate Adhesive Revenue 2019-2024 (\$ Millions)
- Figure 36. APAC Cyanoacrylate Adhesive Sales 2019-2024 (K MT)
- Figure 37. APAC Cyanoacrylate Adhesive Revenue 2019-2024 (\$ Millions)
- Figure 38. Europe Cyanoacrylate Adhesive Sales 2019-2024 (K MT)
- Figure 39. Europe Cyanoacrylate Adhesive Revenue 2019-2024 (\$ Millions)
- Figure 40. Middle East & Africa Cyanoacrylate Adhesive Sales 2019-2024 (K MT)
- Figure 41. Middle East & Africa Cyanoacrylate Adhesive Revenue 2019-2024 (\$ Millions)
- Figure 42. Americas Cyanoacrylate Adhesive Sales Market Share by Country in 2023
- Figure 43. Americas Cyanoacrylate Adhesive Revenue Market Share by Country in 2023
- Figure 44. Americas Cyanoacrylate Adhesive Sales Market Share by Type (2019-2024)
- Figure 45. Americas Cyanoacrylate Adhesive Sales Market Share by Application (2019-2024)
- Figure 46. United States Cyanoacrylate Adhesive Revenue Growth 2019-2024 (\$ Millions)
- Figure 47. Canada Cyanoacrylate Adhesive Revenue Growth 2019-2024 (\$ Millions)
- Figure 48. Mexico Cyanoacrylate Adhesive Revenue Growth 2019-2024 (\$ Millions)
- Figure 49. Brazil Cyanoacrylate Adhesive Revenue Growth 2019-2024 (\$ Millions)
- Figure 50. APAC Cyanoacrylate Adhesive Sales Market Share by Region in 2023
- Figure 51. APAC Cyanoacrylate Adhesive Revenue Market Share by Regions in 2023
- Figure 52. APAC Cyanoacrylate Adhesive Sales Market Share by Type (2019-2024)
- Figure 53. APAC Cyanoacrylate Adhesive Sales Market Share by Application (2019-2024)
- Figure 54. China Cyanoacrylate Adhesive Revenue Growth 2019-2024 (\$ Millions)
- Figure 55. Japan Cyanoacrylate Adhesive Revenue Growth 2019-2024 (\$ Millions)
- Figure 56. South Korea Cyanoacrylate Adhesive Revenue Growth 2019-2024 (\$ Millions)
- Figure 57. Southeast Asia Cyanoacrylate Adhesive Revenue Growth 2019-2024 (\$ Millions)
- Figure 58. India Cyanoacrylate Adhesive Revenue Growth 2019-2024 (\$ Millions)
- Figure 59. Australia Cyanoacrylate Adhesive Revenue Growth 2019-2024 (\$ Millions)
- Figure 60. China Taiwan Cyanoacrylate Adhesive Revenue Growth 2019-2024 (\$ Millions)
- Figure 61. Europe Cyanoacrylate Adhesive Sales Market Share by Country in 2023



- Figure 62. Europe Cyanoacrylate Adhesive Revenue Market Share by Country in 2023
- Figure 63. Europe Cyanoacrylate Adhesive Sales Market Share by Type (2019-2024)
- Figure 64. Europe Cyanoacrylate Adhesive Sales Market Share by Application (2019-2024)
- Figure 65. Germany Cyanoacrylate Adhesive Revenue Growth 2019-2024 (\$ Millions)
- Figure 66. France Cyanoacrylate Adhesive Revenue Growth 2019-2024 (\$ Millions)
- Figure 67. UK Cyanoacrylate Adhesive Revenue Growth 2019-2024 (\$ Millions)
- Figure 68. Italy Cyanoacrylate Adhesive Revenue Growth 2019-2024 (\$ Millions)
- Figure 69. Russia Cyanoacrylate Adhesive Revenue Growth 2019-2024 (\$ Millions)
- Figure 70. Middle East & Africa Cyanoacrylate Adhesive Sales Market Share by Country in 2023
- Figure 71. Middle East & Africa Cyanoacrylate Adhesive Revenue Market Share by Country in 2023
- Figure 72. Middle East & Africa Cyanoacrylate Adhesive Sales Market Share by Type (2019-2024)
- Figure 73. Middle East & Africa Cyanoacrylate Adhesive Sales Market Share by Application (2019-2024)
- Figure 74. Egypt Cyanoacrylate Adhesive Revenue Growth 2019-2024 (\$ Millions)
- Figure 75. South Africa Cyanoacrylate Adhesive Revenue Growth 2019-2024 (\$ Millions)
- Figure 76. Israel Cyanoacrylate Adhesive Revenue Growth 2019-2024 (\$ Millions)
- Figure 77. Turkey Cyanoacrylate Adhesive Revenue Growth 2019-2024 (\$ Millions)
- Figure 78. GCC Country Cyanoacrylate Adhesive Revenue Growth 2019-2024 (\$ Millions)
- Figure 79. Manufacturing Cost Structure Analysis of Cyanoacrylate Adhesive in 2023
- Figure 80. Manufacturing Process Analysis of Cyanoacrylate Adhesive
- Figure 81. Industry Chain Structure of Cyanoacrylate Adhesive
- Figure 82. Channels of Distribution
- Figure 83. Global Cyanoacrylate Adhesive Sales Market Forecast by Region (2025-2030)
- Figure 84. Global Cyanoacrylate Adhesive Revenue Market Share Forecast by Region (2025-2030)
- Figure 85. Global Cyanoacrylate Adhesive Sales Market Share Forecast by Type (2025-2030)
- Figure 86. Global Cyanoacrylate Adhesive Revenue Market Share Forecast by Type (2025-2030)
- Figure 87. Global Cyanoacrylate Adhesive Sales Market Share Forecast by Application (2025-2030)
- Figure 88. Global Cyanoacrylate Adhesive Revenue Market Share Forecast by



Application (2025-2030)



I would like to order

Product name: Global Cyanoacrylate Adhesive Market Growth 2024-2030

Product link: https://marketpublishers.com/r/GB694685A9AEN.html

Price: US\$ 3,660.00 (Single User License / Electronic Delivery)

If you want to order Corporate License or Hard Copy, please, contact our Customer

Service:

info@marketpublishers.com

Payment

To pay by Credit Card (Visa, MasterCard, American Express, PayPal), please, click button on product page https://marketpublishers.com/r/GB694685A9AEN.html

To pay by Wire Transfer, please, fill in your contact details in the form below:

First name:	
Last name:	
Email:	
Company:	
Address:	
City:	
Zip code:	
Country:	
Tel:	
Fax:	
Your message:	
	**All fields are required
	Custumer signature

Please, note that by ordering from marketpublishers.com you are agreeing to our Terms & Conditions at https://marketpublishers.com/docs/terms.html

To place an order via fax simply print this form, fill in the information below and fax the completed form to +44 20 7900 3970