

# **Global Curing Agent Market Growth 2025-2031**

https://marketpublishers.com/r/G5FA60D8F378EN.html

Date: January 2024

Pages: 133

Price: US\$ 3,660.00 (Single User License)

ID: G5FA60D8F378EN

## **Abstracts**

The report requires updating with new data and is sent in 48 hours after order is placed.

The global Curing Agent market size is predicted to grow from US\$ 2388 million in 2025 to US\$ 3029 million in 2031; it is expected to grow at a CAGR of 4.0% from 2025 to 2031.

A curing agent is a substance that is used to harden a surface or material. It is typically applied to polymer surfaces to facilitate the bonding of the molecular components of the material. The stronger the molecular bonds are, the harder the material surface is.

Curing agent is mainly classified into the following types: epoxy, amides, silanes, isocyanates, arizidine and other products, epoxy type is the most widely used type which takes up about 80% of the total sales in 2019.

Curing agent has wide range of applications, such as coatings, construction, adhesives, composites, etc. And coating was the most widely used area which took up about 33% of the global total in 2019.

Asia Pacific is the largest region of curing agent in the world in the past few years and it will keep increasing in the next few years. In 2019, the Asia-Pacific market accounted for approximately 55% of the global market, and the European and North American markets both accounted for approximately 21%.

USA, Germany, Japan, etc. are now the key developers of curing agent. There are some vendors developing curing agent in China, such as Dasen Material and Rich Chemical. Olin Corporation, Evonik, Hexion, Aditya Birla Group, Cardolite, Dasen Material, Gabriel Performance Products, Huntsman, Atul, Kukdo Chemical, etc. are the key suppliers in the global curing agent market. Top 5 took up more than 35% of the



global market in 2019. Olin Corporation, Evonik, Hexion, etc. which have leading technology and market position, are well-known suppliers around the world.

LP Information, Inc. (LPI) 'newest research report, the "Curing Agent Industry Forecast" looks at past sales and reviews total world Curing Agent sales in 2024, providing a comprehensive analysis by region and market sector of projected Curing Agent sales for 2025 through 2031. With Curing Agent sales broken down by region, market sector and sub-sector, this report provides a detailed analysis in US\$ millions of the world Curing Agent industry.

This Insight Report provides a comprehensive analysis of the global Curing Agent landscape and highlights key trends related to product segmentation, company formation, revenue, and market share, latest development, and M&A activity. This report also analyzes the strategies of leading global companies with a focus on Curing Agent portfolios and capabilities, market entry strategies, market positions, and geographic footprints, to better understand these firms' unique position in an accelerating global Curing Agent market.

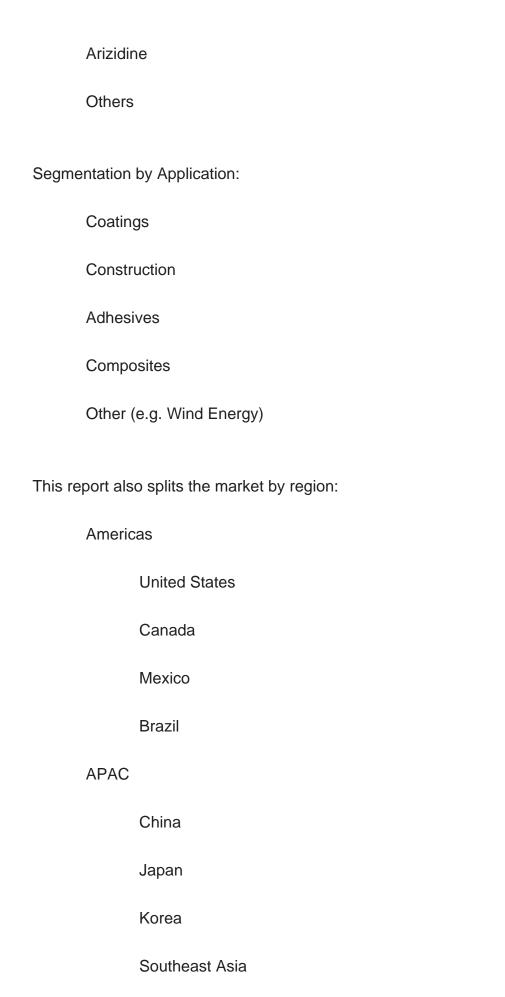
This Insight Report evaluates the key market trends, drivers, and affecting factors shaping the global outlook for Curing Agent and breaks down the forecast by Type, by Application, geography, and market size to highlight emerging pockets of opportunity. With a transparent methodology based on hundreds of bottom-up qualitative and quantitative market inputs, this study forecast offers a highly nuanced view of the current state and future trajectory in the global Curing Agent.

This report presents a comprehensive overview, market shares, and growth opportunities of Curing Agent market by product type, application, key manufacturers and key regions and countries.

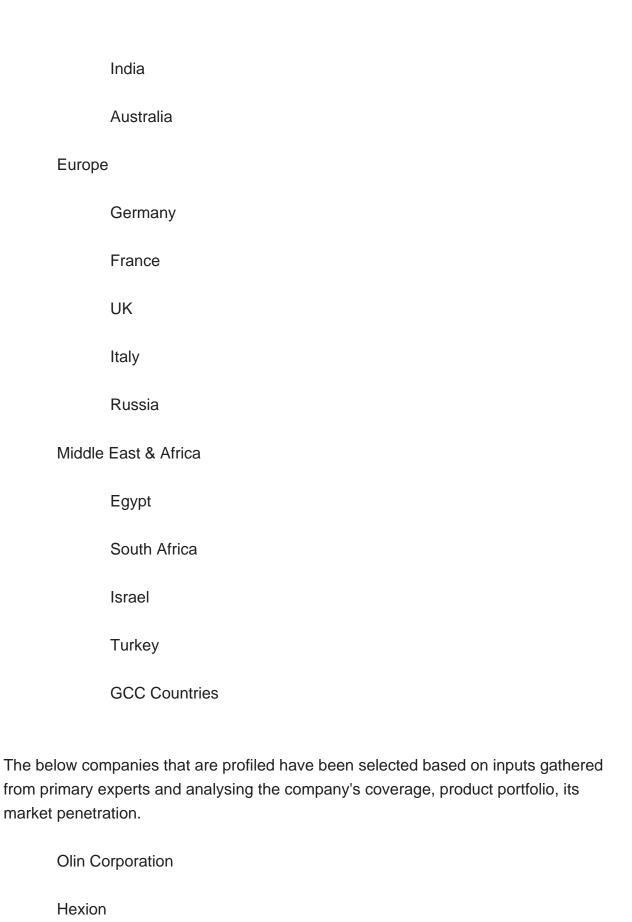
Segmentation by Type:				
	Ероху			
	Amides			
	Silanes			

Isocyanates



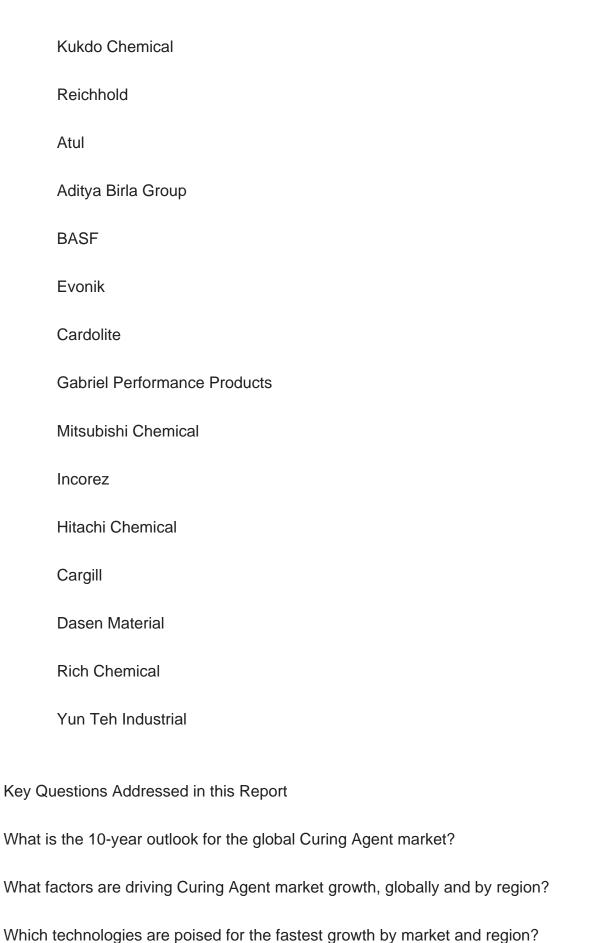






Huntsman







How do Curing Agent market opportunities vary by end market size?

How does Curing Agent break out by Type, by Application?



## **Contents**

#### 1 SCOPE OF THE REPORT

- 1.1 Market Introduction
- 1.2 Years Considered
- 1.3 Research Objectives
- 1.4 Market Research Methodology
- 1.5 Research Process and Data Source
- 1.6 Economic Indicators
- 1.7 Currency Considered
- 1.8 Market Estimation Caveats

#### **2 EXECUTIVE SUMMARY**

- 2.1 World Market Overview
  - 2.1.1 Global Curing Agent Annual Sales 2020-2031
- 2.1.2 World Current & Future Analysis for Curing Agent by Geographic Region, 2020, 2024 & 2031
- 2.1.3 World Current & Future Analysis for Curing Agent by Country/Region, 2020, 2024 & 2031
- 2.2 Curing Agent Segment by Type
  - 2.2.1 Epoxy
  - 2.2.2 Amides
  - 2.2.3 Silanes
  - 2.2.4 Isocyanates
  - 2.2.5 Arizidine
  - 2.2.6 Others
- 2.3 Curing Agent Sales by Type
  - 2.3.1 Global Curing Agent Sales Market Share by Type (2020-2025)
  - 2.3.2 Global Curing Agent Revenue and Market Share by Type (2020-2025)
  - 2.3.3 Global Curing Agent Sale Price by Type (2020-2025)
- 2.4 Curing Agent Segment by Application
  - 2.4.1 Coatings
  - 2.4.2 Construction
  - 2.4.3 Adhesives
  - 2.4.4 Composites
  - 2.4.5 Other (e.g. Wind Energy)
- 2.5 Curing Agent Sales by Application



- 2.5.1 Global Curing Agent Sale Market Share by Application (2020-2025)
- 2.5.2 Global Curing Agent Revenue and Market Share by Application (2020-2025)
- 2.5.3 Global Curing Agent Sale Price by Application (2020-2025)

#### **3 GLOBAL BY COMPANY**

- 3.1 Global Curing Agent Breakdown Data by Company
  - 3.1.1 Global Curing Agent Annual Sales by Company (2020-2025)
  - 3.1.2 Global Curing Agent Sales Market Share by Company (2020-2025)
- 3.2 Global Curing Agent Annual Revenue by Company (2020-2025)
  - 3.2.1 Global Curing Agent Revenue by Company (2020-2025)
  - 3.2.2 Global Curing Agent Revenue Market Share by Company (2020-2025)
- 3.3 Global Curing Agent Sale Price by Company
- 3.4 Key Manufacturers Curing Agent Producing Area Distribution, Sales Area, Product Type
  - 3.4.1 Key Manufacturers Curing Agent Product Location Distribution
  - 3.4.2 Players Curing Agent Products Offered
- 3.5 Market Concentration Rate Analysis
  - 3.5.1 Competition Landscape Analysis
  - 3.5.2 Concentration Ratio (CR3, CR5 and CR10) & (2023-2025)
- 3.6 New Products and Potential Entrants
- 3.7 Market M&A Activity & Strategy

#### 4 WORLD HISTORIC REVIEW FOR CURING AGENT BY GEOGRAPHIC REGION

- 4.1 World Historic Curing Agent Market Size by Geographic Region (2020-2025)
  - 4.1.1 Global Curing Agent Annual Sales by Geographic Region (2020-2025)
- 4.1.2 Global Curing Agent Annual Revenue by Geographic Region (2020-2025)
- 4.2 World Historic Curing Agent Market Size by Country/Region (2020-2025)
  - 4.2.1 Global Curing Agent Annual Sales by Country/Region (2020-2025)
  - 4.2.2 Global Curing Agent Annual Revenue by Country/Region (2020-2025)
- 4.3 Americas Curing Agent Sales Growth
- 4.4 APAC Curing Agent Sales Growth
- 4.5 Europe Curing Agent Sales Growth
- 4.6 Middle East & Africa Curing Agent Sales Growth

## **5 AMERICAS**

5.1 Americas Curing Agent Sales by Country



- 5.1.1 Americas Curing Agent Sales by Country (2020-2025)
- 5.1.2 Americas Curing Agent Revenue by Country (2020-2025)
- 5.2 Americas Curing Agent Sales by Type (2020-2025)
- 5.3 Americas Curing Agent Sales by Application (2020-2025)
- 5.4 United States
- 5.5 Canada
- 5.6 Mexico
- 5.7 Brazil

#### 6 APAC

- 6.1 APAC Curing Agent Sales by Region
  - 6.1.1 APAC Curing Agent Sales by Region (2020-2025)
  - 6.1.2 APAC Curing Agent Revenue by Region (2020-2025)
- 6.2 APAC Curing Agent Sales by Type (2020-2025)
- 6.3 APAC Curing Agent Sales by Application (2020-2025)
- 6.4 China
- 6.5 Japan
- 6.6 South Korea
- 6.7 Southeast Asia
- 6.8 India
- 6.9 Australia
- 6.10 China Taiwan

## **7 EUROPE**

- 7.1 Europe Curing Agent by Country
  - 7.1.1 Europe Curing Agent Sales by Country (2020-2025)
  - 7.1.2 Europe Curing Agent Revenue by Country (2020-2025)
- 7.2 Europe Curing Agent Sales by Type (2020-2025)
- 7.3 Europe Curing Agent Sales by Application (2020-2025)
- 7.4 Germany
- 7.5 France
- 7.6 UK
- 7.7 Italy
- 7.8 Russia

#### **8 MIDDLE EAST & AFRICA**



- 8.1 Middle East & Africa Curing Agent by Country
  - 8.1.1 Middle East & Africa Curing Agent Sales by Country (2020-2025)
  - 8.1.2 Middle East & Africa Curing Agent Revenue by Country (2020-2025)
- 8.2 Middle East & Africa Curing Agent Sales by Type (2020-2025)
- 8.3 Middle East & Africa Curing Agent Sales by Application (2020-2025)
- 8.4 Egypt
- 8.5 South Africa
- 8.6 Israel
- 8.7 Turkey
- 8.8 GCC Countries

## 9 MARKET DRIVERS, CHALLENGES AND TRENDS

- 9.1 Market Drivers & Growth Opportunities
- 9.2 Market Challenges & Risks
- 9.3 Industry Trends

#### 10 MANUFACTURING COST STRUCTURE ANALYSIS

- 10.1 Raw Material and Suppliers
- 10.2 Manufacturing Cost Structure Analysis of Curing Agent
- 10.3 Manufacturing Process Analysis of Curing Agent
- 10.4 Industry Chain Structure of Curing Agent

## 11 MARKETING, DISTRIBUTORS AND CUSTOMER

- 11.1 Sales Channel
  - 11.1.1 Direct Channels
  - 11.1.2 Indirect Channels
- 11.2 Curing Agent Distributors
- 11.3 Curing Agent Customer

#### 12 WORLD FORECAST REVIEW FOR CURING AGENT BY GEOGRAPHIC REGION

- 12.1 Global Curing Agent Market Size Forecast by Region
  - 12.1.1 Global Curing Agent Forecast by Region (2026-2031)
  - 12.1.2 Global Curing Agent Annual Revenue Forecast by Region (2026-2031)
- 12.2 Americas Forecast by Country (2026-2031)
- 12.3 APAC Forecast by Region (2026-2031)



- 12.4 Europe Forecast by Country (2026-2031)
- 12.5 Middle East & Africa Forecast by Country (2026-2031)
- 12.6 Global Curing Agent Forecast by Type (2026-2031)
- 12.7 Global Curing Agent Forecast by Application (2026-2031)

#### 13 KEY PLAYERS ANALYSIS

- 13.1 Olin Corporation
  - 13.1.1 Olin Corporation Company Information
  - 13.1.2 Olin Corporation Curing Agent Product Portfolios and Specifications
- 13.1.3 Olin Corporation Curing Agent Sales, Revenue, Price and Gross Margin (2020-2025)
  - 13.1.4 Olin Corporation Main Business Overview
  - 13.1.5 Olin Corporation Latest Developments
- 13.2 Hexion
  - 13.2.1 Hexion Company Information
  - 13.2.2 Hexion Curing Agent Product Portfolios and Specifications
  - 13.2.3 Hexion Curing Agent Sales, Revenue, Price and Gross Margin (2020-2025)
  - 13.2.4 Hexion Main Business Overview
  - 13.2.5 Hexion Latest Developments
- 13.3 Huntsman
  - 13.3.1 Huntsman Company Information
  - 13.3.2 Huntsman Curing Agent Product Portfolios and Specifications
  - 13.3.3 Huntsman Curing Agent Sales, Revenue, Price and Gross Margin (2020-2025)
  - 13.3.4 Huntsman Main Business Overview
  - 13.3.5 Huntsman Latest Developments
- 13.4 Kukdo Chemical
  - 13.4.1 Kukdo Chemical Company Information
  - 13.4.2 Kukdo Chemical Curing Agent Product Portfolios and Specifications
- 13.4.3 Kukdo Chemical Curing Agent Sales, Revenue, Price and Gross Margin (2020-2025)
  - 13.4.4 Kukdo Chemical Main Business Overview
  - 13.4.5 Kukdo Chemical Latest Developments
- 13.5 Reichhold
  - 13.5.1 Reichhold Company Information
- 13.5.2 Reichhold Curing Agent Product Portfolios and Specifications
- 13.5.3 Reichhold Curing Agent Sales, Revenue, Price and Gross Margin (2020-2025)
- 13.5.4 Reichhold Main Business Overview
- 13.5.5 Reichhold Latest Developments



#### 13.6 Atul

- 13.6.1 Atul Company Information
- 13.6.2 Atul Curing Agent Product Portfolios and Specifications
- 13.6.3 Atul Curing Agent Sales, Revenue, Price and Gross Margin (2020-2025)
- 13.6.4 Atul Main Business Overview
- 13.6.5 Atul Latest Developments
- 13.7 Aditya Birla Group
- 13.7.1 Aditya Birla Group Company Information
- 13.7.2 Aditya Birla Group Curing Agent Product Portfolios and Specifications
- 13.7.3 Aditya Birla Group Curing Agent Sales, Revenue, Price and Gross Margin (2020-2025)
  - 13.7.4 Aditya Birla Group Main Business Overview
  - 13.7.5 Aditya Birla Group Latest Developments
- 13.8 BASF
  - 13.8.1 BASF Company Information
  - 13.8.2 BASF Curing Agent Product Portfolios and Specifications
  - 13.8.3 BASF Curing Agent Sales, Revenue, Price and Gross Margin (2020-2025)
  - 13.8.4 BASF Main Business Overview
  - 13.8.5 BASF Latest Developments
- 13.9 Evonik
  - 13.9.1 Evonik Company Information
  - 13.9.2 Evonik Curing Agent Product Portfolios and Specifications
  - 13.9.3 Evonik Curing Agent Sales, Revenue, Price and Gross Margin (2020-2025)
  - 13.9.4 Evonik Main Business Overview
  - 13.9.5 Evonik Latest Developments
- 13.10 Cardolite
  - 13.10.1 Cardolite Company Information
  - 13.10.2 Cardolite Curing Agent Product Portfolios and Specifications
  - 13.10.3 Cardolite Curing Agent Sales, Revenue, Price and Gross Margin (2020-2025)
- 13.10.4 Cardolite Main Business Overview
- 13.10.5 Cardolite Latest Developments
- 13.11 Gabriel Performance Products
  - 13.11.1 Gabriel Performance Products Company Information
- 13.11.2 Gabriel Performance Products Curing Agent Product Portfolios and

## **Specifications**

- 13.11.3 Gabriel Performance Products Curing Agent Sales, Revenue, Price and Gross Margin (2020-2025)
  - 13.11.4 Gabriel Performance Products Main Business Overview
  - 13.11.5 Gabriel Performance Products Latest Developments



- 13.12 Mitsubishi Chemical
  - 13.12.1 Mitsubishi Chemical Company Information
  - 13.12.2 Mitsubishi Chemical Curing Agent Product Portfolios and Specifications
- 13.12.3 Mitsubishi Chemical Curing Agent Sales, Revenue, Price and Gross Margin (2020-2025)
  - 13.12.4 Mitsubishi Chemical Main Business Overview
  - 13.12.5 Mitsubishi Chemical Latest Developments
- 13.13 Incorez
  - 13.13.1 Incorez Company Information
  - 13.13.2 Incorez Curing Agent Product Portfolios and Specifications
  - 13.13.3 Incorez Curing Agent Sales, Revenue, Price and Gross Margin (2020-2025)
  - 13.13.4 Incorez Main Business Overview
- 13.13.5 Incorez Latest Developments
- 13.14 Hitachi Chemical
  - 13.14.1 Hitachi Chemical Company Information
  - 13.14.2 Hitachi Chemical Curing Agent Product Portfolios and Specifications
- 13.14.3 Hitachi Chemical Curing Agent Sales, Revenue, Price and Gross Margin (2020-2025)
  - 13.14.4 Hitachi Chemical Main Business Overview
  - 13.14.5 Hitachi Chemical Latest Developments
- 13.15 Cargill
  - 13.15.1 Cargill Company Information
  - 13.15.2 Cargill Curing Agent Product Portfolios and Specifications
  - 13.15.3 Cargill Curing Agent Sales, Revenue, Price and Gross Margin (2020-2025)
  - 13.15.4 Cargill Main Business Overview
  - 13.15.5 Cargill Latest Developments
- 13.16 Dasen Material
  - 13.16.1 Dasen Material Company Information
  - 13.16.2 Dasen Material Curing Agent Product Portfolios and Specifications
- 13.16.3 Dasen Material Curing Agent Sales, Revenue, Price and Gross Margin (2020-2025)
  - 13.16.4 Dasen Material Main Business Overview
  - 13.16.5 Dasen Material Latest Developments
- 13.17 Rich Chemical
  - 13.17.1 Rich Chemical Company Information
  - 13.17.2 Rich Chemical Curing Agent Product Portfolios and Specifications
- 13.17.3 Rich Chemical Curing Agent Sales, Revenue, Price and Gross Margin (2020-2025)
  - 13.17.4 Rich Chemical Main Business Overview



- 13.17.5 Rich Chemical Latest Developments
- 13.18 Yun Teh Industrial
  - 13.18.1 Yun Teh Industrial Company Information
  - 13.18.2 Yun Teh Industrial Curing Agent Product Portfolios and Specifications
- 13.18.3 Yun Teh Industrial Curing Agent Sales, Revenue, Price and Gross Margin (2020-2025)
  - 13.18.4 Yun Teh Industrial Main Business Overview
  - 13.18.5 Yun Teh Industrial Latest Developments

## 14 RESEARCH FINDINGS AND CONCLUSION

## LIST OFTABLES

- Table 1. Curing Agent Annual Sales CAGR by Geographic Region (2020, 2024 & 2031) & (\$ millions)
- Table 2. Curing Agent Annual Sales CAGR by Country/Region (2020, 2024 & 2031) & (\$ millions)
- Table 3. Major Players of Epoxy
- Table 4. Major Players of Amides
- Table 5. Major Players of Silanes
- Table 6. Major Players of Isocyanates
- Table 7. Major Players of Arizidine
- Table 8. Major Players of Others
- Table 9. Global Curing Agent Sales byType (2020-2025) & (K MT)
- Table 10. Global Curing Agent Sales Market Share by Type (2020-2025)
- Table 11. Global Curing Agent Revenue by Type (2020-2025) & (\$ million)
- Table 12. Global Curing Agent Revenue Market Share by Type (2020-2025)
- Table 13. Global Curing Agent Sale Price by Type (2020-2025) & (USD/MT)
- Table 14. Global Curing Agent Sale by Application (2020-2025) & (K MT)
- Table 15. Global Curing Agent Sale Market Share by Application (2020-2025)
- Table 16. Global Curing Agent Revenue by Application (2020-2025) & (\$ million)
- Table 17. Global Curing Agent Revenue Market Share by Application (2020-2025)
- Table 18. Global Curing Agent Sale Price by Application (2020-2025) & (USD/MT)
- Table 19. Global Curing Agent Sales by Company (2020-2025) & (K MT)
- Table 20. Global Curing Agent Sales Market Share by Company (2020-2025)
- Table 21. Global Curing Agent Revenue by Company (2020-2025) & (\$ millions)
- Table 22. Global Curing Agent Revenue Market Share by Company (2020-2025)
- Table 23. Global Curing Agent Sale Price by Company (2020-2025) & (USD/MT)



- Table 24. Key Manufacturers Curing Agent Producing Area Distribution and Sales Area
- Table 25. Players Curing Agent Products Offered
- Table 26. Curing Agent Concentration Ratio (CR3, CR5 and CR10) & (2023-2025)
- Table 27. New Products and Potential Entrants
- Table 28. Market M&A Activity & Strategy
- Table 29. Global Curing Agent Sales by Geographic Region (2020-2025) & (K MT)
- Table 30. Global Curing Agent Sales Market Share Geographic Region (2020-2025)
- Table 31. Global Curing Agent Revenue by Geographic Region (2020-2025) & (\$ millions)
- Table 32. Global Curing Agent Revenue Market Share by Geographic Region (2020-2025)
- Table 33. Global Curing Agent Sales by Country/Region (2020-2025) & (K MT)
- Table 34. Global Curing Agent Sales Market Share by Country/Region (2020-2025)
- Table 35. Global Curing Agent Revenue by Country/Region (2020-2025) & (\$ millions)
- Table 36. Global Curing Agent Revenue Market Share by Country/Region (2020-2025)
- Table 37. Americas Curing Agent Sales by Country (2020-2025) & (K MT)
- Table 38. Americas Curing Agent Sales Market Share by Country (2020-2025)
- Table 39. Americas Curing Agent Revenue by Country (2020-2025) & (\$ millions)
- Table 40. Americas Curing Agent Sales by Type (2020-2025) & (K MT)
- Table 41. Americas Curing Agent Sales by Application (2020-2025) & (K MT)
- Table 42. APAC Curing Agent Sales by Region (2020-2025) & (K MT)
- Table 43. APAC Curing Agent Sales Market Share by Region (2020-2025)
- Table 44. APAC Curing Agent Revenue by Region (2020-2025) & (\$ millions)
- Table 45. APAC Curing Agent Sales byType (2020-2025) & (K MT)
- Table 46. APAC Curing Agent Sales by Application (2020-2025) & (K MT)
- Table 47. Europe Curing Agent Sales by Country (2020-2025) & (K MT)
- Table 48. Europe Curing Agent Revenue by Country (2020-2025) & (\$ millions)
- Table 49. Europe Curing Agent Sales by Type (2020-2025) & (K MT)
- Table 50. Europe Curing Agent Sales by Application (2020-2025) & (K MT)
- Table 51. Middle East & Africa Curing Agent Sales by Country (2020-2025) & (K MT)
- Table 52. Middle East & Africa Curing Agent Revenue Market Share by Country (2020-2025)
- Table 53. Middle East & Africa Curing Agent Sales by Type (2020-2025) & (K MT)
- Table 54. Middle East & Africa Curing Agent Sales by Application (2020-2025) & (K MT)
- Table 55. Key Market Drivers & Growth Opportunities of Curing Agent
- Table 56. Key Market Challenges & Risks of Curing Agent
- Table 57. Key IndustryTrends of Curing Agent
- Table 58. Curing Agent Raw Material
- Table 59. Key Suppliers of Raw Materials



- Table 60. Curing Agent Distributors List
- Table 61. Curing Agent Customer List
- Table 62. Global Curing Agent SalesForecast by Region (2026-2031) & (K MT)
- Table 63. Global Curing Agent RevenueForecast by Region (2026-2031) & (\$ millions)
- Table 64. Americas Curing Agent SalesForecast by Country (2026-2031) & (K MT)
- Table 65. Americas Curing Agent Annual RevenueForecast by Country (2026-2031) & (\$ millions)
- Table 66. APAC Curing Agent SalesForecast by Region (2026-2031) & (K MT)
- Table 67. APAC Curing Agent Annual RevenueForecast by Region (2026-2031) & (\$ millions)
- Table 68. Europe Curing Agent SalesForecast by Country (2026-2031) & (K MT)
- Table 69. Europe Curing Agent RevenueForecast by Country (2026-2031) & (\$ millions)
- Table 70. Middle East & Africa Curing Agent SalesForecast by Country (2026-2031) & (K MT)
- Table 71. Middle East & Africa Curing Agent RevenueForecast by Country (2026-2031) & (\$ millions)
- Table 72. Global Curing Agent SalesForecast byType (2026-2031) & (K MT)
- Table 73. Global Curing Agent RevenueForecast byType (2026-2031) & (\$ millions)
- Table 74. Global Curing Agent SalesForecast by Application (2026-2031) & (K MT)
- Table 75. Global Curing Agent RevenueForecast by Application (2026-2031) & (\$ millions)
- Table 76. Olin Corporation Basic Information, Curing Agent Manufacturing Base, Sales Area and Its Competitors
- Table 77. Olin Corporation Curing Agent Product Portfolios and Specifications
- Table 78. Olin Corporation Curing Agent Sales (K MT), Revenue (\$ Million), Price (USD/MT) and Gross Margin (2020-2025)
- Table 79. Olin Corporation Main Business
- Table 80. Olin Corporation Latest Developments
- Table 81. Hexion Basic Information, Curing Agent Manufacturing Base, Sales Area and Its Competitors
- Table 82. Hexion Curing Agent Product Portfolios and Specifications
- Table 83. Hexion Curing Agent Sales (K MT), Revenue (\$ Million), Price (USD/MT) and Gross Margin (2020-2025)
- Table 84. Hexion Main Business
- Table 85. Hexion Latest Developments
- Table 86. Huntsman Basic Information, Curing Agent Manufacturing Base, Sales Area and Its Competitors
- Table 87. Huntsman Curing Agent Product Portfolios and Specifications
- Table 88. Huntsman Curing Agent Sales (K MT), Revenue (\$ Million), Price (USD/MT)



and Gross Margin (2020-2025)

Table 89. Huntsman Main Business

Table 90. Huntsman Latest Developments

Table 91. Kukdo Chemical Basic Information, Curing Agent Manufacturing Base, Sales Area and Its Competitors

Table 92. Kukdo Chemical Curing Agent Product Portfolios and Specifications

Table 93. Kukdo Chemical Curing Agent Sales (K MT), Revenue (\$ Million), Price

(USD/MT) and Gross Margin (2020-2025)

Table 94. Kukdo Chemical Main Business

Table 95. Kukdo Chemical Latest Developments

Table 96. Reichhold Basic Information, Curing Agent Manufacturing Base, Sales Area and Its Competitors

Table 97. Reichhold Curing Agent Product Portfolios and Specifications

Table 98. Reichhold Curing Agent Sales (K MT), Revenue (\$ Million), Price (USD/MT) and Gross Margin (2020-2025)

Table 99. Reichhold Main Business

Table 100. Reichhold Latest Developments

Table 101. Atul Basic Information, Curing Agent Manufacturing Base, Sales Area and Its Competitors

Table 102. Atul Curing Agent Product Portfolios and Specifications

Table 103. Atul Curing Agent Sales (K MT), Revenue (\$ Million), Price (USD/MT) and Gross Margin (2020-2025)

Table 104. Atul Main Business

Table 105. Atul Latest Developments

Table 106. Aditya Birla Group Basic Information, Curing Agent Manufacturing Base,

Sales Area and Its Competitors

Table 107. Aditya Birla Group Curing Agent Product Portfolios and Specifications

Table 108. Aditya Birla Group Curing Agent Sales (K MT), Revenue (\$ Million), Price (USD/MT) and Gross Margin (2020-2025)

Table 109. Aditya Birla Group Main Business

Table 110. Aditya Birla Group Latest Developments

Table 111. BASF Basic Information, Curing Agent Manufacturing Base, Sales Area and Its Competitors

Table 112. BASF Curing Agent Product Portfolios and Specifications

Table 113. BASF Curing Agent Sales (K MT), Revenue (\$ Million), Price (USD/MT) and Gross Margin (2020-2025)

Table 114. BASF Main Business

Table 115. BASF Latest Developments

Table 116. Evonik Basic Information, Curing Agent Manufacturing Base, Sales Area and



## Its Competitors

Table 117. Evonik Curing Agent Product Portfolios and Specifications

Table 118. Evonik Curing Agent Sales (K MT), Revenue (\$ Million), Price (USD/MT) and Gross Margin (2020-2025)

Table 119. Evonik Main Business

Table 120. Evonik Latest Developments

Table 121. Cardolite Basic Information, Curing Agent Manufacturing Base, Sales Area and Its Competitors

Table 122. Cardolite Curing Agent Product Portfolios and Specifications

Table 123. Cardolite Curing Agent Sales (K MT), Revenue (\$ Million), Price (USD/MT) and Gross Margin (2020-2025)

Table 124. Cardolite Main Business

Table 125. Cardolite Latest Developments

Table 126. Gabriel Performance Products Basic Information, Curing Agent

Manufacturing Base, Sales Area and Its Competitors

Table 127. Gabriel Performance Products Curing Agent Product Portfolios and Specifications

Table 128. Gabriel Performance Products Curing Agent Sales (K MT), Revenue (\$ Million), Price (USD/MT) and Gross Margin (2020-2025)

Table 129. Gabriel Performance Products Main Business

Table 130. Gabriel Performance Products Latest Developments

Table 131. Mitsubishi Chemical Basic Information, Curing Agent Manufacturing Base, Sales Area and Its Competitors

Table 132. Mitsubishi Chemical Curing Agent Product Portfolios and Specifications

Table 133. Mitsubishi Chemical Curing Agent Sales (K MT), Revenue (\$ Million), Price (USD/MT) and Gross Margin (2020-2025)

Table 134. Mitsubishi Chemical Main Business

Table 135. Mitsubishi Chemical Latest Developments

Table 136. Incorez Basic Information, Curing Agent Manufacturing Base, Sales Area and Its Competitors

Table 137. Incorez Curing Agent Product Portfolios and Specifications

Table 138. Incorez Curing Agent Sales (K MT), Revenue (\$ Million), Price (USD/MT) and Gross Margin (2020-2025)

Table 139. Incorez Main Business

Table 140. Incorez Latest Developments

Table 141. Hitachi Chemical Basic Information, Curing Agent Manufacturing Base,

Sales Area and Its Competitors

Table 142. Hitachi Chemical Curing Agent Product Portfolios and Specifications

Table 143. Hitachi Chemical Curing Agent Sales (K MT), Revenue (\$ Million), Price



(USD/MT) and Gross Margin (2020-2025)

Table 144. Hitachi Chemical Main Business

Table 145. Hitachi Chemical Latest Developments

Table 146. Cargill Basic Information, Curing Agent Manufacturing Base, Sales Area and Its Competitors

Table 147. Cargill Curing Agent Product Portfolios and Specifications

Table 148. Cargill Curing Agent Sales (K MT), Revenue (\$ Million), Price (USD/MT) and Gross Margin (2020-2025)

Table 149. Cargill Main Business

Table 150. Cargill Latest Developments

Table 151. Dasen Material Basic Information, Curing Agent Manufacturing Base, Sales Area and Its Competitors

Table 152. Dasen Material Curing Agent Product Portfolios and Specifications

Table 153. Dasen Material Curing Agent Sales (K MT), Revenue (\$ Million), Price

(USD/MT) and Gross Margin (2020-2025)

Table 154. Dasen Material Main Business

Table 155. Dasen Material Latest Developments

Table 156. Rich Chemical Basic Information, Curing Agent Manufacturing Base, Sales Area and Its Competitors

Table 157. Rich Chemical Curing Agent Product Portfolios and Specifications

Table 158. Rich Chemical Curing Agent Sales (K MT), Revenue (\$ Million), Price

(USD/MT) and Gross Margin (2020-2025)

Table 159. Rich Chemical Main Business

Table 160. Rich Chemical Latest Developments

Table 161. YunTeh Industrial Basic Information, Curing Agent Manufacturing Base,

Sales Area and Its Competitors

Table 162. YunTeh Industrial Curing Agent Product Portfolios and Specifications

Table 163. YunTeh Industrial Curing Agent Sales (K MT), Revenue (\$ Million), Price

(USD/MT) and Gross Margin (2020-2025)

Table 164. YunTeh Industrial Main Business

Table 165. YunTeh Industrial Latest Developments

## LIST OFFIGURES

Figure 1. Picture of Curing Agent

Figure 2. Curing Agent Report Years Considered

Figure 3. Research Objectives



- Figure 4. Research Methodology
- Figure 5. Research Process and Data Source
- Figure 6. Global Curing Agent Sales Growth Rate 2020-2031 (K MT)
- Figure 7. Global Curing Agent Revenue Growth Rate 2020-2031 (\$ millions)
- Figure 8. Curing Agent Sales by Geographic Region (2020, 2024 & 2031) & (\$ millions)
- Figure 9. Curing Agent Sales Market Share by Country/Region (2024)
- Figure 10. Curing Agent Sales Market Share by Country/Region (2020, 2024 & 2031)
- Figure 11. Product Picture of Epoxy
- Figure 12. Product Picture of Amides
- Figure 13. Product Picture of Silanes
- Figure 14. Product Picture of Isocyanates
- Figure 15. Product Picture of Arizidine
- Figure 16. Product Picture of Others
- Figure 17. Global Curing Agent Sales Market Share by Type in 2025
- Figure 18. Global Curing Agent Revenue Market Share by Type (2020-2025)
- Figure 19. Curing Agent Consumed in Coatings
- Figure 20. Global Curing Agent Market: Coatings (2020-2025) & (K MT)
- Figure 21. Curing Agent Consumed in Construction
- Figure 22. Global Curing Agent Market: Construction (2020-2025) & (K MT)
- Figure 23. Curing Agent Consumed in Adhesives
- Figure 24. Global Curing Agent Market: Adhesives (2020-2025) & (K MT)
- Figure 25. Curing Agent Consumed in Composites
- Figure 26. Global Curing Agent Market: Composites (2020-2025) & (K MT)
- Figure 27. Curing Agent Consumed in Other (e.g. Wind Energy)
- Figure 28. Global Curing Agent Market: Other (e.g. Wind Energy) (2020-2025) & (K MT)
- Figure 29. Global Curing Agent Sale Market Share by Application (2024)
- Figure 30. Global Curing Agent Revenue Market Share by Application in 2025
- Figure 31. Curing Agent Sales by Company in 2025 (K MT)
- Figure 32. Global Curing Agent Sales Market Share by Company in 2025
- Figure 33. Curing Agent Revenue by Company in 2025 (\$ millions)
- Figure 34. Global Curing Agent Revenue Market Share by Company in 2025
- Figure 35. Global Curing Agent Sales Market Share by Geographic Region (2020-2025)
- Figure 36. Global Curing Agent Revenue Market Share by Geographic Region in 2025
- Figure 37. Americas Curing Agent Sales 2020-2025 (K MT)
- Figure 38. Americas Curing Agent Revenue 2020-2025 (\$ millions)
- Figure 39. APAC Curing Agent Sales 2020-2025 (K MT)
- Figure 40. APAC Curing Agent Revenue 2020-2025 (\$ millions)
- Figure 41. Europe Curing Agent Sales 2020-2025 (K MT)
- Figure 42. Europe Curing Agent Revenue 2020-2025 (\$ millions)



- Figure 43. Middle East & Africa Curing Agent Sales 2020-2025 (K MT)
- Figure 44. Middle East & Africa Curing Agent Revenue 2020-2025 (\$ millions)
- Figure 45. Americas Curing Agent Sales Market Share by Country in 2025
- Figure 46. Americas Curing Agent Revenue Market Share by Country (2020-2025)
- Figure 47. Americas Curing Agent Sales Market Share byType (2020-2025)
- Figure 48. Americas Curing Agent Sales Market Share by Application (2020-2025)
- Figure 49. United States Curing Agent Revenue Growth 2020-2025 (\$ millions)
- Figure 50. Canada Curing Agent Revenue Growth 2020-2025 (\$ millions)
- Figure 51. Mexico Curing Agent Revenue Growth 2020-2025 (\$ millions)
- Figure 52. Brazil Curing Agent Revenue Growth 2020-2025 (\$ millions)
- Figure 53. APAC Curing Agent Sales Market Share by Region in 2025
- Figure 54. APAC Curing Agent Revenue Market Share by Region (2020-2025)
- Figure 55. APAC Curing Agent Sales Market Share byType (2020-2025)
- Figure 56. APAC Curing Agent Sales Market Share by Application (2020-2025)
- Figure 57. China Curing Agent Revenue Growth 2020-2025 (\$ millions)
- Figure 58. Japan Curing Agent Revenue Growth 2020-2025 (\$ millions)
- Figure 59. South Korea Curing Agent Revenue Growth 2020-2025 (\$ millions)
- Figure 60. Southeast Asia Curing Agent Revenue Growth 2020-2025 (\$ millions)
- Figure 61. India Curing Agent Revenue Growth 2020-2025 (\$ millions)
- Figure 62. Australia Curing Agent Revenue Growth 2020-2025 (\$ millions)
- Figure 63. ChinaTaiwan Curing Agent Revenue Growth 2020-2025 (\$ millions)
- Figure 64. Europe Curing Agent Sales Market Share by Country in 2025
- Figure 65. Europe Curing Agent Revenue Market Share by Country (2020-2025)
- Figure 66. Europe Curing Agent Sales Market Share byType (2020-2025)
- Figure 67. Europe Curing Agent Sales Market Share by Application (2020-2025)
- Figure 68. Germany Curing Agent Revenue Growth 2020-2025 (\$ millions)
- Figure 69. France Curing Agent Revenue Growth 2020-2025 (\$ millions)
- Figure 70. UK Curing Agent Revenue Growth 2020-2025 (\$ millions)
- Figure 71. Italy Curing Agent Revenue Growth 2020-2025 (\$ millions)
- Figure 72. Russia Curing Agent Revenue Growth 2020-2025 (\$ millions)
- Figure 73. Middle East & Africa Curing Agent Sales Market Share by Country (2020-2025)
- Figure 74. Middle East & Africa Curing Agent Sales Market Share by Type (2020-2025)
- Figure 75. Middle East & Africa Curing Agent Sales Market Share by Application (2020-2025)
- Figure 76. Egypt Curing Agent Revenue Growth 2020-2025 (\$ millions)
- Figure 77. South Africa Curing Agent Revenue Growth 2020-2025 (\$ millions)
- Figure 78. Israel Curing Agent Revenue Growth 2020-2025 (\$ millions)
- Figure 79. Turkey Curing Agent Revenue Growth 2020-2025 (\$ millions)



- Figure 80. GCC Countries Curing Agent Revenue Growth 2020-2025 (\$ millions)
- Figure 81. Manufacturing Cost Structure Analysis of Curing Agent in 2025
- Figure 82. Manufacturing Process Analysis of Curing Agent
- Figure 83. Industry Chain Structure of Curing Agent
- Figure 84. Channels of Distribution
- Figure 85. Global Curing Agent Sales MarketForecast by Region (2026-2031)
- Figure 86. Global Curing Agent Revenue Market ShareForecast by Region (2026-2031)
- Figure 87. Global Curing Agent Sales Market ShareForecast byType (2026-2031)
- Figure 88. Global Curing Agent Revenue Market ShareForecast byType (2026-2031)
- Figure 89. Global Curing Agent Sales Market ShareForecast by Application (2026-2031)
- Figure 90. Global Curing Agent Revenue Market ShareForecast by Application (2026-2031)



## I would like to order

Product name: Global Curing Agent Market Growth 2025-2031

Product link: <a href="https://marketpublishers.com/r/G5FA60D8F378EN.html">https://marketpublishers.com/r/G5FA60D8F378EN.html</a>

Price: US\$ 3,660.00 (Single User License / Electronic Delivery)

If you want to order Corporate License or Hard Copy, please, contact our Customer

Service:

info@marketpublishers.com

## **Payment**

To pay by Credit Card (Visa, MasterCard, American Express, PayPal), please, click button on product page <a href="https://marketpublishers.com/r/G5FA60D8F378EN.html">https://marketpublishers.com/r/G5FA60D8F378EN.html</a>