

Global Cryogenic Oxygen Generator Market Growth 2024-2030

https://marketpublishers.com/r/G0DD8DBB5925EN.html

Date: June 2024

Pages: 111

Price: US\$ 3,660.00 (Single User License)

ID: G0DD8DBB5925EN

Abstracts

The report requires updating with new data and is sent in 48 hours after order is placed.

According to our LPI (LP Information) latest study, the global Cryogenic Oxygen Generator market size was valued at US\$ million in 2023. With growing demand in downstream market, the Cryogenic Oxygen Generator is forecast to a readjusted size of US\$ million by 2030 with a CAGR of % during review period.

The research report highlights the growth potential of the global Cryogenic Oxygen Generator market. Cryogenic Oxygen Generator are expected to show stable growth in the future market. However, product differentiation, reducing costs, and supply chain optimization remain crucial for the widespread adoption of Cryogenic Oxygen Generator. Market players need to invest in research and development, forge strategic partnerships, and align their offerings with evolving consumer preferences to capitalize on the immense opportunities presented by the Cryogenic Oxygen Generator market.

Key Features:

The report on Cryogenic Oxygen Generator market reflects various aspects and provide valuable insights into the industry.

Market Size and Growth: The research report provide an overview of the current size and growth of the Cryogenic Oxygen Generator market. It may include historical data, market segmentation by Type (e.g., 0.999, 0.9999), and regional breakdowns.

Market Drivers and Challenges: The report can identify and analyse the factors driving the growth of the Cryogenic Oxygen Generator market, such as government



regulations, environmental concerns, technological advancements, and changing consumer preferences. It can also highlight the challenges faced by the industry, including infrastructure limitations, range anxiety, and high upfront costs.

Competitive Landscape: The research report provides analysis of the competitive landscape within the Cryogenic Oxygen Generator market. It includes profiles of key players, their market share, strategies, and product offerings. The report can also highlight emerging players and their potential impact on the market.

Technological Developments: The research report can delve into the latest technological developments in the Cryogenic Oxygen Generator industry. This include advancements in Cryogenic Oxygen Generator technology, Cryogenic Oxygen Generator new entrants, Cryogenic Oxygen Generator new investment, and other innovations that are shaping the future of Cryogenic Oxygen Generator.

Downstream Procumbent Preference: The report can shed light on customer procumbent behaviour and adoption trends in the Cryogenic Oxygen Generator market. It includes factors influencing customer 'purchasing decisions, preferences for Cryogenic Oxygen Generator product.

Government Policies and Incentives: The research report analyse the impact of government policies and incentives on the Cryogenic Oxygen Generator market. This may include an assessment of regulatory frameworks, subsidies, tax incentives, and other measures aimed at promoting Cryogenic Oxygen Generator market. The report also evaluates the effectiveness of these policies in driving market growth.

Environmental Impact and Sustainability: The research report assess the environmental impact and sustainability aspects of the Cryogenic Oxygen Generator market.

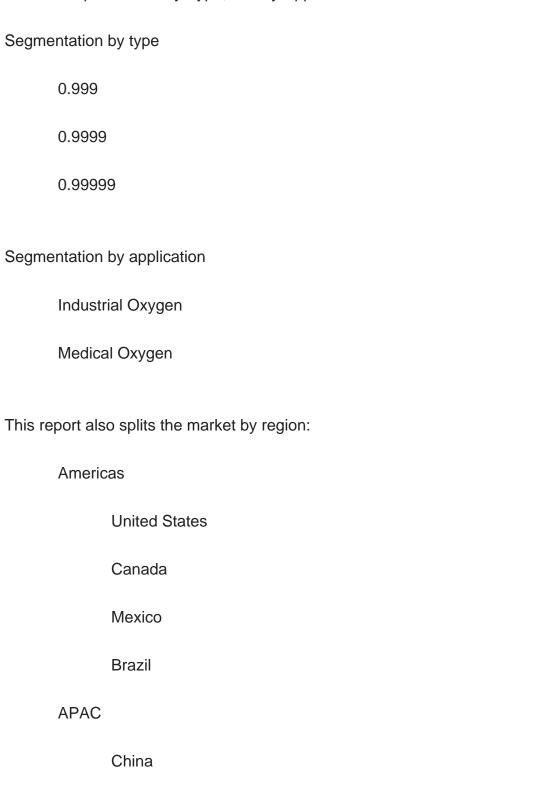
Market Forecasts and Future Outlook: Based on the analysis conducted, the research report provide market forecasts and outlook for the Cryogenic Oxygen Generator industry. This includes projections of market size, growth rates, regional trends, and predictions on technological advancements and policy developments.

Recommendations and Opportunities: The report conclude with recommendations for industry stakeholders, policymakers, and investors. It highlights potential opportunities for market players to capitalize on emerging trends, overcome challenges, and contribute to the growth and development of the Cryogenic Oxygen Generator market.



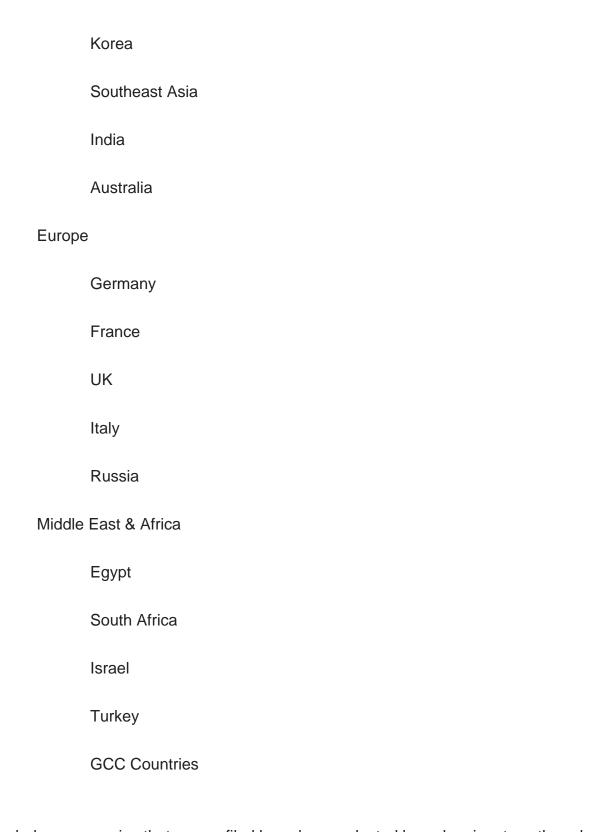
Market Segmentation:

Cryogenic Oxygen Generator market is split by Type and by Application. For the period 2019-2030, the growth among segments provides accurate calculations and forecasts for consumption value by Type, and by Application in terms of volume and value.



Japan

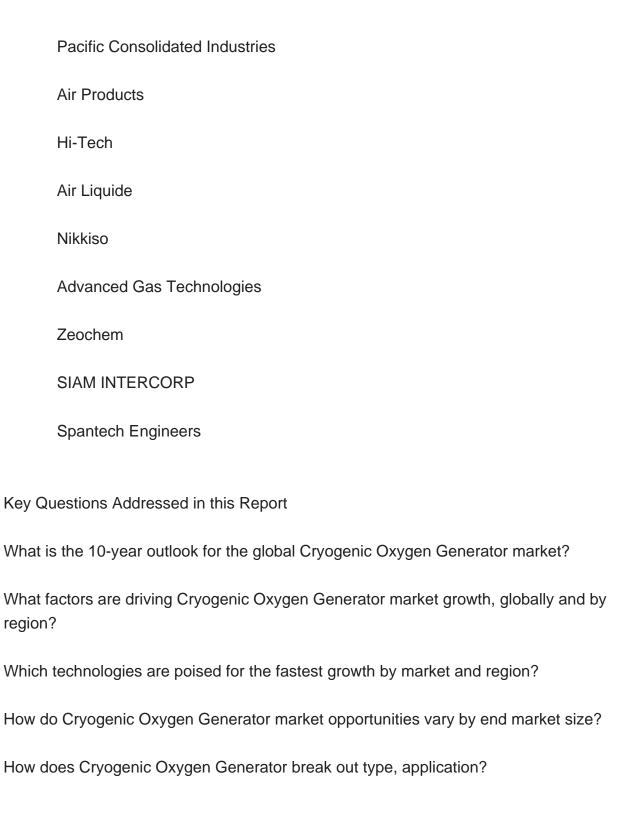




The below companies that are profiled have been selected based on inputs gathered from primary experts and analyzing the company's coverage, product portfolio, its market penetration.

Oxywise







Contents

1 SCOPE OF THE REPORT

- 1.1 Market Introduction
- 1.2 Years Considered
- 1.3 Research Objectives
- 1.4 Market Research Methodology
- 1.5 Research Process and Data Source
- 1.6 Economic Indicators
- 1.7 Currency Considered
- 1.8 Market Estimation Caveats

2 EXECUTIVE SUMMARY

- 2.1 World Market Overview
 - 2.1.1 Global Cryogenic Oxygen Generator Annual Sales 2019-2030
- 2.1.2 World Current & Future Analysis for Cryogenic Oxygen Generator by Geographic Region, 2019, 2023 & 2030
- 2.1.3 World Current & Future Analysis for Cryogenic Oxygen Generator by Country/Region, 2019, 2023 & 2030
- 2.2 Cryogenic Oxygen Generator Segment by Type
 - 2.2.1 0.999
 - 2.2.2 0.9999
 - 2.2.3 0.99999
- 2.3 Cryogenic Oxygen Generator Sales by Type
 - 2.3.1 Global Cryogenic Oxygen Generator Sales Market Share by Type (2019-2024)
- 2.3.2 Global Cryogenic Oxygen Generator Revenue and Market Share by Type (2019-2024)
- 2.3.3 Global Cryogenic Oxygen Generator Sale Price by Type (2019-2024)
- 2.4 Cryogenic Oxygen Generator Segment by Application
 - 2.4.1 Industrial Oxygen
 - 2.4.2 Medical Oxygen
- 2.5 Cryogenic Oxygen Generator Sales by Application
- 2.5.1 Global Cryogenic Oxygen Generator Sale Market Share by Application (2019-2024)
- 2.5.2 Global Cryogenic Oxygen Generator Revenue and Market Share by Application (2019-2024)
- 2.5.3 Global Cryogenic Oxygen Generator Sale Price by Application (2019-2024)



3 GLOBAL CRYOGENIC OXYGEN GENERATOR BY COMPANY

- 3.1 Global Cryogenic Oxygen Generator Breakdown Data by Company
 - 3.1.1 Global Cryogenic Oxygen Generator Annual Sales by Company (2019-2024)
- 3.1.2 Global Cryogenic Oxygen Generator Sales Market Share by Company (2019-2024)
- 3.2 Global Cryogenic Oxygen Generator Annual Revenue by Company (2019-2024)
- 3.2.1 Global Cryogenic Oxygen Generator Revenue by Company (2019-2024)
- 3.2.2 Global Cryogenic Oxygen Generator Revenue Market Share by Company (2019-2024)
- 3.3 Global Cryogenic Oxygen Generator Sale Price by Company
- 3.4 Key Manufacturers Cryogenic Oxygen Generator Producing Area Distribution, Sales Area, Product Type
 - 3.4.1 Key Manufacturers Cryogenic Oxygen Generator Product Location Distribution
- 3.4.2 Players Cryogenic Oxygen Generator Products Offered
- 3.5 Market Concentration Rate Analysis
 - 3.5.1 Competition Landscape Analysis
 - 3.5.2 Concentration Ratio (CR3, CR5 and CR10) & (2019-2024)
- 3.6 New Products and Potential Entrants
- 3.7 Mergers & Acquisitions, Expansion

4 WORLD HISTORIC REVIEW FOR CRYOGENIC OXYGEN GENERATOR BY GEOGRAPHIC REGION

- 4.1 World Historic Cryogenic Oxygen Generator Market Size by Geographic Region (2019-2024)
- 4.1.1 Global Cryogenic Oxygen Generator Annual Sales by Geographic Region (2019-2024)
- 4.1.2 Global Cryogenic Oxygen Generator Annual Revenue by Geographic Region (2019-2024)
- 4.2 World Historic Cryogenic Oxygen Generator Market Size by Country/Region (2019-2024)
- 4.2.1 Global Cryogenic Oxygen Generator Annual Sales by Country/Region (2019-2024)
- 4.2.2 Global Cryogenic Oxygen Generator Annual Revenue by Country/Region (2019-2024)
- 4.3 Americas Cryogenic Oxygen Generator Sales Growth
- 4.4 APAC Cryogenic Oxygen Generator Sales Growth



- 4.5 Europe Cryogenic Oxygen Generator Sales Growth
- 4.6 Middle East & Africa Cryogenic Oxygen Generator Sales Growth

5 AMERICAS

- 5.1 Americas Cryogenic Oxygen Generator Sales by Country
 - 5.1.1 Americas Cryogenic Oxygen Generator Sales by Country (2019-2024)
- 5.1.2 Americas Cryogenic Oxygen Generator Revenue by Country (2019-2024)
- 5.2 Americas Cryogenic Oxygen Generator Sales by Type
- 5.3 Americas Cryogenic Oxygen Generator Sales by Application
- 5.4 United States
- 5.5 Canada
- 5.6 Mexico
- 5.7 Brazil

6 APAC

- 6.1 APAC Cryogenic Oxygen Generator Sales by Region
 - 6.1.1 APAC Cryogenic Oxygen Generator Sales by Region (2019-2024)
 - 6.1.2 APAC Cryogenic Oxygen Generator Revenue by Region (2019-2024)
- 6.2 APAC Cryogenic Oxygen Generator Sales by Type
- 6.3 APAC Cryogenic Oxygen Generator Sales by Application
- 6.4 China
- 6.5 Japan
- 6.6 South Korea
- 6.7 Southeast Asia
- 6.8 India
- 6.9 Australia
- 6.10 China Taiwan

7 EUROPE

- 7.1 Europe Cryogenic Oxygen Generator by Country
 - 7.1.1 Europe Cryogenic Oxygen Generator Sales by Country (2019-2024)
 - 7.1.2 Europe Cryogenic Oxygen Generator Revenue by Country (2019-2024)
- 7.2 Europe Cryogenic Oxygen Generator Sales by Type
- 7.3 Europe Cryogenic Oxygen Generator Sales by Application
- 7.4 Germany
- 7.5 France



- 7.6 UK
- 7.7 Italy
- 7.8 Russia

8 MIDDLE EAST & AFRICA

- 8.1 Middle East & Africa Cryogenic Oxygen Generator by Country
 - 8.1.1 Middle East & Africa Cryogenic Oxygen Generator Sales by Country (2019-2024)
- 8.1.2 Middle East & Africa Cryogenic Oxygen Generator Revenue by Country (2019-2024)
- 8.2 Middle East & Africa Cryogenic Oxygen Generator Sales by Type
- 8.3 Middle East & Africa Cryogenic Oxygen Generator Sales by Application
- 8.4 Egypt
- 8.5 South Africa
- 8.6 Israel
- 8.7 Turkey
- 8.8 GCC Countries

9 MARKET DRIVERS, CHALLENGES AND TRENDS

- 9.1 Market Drivers & Growth Opportunities
- 9.2 Market Challenges & Risks
- 9.3 Industry Trends

10 MANUFACTURING COST STRUCTURE ANALYSIS

- 10.1 Raw Material and Suppliers
- 10.2 Manufacturing Cost Structure Analysis of Cryogenic Oxygen Generator
- 10.3 Manufacturing Process Analysis of Cryogenic Oxygen Generator
- 10.4 Industry Chain Structure of Cryogenic Oxygen Generator

11 MARKETING, DISTRIBUTORS AND CUSTOMER

- 11.1 Sales Channel
 - 11.1.1 Direct Channels
 - 11.1.2 Indirect Channels
- 11.2 Cryogenic Oxygen Generator Distributors
- 11.3 Cryogenic Oxygen Generator Customer



12 WORLD FORECAST REVIEW FOR CRYOGENIC OXYGEN GENERATOR BY GEOGRAPHIC REGION

- 12.1 Global Cryogenic Oxygen Generator Market Size Forecast by Region
- 12.1.1 Global Cryogenic Oxygen Generator Forecast by Region (2025-2030)
- 12.1.2 Global Cryogenic Oxygen Generator Annual Revenue Forecast by Region (2025-2030)
- 12.2 Americas Forecast by Country
- 12.3 APAC Forecast by Region
- 12.4 Europe Forecast by Country
- 12.5 Middle East & Africa Forecast by Country
- 12.6 Global Cryogenic Oxygen Generator Forecast by Type
- 12.7 Global Cryogenic Oxygen Generator Forecast by Application

13 KEY PLAYERS ANALYSIS

- 13.1 Oxywise
 - 13.1.1 Oxywise Company Information
 - 13.1.2 Oxywise Cryogenic Oxygen Generator Product Portfolios and Specifications
- 13.1.3 Oxywise Cryogenic Oxygen Generator Sales, Revenue, Price and Gross Margin (2019-2024)
 - 13.1.4 Oxywise Main Business Overview
 - 13.1.5 Oxywise Latest Developments
- 13.2 Pacific Consolidated Industries
 - 13.2.1 Pacific Consolidated Industries Company Information
- 13.2.2 Pacific Consolidated Industries Cryogenic Oxygen Generator Product Portfolios and Specifications
- 13.2.3 Pacific Consolidated Industries Cryogenic Oxygen Generator Sales, Revenue, Price and Gross Margin (2019-2024)
 - 13.2.4 Pacific Consolidated Industries Main Business Overview
 - 13.2.5 Pacific Consolidated Industries Latest Developments
- 13.3 Air Products
 - 13.3.1 Air Products Company Information
 - 13.3.2 Air Products Cryogenic Oxygen Generator Product Portfolios and Specifications
- 13.3.3 Air Products Cryogenic Oxygen Generator Sales, Revenue, Price and Gross Margin (2019-2024)
 - 13.3.4 Air Products Main Business Overview
 - 13.3.5 Air Products Latest Developments
- 13.4 Hi-Tech



- 13.4.1 Hi-Tech Company Information
- 13.4.2 Hi-Tech Cryogenic Oxygen Generator Product Portfolios and Specifications
- 13.4.3 Hi-Tech Cryogenic Oxygen Generator Sales, Revenue, Price and Gross Margin (2019-2024)
 - 13.4.4 Hi-Tech Main Business Overview
 - 13.4.5 Hi-Tech Latest Developments
- 13.5 Air Liquide
 - 13.5.1 Air Liquide Company Information
 - 13.5.2 Air Liquide Cryogenic Oxygen Generator Product Portfolios and Specifications
- 13.5.3 Air Liquide Cryogenic Oxygen Generator Sales, Revenue, Price and Gross Margin (2019-2024)
 - 13.5.4 Air Liquide Main Business Overview
 - 13.5.5 Air Liquide Latest Developments
- 13.6 Nikkiso
 - 13.6.1 Nikkiso Company Information
 - 13.6.2 Nikkiso Cryogenic Oxygen Generator Product Portfolios and Specifications
- 13.6.3 Nikkiso Cryogenic Oxygen Generator Sales, Revenue, Price and Gross Margin (2019-2024)
 - 13.6.4 Nikkiso Main Business Overview
 - 13.6.5 Nikkiso Latest Developments
- 13.7 Advanced Gas Technologies
 - 13.7.1 Advanced Gas Technologies Company Information
- 13.7.2 Advanced Gas Technologies Cryogenic Oxygen Generator Product Portfolios and Specifications
- 13.7.3 Advanced Gas Technologies Cryogenic Oxygen Generator Sales, Revenue, Price and Gross Margin (2019-2024)
 - 13.7.4 Advanced Gas Technologies Main Business Overview
 - 13.7.5 Advanced Gas Technologies Latest Developments
- 13.8 Zeochem
 - 13.8.1 Zeochem Company Information
 - 13.8.2 Zeochem Cryogenic Oxygen Generator Product Portfolios and Specifications
- 13.8.3 Zeochem Cryogenic Oxygen Generator Sales, Revenue, Price and Gross Margin (2019-2024)
 - 13.8.4 Zeochem Main Business Overview
 - 13.8.5 Zeochem Latest Developments
- 13.9 SIAM INTERCORP
 - 13.9.1 SIAM INTERCORP Company Information
- 13.9.2 SIAM INTERCORP Cryogenic Oxygen Generator Product Portfolios and Specifications



- 13.9.3 SIAM INTERCORP Cryogenic Oxygen Generator Sales, Revenue, Price and Gross Margin (2019-2024)
 - 13.9.4 SIAM INTERCORP Main Business Overview
 - 13.9.5 SIAM INTERCORP Latest Developments
- 13.10 Spantech Engineers
 - 13.10.1 Spantech Engineers Company Information
- 13.10.2 Spantech Engineers Cryogenic Oxygen Generator Product Portfolios and Specifications
- 13.10.3 Spantech Engineers Cryogenic Oxygen Generator Sales, Revenue, Price and Gross Margin (2019-2024)
 - 13.10.4 Spantech Engineers Main Business Overview
 - 13.10.5 Spantech Engineers Latest Developments

14 RESEARCH FINDINGS AND CONCLUSION



List Of Tables

LIST OF TABLES

- Table 1. Cryogenic Oxygen Generator Annual Sales CAGR by Geographic Region (2019, 2023 & 2030) & (\$ millions)
- Table 2. Cryogenic Oxygen Generator Annual Sales CAGR by Country/Region (2019, 2023 & 2030) & (\$ millions)
- Table 3. Major Players of 0.999
- Table 4. Major Players of 0.9999
- Table 5. Major Players of 0.99999
- Table 6. Global Cryogenic Oxygen Generator Sales by Type (2019-2024) & (Unit)
- Table 7. Global Cryogenic Oxygen Generator Sales Market Share by Type (2019-2024)
- Table 8. Global Cryogenic Oxygen Generator Revenue by Type (2019-2024) & (\$million)
- Table 9. Global Cryogenic Oxygen Generator Revenue Market Share by Type (2019-2024)
- Table 10. Global Cryogenic Oxygen Generator Sale Price by Type (2019-2024) & (K US\$/Unit)
- Table 11. Global Cryogenic Oxygen Generator Sales by Application (2019-2024) & (Unit)
- Table 12. Global Cryogenic Oxygen Generator Sales Market Share by Application (2019-2024)
- Table 13. Global Cryogenic Oxygen Generator Revenue by Application (2019-2024)
- Table 14. Global Cryogenic Oxygen Generator Revenue Market Share by Application (2019-2024)
- Table 15. Global Cryogenic Oxygen Generator Sale Price by Application (2019-2024) & (K US\$/Unit)
- Table 16. Global Cryogenic Oxygen Generator Sales by Company (2019-2024) & (Unit)
- Table 17. Global Cryogenic Oxygen Generator Sales Market Share by Company (2019-2024)
- Table 18. Global Cryogenic Oxygen Generator Revenue by Company (2019-2024) (\$ Millions)
- Table 19. Global Cryogenic Oxygen Generator Revenue Market Share by Company (2019-2024)
- Table 20. Global Cryogenic Oxygen Generator Sale Price by Company (2019-2024) & (K US\$/Unit)
- Table 21. Key Manufacturers Cryogenic Oxygen Generator Producing Area Distribution and Sales Area



- Table 22. Players Cryogenic Oxygen Generator Products Offered
- Table 23. Cryogenic Oxygen Generator Concentration Ratio (CR3, CR5 and CR10) & (2019-2024)
- Table 24. New Products and Potential Entrants
- Table 25. Mergers & Acquisitions, Expansion
- Table 26. Global Cryogenic Oxygen Generator Sales by Geographic Region (2019-2024) & (Unit)
- Table 27. Global Cryogenic Oxygen Generator Sales Market Share Geographic Region (2019-2024)
- Table 28. Global Cryogenic Oxygen Generator Revenue by Geographic Region (2019-2024) & (\$ millions)
- Table 29. Global Cryogenic Oxygen Generator Revenue Market Share by Geographic Region (2019-2024)
- Table 30. Global Cryogenic Oxygen Generator Sales by Country/Region (2019-2024) & (Unit)
- Table 31. Global Cryogenic Oxygen Generator Sales Market Share by Country/Region (2019-2024)
- Table 32. Global Cryogenic Oxygen Generator Revenue by Country/Region (2019-2024) & (\$ millions)
- Table 33. Global Cryogenic Oxygen Generator Revenue Market Share by Country/Region (2019-2024)
- Table 34. Americas Cryogenic Oxygen Generator Sales by Country (2019-2024) & (Unit)
- Table 35. Americas Cryogenic Oxygen Generator Sales Market Share by Country (2019-2024)
- Table 36. Americas Cryogenic Oxygen Generator Revenue by Country (2019-2024) & (\$ Millions)
- Table 37. Americas Cryogenic Oxygen Generator Revenue Market Share by Country (2019-2024)
- Table 38. Americas Cryogenic Oxygen Generator Sales by Type (2019-2024) & (Unit)
- Table 39. Americas Cryogenic Oxygen Generator Sales by Application (2019-2024) & (Unit)
- Table 40. APAC Cryogenic Oxygen Generator Sales by Region (2019-2024) & (Unit)
- Table 41. APAC Cryogenic Oxygen Generator Sales Market Share by Region (2019-2024)
- Table 42. APAC Cryogenic Oxygen Generator Revenue by Region (2019-2024) & (\$ Millions)
- Table 43. APAC Cryogenic Oxygen Generator Revenue Market Share by Region (2019-2024)



- Table 44. APAC Cryogenic Oxygen Generator Sales by Type (2019-2024) & (Unit)
- Table 45. APAC Cryogenic Oxygen Generator Sales by Application (2019-2024) & (Unit)
- Table 46. Europe Cryogenic Oxygen Generator Sales by Country (2019-2024) & (Unit)
- Table 47. Europe Cryogenic Oxygen Generator Sales Market Share by Country (2019-2024)
- Table 48. Europe Cryogenic Oxygen Generator Revenue by Country (2019-2024) & (\$ Millions)
- Table 49. Europe Cryogenic Oxygen Generator Revenue Market Share by Country (2019-2024)
- Table 50. Europe Cryogenic Oxygen Generator Sales by Type (2019-2024) & (Unit)
- Table 51. Europe Cryogenic Oxygen Generator Sales by Application (2019-2024) & (Unit)
- Table 52. Middle East & Africa Cryogenic Oxygen Generator Sales by Country (2019-2024) & (Unit)
- Table 53. Middle East & Africa Cryogenic Oxygen Generator Sales Market Share by Country (2019-2024)
- Table 54. Middle East & Africa Cryogenic Oxygen Generator Revenue by Country (2019-2024) & (\$ Millions)
- Table 55. Middle East & Africa Cryogenic Oxygen Generator Revenue Market Share by Country (2019-2024)
- Table 56. Middle East & Africa Cryogenic Oxygen Generator Sales by Type (2019-2024) & (Unit)
- Table 57. Middle East & Africa Cryogenic Oxygen Generator Sales by Application (2019-2024) & (Unit)
- Table 58. Key Market Drivers & Growth Opportunities of Cryogenic Oxygen Generator
- Table 59. Key Market Challenges & Risks of Cryogenic Oxygen Generator
- Table 60. Key Industry Trends of Cryogenic Oxygen Generator
- Table 61. Cryogenic Oxygen Generator Raw Material
- Table 62. Key Suppliers of Raw Materials
- Table 63. Cryogenic Oxygen Generator Distributors List
- Table 64. Cryogenic Oxygen Generator Customer List
- Table 65. Global Cryogenic Oxygen Generator Sales Forecast by Region (2025-2030) & (Unit)
- Table 66. Global Cryogenic Oxygen Generator Revenue Forecast by Region (2025-2030) & (\$ millions)
- Table 67. Americas Cryogenic Oxygen Generator Sales Forecast by Country (2025-2030) & (Unit)
- Table 68. Americas Cryogenic Oxygen Generator Revenue Forecast by Country



(2025-2030) & (\$ millions)

Table 69. APAC Cryogenic Oxygen Generator Sales Forecast by Region (2025-2030) & (Unit)

Table 70. APAC Cryogenic Oxygen Generator Revenue Forecast by Region (2025-2030) & (\$ millions)

Table 71. Europe Cryogenic Oxygen Generator Sales Forecast by Country (2025-2030) & (Unit)

Table 72. Europe Cryogenic Oxygen Generator Revenue Forecast by Country (2025-2030) & (\$ millions)

Table 73. Middle East & Africa Cryogenic Oxygen Generator Sales Forecast by Country (2025-2030) & (Unit)

Table 74. Middle East & Africa Cryogenic Oxygen Generator Revenue Forecast by Country (2025-2030) & (\$ millions)

Table 75. Global Cryogenic Oxygen Generator Sales Forecast by Type (2025-2030) & (Unit)

Table 76. Global Cryogenic Oxygen Generator Revenue Forecast by Type (2025-2030) & (\$ Millions)

Table 77. Global Cryogenic Oxygen Generator Sales Forecast by Application (2025-2030) & (Unit)

Table 78. Global Cryogenic Oxygen Generator Revenue Forecast by Application (2025-2030) & (\$ Millions)

Table 79. Oxywise Basic Information, Cryogenic Oxygen Generator Manufacturing Base, Sales Area and Its Competitors

Table 80. Oxywise Cryogenic Oxygen Generator Product Portfolios and Specifications

Table 81. Oxywise Cryogenic Oxygen Generator Sales (Unit), Revenue (\$ Million),

Price (K US\$/Unit) and Gross Margin (2019-2024)

Table 82. Oxywise Main Business

Table 83. Oxywise Latest Developments

Table 84. Pacific Consolidated Industries Basic Information, Cryogenic Oxygen

Generator Manufacturing Base, Sales Area and Its Competitors

Table 85. Pacific Consolidated Industries Cryogenic Oxygen Generator Product Portfolios and Specifications

Table 86. Pacific Consolidated Industries Cryogenic Oxygen Generator Sales (Unit),

Revenue (\$ Million), Price (K US\$/Unit) and Gross Margin (2019-2024)

Table 87. Pacific Consolidated Industries Main Business

Table 88. Pacific Consolidated Industries Latest Developments

Table 89. Air Products Basic Information, Cryogenic Oxygen Generator Manufacturing

Base, Sales Area and Its Competitors

Table 90. Air Products Cryogenic Oxygen Generator Product Portfolios and



Specifications

Table 91. Air Products Cryogenic Oxygen Generator Sales (Unit), Revenue (\$ Million),

Price (K US\$/Unit) and Gross Margin (2019-2024)

Table 92. Air Products Main Business

Table 93. Air Products Latest Developments

Table 94. Hi-Tech Basic Information, Cryogenic Oxygen Generator Manufacturing Base,

Sales Area and Its Competitors

Table 95. Hi-Tech Cryogenic Oxygen Generator Product Portfolios and Specifications

Table 96. Hi-Tech Cryogenic Oxygen Generator Sales (Unit), Revenue (\$ Million), Price

(K US\$/Unit) and Gross Margin (2019-2024)

Table 97. Hi-Tech Main Business

Table 98. Hi-Tech Latest Developments

Table 99. Air Liquide Basic Information, Cryogenic Oxygen Generator Manufacturing

Base, Sales Area and Its Competitors

Table 100. Air Liquide Cryogenic Oxygen Generator Product Portfolios and

Specifications

Table 101. Air Liquide Cryogenic Oxygen Generator Sales (Unit), Revenue (\$ Million),

Price (K US\$/Unit) and Gross Margin (2019-2024)

Table 102. Air Liquide Main Business

Table 103. Air Liquide Latest Developments

Table 104. Nikkiso Basic Information, Cryogenic Oxygen Generator Manufacturing

Base, Sales Area and Its Competitors

Table 105. Nikkiso Cryogenic Oxygen Generator Product Portfolios and Specifications

Table 106. Nikkiso Cryogenic Oxygen Generator Sales (Unit), Revenue (\$ Million),

Price (K US\$/Unit) and Gross Margin (2019-2024)

Table 107. Nikkiso Main Business

Table 108. Nikkiso Latest Developments

Table 109. Advanced Gas Technologies Basic Information, Cryogenic Oxygen

Generator Manufacturing Base, Sales Area and Its Competitors

Table 110. Advanced Gas Technologies Cryogenic Oxygen Generator Product

Portfolios and Specifications

Table 111. Advanced Gas Technologies Cryogenic Oxygen Generator Sales (Unit),

Revenue (\$ Million), Price (K US\$/Unit) and Gross Margin (2019-2024)

Table 112. Advanced Gas Technologies Main Business

Table 113. Advanced Gas Technologies Latest Developments

Table 114. Zeochem Basic Information, Cryogenic Oxygen Generator Manufacturing

Base, Sales Area and Its Competitors

Table 115. Zeochem Cryogenic Oxygen Generator Product Portfolios and

Specifications



Table 116. Zeochem Cryogenic Oxygen Generator Sales (Unit), Revenue (\$ Million),

Price (K US\$/Unit) and Gross Margin (2019-2024)

Table 117. Zeochem Main Business

Table 118. Zeochem Latest Developments

Table 119. SIAM INTERCORP Basic Information, Cryogenic Oxygen Generator

Manufacturing Base, Sales Area and Its Competitors

Table 120. SIAM INTERCORP Cryogenic Oxygen Generator Product Portfolios and Specifications

Table 121. SIAM INTERCORP Cryogenic Oxygen Generator Sales (Unit), Revenue (\$

Million), Price (K US\$/Unit) and Gross Margin (2019-2024)

Table 122. SIAM INTERCORP Main Business

Table 123. SIAM INTERCORP Latest Developments

Table 124. Spantech Engineers Basic Information, Cryogenic Oxygen Generator

Manufacturing Base, Sales Area and Its Competitors

Table 125. Spantech Engineers Cryogenic Oxygen Generator Product Portfolios and

Specifications

Table 126. Spantech Engineers Cryogenic Oxygen Generator Sales (Unit), Revenue (\$

Million), Price (K US\$/Unit) and Gross Margin (2019-2024)

Table 127. Spantech Engineers Main Business

Table 128. Spantech Engineers Latest Developments



List Of Figures

LIST OF FIGURES

- Figure 1. Picture of Cryogenic Oxygen Generator
- Figure 2. Cryogenic Oxygen Generator Report Years Considered
- Figure 3. Research Objectives
- Figure 4. Research Methodology
- Figure 5. Research Process and Data Source
- Figure 6. Global Cryogenic Oxygen Generator Sales Growth Rate 2019-2030 (Unit)
- Figure 7. Global Cryogenic Oxygen Generator Revenue Growth Rate 2019-2030 (\$ Millions)
- Figure 8. Cryogenic Oxygen Generator Sales by Region (2019, 2023 & 2030) & (\$ Millions)
- Figure 9. Product Picture of 0.999
- Figure 10. Product Picture of 0.9999
- Figure 11. Product Picture of 0.99999
- Figure 12. Global Cryogenic Oxygen Generator Sales Market Share by Type in 2023
- Figure 13. Global Cryogenic Oxygen Generator Revenue Market Share by Type (2019-2024)
- Figure 14. Cryogenic Oxygen Generator Consumed in Industrial Oxygen
- Figure 15. Global Cryogenic Oxygen Generator Market: Industrial Oxygen (2019-2024) & (Unit)
- Figure 16. Cryogenic Oxygen Generator Consumed in Medical Oxygen
- Figure 17. Global Cryogenic Oxygen Generator Market: Medical Oxygen (2019-2024) & (Unit)
- Figure 18. Global Cryogenic Oxygen Generator Sales Market Share by Application (2023)
- Figure 19. Global Cryogenic Oxygen Generator Revenue Market Share by Application in 2023
- Figure 20. Cryogenic Oxygen Generator Sales Market by Company in 2023 (Unit)
- Figure 21. Global Cryogenic Oxygen Generator Sales Market Share by Company in 2023
- Figure 22. Cryogenic Oxygen Generator Revenue Market by Company in 2023 (\$ Million)
- Figure 23. Global Cryogenic Oxygen Generator Revenue Market Share by Company in 2023
- Figure 24. Global Cryogenic Oxygen Generator Sales Market Share by Geographic Region (2019-2024)



- Figure 25. Global Cryogenic Oxygen Generator Revenue Market Share by Geographic Region in 2023
- Figure 26. Americas Cryogenic Oxygen Generator Sales 2019-2024 (Unit)
- Figure 27. Americas Cryogenic Oxygen Generator Revenue 2019-2024 (\$ Millions)
- Figure 28. APAC Cryogenic Oxygen Generator Sales 2019-2024 (Unit)
- Figure 29. APAC Cryogenic Oxygen Generator Revenue 2019-2024 (\$ Millions)
- Figure 30. Europe Cryogenic Oxygen Generator Sales 2019-2024 (Unit)
- Figure 31. Europe Cryogenic Oxygen Generator Revenue 2019-2024 (\$ Millions)
- Figure 32. Middle East & Africa Cryogenic Oxygen Generator Sales 2019-2024 (Unit)
- Figure 33. Middle East & Africa Cryogenic Oxygen Generator Revenue 2019-2024 (\$ Millions)
- Figure 34. Americas Cryogenic Oxygen Generator Sales Market Share by Country in 2023
- Figure 35. Americas Cryogenic Oxygen Generator Revenue Market Share by Country in 2023
- Figure 36. Americas Cryogenic Oxygen Generator Sales Market Share by Type (2019-2024)
- Figure 37. Americas Cryogenic Oxygen Generator Sales Market Share by Application (2019-2024)
- Figure 38. United States Cryogenic Oxygen Generator Revenue Growth 2019-2024 (\$ Millions)
- Figure 39. Canada Cryogenic Oxygen Generator Revenue Growth 2019-2024 (\$ Millions)
- Figure 40. Mexico Cryogenic Oxygen Generator Revenue Growth 2019-2024 (\$ Millions)
- Figure 41. Brazil Cryogenic Oxygen Generator Revenue Growth 2019-2024 (\$ Millions)
- Figure 42. APAC Cryogenic Oxygen Generator Sales Market Share by Region in 2023
- Figure 43. APAC Cryogenic Oxygen Generator Revenue Market Share by Regions in 2023
- Figure 44. APAC Cryogenic Oxygen Generator Sales Market Share by Type (2019-2024)
- Figure 45. APAC Cryogenic Oxygen Generator Sales Market Share by Application (2019-2024)
- Figure 46. China Cryogenic Oxygen Generator Revenue Growth 2019-2024 (\$ Millions)
- Figure 47. Japan Cryogenic Oxygen Generator Revenue Growth 2019-2024 (\$ Millions)
- Figure 48. South Korea Cryogenic Oxygen Generator Revenue Growth 2019-2024 (\$ Millions)
- Figure 49. Southeast Asia Cryogenic Oxygen Generator Revenue Growth 2019-2024 (\$ Millions)



- Figure 50. India Cryogenic Oxygen Generator Revenue Growth 2019-2024 (\$ Millions)
- Figure 51. Australia Cryogenic Oxygen Generator Revenue Growth 2019-2024 (\$ Millions)
- Figure 52. China Taiwan Cryogenic Oxygen Generator Revenue Growth 2019-2024 (\$ Millions)
- Figure 53. Europe Cryogenic Oxygen Generator Sales Market Share by Country in 2023
- Figure 54. Europe Cryogenic Oxygen Generator Revenue Market Share by Country in 2023
- Figure 55. Europe Cryogenic Oxygen Generator Sales Market Share by Type (2019-2024)
- Figure 56. Europe Cryogenic Oxygen Generator Sales Market Share by Application (2019-2024)
- Figure 57. Germany Cryogenic Oxygen Generator Revenue Growth 2019-2024 (\$ Millions)
- Figure 58. France Cryogenic Oxygen Generator Revenue Growth 2019-2024 (\$ Millions)
- Figure 59. UK Cryogenic Oxygen Generator Revenue Growth 2019-2024 (\$ Millions)
- Figure 60. Italy Cryogenic Oxygen Generator Revenue Growth 2019-2024 (\$ Millions)
- Figure 61. Russia Cryogenic Oxygen Generator Revenue Growth 2019-2024 (\$ Millions)
- Figure 62. Middle East & Africa Cryogenic Oxygen Generator Sales Market Share by Country in 2023
- Figure 63. Middle East & Africa Cryogenic Oxygen Generator Revenue Market Share by Country in 2023
- Figure 64. Middle East & Africa Cryogenic Oxygen Generator Sales Market Share by Type (2019-2024)
- Figure 65. Middle East & Africa Cryogenic Oxygen Generator Sales Market Share by Application (2019-2024)
- Figure 66. Egypt Cryogenic Oxygen Generator Revenue Growth 2019-2024 (\$ Millions)
- Figure 67. South Africa Cryogenic Oxygen Generator Revenue Growth 2019-2024 (\$ Millions)
- Figure 68. Israel Cryogenic Oxygen Generator Revenue Growth 2019-2024 (\$ Millions)
- Figure 69. Turkey Cryogenic Oxygen Generator Revenue Growth 2019-2024 (\$ Millions)
- Figure 70. GCC Country Cryogenic Oxygen Generator Revenue Growth 2019-2024 (\$ Millions)
- Figure 71. Manufacturing Cost Structure Analysis of Cryogenic Oxygen Generator in 2023



Figure 72. Manufacturing Process Analysis of Cryogenic Oxygen Generator

Figure 73. Industry Chain Structure of Cryogenic Oxygen Generator

Figure 74. Channels of Distribution

Figure 75. Global Cryogenic Oxygen Generator Sales Market Forecast by Region (2025-2030)

Figure 76. Global Cryogenic Oxygen Generator Revenue Market Share Forecast by Region (2025-2030)

Figure 77. Global Cryogenic Oxygen Generator Sales Market Share Forecast by Type (2025-2030)

Figure 78. Global Cryogenic Oxygen Generator Revenue Market Share Forecast by Type (2025-2030)

Figure 79. Global Cryogenic Oxygen Generator Sales Market Share Forecast by Application (2025-2030)

Figure 80. Global Cryogenic Oxygen Generator Revenue Market Share Forecast by Application (2025-2030)



I would like to order

Product name: Global Cryogenic Oxygen Generator Market Growth 2024-2030

Product link: https://marketpublishers.com/r/G0DD8DBB5925EN.html

Price: US\$ 3,660.00 (Single User License / Electronic Delivery)

If you want to order Corporate License or Hard Copy, please, contact our Customer

Service:

info@marketpublishers.com

Payment

To pay by Credit Card (Visa, MasterCard, American Express, PayPal), please, click button on product page https://marketpublishers.com/r/G0DD8DBB5925EN.html

To pay by Wire Transfer, please, fill in your contact details in the form below:

First name:	
Last name:	
Email:	
Company:	
Address:	
City:	
Zip code:	
Country:	
Tel:	
Fax:	
Your message:	
	**All fields are required
	Custumer signature

Please, note that by ordering from marketpublishers.com you are agreeing to our Terms & Conditions at https://marketpublishers.com/docs/terms.html

To place an order via fax simply print this form, fill in the information below and fax the completed form to +44 20 7900 3970