

Global Cruise Ship Luxury Floor Market Growth 2024-2030

https://marketpublishers.com/r/G223A0F7EA23EN.html

Date: June 2024

Pages: 113

Price: US\$ 3,660.00 (Single User License)

ID: G223A0F7EA23EN

Abstracts

The report requires updating with new data and is sent in 48 hours after order is placed.

According to our LPI (LP Information) latest study, the global Cruise Ship Luxury Floor market size was valued at US\$ million in 2023. With growing demand in downstream market, the Cruise Ship Luxury Floor is forecast to a readjusted size of US\$ million by 2030 with a CAGR of % during review period.

The research report highlights the growth potential of the global Cruise Ship Luxury Floor market. Cruise Ship Luxury Floor are expected to show stable growth in the future market. However, product differentiation, reducing costs, and supply chain optimization remain crucial for the widespread adoption of Cruise Ship Luxury Floor. Market players need to invest in research and development, forge strategic partnerships, and align their offerings with evolving consumer preferences to capitalize on the immense opportunities presented by the Cruise Ship Luxury Floor market.

Key Features:

The report on Cruise Ship Luxury Floor market reflects various aspects and provide valuable insights into the industry.

Market Size and Growth: The research report provide an overview of the current size and growth of the Cruise Ship Luxury Floor market. It may include historical data, market segmentation by Type (e.g., Crystal Surface, Embossed Surface), and regional breakdowns.

Market Drivers and Challenges: The report can identify and analyse the factors driving



the growth of the Cruise Ship Luxury Floor market, such as government regulations, environmental concerns, technological advancements, and changing consumer preferences. It can also highlight the challenges faced by the industry, including infrastructure limitations, range anxiety, and high upfront costs.

Competitive Landscape: The research report provides analysis of the competitive landscape within the Cruise Ship Luxury Floor market. It includes profiles of key players, their market share, strategies, and product offerings. The report can also highlight emerging players and their potential impact on the market.

Technological Developments: The research report can delve into the latest technological developments in the Cruise Ship Luxury Floor industry. This include advancements in Cruise Ship Luxury Floor technology, Cruise Ship Luxury Floor new entrants, Cruise Ship Luxury Floor new investment, and other innovations that are shaping the future of Cruise Ship Luxury Floor.

Downstream Procumbent Preference: The report can shed light on customer procumbent behaviour and adoption trends in the Cruise Ship Luxury Floor market. It includes factors influencing customer 'purchasing decisions, preferences for Cruise Ship Luxury Floor product.

Government Policies and Incentives: The research report analyse the impact of government policies and incentives on the Cruise Ship Luxury Floor market. This may include an assessment of regulatory frameworks, subsidies, tax incentives, and other measures aimed at promoting Cruise Ship Luxury Floor market. The report also evaluates the effectiveness of these policies in driving market growth.

Environmental Impact and Sustainability: The research report assess the environmental impact and sustainability aspects of the Cruise Ship Luxury Floor market.

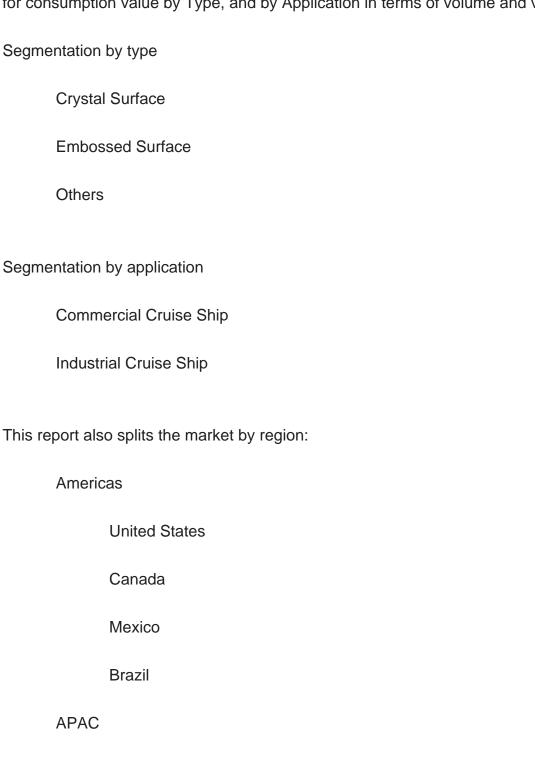
Market Forecasts and Future Outlook: Based on the analysis conducted, the research report provide market forecasts and outlook for the Cruise Ship Luxury Floor industry. This includes projections of market size, growth rates, regional trends, and predictions on technological advancements and policy developments.

Recommendations and Opportunities: The report conclude with recommendations for industry stakeholders, policymakers, and investors. It highlights potential opportunities for market players to capitalize on emerging trends, overcome challenges, and contribute to the growth and development of the Cruise Ship Luxury Floor market.



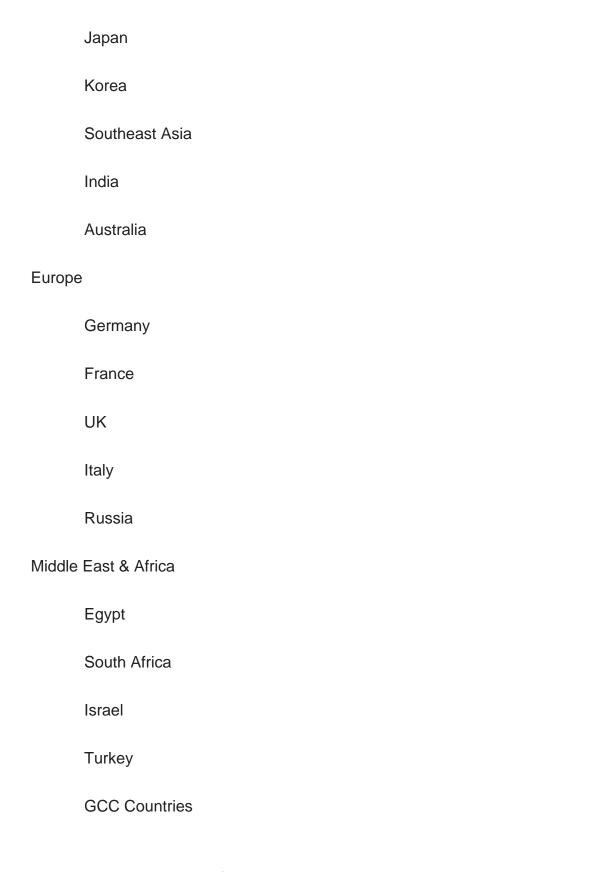
Market Segmentation:

Cruise Ship Luxury Floor market is split by Type and by Application. For the period 2019-2030, the growth among segments provides accurate calculations and forecasts for consumption value by Type, and by Application in terms of volume and value.



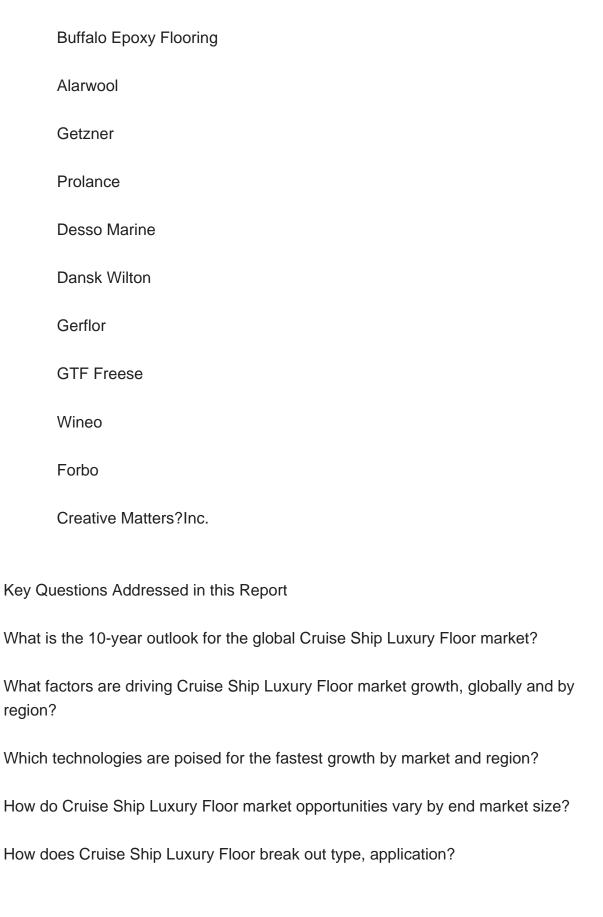
China





The below companies that are profiled have been selected based on inputs gathered from primary experts and analyzing the company's coverage, product portfolio, its market penetration.







Contents

1 SCOPE OF THE REPORT

- 1.1 Market Introduction
- 1.2 Years Considered
- 1.3 Research Objectives
- 1.4 Market Research Methodology
- 1.5 Research Process and Data Source
- 1.6 Economic Indicators
- 1.7 Currency Considered
- 1.8 Market Estimation Caveats

2 EXECUTIVE SUMMARY

- 2.1 World Market Overview
 - 2.1.1 Global Cruise Ship Luxury Floor Annual Sales 2019-2030
- 2.1.2 World Current & Future Analysis for Cruise Ship Luxury Floor by Geographic Region, 2019, 2023 & 2030
- 2.1.3 World Current & Future Analysis for Cruise Ship Luxury Floor by Country/Region, 2019, 2023 & 2030
- 2.2 Cruise Ship Luxury Floor Segment by Type
 - 2.2.1 Crystal Surface
 - 2.2.2 Embossed Surface
 - 2.2.3 Others
- 2.3 Cruise Ship Luxury Floor Sales by Type
 - 2.3.1 Global Cruise Ship Luxury Floor Sales Market Share by Type (2019-2024)
- 2.3.2 Global Cruise Ship Luxury Floor Revenue and Market Share by Type (2019-2024)
 - 2.3.3 Global Cruise Ship Luxury Floor Sale Price by Type (2019-2024)
- 2.4 Cruise Ship Luxury Floor Segment by Application
 - 2.4.1 Commercial Cruise Ship
 - 2.4.2 Industrial Cruise Ship
- 2.5 Cruise Ship Luxury Floor Sales by Application
 - 2.5.1 Global Cruise Ship Luxury Floor Sale Market Share by Application (2019-2024)
- 2.5.2 Global Cruise Ship Luxury Floor Revenue and Market Share by Application (2019-2024)
 - 2.5.3 Global Cruise Ship Luxury Floor Sale Price by Application (2019-2024)



3 GLOBAL CRUISE SHIP LUXURY FLOOR BY COMPANY

- 3.1 Global Cruise Ship Luxury Floor Breakdown Data by Company
 - 3.1.1 Global Cruise Ship Luxury Floor Annual Sales by Company (2019-2024)
- 3.1.2 Global Cruise Ship Luxury Floor Sales Market Share by Company (2019-2024)
- 3.2 Global Cruise Ship Luxury Floor Annual Revenue by Company (2019-2024)
 - 3.2.1 Global Cruise Ship Luxury Floor Revenue by Company (2019-2024)
- 3.2.2 Global Cruise Ship Luxury Floor Revenue Market Share by Company (2019-2024)
- 3.3 Global Cruise Ship Luxury Floor Sale Price by Company
- 3.4 Key Manufacturers Cruise Ship Luxury Floor Producing Area Distribution, Sales Area, Product Type
 - 3.4.1 Key Manufacturers Cruise Ship Luxury Floor Product Location Distribution
 - 3.4.2 Players Cruise Ship Luxury Floor Products Offered
- 3.5 Market Concentration Rate Analysis
 - 3.5.1 Competition Landscape Analysis
 - 3.5.2 Concentration Ratio (CR3, CR5 and CR10) & (2019-2024)
- 3.6 New Products and Potential Entrants
- 3.7 Mergers & Acquisitions, Expansion

4 WORLD HISTORIC REVIEW FOR CRUISE SHIP LUXURY FLOOR BY GEOGRAPHIC REGION

- 4.1 World Historic Cruise Ship Luxury Floor Market Size by Geographic Region (2019-2024)
- 4.1.1 Global Cruise Ship Luxury Floor Annual Sales by Geographic Region (2019-2024)
- 4.1.2 Global Cruise Ship Luxury Floor Annual Revenue by Geographic Region (2019-2024)
- 4.2 World Historic Cruise Ship Luxury Floor Market Size by Country/Region (2019-2024)
 - 4.2.1 Global Cruise Ship Luxury Floor Annual Sales by Country/Region (2019-2024)
- 4.2.2 Global Cruise Ship Luxury Floor Annual Revenue by Country/Region (2019-2024)
- 4.3 Americas Cruise Ship Luxury Floor Sales Growth
- 4.4 APAC Cruise Ship Luxury Floor Sales Growth
- 4.5 Europe Cruise Ship Luxury Floor Sales Growth
- 4.6 Middle East & Africa Cruise Ship Luxury Floor Sales Growth



5 AMERICAS

- 5.1 Americas Cruise Ship Luxury Floor Sales by Country
 - 5.1.1 Americas Cruise Ship Luxury Floor Sales by Country (2019-2024)
 - 5.1.2 Americas Cruise Ship Luxury Floor Revenue by Country (2019-2024)
- 5.2 Americas Cruise Ship Luxury Floor Sales by Type
- 5.3 Americas Cruise Ship Luxury Floor Sales by Application
- 5.4 United States
- 5.5 Canada
- 5.6 Mexico
- 5.7 Brazil

6 APAC

- 6.1 APAC Cruise Ship Luxury Floor Sales by Region
 - 6.1.1 APAC Cruise Ship Luxury Floor Sales by Region (2019-2024)
 - 6.1.2 APAC Cruise Ship Luxury Floor Revenue by Region (2019-2024)
- 6.2 APAC Cruise Ship Luxury Floor Sales by Type
- 6.3 APAC Cruise Ship Luxury Floor Sales by Application
- 6.4 China
- 6.5 Japan
- 6.6 South Korea
- 6.7 Southeast Asia
- 6.8 India
- 6.9 Australia
- 6.10 China Taiwan

7 EUROPE

- 7.1 Europe Cruise Ship Luxury Floor by Country
 - 7.1.1 Europe Cruise Ship Luxury Floor Sales by Country (2019-2024)
 - 7.1.2 Europe Cruise Ship Luxury Floor Revenue by Country (2019-2024)
- 7.2 Europe Cruise Ship Luxury Floor Sales by Type
- 7.3 Europe Cruise Ship Luxury Floor Sales by Application
- 7.4 Germany
- 7.5 France
- 7.6 UK
- 7.7 Italy
- 7.8 Russia



8 MIDDLE EAST & AFRICA

- 8.1 Middle East & Africa Cruise Ship Luxury Floor by Country
 - 8.1.1 Middle East & Africa Cruise Ship Luxury Floor Sales by Country (2019-2024)
 - 8.1.2 Middle East & Africa Cruise Ship Luxury Floor Revenue by Country (2019-2024)
- 8.2 Middle East & Africa Cruise Ship Luxury Floor Sales by Type
- 8.3 Middle East & Africa Cruise Ship Luxury Floor Sales by Application
- 8.4 Egypt
- 8.5 South Africa
- 8.6 Israel
- 8.7 Turkey
- 8.8 GCC Countries

9 MARKET DRIVERS, CHALLENGES AND TRENDS

- 9.1 Market Drivers & Growth Opportunities
- 9.2 Market Challenges & Risks
- 9.3 Industry Trends

10 MANUFACTURING COST STRUCTURE ANALYSIS

- 10.1 Raw Material and Suppliers
- 10.2 Manufacturing Cost Structure Analysis of Cruise Ship Luxury Floor
- 10.3 Manufacturing Process Analysis of Cruise Ship Luxury Floor
- 10.4 Industry Chain Structure of Cruise Ship Luxury Floor

11 MARKETING, DISTRIBUTORS AND CUSTOMER

- 11.1 Sales Channel
 - 11.1.1 Direct Channels
- 11.1.2 Indirect Channels
- 11.2 Cruise Ship Luxury Floor Distributors
- 11.3 Cruise Ship Luxury Floor Customer

12 WORLD FORECAST REVIEW FOR CRUISE SHIP LUXURY FLOOR BY GEOGRAPHIC REGION

12.1 Global Cruise Ship Luxury Floor Market Size Forecast by Region



- 12.1.1 Global Cruise Ship Luxury Floor Forecast by Region (2025-2030)
- 12.1.2 Global Cruise Ship Luxury Floor Annual Revenue Forecast by Region (2025-2030)
- 12.2 Americas Forecast by Country
- 12.3 APAC Forecast by Region
- 12.4 Europe Forecast by Country
- 12.5 Middle East & Africa Forecast by Country
- 12.6 Global Cruise Ship Luxury Floor Forecast by Type
- 12.7 Global Cruise Ship Luxury Floor Forecast by Application

13 KEY PLAYERS ANALYSIS

- 13.1 Buffalo Epoxy Flooring
 - 13.1.1 Buffalo Epoxy Flooring Company Information
- 13.1.2 Buffalo Epoxy Flooring Cruise Ship Luxury Floor Product Portfolios and Specifications
- 13.1.3 Buffalo Epoxy Flooring Cruise Ship Luxury Floor Sales, Revenue, Price and Gross Margin (2019-2024)
 - 13.1.4 Buffalo Epoxy Flooring Main Business Overview
 - 13.1.5 Buffalo Epoxy Flooring Latest Developments
- 13.2 Alarwool
 - 13.2.1 Alarwool Company Information
 - 13.2.2 Alarwool Cruise Ship Luxury Floor Product Portfolios and Specifications
- 13.2.3 Alarwool Cruise Ship Luxury Floor Sales, Revenue, Price and Gross Margin (2019-2024)
 - 13.2.4 Alarwool Main Business Overview
 - 13.2.5 Alarwool Latest Developments
- 13.3 Getzner
 - 13.3.1 Getzner Company Information
 - 13.3.2 Getzner Cruise Ship Luxury Floor Product Portfolios and Specifications
- 13.3.3 Getzner Cruise Ship Luxury Floor Sales, Revenue, Price and Gross Margin (2019-2024)
 - 13.3.4 Getzner Main Business Overview
 - 13.3.5 Getzner Latest Developments
- 13.4 Prolance
 - 13.4.1 Prolance Company Information
 - 13.4.2 Prolance Cruise Ship Luxury Floor Product Portfolios and Specifications
- 13.4.3 Prolance Cruise Ship Luxury Floor Sales, Revenue, Price and Gross Margin (2019-2024)



- 13.4.4 Prolance Main Business Overview
- 13.4.5 Prolance Latest Developments
- 13.5 Desso Marine
 - 13.5.1 Desso Marine Company Information
 - 13.5.2 Desso Marine Cruise Ship Luxury Floor Product Portfolios and Specifications
- 13.5.3 Desso Marine Cruise Ship Luxury Floor Sales, Revenue, Price and Gross Margin (2019-2024)
 - 13.5.4 Desso Marine Main Business Overview
 - 13.5.5 Desso Marine Latest Developments
- 13.6 Dansk Wilton
 - 13.6.1 Dansk Wilton Company Information
 - 13.6.2 Dansk Wilton Cruise Ship Luxury Floor Product Portfolios and Specifications
- 13.6.3 Dansk Wilton Cruise Ship Luxury Floor Sales, Revenue, Price and Gross Margin (2019-2024)
 - 13.6.4 Dansk Wilton Main Business Overview
 - 13.6.5 Dansk Wilton Latest Developments
- 13.7 Gerflor
 - 13.7.1 Gerflor Company Information
 - 13.7.2 Gerflor Cruise Ship Luxury Floor Product Portfolios and Specifications
- 13.7.3 Gerflor Cruise Ship Luxury Floor Sales, Revenue, Price and Gross Margin (2019-2024)
 - 13.7.4 Gerflor Main Business Overview
 - 13.7.5 Gerflor Latest Developments
- 13.8 GTF Freese
 - 13.8.1 GTF Freese Company Information
 - 13.8.2 GTF Freese Cruise Ship Luxury Floor Product Portfolios and Specifications
- 13.8.3 GTF Freese Cruise Ship Luxury Floor Sales, Revenue, Price and Gross Margin (2019-2024)
 - 13.8.4 GTF Freese Main Business Overview
 - 13.8.5 GTF Freese Latest Developments
- 13.9 Wineo
 - 13.9.1 Wineo Company Information
 - 13.9.2 Wineo Cruise Ship Luxury Floor Product Portfolios and Specifications
- 13.9.3 Wineo Cruise Ship Luxury Floor Sales, Revenue, Price and Gross Margin (2019-2024)
 - 13.9.4 Wineo Main Business Overview
 - 13.9.5 Wineo Latest Developments
- 13.10 Forbo
 - 13.10.1 Forbo Company Information



- 13.10.2 Forbo Cruise Ship Luxury Floor Product Portfolios and Specifications
- 13.10.3 Forbo Cruise Ship Luxury Floor Sales, Revenue, Price and Gross Margin (2019-2024)
 - 13.10.4 Forbo Main Business Overview
 - 13.10.5 Forbo Latest Developments
- 13.11 Creative Matters?Inc.
 - 13.11.1 Creative Matters?Inc. Company Information
- 13.11.2 Creative Matters?Inc. Cruise Ship Luxury Floor Product Portfolios and Specifications
- 13.11.3 Creative Matters?Inc. Cruise Ship Luxury Floor Sales, Revenue, Price and Gross Margin (2019-2024)
 - 13.11.4 Creative Matters?Inc. Main Business Overview
 - 13.11.5 Creative Matters?Inc. Latest Developments

14 RESEARCH FINDINGS AND CONCLUSION



List Of Tables

LIST OF TABLES

- Table 1. Cruise Ship Luxury Floor Annual Sales CAGR by Geographic Region (2019, 2023 & 2030) & (\$ millions)
- Table 2. Cruise Ship Luxury Floor Annual Sales CAGR by Country/Region (2019, 2023 & 2030) & (\$ millions)
- Table 3. Major Players of Crystal Surface
- Table 4. Major Players of Embossed Surface
- Table 5. Major Players of Others
- Table 6. Global Cruise Ship Luxury Floor Sales by Type (2019-2024) & (K Sqm)
- Table 7. Global Cruise Ship Luxury Floor Sales Market Share by Type (2019-2024)
- Table 8. Global Cruise Ship Luxury Floor Revenue by Type (2019-2024) & (\$ million)
- Table 9. Global Cruise Ship Luxury Floor Revenue Market Share by Type (2019-2024)
- Table 10. Global Cruise Ship Luxury Floor Sale Price by Type (2019-2024) & (US\$/Sqm)
- Table 11. Global Cruise Ship Luxury Floor Sales by Application (2019-2024) & (K Sqm)
- Table 12. Global Cruise Ship Luxury Floor Sales Market Share by Application (2019-2024)
- Table 13. Global Cruise Ship Luxury Floor Revenue by Application (2019-2024)
- Table 14. Global Cruise Ship Luxury Floor Revenue Market Share by Application (2019-2024)
- Table 15. Global Cruise Ship Luxury Floor Sale Price by Application (2019-2024) & (US\$/Sqm)
- Table 16. Global Cruise Ship Luxury Floor Sales by Company (2019-2024) & (K Sqm)
- Table 17. Global Cruise Ship Luxury Floor Sales Market Share by Company (2019-2024)
- Table 18. Global Cruise Ship Luxury Floor Revenue by Company (2019-2024) (\$ Millions)
- Table 19. Global Cruise Ship Luxury Floor Revenue Market Share by Company (2019-2024)
- Table 20. Global Cruise Ship Luxury Floor Sale Price by Company (2019-2024) & (US\$/Sgm)
- Table 21. Key Manufacturers Cruise Ship Luxury Floor Producing Area Distribution and Sales Area
- Table 22. Players Cruise Ship Luxury Floor Products Offered
- Table 23. Cruise Ship Luxury Floor Concentration Ratio (CR3, CR5 and CR10) & (2019-2024)



- Table 24. New Products and Potential Entrants
- Table 25. Mergers & Acquisitions, Expansion
- Table 26. Global Cruise Ship Luxury Floor Sales by Geographic Region (2019-2024) & (K Sqm)
- Table 27. Global Cruise Ship Luxury Floor Sales Market Share Geographic Region (2019-2024)
- Table 28. Global Cruise Ship Luxury Floor Revenue by Geographic Region (2019-2024) & (\$ millions)
- Table 29. Global Cruise Ship Luxury Floor Revenue Market Share by Geographic Region (2019-2024)
- Table 30. Global Cruise Ship Luxury Floor Sales by Country/Region (2019-2024) & (K Sqm)
- Table 31. Global Cruise Ship Luxury Floor Sales Market Share by Country/Region (2019-2024)
- Table 32. Global Cruise Ship Luxury Floor Revenue by Country/Region (2019-2024) & (\$ millions)
- Table 33. Global Cruise Ship Luxury Floor Revenue Market Share by Country/Region (2019-2024)
- Table 34. Americas Cruise Ship Luxury Floor Sales by Country (2019-2024) & (K Sqm)
- Table 35. Americas Cruise Ship Luxury Floor Sales Market Share by Country (2019-2024)
- Table 36. Americas Cruise Ship Luxury Floor Revenue by Country (2019-2024) & (\$ Millions)
- Table 37. Americas Cruise Ship Luxury Floor Revenue Market Share by Country (2019-2024)
- Table 38. Americas Cruise Ship Luxury Floor Sales by Type (2019-2024) & (K Sqm)
- Table 39. Americas Cruise Ship Luxury Floor Sales by Application (2019-2024) & (K Sqm)
- Table 40. APAC Cruise Ship Luxury Floor Sales by Region (2019-2024) & (K Sqm)
- Table 41. APAC Cruise Ship Luxury Floor Sales Market Share by Region (2019-2024)
- Table 42. APAC Cruise Ship Luxury Floor Revenue by Region (2019-2024) & (\$ Millions)
- Table 43. APAC Cruise Ship Luxury Floor Revenue Market Share by Region (2019-2024)
- Table 44. APAC Cruise Ship Luxury Floor Sales by Type (2019-2024) & (K Sqm)
- Table 45. APAC Cruise Ship Luxury Floor Sales by Application (2019-2024) & (K Sqm)
- Table 46. Europe Cruise Ship Luxury Floor Sales by Country (2019-2024) & (K Sqm)
- Table 47. Europe Cruise Ship Luxury Floor Sales Market Share by Country (2019-2024)
- Table 48. Europe Cruise Ship Luxury Floor Revenue by Country (2019-2024) & (\$



Millions)

- Table 49. Europe Cruise Ship Luxury Floor Revenue Market Share by Country (2019-2024)
- Table 50. Europe Cruise Ship Luxury Floor Sales by Type (2019-2024) & (K Sqm)
- Table 51. Europe Cruise Ship Luxury Floor Sales by Application (2019-2024) & (K Sqm)
- Table 52. Middle East & Africa Cruise Ship Luxury Floor Sales by Country (2019-2024) & (K Sqm)
- Table 53. Middle East & Africa Cruise Ship Luxury Floor Sales Market Share by Country (2019-2024)
- Table 54. Middle East & Africa Cruise Ship Luxury Floor Revenue by Country (2019-2024) & (\$ Millions)
- Table 55. Middle East & Africa Cruise Ship Luxury Floor Revenue Market Share by Country (2019-2024)
- Table 56. Middle East & Africa Cruise Ship Luxury Floor Sales by Type (2019-2024) & (K Sqm)
- Table 57. Middle East & Africa Cruise Ship Luxury Floor Sales by Application (2019-2024) & (K Sqm)
- Table 58. Key Market Drivers & Growth Opportunities of Cruise Ship Luxury Floor
- Table 59. Key Market Challenges & Risks of Cruise Ship Luxury Floor
- Table 60. Key Industry Trends of Cruise Ship Luxury Floor
- Table 61. Cruise Ship Luxury Floor Raw Material
- Table 62. Key Suppliers of Raw Materials
- Table 63. Cruise Ship Luxury Floor Distributors List
- Table 64. Cruise Ship Luxury Floor Customer List
- Table 65. Global Cruise Ship Luxury Floor Sales Forecast by Region (2025-2030) & (K Sqm)
- Table 66. Global Cruise Ship Luxury Floor Revenue Forecast by Region (2025-2030) & (\$ millions)
- Table 67. Americas Cruise Ship Luxury Floor Sales Forecast by Country (2025-2030) & (K Sqm)
- Table 68. Americas Cruise Ship Luxury Floor Revenue Forecast by Country (2025-2030) & (\$ millions)
- Table 69. APAC Cruise Ship Luxury Floor Sales Forecast by Region (2025-2030) & (K Sqm)
- Table 70. APAC Cruise Ship Luxury Floor Revenue Forecast by Region (2025-2030) & (\$ millions)
- Table 71. Europe Cruise Ship Luxury Floor Sales Forecast by Country (2025-2030) & (K Sqm)
- Table 72. Europe Cruise Ship Luxury Floor Revenue Forecast by Country (2025-2030)



& (\$ millions)

Table 73. Middle East & Africa Cruise Ship Luxury Floor Sales Forecast by Country (2025-2030) & (K Sqm)

Table 74. Middle East & Africa Cruise Ship Luxury Floor Revenue Forecast by Country (2025-2030) & (\$ millions)

Table 75. Global Cruise Ship Luxury Floor Sales Forecast by Type (2025-2030) & (K Sqm)

Table 76. Global Cruise Ship Luxury Floor Revenue Forecast by Type (2025-2030) & (\$ Millions)

Table 77. Global Cruise Ship Luxury Floor Sales Forecast by Application (2025-2030) & (K Sqm)

Table 78. Global Cruise Ship Luxury Floor Revenue Forecast by Application (2025-2030) & (\$ Millions)

Table 79. Buffalo Epoxy Flooring Basic Information, Cruise Ship Luxury Floor Manufacturing Base, Sales Area and Its Competitors

Table 80. Buffalo Epoxy Flooring Cruise Ship Luxury Floor Product Portfolios and Specifications

Table 81. Buffalo Epoxy Flooring Cruise Ship Luxury Floor Sales (K Sqm), Revenue (\$ Million), Price (US\$/Sqm) and Gross Margin (2019-2024)

Table 82. Buffalo Epoxy Flooring Main Business

Table 83. Buffalo Epoxy Flooring Latest Developments

Table 84. Alarwool Basic Information, Cruise Ship Luxury Floor Manufacturing Base, Sales Area and Its Competitors

Table 85. Alarwool Cruise Ship Luxury Floor Product Portfolios and Specifications

Table 86. Alarwool Cruise Ship Luxury Floor Sales (K Sqm), Revenue (\$ Million), Price (US\$/Sqm) and Gross Margin (2019-2024)

Table 87. Alarwool Main Business

Table 88. Alarwool Latest Developments

Table 89. Getzner Basic Information, Cruise Ship Luxury Floor Manufacturing Base,

Sales Area and Its Competitors

Table 90. Getzner Cruise Ship Luxury Floor Product Portfolios and Specifications

Table 91. Getzner Cruise Ship Luxury Floor Sales (K Sqm), Revenue (\$ Million), Price (US\$/Sqm) and Gross Margin (2019-2024)

Table 92. Getzner Main Business

Table 93. Getzner Latest Developments

Table 94. Prolance Basic Information, Cruise Ship Luxury Floor Manufacturing Base,

Sales Area and Its Competitors

Table 95. Prolance Cruise Ship Luxury Floor Product Portfolios and Specifications

Table 96. Prolance Cruise Ship Luxury Floor Sales (K Sqm), Revenue (\$ Million), Price



(US\$/Sqm) and Gross Margin (2019-2024)

Table 97. Prolance Main Business

Table 98. Prolance Latest Developments

Table 99. Desso Marine Basic Information, Cruise Ship Luxury Floor Manufacturing

Base, Sales Area and Its Competitors

Table 100. Desso Marine Cruise Ship Luxury Floor Product Portfolios and

Specifications

Table 101. Desso Marine Cruise Ship Luxury Floor Sales (K Sqm), Revenue (\$ Million),

Price (US\$/Sqm) and Gross Margin (2019-2024)

Table 102. Desso Marine Main Business

Table 103. Desso Marine Latest Developments

Table 104. Dansk Wilton Basic Information, Cruise Ship Luxury Floor Manufacturing

Base, Sales Area and Its Competitors

Table 105. Dansk Wilton Cruise Ship Luxury Floor Product Portfolios and Specifications

Table 106. Dansk Wilton Cruise Ship Luxury Floor Sales (K Sqm), Revenue (\$ Million),

Price (US\$/Sqm) and Gross Margin (2019-2024)

Table 107. Dansk Wilton Main Business

Table 108. Dansk Wilton Latest Developments

Table 109. Gerflor Basic Information, Cruise Ship Luxury Floor Manufacturing Base,

Sales Area and Its Competitors

Table 110. Gerflor Cruise Ship Luxury Floor Product Portfolios and Specifications

Table 111. Gerflor Cruise Ship Luxury Floor Sales (K Sqm), Revenue (\$ Million), Price

(US\$/Sqm) and Gross Margin (2019-2024)

Table 112. Gerflor Main Business

Table 113. Gerflor Latest Developments

Table 114. GTF Freese Basic Information, Cruise Ship Luxury Floor Manufacturing

Base, Sales Area and Its Competitors

Table 115. GTF Freese Cruise Ship Luxury Floor Product Portfolios and Specifications

Table 116. GTF Freese Cruise Ship Luxury Floor Sales (K Sqm), Revenue (\$ Million),

Price (US\$/Sqm) and Gross Margin (2019-2024)

Table 117. GTF Freese Main Business

Table 118. GTF Freese Latest Developments

Table 119. Wineo Basic Information, Cruise Ship Luxury Floor Manufacturing Base,

Sales Area and Its Competitors

Table 120. Wineo Cruise Ship Luxury Floor Product Portfolios and Specifications

Table 121. Wineo Cruise Ship Luxury Floor Sales (K Sqm), Revenue (\$ Million), Price

(US\$/Sqm) and Gross Margin (2019-2024)

Table 122. Wineo Main Business

Table 123. Wineo Latest Developments



Table 124. Forbo Basic Information, Cruise Ship Luxury Floor Manufacturing Base, Sales Area and Its Competitors

Table 125. Forbo Cruise Ship Luxury Floor Product Portfolios and Specifications

Table 126. Forbo Cruise Ship Luxury Floor Sales (K Sqm), Revenue (\$ Million), Price (US\$/Sqm) and Gross Margin (2019-2024)

Table 127. Forbo Main Business

Table 128. Forbo Latest Developments

Table 129. Creative Matters?Inc. Basic Information, Cruise Ship Luxury Floor Manufacturing Base, Sales Area and Its Competitors

Table 130. Creative Matters?Inc. Cruise Ship Luxury Floor Product Portfolios and Specifications

Table 131. Creative Matters?Inc. Cruise Ship Luxury Floor Sales (K Sqm), Revenue (\$ Million), Price (US\$/Sqm) and Gross Margin (2019-2024)

Table 132. Creative Matters?Inc. Main Business

Table 133. Creative Matters?Inc. Latest Developments



List Of Figures

LIST OF FIGURES

- Figure 1. Picture of Cruise Ship Luxury Floor
- Figure 2. Cruise Ship Luxury Floor Report Years Considered
- Figure 3. Research Objectives
- Figure 4. Research Methodology
- Figure 5. Research Process and Data Source
- Figure 6. Global Cruise Ship Luxury Floor Sales Growth Rate 2019-2030 (K Sqm)
- Figure 7. Global Cruise Ship Luxury Floor Revenue Growth Rate 2019-2030 (\$ Millions)
- Figure 8. Cruise Ship Luxury Floor Sales by Region (2019, 2023 & 2030) & (\$ Millions)
- Figure 9. Product Picture of Crystal Surface
- Figure 10. Product Picture of Embossed Surface
- Figure 11. Product Picture of Others
- Figure 12. Global Cruise Ship Luxury Floor Sales Market Share by Type in 2023
- Figure 13. Global Cruise Ship Luxury Floor Revenue Market Share by Type (2019-2024)
- Figure 14. Cruise Ship Luxury Floor Consumed in Commercial Cruise Ship
- Figure 15. Global Cruise Ship Luxury Floor Market: Commercial Cruise Ship (2019-2024) & (K Sqm)
- Figure 16. Cruise Ship Luxury Floor Consumed in Industrial Cruise Ship
- Figure 17. Global Cruise Ship Luxury Floor Market: Industrial Cruise Ship (2019-2024) & (K Sqm)
- Figure 18. Global Cruise Ship Luxury Floor Sales Market Share by Application (2023)
- Figure 19. Global Cruise Ship Luxury Floor Revenue Market Share by Application in 2023
- Figure 20. Cruise Ship Luxury Floor Sales Market by Company in 2023 (K Sqm)
- Figure 21. Global Cruise Ship Luxury Floor Sales Market Share by Company in 2023
- Figure 22. Cruise Ship Luxury Floor Revenue Market by Company in 2023 (\$ Million)
- Figure 23. Global Cruise Ship Luxury Floor Revenue Market Share by Company in 2023
- Figure 24. Global Cruise Ship Luxury Floor Sales Market Share by Geographic Region (2019-2024)
- Figure 25. Global Cruise Ship Luxury Floor Revenue Market Share by Geographic Region in 2023
- Figure 26. Americas Cruise Ship Luxury Floor Sales 2019-2024 (K Sqm)
- Figure 27. Americas Cruise Ship Luxury Floor Revenue 2019-2024 (\$ Millions)
- Figure 28. APAC Cruise Ship Luxury Floor Sales 2019-2024 (K Sqm)
- Figure 29. APAC Cruise Ship Luxury Floor Revenue 2019-2024 (\$ Millions)



- Figure 30. Europe Cruise Ship Luxury Floor Sales 2019-2024 (K Sqm)
- Figure 31. Europe Cruise Ship Luxury Floor Revenue 2019-2024 (\$ Millions)
- Figure 32. Middle East & Africa Cruise Ship Luxury Floor Sales 2019-2024 (K Sqm)
- Figure 33. Middle East & Africa Cruise Ship Luxury Floor Revenue 2019-2024 (\$ Millions)
- Figure 34. Americas Cruise Ship Luxury Floor Sales Market Share by Country in 2023
- Figure 35. Americas Cruise Ship Luxury Floor Revenue Market Share by Country in 2023
- Figure 36. Americas Cruise Ship Luxury Floor Sales Market Share by Type (2019-2024)
- Figure 37. Americas Cruise Ship Luxury Floor Sales Market Share by Application (2019-2024)
- Figure 38. United States Cruise Ship Luxury Floor Revenue Growth 2019-2024 (\$ Millions)
- Figure 39. Canada Cruise Ship Luxury Floor Revenue Growth 2019-2024 (\$ Millions)
- Figure 40. Mexico Cruise Ship Luxury Floor Revenue Growth 2019-2024 (\$ Millions)
- Figure 41. Brazil Cruise Ship Luxury Floor Revenue Growth 2019-2024 (\$ Millions)
- Figure 42. APAC Cruise Ship Luxury Floor Sales Market Share by Region in 2023
- Figure 43. APAC Cruise Ship Luxury Floor Revenue Market Share by Regions in 2023
- Figure 44. APAC Cruise Ship Luxury Floor Sales Market Share by Type (2019-2024)
- Figure 45. APAC Cruise Ship Luxury Floor Sales Market Share by Application (2019-2024)
- Figure 46. China Cruise Ship Luxury Floor Revenue Growth 2019-2024 (\$ Millions)
- Figure 47. Japan Cruise Ship Luxury Floor Revenue Growth 2019-2024 (\$ Millions)
- Figure 48. South Korea Cruise Ship Luxury Floor Revenue Growth 2019-2024 (\$ Millions)
- Figure 49. Southeast Asia Cruise Ship Luxury Floor Revenue Growth 2019-2024 (\$ Millions)
- Figure 50. India Cruise Ship Luxury Floor Revenue Growth 2019-2024 (\$ Millions)
- Figure 51. Australia Cruise Ship Luxury Floor Revenue Growth 2019-2024 (\$ Millions)
- Figure 52. China Taiwan Cruise Ship Luxury Floor Revenue Growth 2019-2024 (\$ Millions)
- Figure 53. Europe Cruise Ship Luxury Floor Sales Market Share by Country in 2023
- Figure 54. Europe Cruise Ship Luxury Floor Revenue Market Share by Country in 2023
- Figure 55. Europe Cruise Ship Luxury Floor Sales Market Share by Type (2019-2024)
- Figure 56. Europe Cruise Ship Luxury Floor Sales Market Share by Application (2019-2024)
- Figure 57. Germany Cruise Ship Luxury Floor Revenue Growth 2019-2024 (\$ Millions)
- Figure 58. France Cruise Ship Luxury Floor Revenue Growth 2019-2024 (\$ Millions)
- Figure 59. UK Cruise Ship Luxury Floor Revenue Growth 2019-2024 (\$ Millions)



- Figure 60. Italy Cruise Ship Luxury Floor Revenue Growth 2019-2024 (\$ Millions)
- Figure 61. Russia Cruise Ship Luxury Floor Revenue Growth 2019-2024 (\$ Millions)
- Figure 62. Middle East & Africa Cruise Ship Luxury Floor Sales Market Share by Country in 2023
- Figure 63. Middle East & Africa Cruise Ship Luxury Floor Revenue Market Share by Country in 2023
- Figure 64. Middle East & Africa Cruise Ship Luxury Floor Sales Market Share by Type (2019-2024)
- Figure 65. Middle East & Africa Cruise Ship Luxury Floor Sales Market Share by Application (2019-2024)
- Figure 66. Egypt Cruise Ship Luxury Floor Revenue Growth 2019-2024 (\$ Millions)
- Figure 67. South Africa Cruise Ship Luxury Floor Revenue Growth 2019-2024 (\$ Millions)
- Figure 68. Israel Cruise Ship Luxury Floor Revenue Growth 2019-2024 (\$ Millions)
- Figure 69. Turkey Cruise Ship Luxury Floor Revenue Growth 2019-2024 (\$ Millions)
- Figure 70. GCC Country Cruise Ship Luxury Floor Revenue Growth 2019-2024 (\$ Millions)
- Figure 71. Manufacturing Cost Structure Analysis of Cruise Ship Luxury Floor in 2023
- Figure 72. Manufacturing Process Analysis of Cruise Ship Luxury Floor
- Figure 73. Industry Chain Structure of Cruise Ship Luxury Floor
- Figure 74. Channels of Distribution
- Figure 75. Global Cruise Ship Luxury Floor Sales Market Forecast by Region (2025-2030)
- Figure 76. Global Cruise Ship Luxury Floor Revenue Market Share Forecast by Region (2025-2030)
- Figure 77. Global Cruise Ship Luxury Floor Sales Market Share Forecast by Type (2025-2030)
- Figure 78. Global Cruise Ship Luxury Floor Revenue Market Share Forecast by Type (2025-2030)
- Figure 79. Global Cruise Ship Luxury Floor Sales Market Share Forecast by Application (2025-2030)
- Figure 80. Global Cruise Ship Luxury Floor Revenue Market Share Forecast by Application (2025-2030)



I would like to order

Product name: Global Cruise Ship Luxury Floor Market Growth 2024-2030

Product link: https://marketpublishers.com/r/G223A0F7EA23EN.html

Price: US\$ 3,660.00 (Single User License / Electronic Delivery)

If you want to order Corporate License or Hard Copy, please, contact our Customer

Service:

info@marketpublishers.com

Payment

To pay by Credit Card (Visa, MasterCard, American Express, PayPal), please, click button on product page https://marketpublishers.com/r/G223A0F7EA23EN.html

To pay by Wire Transfer, please, fill in your contact details in the form below:

First name:	
Last name:	
Email:	
Company:	
Address:	
City:	
Zip code:	
Country:	
Tel:	
Fax:	
Your message:	
	**All fields are required
	Custumer signature

Please, note that by ordering from marketpublishers.com you are agreeing to our Terms & Conditions at https://marketpublishers.com/docs/terms.html

To place an order via fax simply print this form, fill in the information below and fax the completed form to +44 20 7900 3970