

Global Cross Wire Clamp Market Growth 2023-2029

https://marketpublishers.com/r/GD85AA4A8A85EN.html

Date: August 2023

Pages: 108

Price: US\$ 3,660.00 (Single User License)

ID: GD85AA4A8A85EN

Abstracts

The report requires updating with new data and is sent in 48 hours after order is placed.

According to our (LP Info Research) latest study, the global Cross Wire Clamp market size was valued at US\$ million in 2022. With growing demand in downstream market and recovery from influence of COVID-19 and the Russia-Ukraine War, the Cross Wire Clamp is forecast to a readjusted size of US\$ million by 2029 with a CAGR of % during review period.

The research report highlights the growth potential of the global Cross Wire Clamp market. With recovery from influence of COVID-19 and the Russia-Ukraine War, Cross Wire Clamp are expected to show stable growth in the future market. However, product differentiation, reducing costs, and supply chain optimization remain crucial for the widespread adoption of Cross Wire Clamp. Market players need to invest in research and development, forge strategic partnerships, and align their offerings with evolving consumer preferences to capitalize on the immense opportunities presented by the Cross Wire Clamp market.

Key Features:

The report on Cross Wire Clamp market reflects various aspects and provide valuable insights into the industry.

Market Size and Growth: The research report provide an overview of the current size and growth of the Cross Wire Clamp market. It may include historical data, market segmentation by Type (e.g., Small Size, Large Size), and regional breakdowns.

Market Drivers and Challenges: The report can identify and analyse the factors driving the growth of the Cross Wire Clamp market, such as government regulations,



environmental concerns, technological advancements, and changing consumer preferences. It can also highlight the challenges faced by the industry, including infrastructure limitations, range anxiety, and high upfront costs.

Competitive Landscape: The research report provides analysis of the competitive landscape within the Cross Wire Clamp market. It includes profiles of key players, their market share, strategies, and product offerings. The report can also highlight emerging players and their potential impact on the market.

Technological Developments: The research report can delve into the latest technological developments in the Cross Wire Clamp industry. This include advancements in Cross Wire Clamp technology, Cross Wire Clamp new entrants, Cross Wire Clamp new investment, and other innovations that are shaping the future of Cross Wire Clamp.

Downstream Procumbent Preference: The report can shed light on customer procumbent behaviour and adoption trends in the Cross Wire Clamp market. It includes factors influencing customer 'purchasing decisions, preferences for Cross Wire Clamp product.

Government Policies and Incentives: The research report analyse the impact of government policies and incentives on the Cross Wire Clamp market. This may include an assessment of regulatory frameworks, subsidies, tax incentives, and other measures aimed at promoting Cross Wire Clamp market. The report also evaluates the effectiveness of these policies in driving market growth.

Environmental Impact and Sustainability: The research report assess the environmental impact and sustainability aspects of the Cross Wire Clamp market.

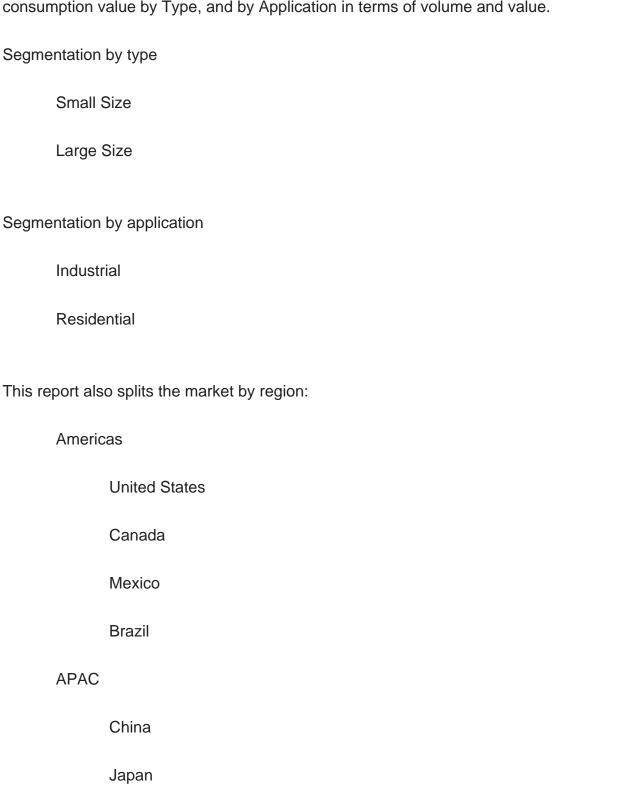
Market Forecasts and Future Outlook: Based on the analysis conducted, the research report provide market forecasts and outlook for the Cross Wire Clamp industry. This includes projections of market size, growth rates, regional trends, and predictions on technological advancements and policy developments.

Recommendations and Opportunities: The report conclude with recommendations for industry stakeholders, policymakers, and investors. It highlights potential opportunities for market players to capitalize on emerging trends, overcome challenges, and contribute to the growth and development of the Cross Wire Clamp market.



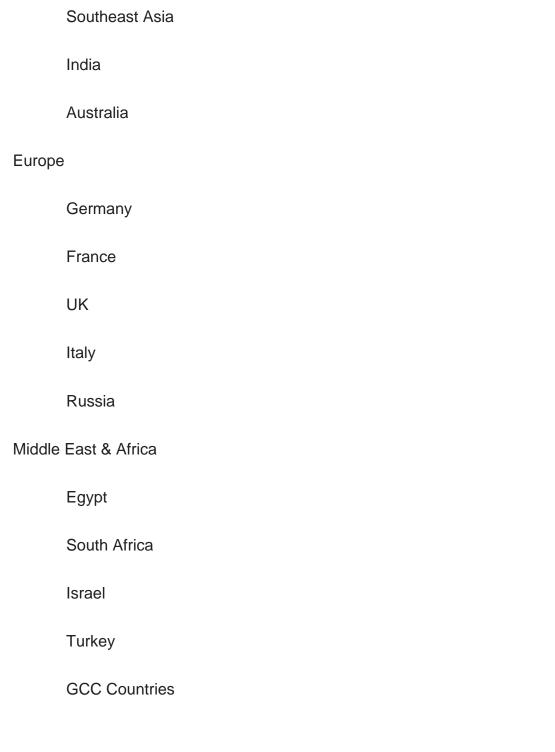
Market Segmentation:

Cross Wire Clamp market is split by Type and by Application. For the period 2018-2029, the growth among segments provides accurate calculations and forecasts for consumption value by Type, and by Application in terms of volume and value.



Korea



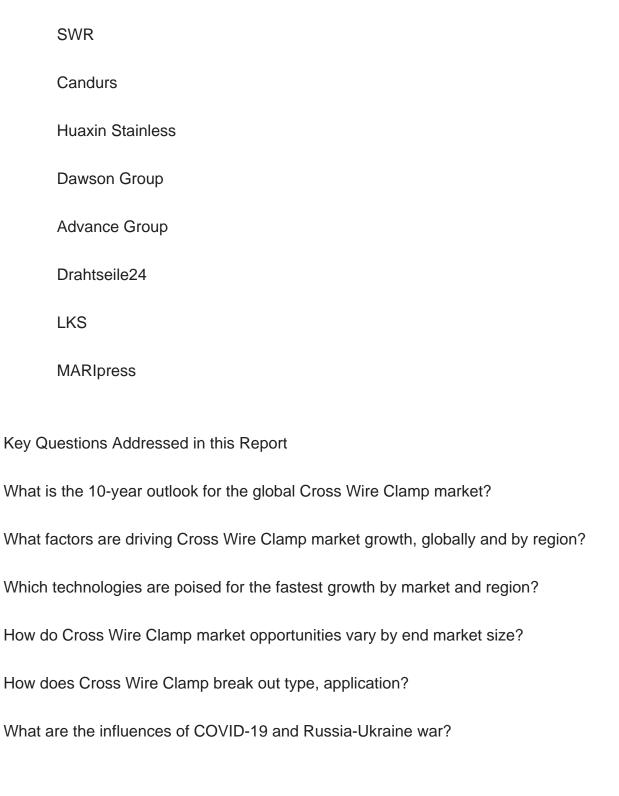


The below companies that are profiled have been selected based on inputs gathered from primary experts and analyzing the company's coverage, product portfolio, its market penetration.

Lexco Cable

Suncor Stainless







Contents

1 SCOPE OF THE REPORT

- 1.1 Market Introduction
- 1.2 Years Considered
- 1.3 Research Objectives
- 1.4 Market Research Methodology
- 1.5 Research Process and Data Source
- 1.6 Economic Indicators
- 1.7 Currency Considered
- 1.8 Market Estimation Caveats

2 EXECUTIVE SUMMARY

- 2.1 World Market Overview
 - 2.1.1 Global Cross Wire Clamp Annual Sales 2018-2029
- 2.1.2 World Current & Future Analysis for Cross Wire Clamp by Geographic Region, 2018, 2022 & 2029
- 2.1.3 World Current & Future Analysis for Cross Wire Clamp by Country/Region, 2018, 2022 & 2029
- 2.2 Cross Wire Clamp Segment by Type
 - 2.2.1 Small Size
 - 2.2.2 Large Size
- 2.3 Cross Wire Clamp Sales by Type
 - 2.3.1 Global Cross Wire Clamp Sales Market Share by Type (2018-2023)
 - 2.3.2 Global Cross Wire Clamp Revenue and Market Share by Type (2018-2023)
 - 2.3.3 Global Cross Wire Clamp Sale Price by Type (2018-2023)
- 2.4 Cross Wire Clamp Segment by Application
 - 2.4.1 Industrial
 - 2.4.2 Residential
- 2.5 Cross Wire Clamp Sales by Application
 - 2.5.1 Global Cross Wire Clamp Sale Market Share by Application (2018-2023)
- 2.5.2 Global Cross Wire Clamp Revenue and Market Share by Application (2018-2023)
 - 2.5.3 Global Cross Wire Clamp Sale Price by Application (2018-2023)

3 GLOBAL CROSS WIRE CLAMP BY COMPANY



- 3.1 Global Cross Wire Clamp Breakdown Data by Company
 - 3.1.1 Global Cross Wire Clamp Annual Sales by Company (2018-2023)
 - 3.1.2 Global Cross Wire Clamp Sales Market Share by Company (2018-2023)
- 3.2 Global Cross Wire Clamp Annual Revenue by Company (2018-2023)
 - 3.2.1 Global Cross Wire Clamp Revenue by Company (2018-2023)
 - 3.2.2 Global Cross Wire Clamp Revenue Market Share by Company (2018-2023)
- 3.3 Global Cross Wire Clamp Sale Price by Company
- 3.4 Key Manufacturers Cross Wire Clamp Producing Area Distribution, Sales Area, Product Type
 - 3.4.1 Key Manufacturers Cross Wire Clamp Product Location Distribution
 - 3.4.2 Players Cross Wire Clamp Products Offered
- 3.5 Market Concentration Rate Analysis
 - 3.5.1 Competition Landscape Analysis
 - 3.5.2 Concentration Ratio (CR3, CR5 and CR10) & (2018-2023)
- 3.6 New Products and Potential Entrants
- 3.7 Mergers & Acquisitions, Expansion

4 WORLD HISTORIC REVIEW FOR CROSS WIRE CLAMP BY GEOGRAPHIC REGION

- 4.1 World Historic Cross Wire Clamp Market Size by Geographic Region (2018-2023)
- 4.1.1 Global Cross Wire Clamp Annual Sales by Geographic Region (2018-2023)
- 4.1.2 Global Cross Wire Clamp Annual Revenue by Geographic Region (2018-2023)
- 4.2 World Historic Cross Wire Clamp Market Size by Country/Region (2018-2023)
 - 4.2.1 Global Cross Wire Clamp Annual Sales by Country/Region (2018-2023)
 - 4.2.2 Global Cross Wire Clamp Annual Revenue by Country/Region (2018-2023)
- 4.3 Americas Cross Wire Clamp Sales Growth
- 4.4 APAC Cross Wire Clamp Sales Growth
- 4.5 Europe Cross Wire Clamp Sales Growth
- 4.6 Middle East & Africa Cross Wire Clamp Sales Growth

5 AMERICAS

- 5.1 Americas Cross Wire Clamp Sales by Country
 - 5.1.1 Americas Cross Wire Clamp Sales by Country (2018-2023)
 - 5.1.2 Americas Cross Wire Clamp Revenue by Country (2018-2023)
- 5.2 Americas Cross Wire Clamp Sales by Type
- 5.3 Americas Cross Wire Clamp Sales by Application
- 5.4 United States



- 5.5 Canada
- 5.6 Mexico
- 5.7 Brazil

6 APAC

- 6.1 APAC Cross Wire Clamp Sales by Region
 - 6.1.1 APAC Cross Wire Clamp Sales by Region (2018-2023)
 - 6.1.2 APAC Cross Wire Clamp Revenue by Region (2018-2023)
- 6.2 APAC Cross Wire Clamp Sales by Type
- 6.3 APAC Cross Wire Clamp Sales by Application
- 6.4 China
- 6.5 Japan
- 6.6 South Korea
- 6.7 Southeast Asia
- 6.8 India
- 6.9 Australia
- 6.10 China Taiwan

7 EUROPE

- 7.1 Europe Cross Wire Clamp by Country
 - 7.1.1 Europe Cross Wire Clamp Sales by Country (2018-2023)
- 7.1.2 Europe Cross Wire Clamp Revenue by Country (2018-2023)
- 7.2 Europe Cross Wire Clamp Sales by Type
- 7.3 Europe Cross Wire Clamp Sales by Application
- 7.4 Germany
- 7.5 France
- 7.6 UK
- 7.7 Italy
- 7.8 Russia

8 MIDDLE EAST & AFRICA

- 8.1 Middle East & Africa Cross Wire Clamp by Country
 - 8.1.1 Middle East & Africa Cross Wire Clamp Sales by Country (2018-2023)
 - 8.1.2 Middle East & Africa Cross Wire Clamp Revenue by Country (2018-2023)
- 8.2 Middle East & Africa Cross Wire Clamp Sales by Type
- 8.3 Middle East & Africa Cross Wire Clamp Sales by Application



- 8.4 Egypt
- 8.5 South Africa
- 8.6 Israel
- 8.7 Turkey
- 8.8 GCC Countries

9 MARKET DRIVERS, CHALLENGES AND TRENDS

- 9.1 Market Drivers & Growth Opportunities
- 9.2 Market Challenges & Risks
- 9.3 Industry Trends

10 MANUFACTURING COST STRUCTURE ANALYSIS

- 10.1 Raw Material and Suppliers
- 10.2 Manufacturing Cost Structure Analysis of Cross Wire Clamp
- 10.3 Manufacturing Process Analysis of Cross Wire Clamp
- 10.4 Industry Chain Structure of Cross Wire Clamp

11 MARKETING, DISTRIBUTORS AND CUSTOMER

- 11.1 Sales Channel
 - 11.1.1 Direct Channels
 - 11.1.2 Indirect Channels
- 11.2 Cross Wire Clamp Distributors
- 11.3 Cross Wire Clamp Customer

12 WORLD FORECAST REVIEW FOR CROSS WIRE CLAMP BY GEOGRAPHIC REGION

- 12.1 Global Cross Wire Clamp Market Size Forecast by Region
 - 12.1.1 Global Cross Wire Clamp Forecast by Region (2024-2029)
 - 12.1.2 Global Cross Wire Clamp Annual Revenue Forecast by Region (2024-2029)
- 12.2 Americas Forecast by Country
- 12.3 APAC Forecast by Region
- 12.4 Europe Forecast by Country
- 12.5 Middle East & Africa Forecast by Country
- 12.6 Global Cross Wire Clamp Forecast by Type
- 12.7 Global Cross Wire Clamp Forecast by Application



13 KEY PLAYERS ANALYSIS

- 13.1 Lexco Cable
 - 13.1.1 Lexco Cable Company Information
 - 13.1.2 Lexco Cable Cross Wire Clamp Product Portfolios and Specifications
- 13.1.3 Lexco Cable Cross Wire Clamp Sales, Revenue, Price and Gross Margin (2018-2023)
 - 13.1.4 Lexco Cable Main Business Overview
 - 13.1.5 Lexco Cable Latest Developments
- 13.2 Suncor Stainless
 - 13.2.1 Suncor Stainless Company Information
- 13.2.2 Suncor Stainless Cross Wire Clamp Product Portfolios and Specifications
- 13.2.3 Suncor Stainless Cross Wire Clamp Sales, Revenue, Price and Gross Margin (2018-2023)
- 13.2.4 Suncor Stainless Main Business Overview
- 13.2.5 Suncor Stainless Latest Developments
- 13.3 SWR
 - 13.3.1 SWR Company Information
 - 13.3.2 SWR Cross Wire Clamp Product Portfolios and Specifications
 - 13.3.3 SWR Cross Wire Clamp Sales, Revenue, Price and Gross Margin (2018-2023)
 - 13.3.4 SWR Main Business Overview
 - 13.3.5 SWR Latest Developments
- 13.4 Candurs
 - 13.4.1 Candurs Company Information
 - 13.4.2 Candurs Cross Wire Clamp Product Portfolios and Specifications
- 13.4.3 Candurs Cross Wire Clamp Sales, Revenue, Price and Gross Margin (2018-2023)
 - 13.4.4 Candurs Main Business Overview
 - 13.4.5 Candurs Latest Developments
- 13.5 Huaxin Stainless
 - 13.5.1 Huaxin Stainless Company Information
 - 13.5.2 Huaxin Stainless Cross Wire Clamp Product Portfolios and Specifications
- 13.5.3 Huaxin Stainless Cross Wire Clamp Sales, Revenue, Price and Gross Margin (2018-2023)
 - 13.5.4 Huaxin Stainless Main Business Overview
 - 13.5.5 Huaxin Stainless Latest Developments
- 13.6 Dawson Group
 - 13.6.1 Dawson Group Company Information



- 13.6.2 Dawson Group Cross Wire Clamp Product Portfolios and Specifications
- 13.6.3 Dawson Group Cross Wire Clamp Sales, Revenue, Price and Gross Margin (2018-2023)
 - 13.6.4 Dawson Group Main Business Overview
 - 13.6.5 Dawson Group Latest Developments
- 13.7 Advance Group
 - 13.7.1 Advance Group Company Information
 - 13.7.2 Advance Group Cross Wire Clamp Product Portfolios and Specifications
- 13.7.3 Advance Group Cross Wire Clamp Sales, Revenue, Price and Gross Margin (2018-2023)
 - 13.7.4 Advance Group Main Business Overview
 - 13.7.5 Advance Group Latest Developments
- 13.8 Drahtseile24
 - 13.8.1 Drahtseile24 Company Information
 - 13.8.2 Drahtseile24 Cross Wire Clamp Product Portfolios and Specifications
- 13.8.3 Drahtseile24 Cross Wire Clamp Sales, Revenue, Price and Gross Margin (2018-2023)
 - 13.8.4 Drahtseile24 Main Business Overview
 - 13.8.5 Drahtseile24 Latest Developments
- 13.9 LKS
 - 13.9.1 LKS Company Information
 - 13.9.2 LKS Cross Wire Clamp Product Portfolios and Specifications
 - 13.9.3 LKS Cross Wire Clamp Sales, Revenue, Price and Gross Margin (2018-2023)
 - 13.9.4 LKS Main Business Overview
 - 13.9.5 LKS Latest Developments
- 13.10 MARIpress
 - 13.10.1 MARIpress Company Information
 - 13.10.2 MARIpress Cross Wire Clamp Product Portfolios and Specifications
- 13.10.3 MARIpress Cross Wire Clamp Sales, Revenue, Price and Gross Margin (2018-2023)
 - 13.10.4 MARIpress Main Business Overview
 - 13.10.5 MARIpress Latest Developments

14 RESEARCH FINDINGS AND CONCLUSION



List Of Tables

LIST OF TABLES

- Table 1. Cross Wire Clamp Annual Sales CAGR by Geographic Region (2018, 2022 &
- 2029) & (\$ millions)
- Table 2. Cross Wire Clamp Annual Sales CAGR by Country/Region (2018, 2022 &
- 2029) & (\$ millions)
- Table 3. Major Players of Small Size
- Table 4. Major Players of Large Size
- Table 5. Global Cross Wire Clamp Sales by Type (2018-2023) & (K Units)
- Table 6. Global Cross Wire Clamp Sales Market Share by Type (2018-2023)
- Table 7. Global Cross Wire Clamp Revenue by Type (2018-2023) & (\$ million)
- Table 8. Global Cross Wire Clamp Revenue Market Share by Type (2018-2023)
- Table 9. Global Cross Wire Clamp Sale Price by Type (2018-2023) & (US\$/Unit)
- Table 10. Global Cross Wire Clamp Sales by Application (2018-2023) & (K Units)
- Table 11. Global Cross Wire Clamp Sales Market Share by Application (2018-2023)
- Table 12. Global Cross Wire Clamp Revenue by Application (2018-2023)
- Table 13. Global Cross Wire Clamp Revenue Market Share by Application (2018-2023)
- Table 14. Global Cross Wire Clamp Sale Price by Application (2018-2023) & (US\$/Unit)
- Table 15. Global Cross Wire Clamp Sales by Company (2018-2023) & (K Units)
- Table 16. Global Cross Wire Clamp Sales Market Share by Company (2018-2023)
- Table 17. Global Cross Wire Clamp Revenue by Company (2018-2023) (\$ Millions)
- Table 18. Global Cross Wire Clamp Revenue Market Share by Company (2018-2023)
- Table 19. Global Cross Wire Clamp Sale Price by Company (2018-2023) & (US\$/Unit)
- Table 20. Key Manufacturers Cross Wire Clamp Producing Area Distribution and Sales Area
- Table 21. Players Cross Wire Clamp Products Offered
- Table 22. Cross Wire Clamp Concentration Ratio (CR3, CR5 and CR10) & (2018-2023)
- Table 23. New Products and Potential Entrants
- Table 24. Mergers & Acquisitions, Expansion
- Table 25. Global Cross Wire Clamp Sales by Geographic Region (2018-2023) & (K Units)
- Table 26. Global Cross Wire Clamp Sales Market Share Geographic Region (2018-2023)
- Table 27. Global Cross Wire Clamp Revenue by Geographic Region (2018-2023) & (\$ millions)
- Table 28. Global Cross Wire Clamp Revenue Market Share by Geographic Region (2018-2023)



- Table 29. Global Cross Wire Clamp Sales by Country/Region (2018-2023) & (K Units)
- Table 30. Global Cross Wire Clamp Sales Market Share by Country/Region (2018-2023)
- Table 31. Global Cross Wire Clamp Revenue by Country/Region (2018-2023) & (\$ millions)
- Table 32. Global Cross Wire Clamp Revenue Market Share by Country/Region (2018-2023)
- Table 33. Americas Cross Wire Clamp Sales by Country (2018-2023) & (K Units)
- Table 34. Americas Cross Wire Clamp Sales Market Share by Country (2018-2023)
- Table 35. Americas Cross Wire Clamp Revenue by Country (2018-2023) & (\$ Millions)
- Table 36. Americas Cross Wire Clamp Revenue Market Share by Country (2018-2023)
- Table 37. Americas Cross Wire Clamp Sales by Type (2018-2023) & (K Units)
- Table 38. Americas Cross Wire Clamp Sales by Application (2018-2023) & (K Units)
- Table 39. APAC Cross Wire Clamp Sales by Region (2018-2023) & (K Units)
- Table 40. APAC Cross Wire Clamp Sales Market Share by Region (2018-2023)
- Table 41. APAC Cross Wire Clamp Revenue by Region (2018-2023) & (\$ Millions)
- Table 42. APAC Cross Wire Clamp Revenue Market Share by Region (2018-2023)
- Table 43. APAC Cross Wire Clamp Sales by Type (2018-2023) & (K Units)
- Table 44. APAC Cross Wire Clamp Sales by Application (2018-2023) & (K Units)
- Table 45. Europe Cross Wire Clamp Sales by Country (2018-2023) & (K Units)
- Table 46. Europe Cross Wire Clamp Sales Market Share by Country (2018-2023)
- Table 47. Europe Cross Wire Clamp Revenue by Country (2018-2023) & (\$ Millions)
- Table 48. Europe Cross Wire Clamp Revenue Market Share by Country (2018-2023)
- Table 49. Europe Cross Wire Clamp Sales by Type (2018-2023) & (K Units)
- Table 50. Europe Cross Wire Clamp Sales by Application (2018-2023) & (K Units)
- Table 51. Middle East & Africa Cross Wire Clamp Sales by Country (2018-2023) & (K Units)
- Table 52. Middle East & Africa Cross Wire Clamp Sales Market Share by Country (2018-2023)
- Table 53. Middle East & Africa Cross Wire Clamp Revenue by Country (2018-2023) & (\$ Millions)
- Table 54. Middle East & Africa Cross Wire Clamp Revenue Market Share by Country (2018-2023)
- Table 55. Middle East & Africa Cross Wire Clamp Sales by Type (2018-2023) & (K Units)
- Table 56. Middle East & Africa Cross Wire Clamp Sales by Application (2018-2023) & (K Units)
- Table 57. Key Market Drivers & Growth Opportunities of Cross Wire Clamp
- Table 58. Key Market Challenges & Risks of Cross Wire Clamp



- Table 59. Key Industry Trends of Cross Wire Clamp
- Table 60. Cross Wire Clamp Raw Material
- Table 61. Key Suppliers of Raw Materials
- Table 62. Cross Wire Clamp Distributors List
- Table 63. Cross Wire Clamp Customer List
- Table 64. Global Cross Wire Clamp Sales Forecast by Region (2024-2029) & (K Units)
- Table 65. Global Cross Wire Clamp Revenue Forecast by Region (2024-2029) & (\$ millions)
- Table 66. Americas Cross Wire Clamp Sales Forecast by Country (2024-2029) & (K Units)
- Table 67. Americas Cross Wire Clamp Revenue Forecast by Country (2024-2029) & (\$ millions)
- Table 68. APAC Cross Wire Clamp Sales Forecast by Region (2024-2029) & (K Units)
- Table 69. APAC Cross Wire Clamp Revenue Forecast by Region (2024-2029) & (\$ millions)
- Table 70. Europe Cross Wire Clamp Sales Forecast by Country (2024-2029) & (K Units)
- Table 71. Europe Cross Wire Clamp Revenue Forecast by Country (2024-2029) & (\$ millions)
- Table 72. Middle East & Africa Cross Wire Clamp Sales Forecast by Country (2024-2029) & (K Units)
- Table 73. Middle East & Africa Cross Wire Clamp Revenue Forecast by Country (2024-2029) & (\$ millions)
- Table 74. Global Cross Wire Clamp Sales Forecast by Type (2024-2029) & (K Units)
- Table 75. Global Cross Wire Clamp Revenue Forecast by Type (2024-2029) & (\$ Millions)
- Table 76. Global Cross Wire Clamp Sales Forecast by Application (2024-2029) & (K Units)
- Table 77. Global Cross Wire Clamp Revenue Forecast by Application (2024-2029) & (\$ Millions)
- Table 78. Lexco Cable Basic Information, Cross Wire Clamp Manufacturing Base, Sales Area and Its Competitors
- Table 79. Lexco Cable Cross Wire Clamp Product Portfolios and Specifications
- Table 80. Lexco Cable Cross Wire Clamp Sales (K Units), Revenue (\$ Million), Price (US\$/Unit) and Gross Margin (2018-2023)
- Table 81. Lexco Cable Main Business
- Table 82. Lexco Cable Latest Developments
- Table 83. Suncor Stainless Basic Information, Cross Wire Clamp Manufacturing Base, Sales Area and Its Competitors
- Table 84. Suncor Stainless Cross Wire Clamp Product Portfolios and Specifications



Table 85. Suncor Stainless Cross Wire Clamp Sales (K Units), Revenue (\$ Million),

Price (US\$/Unit) and Gross Margin (2018-2023)

Table 86. Suncor Stainless Main Business

Table 87. Suncor Stainless Latest Developments

Table 88. SWR Basic Information, Cross Wire Clamp Manufacturing Base, Sales Area and Its Competitors

Table 89. SWR Cross Wire Clamp Product Portfolios and Specifications

Table 90. SWR Cross Wire Clamp Sales (K Units), Revenue (\$ Million), Price

(US\$/Unit) and Gross Margin (2018-2023)

Table 91. SWR Main Business

Table 92. SWR Latest Developments

Table 93. Candurs Basic Information, Cross Wire Clamp Manufacturing Base, Sales

Area and Its Competitors

Table 94. Candurs Cross Wire Clamp Product Portfolios and Specifications

Table 95. Candurs Cross Wire Clamp Sales (K Units), Revenue (\$ Million), Price

(US\$/Unit) and Gross Margin (2018-2023)

Table 96. Candurs Main Business

Table 97. Candurs Latest Developments

Table 98. Huaxin Stainless Basic Information, Cross Wire Clamp Manufacturing Base,

Sales Area and Its Competitors

Table 99. Huaxin Stainless Cross Wire Clamp Product Portfolios and Specifications

Table 100. Huaxin Stainless Cross Wire Clamp Sales (K Units), Revenue (\$ Million),

Price (US\$/Unit) and Gross Margin (2018-2023)

Table 101. Huaxin Stainless Main Business

Table 102. Huaxin Stainless Latest Developments

Table 103. Dawson Group Basic Information, Cross Wire Clamp Manufacturing Base,

Sales Area and Its Competitors

Table 104. Dawson Group Cross Wire Clamp Product Portfolios and Specifications

Table 105. Dawson Group Cross Wire Clamp Sales (K Units), Revenue (\$ Million),

Price (US\$/Unit) and Gross Margin (2018-2023)

Table 106. Dawson Group Main Business

Table 107. Dawson Group Latest Developments

Table 108. Advance Group Basic Information, Cross Wire Clamp Manufacturing Base,

Sales Area and Its Competitors

Table 109. Advance Group Cross Wire Clamp Product Portfolios and Specifications

Table 110. Advance Group Cross Wire Clamp Sales (K Units), Revenue (\$ Million),

Price (US\$/Unit) and Gross Margin (2018-2023)

Table 111. Advance Group Main Business

Table 112. Advance Group Latest Developments



Table 113. Drahtseile24 Basic Information, Cross Wire Clamp Manufacturing Base,

Sales Area and Its Competitors

Table 114. Drahtseile24 Cross Wire Clamp Product Portfolios and Specifications

Table 115. Drahtseile24 Cross Wire Clamp Sales (K Units), Revenue (\$ Million), Price

(US\$/Unit) and Gross Margin (2018-2023)

Table 116. Drahtseile24 Main Business

Table 117. Drahtseile24 Latest Developments

Table 118. LKS Basic Information, Cross Wire Clamp Manufacturing Base, Sales Area and Its Competitors

Table 119. LKS Cross Wire Clamp Product Portfolios and Specifications

Table 120. LKS Cross Wire Clamp Sales (K Units), Revenue (\$ Million), Price

(US\$/Unit) and Gross Margin (2018-2023)

Table 121. LKS Main Business

Table 122. LKS Latest Developments

Table 123. MARIpress Basic Information, Cross Wire Clamp Manufacturing Base, Sales Area and Its Competitors

Table 124. MARIpress Cross Wire Clamp Product Portfolios and Specifications

Table 125. MARIpress Cross Wire Clamp Sales (K Units), Revenue (\$ Million), Price

(US\$/Unit) and Gross Margin (2018-2023)

Table 126. MARIpress Main Business

Table 127. MARIpress Latest Developments



List Of Figures

LIST OF FIGURES

- Figure 1. Picture of Cross Wire Clamp
- Figure 2. Cross Wire Clamp Report Years Considered
- Figure 3. Research Objectives
- Figure 4. Research Methodology
- Figure 5. Research Process and Data Source
- Figure 6. Global Cross Wire Clamp Sales Growth Rate 2018-2029 (K Units)
- Figure 7. Global Cross Wire Clamp Revenue Growth Rate 2018-2029 (\$ Millions)
- Figure 8. Cross Wire Clamp Sales by Region (2018, 2022 & 2029) & (\$ Millions)
- Figure 9. Product Picture of Small Size
- Figure 10. Product Picture of Large Size
- Figure 11. Global Cross Wire Clamp Sales Market Share by Type in 2022
- Figure 12. Global Cross Wire Clamp Revenue Market Share by Type (2018-2023)
- Figure 13. Cross Wire Clamp Consumed in Industrial
- Figure 14. Global Cross Wire Clamp Market: Industrial (2018-2023) & (K Units)
- Figure 15. Cross Wire Clamp Consumed in Residential
- Figure 16. Global Cross Wire Clamp Market: Residential (2018-2023) & (K Units)
- Figure 17. Global Cross Wire Clamp Sales Market Share by Application (2022)
- Figure 18. Global Cross Wire Clamp Revenue Market Share by Application in 2022
- Figure 19. Cross Wire Clamp Sales Market by Company in 2022 (K Units)
- Figure 20. Global Cross Wire Clamp Sales Market Share by Company in 2022
- Figure 21. Cross Wire Clamp Revenue Market by Company in 2022 (\$ Million)
- Figure 22. Global Cross Wire Clamp Revenue Market Share by Company in 2022
- Figure 23. Global Cross Wire Clamp Sales Market Share by Geographic Region (2018-2023)
- Figure 24. Global Cross Wire Clamp Revenue Market Share by Geographic Region in 2022
- Figure 25. Americas Cross Wire Clamp Sales 2018-2023 (K Units)
- Figure 26. Americas Cross Wire Clamp Revenue 2018-2023 (\$ Millions)
- Figure 27. APAC Cross Wire Clamp Sales 2018-2023 (K Units)
- Figure 28. APAC Cross Wire Clamp Revenue 2018-2023 (\$ Millions)
- Figure 29. Europe Cross Wire Clamp Sales 2018-2023 (K Units)
- Figure 30. Europe Cross Wire Clamp Revenue 2018-2023 (\$ Millions)
- Figure 31. Middle East & Africa Cross Wire Clamp Sales 2018-2023 (K Units)
- Figure 32. Middle East & Africa Cross Wire Clamp Revenue 2018-2023 (\$ Millions)
- Figure 33. Americas Cross Wire Clamp Sales Market Share by Country in 2022



- Figure 34. Americas Cross Wire Clamp Revenue Market Share by Country in 2022
- Figure 35. Americas Cross Wire Clamp Sales Market Share by Type (2018-2023)
- Figure 36. Americas Cross Wire Clamp Sales Market Share by Application (2018-2023)
- Figure 37. United States Cross Wire Clamp Revenue Growth 2018-2023 (\$ Millions)
- Figure 38. Canada Cross Wire Clamp Revenue Growth 2018-2023 (\$ Millions)
- Figure 39. Mexico Cross Wire Clamp Revenue Growth 2018-2023 (\$ Millions)
- Figure 40. Brazil Cross Wire Clamp Revenue Growth 2018-2023 (\$ Millions)
- Figure 41. APAC Cross Wire Clamp Sales Market Share by Region in 2022
- Figure 42. APAC Cross Wire Clamp Revenue Market Share by Regions in 2022
- Figure 43. APAC Cross Wire Clamp Sales Market Share by Type (2018-2023)
- Figure 44. APAC Cross Wire Clamp Sales Market Share by Application (2018-2023)
- Figure 45. China Cross Wire Clamp Revenue Growth 2018-2023 (\$ Millions)
- Figure 46. Japan Cross Wire Clamp Revenue Growth 2018-2023 (\$ Millions)
- Figure 47. South Korea Cross Wire Clamp Revenue Growth 2018-2023 (\$ Millions)
- Figure 48. Southeast Asia Cross Wire Clamp Revenue Growth 2018-2023 (\$ Millions)
- Figure 49. India Cross Wire Clamp Revenue Growth 2018-2023 (\$ Millions)
- Figure 50. Australia Cross Wire Clamp Revenue Growth 2018-2023 (\$ Millions)
- Figure 51. China Taiwan Cross Wire Clamp Revenue Growth 2018-2023 (\$ Millions)
- Figure 52. Europe Cross Wire Clamp Sales Market Share by Country in 2022
- Figure 53. Europe Cross Wire Clamp Revenue Market Share by Country in 2022
- Figure 54. Europe Cross Wire Clamp Sales Market Share by Type (2018-2023)
- Figure 55. Europe Cross Wire Clamp Sales Market Share by Application (2018-2023)
- Figure 56. Germany Cross Wire Clamp Revenue Growth 2018-2023 (\$ Millions)
- Figure 57. France Cross Wire Clamp Revenue Growth 2018-2023 (\$ Millions)
- Figure 58. UK Cross Wire Clamp Revenue Growth 2018-2023 (\$ Millions)
- Figure 59. Italy Cross Wire Clamp Revenue Growth 2018-2023 (\$ Millions)
- Figure 60. Russia Cross Wire Clamp Revenue Growth 2018-2023 (\$ Millions)
- Figure 61. Middle East & Africa Cross Wire Clamp Sales Market Share by Country in 2022
- Figure 62. Middle East & Africa Cross Wire Clamp Revenue Market Share by Country in 2022
- Figure 63. Middle East & Africa Cross Wire Clamp Sales Market Share by Type (2018-2023)
- Figure 64. Middle East & Africa Cross Wire Clamp Sales Market Share by Application (2018-2023)
- Figure 65. Egypt Cross Wire Clamp Revenue Growth 2018-2023 (\$ Millions)
- Figure 66. South Africa Cross Wire Clamp Revenue Growth 2018-2023 (\$ Millions)
- Figure 67. Israel Cross Wire Clamp Revenue Growth 2018-2023 (\$ Millions)
- Figure 68. Turkey Cross Wire Clamp Revenue Growth 2018-2023 (\$ Millions)



- Figure 69. GCC Country Cross Wire Clamp Revenue Growth 2018-2023 (\$ Millions)
- Figure 70. Manufacturing Cost Structure Analysis of Cross Wire Clamp in 2022
- Figure 71. Manufacturing Process Analysis of Cross Wire Clamp
- Figure 72. Industry Chain Structure of Cross Wire Clamp
- Figure 73. Channels of Distribution
- Figure 74. Global Cross Wire Clamp Sales Market Forecast by Region (2024-2029)
- Figure 75. Global Cross Wire Clamp Revenue Market Share Forecast by Region (2024-2029)
- Figure 76. Global Cross Wire Clamp Sales Market Share Forecast by Type (2024-2029)
- Figure 77. Global Cross Wire Clamp Revenue Market Share Forecast by Type (2024-2029)
- Figure 78. Global Cross Wire Clamp Sales Market Share Forecast by Application (2024-2029)
- Figure 79. Global Cross Wire Clamp Revenue Market Share Forecast by Application (2024-2029)



I would like to order

Product name: Global Cross Wire Clamp Market Growth 2023-2029

Product link: https://marketpublishers.com/r/GD85AA4A8A85EN.html

Price: US\$ 3,660.00 (Single User License / Electronic Delivery)

If you want to order Corporate License or Hard Copy, please, contact our Customer

Service:

info@marketpublishers.com

Payment

To pay by Credit Card (Visa, MasterCard, American Express, PayPal), please, click button on product page https://marketpublishers.com/r/GD85AA4A8A85EN.html

To pay by Wire Transfer, please, fill in your contact details in the form below:

First name:		
Last name:		
Email:		
Company:		
Address:		
City:		
Zip code:		
Country:		
Tel:		
Fax:		
Your message:		
	**All fields are required	
	Custumer signature	

Please, note that by ordering from marketpublishers.com you are agreeing to our Terms & Conditions at https://marketpublishers.com/docs/terms.html

To place an order via fax simply print this form, fill in the information below and fax the completed form to +44 20 7900 3970