

Global Crankcase Ventilation Filter Market Growth 2023-2029

https://marketpublishers.com/r/GB4A7180CFD9EN.html

Date: October 2023

Pages: 92

Price: US\$ 3,660.00 (Single User License)

ID: GB4A7180CFD9EN

Abstracts

The report requires updating with new data and is sent in 48 hours after order is placed.

According to our LPI (LP Information) latest study, the global Crankcase Ventilation Filter market size was valued at US\$ million in 2022. With growing demand in downstream market, the Crankcase Ventilation Filter is forecast to a readjusted size of US\$ million by 2029 with a CAGR of % during review period.

The research report highlights the growth potential of the global Crankcase Ventilation Filter market. Crankcase Ventilation Filter are expected to show stable growth in the future market. However, product differentiation, reducing costs, and supply chain optimization remain crucial for the widespread adoption of Crankcase Ventilation Filter. Market players need to invest in research and development, forge strategic partnerships, and align their offerings with evolving consumer preferences to capitalize on the immense opportunities presented by the Crankcase Ventilation Filter market.

Key Features:

The report on Crankcase Ventilation Filter market reflects various aspects and provide valuable insights into the industry.

Market Size and Growth: The research report provide an overview of the current size and growth of the Crankcase Ventilation Filter market. It may include historical data, market segmentation by Type (e.g., Open Type, Closed Type), and regional breakdowns.

Market Drivers and Challenges: The report can identify and analyse the factors driving



the growth of the Crankcase Ventilation Filter market, such as government regulations, environmental concerns, technological advancements, and changing consumer preferences. It can also highlight the challenges faced by the industry, including infrastructure limitations, range anxiety, and high upfront costs.

Competitive Landscape: The research report provides analysis of the competitive landscape within the Crankcase Ventilation Filter market. It includes profiles of key players, their market share, strategies, and product offerings. The report can also highlight emerging players and their potential impact on the market.

Technological Developments: The research report can delve into the latest technological developments in the Crankcase Ventilation Filter industry. This include advancements in Crankcase Ventilation Filter technology, Crankcase Ventilation Filter new entrants, Crankcase Ventilation Filter new investment, and other innovations that are shaping the future of Crankcase Ventilation Filter.

Downstream Procumbent Preference: The report can shed light on customer procumbent behaviour and adoption trends in the Crankcase Ventilation Filter market. It includes factors influencing customer 'purchasing decisions, preferences for Crankcase Ventilation Filter product.

Government Policies and Incentives: The research report analyse the impact of government policies and incentives on the Crankcase Ventilation Filter market. This may include an assessment of regulatory frameworks, subsidies, tax incentives, and other measures aimed at promoting Crankcase Ventilation Filter market. The report also evaluates the effectiveness of these policies in driving market growth.

Environmental Impact and Sustainability: The research report assess the environmental impact and sustainability aspects of the Crankcase Ventilation Filter market.

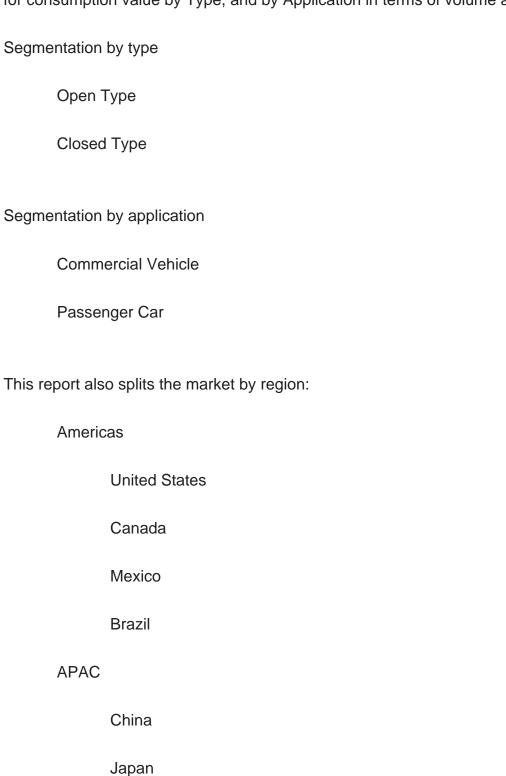
Market Forecasts and Future Outlook: Based on the analysis conducted, the research report provide market forecasts and outlook for the Crankcase Ventilation Filter industry. This includes projections of market size, growth rates, regional trends, and predictions on technological advancements and policy developments.

Recommendations and Opportunities: The report conclude with recommendations for industry stakeholders, policymakers, and investors. It highlights potential opportunities for market players to capitalize on emerging trends, overcome challenges, and contribute to the growth and development of the Crankcase Ventilation Filter market.

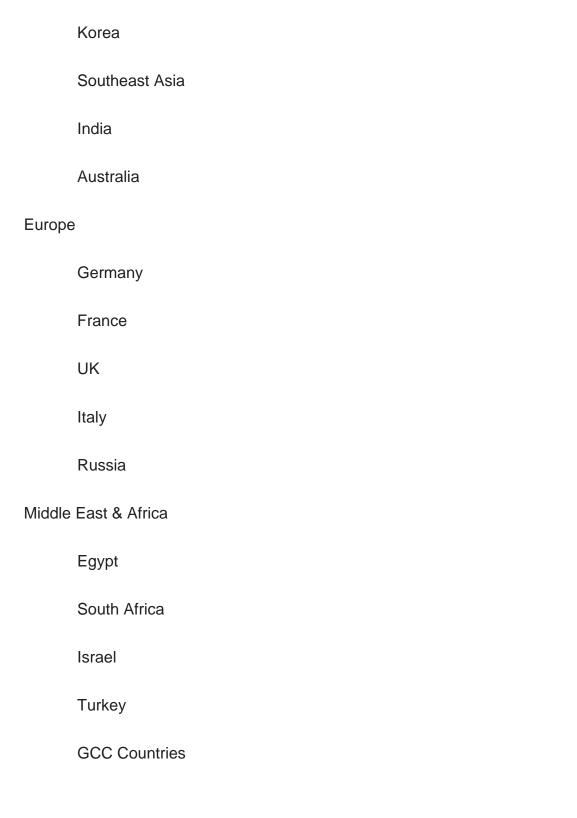


Market Segmentation:

Crankcase Ventilation Filter market is split by Type and by Application. For the period 2018-2029, the growth among segments provides accurate calculations and forecasts for consumption value by Type, and by Application in terms of volume and value.



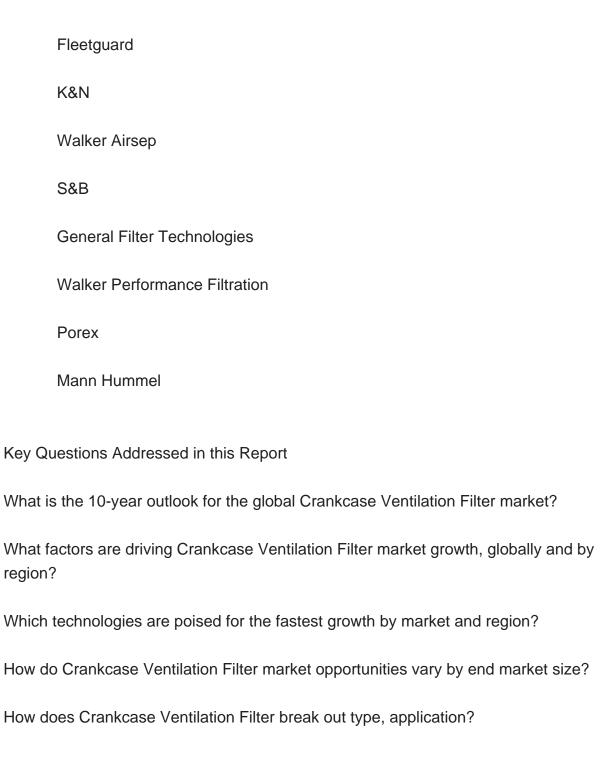




The below companies that are profiled have been selected based on inputs gathered from primary experts and analyzing the company's coverage, product portfolio, its market penetration.

Parker Hannifin







Contents

1 SCOPE OF THE REPORT

- 1.1 Market Introduction
- 1.2 Years Considered
- 1.3 Research Objectives
- 1.4 Market Research Methodology
- 1.5 Research Process and Data Source
- 1.6 Economic Indicators
- 1.7 Currency Considered
- 1.8 Market Estimation Caveats

2 EXECUTIVE SUMMARY

- 2.1 World Market Overview
 - 2.1.1 Global Crankcase Ventilation Filter Annual Sales 2018-2029
- 2.1.2 World Current & Future Analysis for Crankcase Ventilation Filter by Geographic Region, 2018, 2022 & 2029
- 2.1.3 World Current & Future Analysis for Crankcase Ventilation Filter by Country/Region, 2018, 2022 & 2029
- 2.2 Crankcase Ventilation Filter Segment by Type
 - 2.2.1 Open Type
 - 2.2.2 Closed Type
- 2.3 Crankcase Ventilation Filter Sales by Type
 - 2.3.1 Global Crankcase Ventilation Filter Sales Market Share by Type (2018-2023)
- 2.3.2 Global Crankcase Ventilation Filter Revenue and Market Share by Type (2018-2023)
 - 2.3.3 Global Crankcase Ventilation Filter Sale Price by Type (2018-2023)
- 2.4 Crankcase Ventilation Filter Segment by Application
 - 2.4.1 Commercial Vehicle
 - 2.4.2 Passenger Car
- 2.5 Crankcase Ventilation Filter Sales by Application
- 2.5.1 Global Crankcase Ventilation Filter Sale Market Share by Application (2018-2023)
- 2.5.2 Global Crankcase Ventilation Filter Revenue and Market Share by Application (2018-2023)
 - 2.5.3 Global Crankcase Ventilation Filter Sale Price by Application (2018-2023)



3 GLOBAL CRANKCASE VENTILATION FILTER BY COMPANY

- 3.1 Global Crankcase Ventilation Filter Breakdown Data by Company
 - 3.1.1 Global Crankcase Ventilation Filter Annual Sales by Company (2018-2023)
- 3.1.2 Global Crankcase Ventilation Filter Sales Market Share by Company (2018-2023)
- 3.2 Global Crankcase Ventilation Filter Annual Revenue by Company (2018-2023)
 - 3.2.1 Global Crankcase Ventilation Filter Revenue by Company (2018-2023)
- 3.2.2 Global Crankcase Ventilation Filter Revenue Market Share by Company (2018-2023)
- 3.3 Global Crankcase Ventilation Filter Sale Price by Company
- 3.4 Key Manufacturers Crankcase Ventilation Filter Producing Area Distribution, Sales Area, Product Type
- 3.4.1 Key Manufacturers Crankcase Ventilation Filter Product Location Distribution
- 3.4.2 Players Crankcase Ventilation Filter Products Offered
- 3.5 Market Concentration Rate Analysis
 - 3.5.1 Competition Landscape Analysis
 - 3.5.2 Concentration Ratio (CR3, CR5 and CR10) & (2018-2023)
- 3.6 New Products and Potential Entrants
- 3.7 Mergers & Acquisitions, Expansion

4 WORLD HISTORIC REVIEW FOR CRANKCASE VENTILATION FILTER BY GEOGRAPHIC REGION

- 4.1 World Historic Crankcase Ventilation Filter Market Size by Geographic Region (2018-2023)
- 4.1.1 Global Crankcase Ventilation Filter Annual Sales by Geographic Region (2018-2023)
- 4.1.2 Global Crankcase Ventilation Filter Annual Revenue by Geographic Region (2018-2023)
- 4.2 World Historic Crankcase Ventilation Filter Market Size by Country/Region (2018-2023)
 - 4.2.1 Global Crankcase Ventilation Filter Annual Sales by Country/Region (2018-2023)
- 4.2.2 Global Crankcase Ventilation Filter Annual Revenue by Country/Region (2018-2023)
- 4.3 Americas Crankcase Ventilation Filter Sales Growth
- 4.4 APAC Crankcase Ventilation Filter Sales Growth
- 4.5 Europe Crankcase Ventilation Filter Sales Growth
- 4.6 Middle East & Africa Crankcase Ventilation Filter Sales Growth



5 AMERICAS

- 5.1 Americas Crankcase Ventilation Filter Sales by Country
 - 5.1.1 Americas Crankcase Ventilation Filter Sales by Country (2018-2023)
- 5.1.2 Americas Crankcase Ventilation Filter Revenue by Country (2018-2023)
- 5.2 Americas Crankcase Ventilation Filter Sales by Type
- 5.3 Americas Crankcase Ventilation Filter Sales by Application
- 5.4 United States
- 5.5 Canada
- 5.6 Mexico
- 5.7 Brazil

6 APAC

- 6.1 APAC Crankcase Ventilation Filter Sales by Region
 - 6.1.1 APAC Crankcase Ventilation Filter Sales by Region (2018-2023)
 - 6.1.2 APAC Crankcase Ventilation Filter Revenue by Region (2018-2023)
- 6.2 APAC Crankcase Ventilation Filter Sales by Type
- 6.3 APAC Crankcase Ventilation Filter Sales by Application
- 6.4 China
- 6.5 Japan
- 6.6 South Korea
- 6.7 Southeast Asia
- 6.8 India
- 6.9 Australia
- 6.10 China Taiwan

7 EUROPE

- 7.1 Europe Crankcase Ventilation Filter by Country
 - 7.1.1 Europe Crankcase Ventilation Filter Sales by Country (2018-2023)
 - 7.1.2 Europe Crankcase Ventilation Filter Revenue by Country (2018-2023)
- 7.2 Europe Crankcase Ventilation Filter Sales by Type
- 7.3 Europe Crankcase Ventilation Filter Sales by Application
- 7.4 Germany
- 7.5 France
- 7.6 UK
- 7.7 Italy



7.8 Russia

8 MIDDLE EAST & AFRICA

- 8.1 Middle East & Africa Crankcase Ventilation Filter by Country
 - 8.1.1 Middle East & Africa Crankcase Ventilation Filter Sales by Country (2018-2023)
- 8.1.2 Middle East & Africa Crankcase Ventilation Filter Revenue by Country (2018-2023)
- 8.2 Middle East & Africa Crankcase Ventilation Filter Sales by Type
- 8.3 Middle East & Africa Crankcase Ventilation Filter Sales by Application
- 8.4 Egypt
- 8.5 South Africa
- 8.6 Israel
- 8.7 Turkey
- 8.8 GCC Countries

9 MARKET DRIVERS, CHALLENGES AND TRENDS

- 9.1 Market Drivers & Growth Opportunities
- 9.2 Market Challenges & Risks
- 9.3 Industry Trends

10 MANUFACTURING COST STRUCTURE ANALYSIS

- 10.1 Raw Material and Suppliers
- 10.2 Manufacturing Cost Structure Analysis of Crankcase Ventilation Filter
- 10.3 Manufacturing Process Analysis of Crankcase Ventilation Filter
- 10.4 Industry Chain Structure of Crankcase Ventilation Filter

11 MARKETING, DISTRIBUTORS AND CUSTOMER

- 11.1 Sales Channel
 - 11.1.1 Direct Channels
 - 11.1.2 Indirect Channels
- 11.2 Crankcase Ventilation Filter Distributors
- 11.3 Crankcase Ventilation Filter Customer

12 WORLD FORECAST REVIEW FOR CRANKCASE VENTILATION FILTER BY GEOGRAPHIC REGION



- 12.1 Global Crankcase Ventilation Filter Market Size Forecast by Region
 - 12.1.1 Global Crankcase Ventilation Filter Forecast by Region (2024-2029)
- 12.1.2 Global Crankcase Ventilation Filter Annual Revenue Forecast by Region (2024-2029)
- 12.2 Americas Forecast by Country
- 12.3 APAC Forecast by Region
- 12.4 Europe Forecast by Country
- 12.5 Middle East & Africa Forecast by Country
- 12.6 Global Crankcase Ventilation Filter Forecast by Type
- 12.7 Global Crankcase Ventilation Filter Forecast by Application

13 KEY PLAYERS ANALYSIS

- 13.1 Parker Hannifin
 - 13.1.1 Parker Hannifin Company Information
- 13.1.2 Parker Hannifin Crankcase Ventilation Filter Product Portfolios and Specifications
- 13.1.3 Parker Hannifin Crankcase Ventilation Filter Sales, Revenue, Price and Gross Margin (2018-2023)
 - 13.1.4 Parker Hannifin Main Business Overview
 - 13.1.5 Parker Hannifin Latest Developments
- 13.2 Fleetguard
 - 13.2.1 Fleetguard Company Information
 - 13.2.2 Fleetguard Crankcase Ventilation Filter Product Portfolios and Specifications
- 13.2.3 Fleetguard Crankcase Ventilation Filter Sales, Revenue, Price and Gross Margin (2018-2023)
 - 13.2.4 Fleetguard Main Business Overview
 - 13.2.5 Fleetguard Latest Developments
- 13.3 K&N
 - 13.3.1 K&N Company Information
 - 13.3.2 K&N Crankcase Ventilation Filter Product Portfolios and Specifications
- 13.3.3 K&N Crankcase Ventilation Filter Sales, Revenue, Price and Gross Margin (2018-2023)
 - 13.3.4 K&N Main Business Overview
 - 13.3.5 K&N Latest Developments
- 13.4 Walker Airsep
 - 13.4.1 Walker Airsep Company Information
 - 13.4.2 Walker Airsep Crankcase Ventilation Filter Product Portfolios and Specifications



- 13.4.3 Walker Airsep Crankcase Ventilation Filter Sales, Revenue, Price and Gross Margin (2018-2023)
 - 13.4.4 Walker Airsep Main Business Overview
 - 13.4.5 Walker Airsep Latest Developments
- 13.5 S&B
 - 13.5.1 S&B Company Information
 - 13.5.2 S&B Crankcase Ventilation Filter Product Portfolios and Specifications
- 13.5.3 S&B Crankcase Ventilation Filter Sales, Revenue, Price and Gross Margin (2018-2023)
 - 13.5.4 S&B Main Business Overview
 - 13.5.5 S&B Latest Developments
- 13.6 General Filter Technologies
- 13.6.1 General Filter Technologies Company Information
- 13.6.2 General Filter Technologies Crankcase Ventilation Filter Product Portfolios and Specifications
- 13.6.3 General Filter Technologies Crankcase Ventilation Filter Sales, Revenue, Price and Gross Margin (2018-2023)
 - 13.6.4 General Filter Technologies Main Business Overview
 - 13.6.5 General Filter Technologies Latest Developments
- 13.7 Walker Performance Filtration
 - 13.7.1 Walker Performance Filtration Company Information
- 13.7.2 Walker Performance Filtration Crankcase Ventilation Filter Product Portfolios and Specifications
- 13.7.3 Walker Performance Filtration Crankcase Ventilation Filter Sales, Revenue, Price and Gross Margin (2018-2023)
 - 13.7.4 Walker Performance Filtration Main Business Overview
 - 13.7.5 Walker Performance Filtration Latest Developments
- 13.8 Porex
 - 13.8.1 Porex Company Information
 - 13.8.2 Porex Crankcase Ventilation Filter Product Portfolios and Specifications
- 13.8.3 Porex Crankcase Ventilation Filter Sales, Revenue, Price and Gross Margin (2018-2023)
 - 13.8.4 Porex Main Business Overview
 - 13.8.5 Porex Latest Developments
- 13.9 Mann Hummel
 - 13.9.1 Mann Hummel Company Information
- 13.9.2 Mann Hummel Crankcase Ventilation Filter Product Portfolios and Specifications
- 13.9.3 Mann Hummel Crankcase Ventilation Filter Sales, Revenue, Price and Gross



Margin (2018-2023)

13.9.4 Mann Hummel Main Business Overview

13.9.5 Mann Hummel Latest Developments

14 RESEARCH FINDINGS AND CONCLUSION



List Of Tables

LIST OF TABLES

- Table 1. Crankcase Ventilation Filter Annual Sales CAGR by Geographic Region (2018, 2022 & 2029) & (\$ millions)
- Table 2. Crankcase Ventilation Filter Annual Sales CAGR by Country/Region (2018, 2022 & 2029) & (\$ millions)
- Table 3. Major Players of Open Type
- Table 4. Major Players of Closed Type
- Table 5. Global Crankcase Ventilation Filter Sales by Type (2018-2023) & (K Units)
- Table 6. Global Crankcase Ventilation Filter Sales Market Share by Type (2018-2023)
- Table 7. Global Crankcase Ventilation Filter Revenue by Type (2018-2023) & (\$ million)
- Table 8. Global Crankcase Ventilation Filter Revenue Market Share by Type (2018-2023)
- Table 9. Global Crankcase Ventilation Filter Sale Price by Type (2018-2023) & (US\$/Unit)
- Table 10. Global Crankcase Ventilation Filter Sales by Application (2018-2023) & (K Units)
- Table 11. Global Crankcase Ventilation Filter Sales Market Share by Application (2018-2023)
- Table 12. Global Crankcase Ventilation Filter Revenue by Application (2018-2023)
- Table 13. Global Crankcase Ventilation Filter Revenue Market Share by Application (2018-2023)
- Table 14. Global Crankcase Ventilation Filter Sale Price by Application (2018-2023) & (US\$/Unit)
- Table 15. Global Crankcase Ventilation Filter Sales by Company (2018-2023) & (K Units)
- Table 16. Global Crankcase Ventilation Filter Sales Market Share by Company (2018-2023)
- Table 17. Global Crankcase Ventilation Filter Revenue by Company (2018-2023) (\$ Millions)
- Table 18. Global Crankcase Ventilation Filter Revenue Market Share by Company (2018-2023)
- Table 19. Global Crankcase Ventilation Filter Sale Price by Company (2018-2023) & (US\$/Unit)
- Table 20. Key Manufacturers Crankcase Ventilation Filter Producing Area Distribution and Sales Area
- Table 21. Players Crankcase Ventilation Filter Products Offered



- Table 22. Crankcase Ventilation Filter Concentration Ratio (CR3, CR5 and CR10) & (2018-2023)
- Table 23. New Products and Potential Entrants
- Table 24. Mergers & Acquisitions, Expansion
- Table 25. Global Crankcase Ventilation Filter Sales by Geographic Region (2018-2023) & (K Units)
- Table 26. Global Crankcase Ventilation Filter Sales Market Share Geographic Region (2018-2023)
- Table 27. Global Crankcase Ventilation Filter Revenue by Geographic Region (2018-2023) & (\$ millions)
- Table 28. Global Crankcase Ventilation Filter Revenue Market Share by Geographic Region (2018-2023)
- Table 29. Global Crankcase Ventilation Filter Sales by Country/Region (2018-2023) & (K Units)
- Table 30. Global Crankcase Ventilation Filter Sales Market Share by Country/Region (2018-2023)
- Table 31. Global Crankcase Ventilation Filter Revenue by Country/Region (2018-2023) & (\$ millions)
- Table 32. Global Crankcase Ventilation Filter Revenue Market Share by Country/Region (2018-2023)
- Table 33. Americas Crankcase Ventilation Filter Sales by Country (2018-2023) & (K Units)
- Table 34. Americas Crankcase Ventilation Filter Sales Market Share by Country (2018-2023)
- Table 35. Americas Crankcase Ventilation Filter Revenue by Country (2018-2023) & (\$ Millions)
- Table 36. Americas Crankcase Ventilation Filter Revenue Market Share by Country (2018-2023)
- Table 37. Americas Crankcase Ventilation Filter Sales by Type (2018-2023) & (K Units)
- Table 38. Americas Crankcase Ventilation Filter Sales by Application (2018-2023) & (K Units)
- Table 39. APAC Crankcase Ventilation Filter Sales by Region (2018-2023) & (K Units)
- Table 40. APAC Crankcase Ventilation Filter Sales Market Share by Region (2018-2023)
- Table 41. APAC Crankcase Ventilation Filter Revenue by Region (2018-2023) & (\$ Millions)
- Table 42. APAC Crankcase Ventilation Filter Revenue Market Share by Region (2018-2023)
- Table 43. APAC Crankcase Ventilation Filter Sales by Type (2018-2023) & (K Units)



- Table 44. APAC Crankcase Ventilation Filter Sales by Application (2018-2023) & (K Units)
- Table 45. Europe Crankcase Ventilation Filter Sales by Country (2018-2023) & (K Units)
- Table 46. Europe Crankcase Ventilation Filter Sales Market Share by Country (2018-2023)
- Table 47. Europe Crankcase Ventilation Filter Revenue by Country (2018-2023) & (\$ Millions)
- Table 48. Europe Crankcase Ventilation Filter Revenue Market Share by Country (2018-2023)
- Table 49. Europe Crankcase Ventilation Filter Sales by Type (2018-2023) & (K Units)
- Table 50. Europe Crankcase Ventilation Filter Sales by Application (2018-2023) & (K Units)
- Table 51. Middle East & Africa Crankcase Ventilation Filter Sales by Country (2018-2023) & (K Units)
- Table 52. Middle East & Africa Crankcase Ventilation Filter Sales Market Share by Country (2018-2023)
- Table 53. Middle East & Africa Crankcase Ventilation Filter Revenue by Country (2018-2023) & (\$ Millions)
- Table 54. Middle East & Africa Crankcase Ventilation Filter Revenue Market Share by Country (2018-2023)
- Table 55. Middle East & Africa Crankcase Ventilation Filter Sales by Type (2018-2023) & (K Units)
- Table 56. Middle East & Africa Crankcase Ventilation Filter Sales by Application (2018-2023) & (K Units)
- Table 57. Key Market Drivers & Growth Opportunities of Crankcase Ventilation Filter
- Table 58. Key Market Challenges & Risks of Crankcase Ventilation Filter
- Table 59. Key Industry Trends of Crankcase Ventilation Filter
- Table 60. Crankcase Ventilation Filter Raw Material
- Table 61. Key Suppliers of Raw Materials
- Table 62. Crankcase Ventilation Filter Distributors List
- Table 63. Crankcase Ventilation Filter Customer List
- Table 64. Global Crankcase Ventilation Filter Sales Forecast by Region (2024-2029) & (K Units)
- Table 65. Global Crankcase Ventilation Filter Revenue Forecast by Region (2024-2029) & (\$ millions)
- Table 66. Americas Crankcase Ventilation Filter Sales Forecast by Country (2024-2029) & (K Units)
- Table 67. Americas Crankcase Ventilation Filter Revenue Forecast by Country (2024-2029) & (\$ millions)



Table 68. APAC Crankcase Ventilation Filter Sales Forecast by Region (2024-2029) & (K Units)

Table 69. APAC Crankcase Ventilation Filter Revenue Forecast by Region (2024-2029) & (\$ millions)

Table 70. Europe Crankcase Ventilation Filter Sales Forecast by Country (2024-2029) & (K Units)

Table 71. Europe Crankcase Ventilation Filter Revenue Forecast by Country (2024-2029) & (\$ millions)

Table 72. Middle East & Africa Crankcase Ventilation Filter Sales Forecast by Country (2024-2029) & (K Units)

Table 73. Middle East & Africa Crankcase Ventilation Filter Revenue Forecast by Country (2024-2029) & (\$ millions)

Table 74. Global Crankcase Ventilation Filter Sales Forecast by Type (2024-2029) & (K Units)

Table 75. Global Crankcase Ventilation Filter Revenue Forecast by Type (2024-2029) & (\$ Millions)

Table 76. Global Crankcase Ventilation Filter Sales Forecast by Application (2024-2029) & (K Units)

Table 77. Global Crankcase Ventilation Filter Revenue Forecast by Application (2024-2029) & (\$ Millions)

Table 78. Parker Hannifin Basic Information, Crankcase Ventilation Filter Manufacturing Base, Sales Area and Its Competitors

Table 79. Parker Hannifin Crankcase Ventilation Filter Product Portfolios and Specifications

Table 80. Parker Hannifin Crankcase Ventilation Filter Sales (K Units), Revenue (\$ Million), Price (US\$/Unit) and Gross Margin (2018-2023)

Table 81. Parker Hannifin Main Business

Table 82. Parker Hannifin Latest Developments

Table 83. Fleetguard Basic Information, Crankcase Ventilation Filter Manufacturing Base, Sales Area and Its Competitors

Table 84. Fleetguard Crankcase Ventilation Filter Product Portfolios and Specifications

Table 85. Fleetguard Crankcase Ventilation Filter Sales (K Units), Revenue (\$ Million),

Price (US\$/Unit) and Gross Margin (2018-2023)

Table 86. Fleetguard Main Business

Table 87. Fleetguard Latest Developments

Table 88. K&N Basic Information, Crankcase Ventilation Filter Manufacturing Base,

Sales Area and Its Competitors

Table 89. K&N Crankcase Ventilation Filter Product Portfolios and Specifications

Table 90. K&N Crankcase Ventilation Filter Sales (K Units), Revenue (\$ Million), Price



(US\$/Unit) and Gross Margin (2018-2023)

Table 91. K&N Main Business

Table 92. K&N Latest Developments

Table 93. Walker Airsep Basic Information, Crankcase Ventilation Filter Manufacturing

Base, Sales Area and Its Competitors

Table 94. Walker Airsep Crankcase Ventilation Filter Product Portfolios and Specifications

Table 95. Walker Airsep Crankcase Ventilation Filter Sales (K Units), Revenue (\$

Million), Price (US\$/Unit) and Gross Margin (2018-2023)

Table 96. Walker Airsep Main Business

Table 97. Walker Airsep Latest Developments

Table 98. S&B Basic Information, Crankcase Ventilation Filter Manufacturing Base,

Sales Area and Its Competitors

Table 99. S&B Crankcase Ventilation Filter Product Portfolios and Specifications

Table 100. S&B Crankcase Ventilation Filter Sales (K Units), Revenue (\$ Million), Price (US\$/Unit) and Gross Margin (2018-2023)

Table 101. S&B Main Business

Table 102. S&B Latest Developments

Table 103. General Filter Technologies Basic Information, Crankcase Ventilation Filter Manufacturing Base, Sales Area and Its Competitors

Table 104. General Filter Technologies Crankcase Ventilation Filter Product Portfolios and Specifications

Table 105. General Filter Technologies Crankcase Ventilation Filter Sales (K Units),

Revenue (\$ Million), Price (US\$/Unit) and Gross Margin (2018-2023)

Table 106. General Filter Technologies Main Business

Table 107. General Filter Technologies Latest Developments

Table 108. Walker Performance Filtration Basic Information, Crankcase Ventilation

Filter Manufacturing Base, Sales Area and Its Competitors

Table 109. Walker Performance Filtration Crankcase Ventilation Filter Product Portfolios and Specifications

Table 110. Walker Performance Filtration Crankcase Ventilation Filter Sales (K Units),

Revenue (\$ Million), Price (US\$/Unit) and Gross Margin (2018-2023)

Table 111. Walker Performance Filtration Main Business

Table 112. Walker Performance Filtration Latest Developments

Table 113. Porex Basic Information, Crankcase Ventilation Filter Manufacturing Base,

Sales Area and Its Competitors

Table 114. Porex Crankcase Ventilation Filter Product Portfolios and Specifications

Table 115. Porex Crankcase Ventilation Filter Sales (K Units), Revenue (\$ Million),

Price (US\$/Unit) and Gross Margin (2018-2023)



Table 116. Porex Main Business

Table 117. Porex Latest Developments

Table 118. Mann Hummel Basic Information, Crankcase Ventilation Filter Manufacturing

Base, Sales Area and Its Competitors

Table 119. Mann Hummel Crankcase Ventilation Filter Product Portfolios and

Specifications

Table 120. Mann Hummel Crankcase Ventilation Filter Sales (K Units), Revenue (\$

Million), Price (US\$/Unit) and Gross Margin (2018-2023)

Table 121. Mann Hummel Main Business

Table 122. Mann Hummel Latest Developments



List Of Figures

LIST OF FIGURES

- Figure 1. Picture of Crankcase Ventilation Filter
- Figure 2. Crankcase Ventilation Filter Report Years Considered
- Figure 3. Research Objectives
- Figure 4. Research Methodology
- Figure 5. Research Process and Data Source
- Figure 6. Global Crankcase Ventilation Filter Sales Growth Rate 2018-2029 (K Units)
- Figure 7. Global Crankcase Ventilation Filter Revenue Growth Rate 2018-2029 (\$ Millions)
- Figure 8. Crankcase Ventilation Filter Sales by Region (2018, 2022 & 2029) & (\$ Millions)
- Figure 9. Product Picture of Open Type
- Figure 10. Product Picture of Closed Type
- Figure 11. Global Crankcase Ventilation Filter Sales Market Share by Type in 2022
- Figure 12. Global Crankcase Ventilation Filter Revenue Market Share by Type (2018-2023)
- Figure 13. Crankcase Ventilation Filter Consumed in Commercial Vehicle
- Figure 14. Global Crankcase Ventilation Filter Market: Commercial Vehicle (2018-2023) & (K Units)
- Figure 15. Crankcase Ventilation Filter Consumed in Passenger Car
- Figure 16. Global Crankcase Ventilation Filter Market: Passenger Car (2018-2023) & (K Units)
- Figure 17. Global Crankcase Ventilation Filter Sales Market Share by Application (2022)
- Figure 18. Global Crankcase Ventilation Filter Revenue Market Share by Application in 2022
- Figure 19. Crankcase Ventilation Filter Sales Market by Company in 2022 (K Units)
- Figure 20. Global Crankcase Ventilation Filter Sales Market Share by Company in 2022
- Figure 21. Crankcase Ventilation Filter Revenue Market by Company in 2022 (\$ Million)
- Figure 22. Global Crankcase Ventilation Filter Revenue Market Share by Company in 2022
- Figure 23. Global Crankcase Ventilation Filter Sales Market Share by Geographic Region (2018-2023)
- Figure 24. Global Crankcase Ventilation Filter Revenue Market Share by Geographic Region in 2022
- Figure 25. Americas Crankcase Ventilation Filter Sales 2018-2023 (K Units)
- Figure 26. Americas Crankcase Ventilation Filter Revenue 2018-2023 (\$ Millions)



- Figure 27. APAC Crankcase Ventilation Filter Sales 2018-2023 (K Units)
- Figure 28. APAC Crankcase Ventilation Filter Revenue 2018-2023 (\$ Millions)
- Figure 29. Europe Crankcase Ventilation Filter Sales 2018-2023 (K Units)
- Figure 30. Europe Crankcase Ventilation Filter Revenue 2018-2023 (\$ Millions)
- Figure 31. Middle East & Africa Crankcase Ventilation Filter Sales 2018-2023 (K Units)
- Figure 32. Middle East & Africa Crankcase Ventilation Filter Revenue 2018-2023 (\$ Millions)
- Figure 33. Americas Crankcase Ventilation Filter Sales Market Share by Country in 2022
- Figure 34. Americas Crankcase Ventilation Filter Revenue Market Share by Country in 2022
- Figure 35. Americas Crankcase Ventilation Filter Sales Market Share by Type (2018-2023)
- Figure 36. Americas Crankcase Ventilation Filter Sales Market Share by Application (2018-2023)
- Figure 37. United States Crankcase Ventilation Filter Revenue Growth 2018-2023 (\$ Millions)
- Figure 38. Canada Crankcase Ventilation Filter Revenue Growth 2018-2023 (\$ Millions)
- Figure 39. Mexico Crankcase Ventilation Filter Revenue Growth 2018-2023 (\$ Millions)
- Figure 40. Brazil Crankcase Ventilation Filter Revenue Growth 2018-2023 (\$ Millions)
- Figure 41. APAC Crankcase Ventilation Filter Sales Market Share by Region in 2022
- Figure 42. APAC Crankcase Ventilation Filter Revenue Market Share by Regions in 2022
- Figure 43. APAC Crankcase Ventilation Filter Sales Market Share by Type (2018-2023)
- Figure 44. APAC Crankcase Ventilation Filter Sales Market Share by Application (2018-2023)
- Figure 45. China Crankcase Ventilation Filter Revenue Growth 2018-2023 (\$ Millions)
- Figure 46. Japan Crankcase Ventilation Filter Revenue Growth 2018-2023 (\$ Millions)
- Figure 47. South Korea Crankcase Ventilation Filter Revenue Growth 2018-2023 (\$ Millions)
- Figure 48. Southeast Asia Crankcase Ventilation Filter Revenue Growth 2018-2023 (\$ Millions)
- Figure 49. India Crankcase Ventilation Filter Revenue Growth 2018-2023 (\$ Millions)
- Figure 50. Australia Crankcase Ventilation Filter Revenue Growth 2018-2023 (\$ Millions)
- Figure 51. China Taiwan Crankcase Ventilation Filter Revenue Growth 2018-2023 (\$ Millions)
- Figure 52. Europe Crankcase Ventilation Filter Sales Market Share by Country in 2022
- Figure 53. Europe Crankcase Ventilation Filter Revenue Market Share by Country in



2022

- Figure 54. Europe Crankcase Ventilation Filter Sales Market Share by Type (2018-2023)
- Figure 55. Europe Crankcase Ventilation Filter Sales Market Share by Application (2018-2023)
- Figure 56. Germany Crankcase Ventilation Filter Revenue Growth 2018-2023 (\$ Millions)
- Figure 57. France Crankcase Ventilation Filter Revenue Growth 2018-2023 (\$ Millions)
- Figure 58. UK Crankcase Ventilation Filter Revenue Growth 2018-2023 (\$ Millions)
- Figure 59. Italy Crankcase Ventilation Filter Revenue Growth 2018-2023 (\$ Millions)
- Figure 60. Russia Crankcase Ventilation Filter Revenue Growth 2018-2023 (\$ Millions)
- Figure 61. Middle East & Africa Crankcase Ventilation Filter Sales Market Share by Country in 2022
- Figure 62. Middle East & Africa Crankcase Ventilation Filter Revenue Market Share by Country in 2022
- Figure 63. Middle East & Africa Crankcase Ventilation Filter Sales Market Share by Type (2018-2023)
- Figure 64. Middle East & Africa Crankcase Ventilation Filter Sales Market Share by Application (2018-2023)
- Figure 65. Egypt Crankcase Ventilation Filter Revenue Growth 2018-2023 (\$ Millions)
- Figure 66. South Africa Crankcase Ventilation Filter Revenue Growth 2018-2023 (\$ Millions)
- Figure 67. Israel Crankcase Ventilation Filter Revenue Growth 2018-2023 (\$ Millions)
- Figure 68. Turkey Crankcase Ventilation Filter Revenue Growth 2018-2023 (\$ Millions)
- Figure 69. GCC Country Crankcase Ventilation Filter Revenue Growth 2018-2023 (\$ Millions)
- Figure 70. Manufacturing Cost Structure Analysis of Crankcase Ventilation Filter in 2022
- Figure 71. Manufacturing Process Analysis of Crankcase Ventilation Filter
- Figure 72. Industry Chain Structure of Crankcase Ventilation Filter
- Figure 73. Channels of Distribution
- Figure 74. Global Crankcase Ventilation Filter Sales Market Forecast by Region (2024-2029)
- Figure 75. Global Crankcase Ventilation Filter Revenue Market Share Forecast by Region (2024-2029)
- Figure 76. Global Crankcase Ventilation Filter Sales Market Share Forecast by Type (2024-2029)
- Figure 77. Global Crankcase Ventilation Filter Revenue Market Share Forecast by Type (2024-2029)
- Figure 78. Global Crankcase Ventilation Filter Sales Market Share Forecast by



Application (2024-2029)

Figure 79. Global Crankcase Ventilation Filter Revenue Market Share Forecast by Application (2024-2029)



I would like to order

Product name: Global Crankcase Ventilation Filter Market Growth 2023-2029

Product link: https://marketpublishers.com/r/GB4A7180CFD9EN.html

Price: US\$ 3,660.00 (Single User License / Electronic Delivery)

If you want to order Corporate License or Hard Copy, please, contact our Customer

Service:

info@marketpublishers.com

Payment

To pay by Credit Card (Visa, MasterCard, American Express, PayPal), please, click button on product page https://marketpublishers.com/r/GB4A7180CFD9EN.html

To pay by Wire Transfer, please, fill in your contact details in the form below:

First name:	
Last name:	
Email:	
Company:	
Address:	
City:	
Zip code:	
Country:	
Tel:	
Fax:	
Your message:	
	**All fields are required
	Custumer signature

Please, note that by ordering from marketpublishers.com you are agreeing to our Terms & Conditions at https://marketpublishers.com/docs/terms.html

To place an order via fax simply print this form, fill in the information below and fax the completed form to +44 20 7900 3970