

Global Crane Gear Box Market Growth 2023-2029

https://marketpublishers.com/r/G629F573411BEN.html

Date: November 2023

Pages: 119

Price: US\$ 3,660.00 (Single User License)

ID: G629F573411BEN

Abstracts

The report requires updating with new data and is sent in 48 hours after order is placed.

According to our LPI (LP Information) latest study, the global Crane Gear Box market size was valued at US\$ million in 2022. With growing demand in downstream market, the Crane Gear Box is forecast to a readjusted size of US\$ million by 2029 with a CAGR of % during review period.

The research report highlights the growth potential of the global Crane Gear Box market. Crane Gear Box are expected to show stable growth in the future market. However, product differentiation, reducing costs, and supply chain optimization remain crucial for the widespread adoption of Crane Gear Box. Market players need to invest in research and development, forge strategic partnerships, and align their offerings with evolving consumer preferences to capitalize on the immense opportunities presented by the Crane Gear Box market.

Key Features:

The report on Crane Gear Box market reflects various aspects and provide valuable insights into the industry.

Market Size and Growth: The research report provide an overview of the current size and growth of the Crane Gear Box market. It may include historical data, market segmentation by Type (e.g., Bridge Type, Door Type), and regional breakdowns.

Market Drivers and Challenges: The report can identify and analyse the factors driving the growth of the Crane Gear Box market, such as government regulations, environmental concerns, technological advancements, and changing consumer preferences. It can also highlight the challenges faced by the industry, including



infrastructure limitations, range anxiety, and high upfront costs.

Competitive Landscape: The research report provides analysis of the competitive landscape within the Crane Gear Box market. It includes profiles of key players, their market share, strategies, and product offerings. The report can also highlight emerging players and their potential impact on the market.

Technological Developments: The research report can delve into the latest technological developments in the Crane Gear Box industry. This include advancements in Crane Gear Box technology, Crane Gear Box new entrants, Crane Gear Box new investment, and other innovations that are shaping the future of Crane Gear Box.

Downstream Procumbent Preference: The report can shed light on customer procumbent behaviour and adoption trends in the Crane Gear Box market. It includes factors influencing customer ' purchasing decisions, preferences for Crane Gear Box product.

Government Policies and Incentives: The research report analyse the impact of government policies and incentives on the Crane Gear Box market. This may include an assessment of regulatory frameworks, subsidies, tax incentives, and other measures aimed at promoting Crane Gear Box market. The report also evaluates the effectiveness of these policies in driving market growth.

Environmental Impact and Sustainability: The research report assess the environmental impact and sustainability aspects of the Crane Gear Box market.

Market Forecasts and Future Outlook: Based on the analysis conducted, the research report provide market forecasts and outlook for the Crane Gear Box industry. This includes projections of market size, growth rates, regional trends, and predictions on technological advancements and policy developments.

Recommendations and Opportunities: The report conclude with recommendations for industry stakeholders, policymakers, and investors. It highlights potential opportunities for market players to capitalize on emerging trends, overcome challenges, and contribute to the growth and development of the Crane Gear Box market.

Market Segmentation:



Crane Gear Box market is split by Type and by Application. For the period 2018-2029, the growth among segments provides accurate calculations and forecasts for consumption value by Type, and by Application in terms of volume and value.

Segmentation	by type	
Bridge	Туре	
Door Ty	ype	
Other		
Segmentation l	by application	
Automo	Automobile Manufacturing	
Colliery	,	
Paper		
Electric	Electricity	
Mine		
Other		
This report also	o splits the market by region:	
America	Americas	
	United States	
	Canada	
	Mexico	

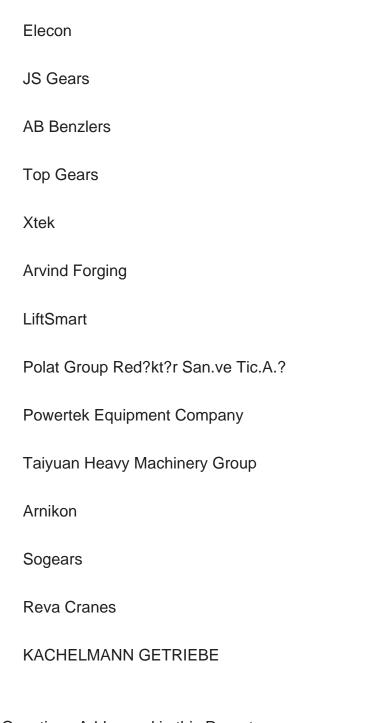
Brazil



APAC		
	China	
	Japan	
	Korea	
	Southeast Asia	
	India	
	Australia	
Europe		
	Germany	
	France	
	UK	
	Italy	
	Russia	
Middle	East & Africa	
	Egypt	
	South Africa	
	Israel	
	Turkey	
	GCC Countries	



The below companies that are profiled have been selected based on inputs gathered from primary experts and analyzing the company's coverage, product portfolio, its market penetration.



Key Questions Addressed in this Report

What is the 10-year outlook for the global Crane Gear Box market?

What factors are driving Crane Gear Box market growth, globally and by region?



Which technologies are poised for the fastest growth by market and region?

How do Crane Gear Box market opportunities vary by end market size?

How does Crane Gear Box break out type, application?



Contents

The report requires updating with new data and is sent in 48 hours after order is placed.

According to our LPI (LP Information) latest study, the global Crane Gear Box market size was valued at US\$ million in 2022. With growing demand in downstream market, the Crane Gear Box is forecast to a readjusted size of US\$ million by 2029 with a CAGR of % during review period.

The research report highlights the growth potential of the global Crane Gear Box market. Crane Gear Box are expected to show stable growth in the future market. However, product differentiation, reducing costs, and supply chain optimization remain crucial for the widespread adoption of Crane Gear Box. Market players need to invest in research and development, forge strategic partnerships, and align their offerings with evolving consumer preferences to capitalize on the immense opportunities presented by the Crane Gear Box market.

Key Features:

The report on Crane Gear Box market reflects various aspects and provide valuable insights into the industry.

Market Size and Growth: The research report provide an overview of the current size and growth of the Crane Gear Box market. It may include historical data, market segmentation by Type (e.g., Bridge Type, Door Type), and regional breakdowns.

Market Drivers and Challenges: The report can identify and analyse the factors driving the growth of the Crane Gear Box market, such as government regulations, environmental concerns, technological advancements, and changing consumer preferences. It can also highlight the challenges faced by the industry, including infrastructure limitations, range anxiety, and high upfront costs.

Competitive Landscape: The research report provides analysis of the competitive landscape within the Crane Gear Box market. It includes profiles of key players, their market share, strategies, and product offerings. The report can also highlight emerging players and their potential impact on the market.

Technological Developments: The research report can delve into the latest



technological developments in the Crane Gear Box industry. This include advancements in Crane Gear Box technology, Crane Gear Box new entrants, Crane Gear Box new investment, and other innovations that are shaping the future of Crane Gear Box.

Downstream Procumbent Preference: The report can shed light on customer procumbent behaviour and adoption trends in the Crane Gear Box market. It includes factors influencing customer ' purchasing decisions, preferences for Crane Gear Box product.

Government Policies and Incentives: The research report analyse the impact of government policies and incentives on the Crane Gear Box market. This may include an assessment of regulatory frameworks, subsidies, tax incentives, and other measures aimed at promoting Crane Gear Box market. The report also evaluates the effectiveness of these policies in driving market growth.

Environmental Impact and Sustainability: The research report assess the environmental impact and sustainability aspects of the Crane Gear Box market.

Market Forecasts and Future Outlook: Based on the analysis conducted, the research report provide market forecasts and outlook for the Crane Gear Box industry. This includes projections of market size, growth rates, regional trends, and predictions on technological advancements and policy developments.

Recommendations and Opportunities: The report conclude with recommendations for industry stakeholders, policymakers, and investors. It highlights potential opportunities for market players to capitalize on emerging trends, overcome challenges, and contribute to the growth and development of the Crane Gear Box market.

Market Segmentation:

Crane Gear Box market is split by Type and by Application. For the period 2018-2029, the growth among segments provides accurate calculations and forecasts for consumption value by Type, and by Application in terms of volume and value.


Segmentation by type

Bridge Type



Door T	ype		
Other			
Segmentation by application			
Autom	obile Manufacturing		
Collier	у		
Paper			
Electric	city		
Mine			
Other			
This report also splits the market by region:			
Americ	cas		
	United States		
	Canada		
	Mexico		
	Brazil		
APAC			
	China		
	Japan		
	Korea		



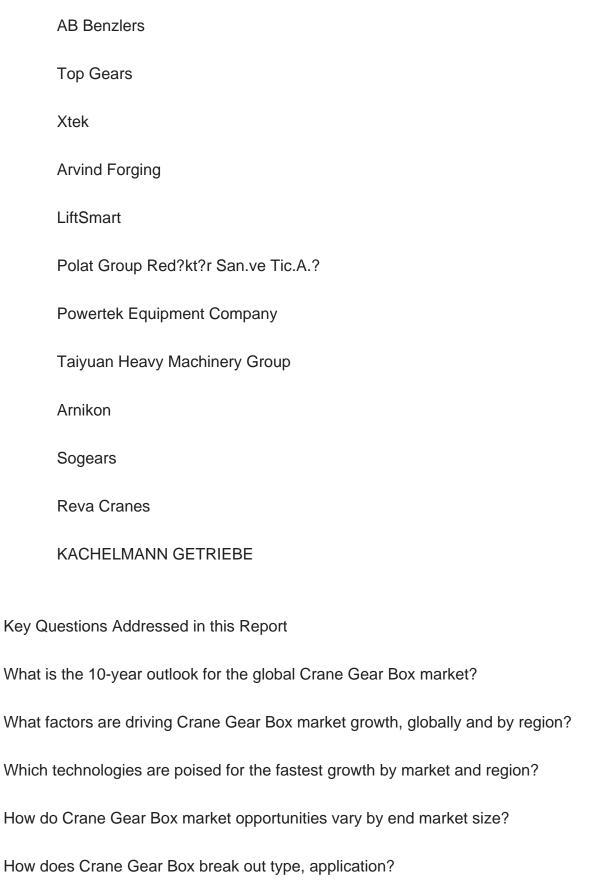


The below companies that are profiled have been selected based on inputs gathered from primary experts and analyzing the company's coverage, product portfolio, its market penetration.

Elecon

JS Gears







List Of Tables

LIST OF TABLES

- Table 1. Crane Gear Box Annual Sales CAGR by Geographic Region (2018, 2022 &
- 2029) & (\$ millions)
- Table 2. Crane Gear Box Annual Sales CAGR by Country/Region (2018, 2022 & 2029)
- & (\$ millions)
- Table 3. Major Players of Bridge Type
- Table 4. Major Players of Door Type
- Table 5. Major Players of Other
- Table 6. Global Crane Gear Box Sales by Type (2018-2023) & (K Units)
- Table 7. Global Crane Gear Box Sales Market Share by Type (2018-2023)
- Table 8. Global Crane Gear Box Revenue by Type (2018-2023) & (\$ million)
- Table 9. Global Crane Gear Box Revenue Market Share by Type (2018-2023)
- Table 10. Global Crane Gear Box Sale Price by Type (2018-2023) & (US\$/Unit)
- Table 11. Global Crane Gear Box Sales by Application (2018-2023) & (K Units)
- Table 12. Global Crane Gear Box Sales Market Share by Application (2018-2023)
- Table 13. Global Crane Gear Box Revenue by Application (2018-2023)
- Table 14. Global Crane Gear Box Revenue Market Share by Application (2018-2023)
- Table 15. Global Crane Gear Box Sale Price by Application (2018-2023) & (US\$/Unit)
- Table 16. Global Crane Gear Box Sales by Company (2018-2023) & (K Units)
- Table 17. Global Crane Gear Box Sales Market Share by Company (2018-2023)
- Table 18. Global Crane Gear Box Revenue by Company (2018-2023) (\$ Millions)
- Table 19. Global Crane Gear Box Revenue Market Share by Company (2018-2023)
- Table 20. Global Crane Gear Box Sale Price by Company (2018-2023) & (US\$/Unit)
- Table 21. Key Manufacturers Crane Gear Box Producing Area Distribution and Sales Area
- Table 22. Players Crane Gear Box Products Offered
- Table 23. Crane Gear Box Concentration Ratio (CR3, CR5 and CR10) & (2018-2023)
- Table 24. New Products and Potential Entrants
- Table 25. Mergers & Acquisitions, Expansion
- Table 26. Global Crane Gear Box Sales by Geographic Region (2018-2023) & (K Units)
- Table 27. Global Crane Gear Box Sales Market Share Geographic Region (2018-2023)
- Table 28. Global Crane Gear Box Revenue by Geographic Region (2018-2023) & (\$ millions)
- Table 29. Global Crane Gear Box Revenue Market Share by Geographic Region (2018-2023)
- Table 30. Global Crane Gear Box Sales by Country/Region (2018-2023) & (K Units)



- Table 31. Global Crane Gear Box Sales Market Share by Country/Region (2018-2023)
- Table 32. Global Crane Gear Box Revenue by Country/Region (2018-2023) & (\$ millions)
- Table 33. Global Crane Gear Box Revenue Market Share by Country/Region (2018-2023)
- Table 34. Americas Crane Gear Box Sales by Country (2018-2023) & (K Units)
- Table 35. Americas Crane Gear Box Sales Market Share by Country (2018-2023)
- Table 36. Americas Crane Gear Box Revenue by Country (2018-2023) & (\$ Millions)
- Table 37. Americas Crane Gear Box Revenue Market Share by Country (2018-2023)
- Table 38. Americas Crane Gear Box Sales by Type (2018-2023) & (K Units)
- Table 39. Americas Crane Gear Box Sales by Application (2018-2023) & (K Units)
- Table 40. APAC Crane Gear Box Sales by Region (2018-2023) & (K Units)
- Table 41. APAC Crane Gear Box Sales Market Share by Region (2018-2023)
- Table 42. APAC Crane Gear Box Revenue by Region (2018-2023) & (\$ Millions)
- Table 43. APAC Crane Gear Box Revenue Market Share by Region (2018-2023)
- Table 44. APAC Crane Gear Box Sales by Type (2018-2023) & (K Units)
- Table 45. APAC Crane Gear Box Sales by Application (2018-2023) & (K Units)
- Table 46. Europe Crane Gear Box Sales by Country (2018-2023) & (K Units)
- Table 47. Europe Crane Gear Box Sales Market Share by Country (2018-2023)
- Table 48. Europe Crane Gear Box Revenue by Country (2018-2023) & (\$ Millions)
- Table 49. Europe Crane Gear Box Revenue Market Share by Country (2018-2023)
- Table 50. Europe Crane Gear Box Sales by Type (2018-2023) & (K Units)
- Table 51. Europe Crane Gear Box Sales by Application (2018-2023) & (K Units)
- Table 52. Middle East & Africa Crane Gear Box Sales by Country (2018-2023) & (K Units)
- Table 53. Middle East & Africa Crane Gear Box Sales Market Share by Country (2018-2023)
- Table 54. Middle East & Africa Crane Gear Box Revenue by Country (2018-2023) & (\$ Millions)
- Table 55. Middle East & Africa Crane Gear Box Revenue Market Share by Country (2018-2023)
- Table 56. Middle East & Africa Crane Gear Box Sales by Type (2018-2023) & (K Units)
- Table 57. Middle East & Africa Crane Gear Box Sales by Application (2018-2023) & (K Units)
- Table 58. Key Market Drivers & Growth Opportunities of Crane Gear Box
- Table 59. Key Market Challenges & Risks of Crane Gear Box
- Table 60. Key Industry Trends of Crane Gear Box
- Table 61. Crane Gear Box Raw Material
- Table 62. Key Suppliers of Raw Materials



- Table 63. Crane Gear Box Distributors List
- Table 64. Crane Gear Box Customer List
- Table 65. Global Crane Gear Box Sales Forecast by Region (2024-2029) & (K Units)
- Table 66. Global Crane Gear Box Revenue Forecast by Region (2024-2029) & (\$ millions)
- Table 67. Americas Crane Gear Box Sales Forecast by Country (2024-2029) & (K Units)
- Table 68. Americas Crane Gear Box Revenue Forecast by Country (2024-2029) & (\$ millions)
- Table 69. APAC Crane Gear Box Sales Forecast by Region (2024-2029) & (K Units)
- Table 70. APAC Crane Gear Box Revenue Forecast by Region (2024-2029) & (\$ millions)
- Table 71. Europe Crane Gear Box Sales Forecast by Country (2024-2029) & (K Units)
- Table 72. Europe Crane Gear Box Revenue Forecast by Country (2024-2029) & (\$ millions)
- Table 73. Middle East & Africa Crane Gear Box Sales Forecast by Country (2024-2029) & (K Units)
- Table 74. Middle East & Africa Crane Gear Box Revenue Forecast by Country (2024-2029) & (\$ millions)
- Table 75. Global Crane Gear Box Sales Forecast by Type (2024-2029) & (K Units)
- Table 76. Global Crane Gear Box Revenue Forecast by Type (2024-2029) & (\$ Millions)
- Table 77. Global Crane Gear Box Sales Forecast by Application (2024-2029) & (K Units)
- Table 78. Global Crane Gear Box Revenue Forecast by Application (2024-2029) & (\$ Millions)
- Table 79. Elecon Basic Information, Crane Gear Box Manufacturing Base, Sales Area and Its Competitors
- Table 80. Elecon Crane Gear Box Product Portfolios and Specifications
- Table 81. Elecon Crane Gear Box Sales (K Units), Revenue (\$ Million), Price (US\$/Unit) and Gross Margin (2018-2023)
- Table 82. Elecon Main Business
- Table 83. Elecon Latest Developments
- Table 84. JS Gears Basic Information, Crane Gear Box Manufacturing Base, Sales Area and Its Competitors
- Table 85. JS Gears Crane Gear Box Product Portfolios and Specifications
- Table 86. JS Gears Crane Gear Box Sales (K Units), Revenue (\$ Million), Price (US\$/Unit) and Gross Margin (2018-2023)
- Table 87. JS Gears Main Business
- Table 88. JS Gears Latest Developments



Table 89. AB Benzlers Basic Information, Crane Gear Box Manufacturing Base, Sales Area and Its Competitors

Table 90. AB Benzlers Crane Gear Box Product Portfolios and Specifications

Table 91. AB Benzlers Crane Gear Box Sales (K Units), Revenue (\$ Million), Price (US\$/Unit) and Gross Margin (2018-2023)

Table 92. AB Benzlers Main Business

Table 93. AB Benzlers Latest Developments

Table 94. Top Gears Basic Information, Crane Gear Box Manufacturing Base, Sales Area and Its Competitors

Table 95. Top Gears Crane Gear Box Product Portfolios and Specifications

Table 96. Top Gears Crane Gear Box Sales (K Units), Revenue (\$ Million), Price (US\$/Unit) and Gross Margin (2018-2023)

Table 97. Top Gears Main Business

Table 98. Top Gears Latest Developments

Table 99. Xtek Basic Information, Crane Gear Box Manufacturing Base, Sales Area and Its Competitors

Table 100. Xtek Crane Gear Box Product Portfolios and Specifications

Table 101. Xtek Crane Gear Box Sales (K Units), Revenue (\$ Million), Price (US\$/Unit) and Gross Margin (2018-2023)

Table 102. Xtek Main Business

Table 103. Xtek Latest Developments

Table 104. Arvind Forging Basic Information, Crane Gear Box Manufacturing Base,

Sales Area and Its Competitors

Table 105. Arvind Forging Crane Gear Box Product Portfolios and Specifications

Table 106. Arvind Forging Crane Gear Box Sales (K Units), Revenue (\$ Million), Price (US\$/Unit) and Gross Margin (2018-2023)

Table 107. Arvind Forging Main Business

Table 108. Arvind Forging Latest Developments

Table 109. LiftSmart Basic Information, Crane Gear Box Manufacturing Base, Sales Area and Its Competitors

Table 110. LiftSmart Crane Gear Box Product Portfolios and Specifications

Table 111. LiftSmart Crane Gear Box Sales (K Units), Revenue (\$ Million), Price (US\$/Unit) and Gross Margin (2018-2023)

Table 112. LiftSmart Main Business

Table 113. LiftSmart Latest Developments

Table 114. Polat Group Red?kt?r San.ve Tic.A.? Basic Information, Crane Gear Box Manufacturing Base, Sales Area and Its Competitors

Table 115. Polat Group Red?kt?r San.ve Tic.A.? Crane Gear Box Product Portfolios and Specifications



Table 116. Polat Group Red?kt?r San.ve Tic.A.? Crane Gear Box Sales (K Units),

Revenue (\$ Million), Price (US\$/Unit) and Gross Margin (2018-2023)

Table 117. Polat Group Red?kt?r San.ve Tic.A.? Main Business

Table 118. Polat Group Red?kt?r San.ve Tic.A.? Latest Developments

Table 119. Powertek Equipment Company Basic Information, Crane Gear Box

Manufacturing Base, Sales Area and Its Competitors

Table 120. Powertek Equipment Company Crane Gear Box Product Portfolios and Specifications

Table 121. Powertek Equipment Company Crane Gear Box Sales (K Units), Revenue (\$ Million), Price (US\$/Unit) and Gross Margin (2018-2023)

Table 122. Powertek Equipment Company Main Business

Table 123. Powertek Equipment Company Latest Developments

Table 124. Taiyuan Heavy Machinery Group Basic Information, Crane Gear Box

Manufacturing Base, Sales Area and Its Competitors

Table 125. Taiyuan Heavy Machinery Group Crane Gear Box Product Portfolios and Specifications

Table 126. Taiyuan Heavy Machinery Group Crane Gear Box Sales (K Units), Revenue (\$ Million), Price (US\$/Unit) and Gross Margin (2018-2023)

Table 127. Taiyuan Heavy Machinery Group Main Business

Table 128. Taiyuan Heavy Machinery Group Latest Developments

Table 129. Arnikon Basic Information, Crane Gear Box Manufacturing Base, Sales Area and Its Competitors

Table 130. Arnikon Crane Gear Box Product Portfolios and Specifications

Table 131. Arnikon Crane Gear Box Sales (K Units), Revenue (\$ Million), Price

(US\$/Unit) and Gross Margin (2018-2023)

Table 132. Arnikon Main Business

Table 133. Arnikon Latest Developments

Table 134. Sogears Basic Information, Crane Gear Box Manufacturing Base, Sales Area and Its Competitors

Table 135. Sogears Crane Gear Box Product Portfolios and Specifications

Table 136. Sogears Crane Gear Box Sales (K Units), Revenue (\$ Million), Price

(US\$/Unit) and Gross Margin (2018-2023)

Table 137. Sogears Main Business

Table 138. Sogears Latest Developments

Table 139. Reva Cranes Basic Information, Crane Gear Box Manufacturing Base, Sales Area and Its Competitors

Table 140. Reva Cranes Crane Gear Box Product Portfolios and Specifications

Table 141. Reva Cranes Crane Gear Box Sales (K Units), Revenue (\$ Million), Price (US\$/Unit) and Gross Margin (2018-2023)



Table 142. Reva Cranes Main Business

Table 143. Reva Cranes Latest Developments

Table 144. KACHELMANN GETRIEBE Basic Information, Crane Gear Box

Manufacturing Base, Sales Area and Its Competitors

Table 145. KACHELMANN GETRIEBE Crane Gear Box Product Portfolios and Specifications

Table 146. KACHELMANN GETRIEBE Crane Gear Box Sales (K Units), Revenue (\$

Million), Price (US\$/Unit) and Gross Margin (2018-2023)

Table 147. KACHELMANN GETRIEBE Main Business

Table 148. KACHELMANN GETRIEBE Latest Developments



List Of Figures

LIST OF FIGURES

- Figure 1. Picture of Crane Gear Box
- Figure 2. Crane Gear Box Report Years Considered
- Figure 3. Research Objectives
- Figure 4. Research Methodology
- Figure 5. Research Process and Data Source
- Figure 6. Global Crane Gear Box Sales Growth Rate 2018-2029 (K Units)
- Figure 7. Global Crane Gear Box Revenue Growth Rate 2018-2029 (\$ Millions)
- Figure 8. Crane Gear Box Sales by Region (2018, 2022 & 2029) & (\$ Millions)
- Figure 9. Product Picture of Bridge Type
- Figure 10. Product Picture of Door Type
- Figure 11. Product Picture of Other
- Figure 12. Global Crane Gear Box Sales Market Share by Type in 2022
- Figure 13. Global Crane Gear Box Revenue Market Share by Type (2018-2023)
- Figure 14. Crane Gear Box Consumed in Automobile Manufacturing
- Figure 15. Global Crane Gear Box Market: Automobile Manufacturing (2018-2023) & (K Units)
- Figure 16. Crane Gear Box Consumed in Colliery
- Figure 17. Global Crane Gear Box Market: Colliery (2018-2023) & (K Units)
- Figure 18. Crane Gear Box Consumed in Paper
- Figure 19. Global Crane Gear Box Market: Paper (2018-2023) & (K Units)
- Figure 20. Crane Gear Box Consumed in Electricity
- Figure 21. Global Crane Gear Box Market: Electricity (2018-2023) & (K Units)
- Figure 22. Crane Gear Box Consumed in Mine
- Figure 23. Global Crane Gear Box Market: Mine (2018-2023) & (K Units)
- Figure 24. Crane Gear Box Consumed in Other
- Figure 25. Global Crane Gear Box Market: Other (2018-2023) & (K Units)
- Figure 26. Global Crane Gear Box Sales Market Share by Application (2022)
- Figure 27. Global Crane Gear Box Revenue Market Share by Application in 2022
- Figure 28. Crane Gear Box Sales Market by Company in 2022 (K Units)
- Figure 29. Global Crane Gear Box Sales Market Share by Company in 2022
- Figure 30. Crane Gear Box Revenue Market by Company in 2022 (\$ Million)
- Figure 31. Global Crane Gear Box Revenue Market Share by Company in 2022
- Figure 32. Global Crane Gear Box Sales Market Share by Geographic Region (2018-2023)
- Figure 33. Global Crane Gear Box Revenue Market Share by Geographic Region in



2022

- Figure 34. Americas Crane Gear Box Sales 2018-2023 (K Units)
- Figure 35. Americas Crane Gear Box Revenue 2018-2023 (\$ Millions)
- Figure 36. APAC Crane Gear Box Sales 2018-2023 (K Units)
- Figure 37. APAC Crane Gear Box Revenue 2018-2023 (\$ Millions)
- Figure 38. Europe Crane Gear Box Sales 2018-2023 (K Units)
- Figure 39. Europe Crane Gear Box Revenue 2018-2023 (\$ Millions)
- Figure 40. Middle East & Africa Crane Gear Box Sales 2018-2023 (K Units)
- Figure 41. Middle East & Africa Crane Gear Box Revenue 2018-2023 (\$ Millions)
- Figure 42. Americas Crane Gear Box Sales Market Share by Country in 2022
- Figure 43. Americas Crane Gear Box Revenue Market Share by Country in 2022
- Figure 44. Americas Crane Gear Box Sales Market Share by Type (2018-2023)
- Figure 45. Americas Crane Gear Box Sales Market Share by Application (2018-2023)
- Figure 46. United States Crane Gear Box Revenue Growth 2018-2023 (\$ Millions)
- Figure 47. Canada Crane Gear Box Revenue Growth 2018-2023 (\$ Millions)
- Figure 48. Mexico Crane Gear Box Revenue Growth 2018-2023 (\$ Millions)
- Figure 49. Brazil Crane Gear Box Revenue Growth 2018-2023 (\$ Millions)
- Figure 50. APAC Crane Gear Box Sales Market Share by Region in 2022
- Figure 51. APAC Crane Gear Box Revenue Market Share by Regions in 2022
- Figure 52. APAC Crane Gear Box Sales Market Share by Type (2018-2023)
- Figure 53. APAC Crane Gear Box Sales Market Share by Application (2018-2023)
- Figure 54. China Crane Gear Box Revenue Growth 2018-2023 (\$ Millions)
- Figure 55. Japan Crane Gear Box Revenue Growth 2018-2023 (\$ Millions)
- Figure 56. South Korea Crane Gear Box Revenue Growth 2018-2023 (\$ Millions)
- Figure 57. Southeast Asia Crane Gear Box Revenue Growth 2018-2023 (\$ Millions)
- Figure 58. India Crane Gear Box Revenue Growth 2018-2023 (\$ Millions)
- Figure 59. Australia Crane Gear Box Revenue Growth 2018-2023 (\$ Millions)
- Figure 60. China Taiwan Crane Gear Box Revenue Growth 2018-2023 (\$ Millions)
- Figure 61. Europe Crane Gear Box Sales Market Share by Country in 2022
- Figure 62. Europe Crane Gear Box Revenue Market Share by Country in 2022
- Figure 63. Europe Crane Gear Box Sales Market Share by Type (2018-2023)
- Figure 64. Europe Crane Gear Box Sales Market Share by Application (2018-2023)
- Figure 65. Germany Crane Gear Box Revenue Growth 2018-2023 (\$ Millions)
- Figure 66. France Crane Gear Box Revenue Growth 2018-2023 (\$ Millions)
- Figure 67. UK Crane Gear Box Revenue Growth 2018-2023 (\$ Millions)
- Figure 68. Italy Crane Gear Box Revenue Growth 2018-2023 (\$ Millions)
- Figure 69. Russia Crane Gear Box Revenue Growth 2018-2023 (\$ Millions)
- Figure 70. Middle East & Africa Crane Gear Box Sales Market Share by Country in 2022



Figure 71. Middle East & Africa Crane Gear Box Revenue Market Share by Country in 2022

Figure 72. Middle East & Africa Crane Gear Box Sales Market Share by Type (2018-2023)

Figure 73. Middle East & Africa Crane Gear Box Sales Market Share by Application (2018-2023)

Figure 74. Egypt Crane Gear Box Revenue Growth 2018-2023 (\$ Millions)

Figure 75. South Africa Crane Gear Box Revenue Growth 2018-2023 (\$ Millions)

Figure 76. Israel Crane Gear Box Revenue Growth 2018-2023 (\$ Millions)

Figure 77. Turkey Crane Gear Box Revenue Growth 2018-2023 (\$ Millions)

Figure 78. GCC Country Crane Gear Box Revenue Growth 2018-2023 (\$ Millions)

Figure 79. Manufacturing Cost Structure Analysis of Crane Gear Box in 2022

Figure 80. Manufacturing Process Analysis of Crane Gear Box

Figure 81. Industry Chain Structure of Crane Gear Box

Figure 82. Channels of Distribution

Figure 83. Global Crane Gear Box Sales Market Forecast by Region (2024-2029)

Figure 84. Global Crane Gear Box Revenue Market Share Forecast by Region (2024-2029)

Figure 85. Global Crane Gear Box Sales Market Share Forecast by Type (2024-2029)

Figure 86. Global Crane Gear Box Revenue Market Share Forecast by Type (2024-2029)

Figure 87. Global Crane Gear Box Sales Market Share Forecast by Application (2024-2029)

Figure 88. Global Crane Gear Box Revenue Market Share Forecast by Application (2024-2029)



I would like to order

Product name: Global Crane Gear Box Market Growth 2023-2029

Product link: https://marketpublishers.com/r/G629F573411BEN.html

Price: US\$ 3,660.00 (Single User License / Electronic Delivery)

If you want to order Corporate License or Hard Copy, please, contact our Customer

Service:

info@marketpublishers.com

Payment

To pay by Credit Card (Visa, MasterCard, American Express, PayPal), please, click button on product page https://marketpublishers.com/r/G629F573411BEN.html

To pay by Wire Transfer, please, fill in your contact details in the form below:

First name:	
Last name:	
Email:	
Company:	
Address:	
City:	
Zip code:	
Country:	
Tel:	
Fax:	
Your message:	
	**All fields are required
	Custumer signature

Please, note that by ordering from marketpublishers.com you are agreeing to our Terms & Conditions at https://marketpublishers.com/docs/terms.html

To place an order via fax simply print this form, fill in the information below and fax the completed form to +44 20 7900 3970