

Global Crack Width Gauge Market Growth 2023-2029

https://marketpublishers.com/r/G1E459CEA045EN.html

Date: September 2023

Pages: 103

Price: US\$ 3,660.00 (Single User License)

ID: G1E459CEA045EN

Abstracts

The report requires updating with new data and is sent in 48 hours after order is placed.

According to our LPI (LP Information) latest study, the global Crack Width Gauge market size was valued at US\$ million in 2022. With growing demand in downstream market and recovery from influence of COVID-19 and the Russia-Ukraine War, the Crack Width Gauge is forecast to a readjusted size of US\$ million by 2029 with a CAGR of % during review period.

The research report highlights the growth potential of the global Crack Width Gauge market. With recovery from influence of COVID-19 and the Russia-Ukraine War, Crack Width Gauge are expected to show stable growth in the future market. However, product differentiation, reducing costs, and supply chain optimization remain crucial for the widespread adoption of Crack Width Gauge. Market players need to invest in research and development, forge strategic partnerships, and align their offerings with evolving consumer preferences to capitalize on the immense opportunities presented by the Crack Width Gauge market.

Key Features:

The report on Crack Width Gauge market reflects various aspects and provide valuable insights into the industry.

Market Size and Growth: The research report provide an overview of the current size and growth of the Crack Width Gauge market. It may include historical data, market segmentation by Type (e.g., 0 - 7 mm, Above 7 mm), and regional breakdowns.

Market Drivers and Challenges: The report can identify and analyse the factors driving the growth of the Crack Width Gauge market, such as government regulations,



environmental concerns, technological advancements, and changing consumer preferences. It can also highlight the challenges faced by the industry, including infrastructure limitations, range anxiety, and high upfront costs.

Competitive Landscape: The research report provides analysis of the competitive landscape within the Crack Width Gauge market. It includes profiles of key players, their market share, strategies, and product offerings. The report can also highlight emerging players and their potential impact on the market.

Technological Developments: The research report can delve into the latest technological developments in the Crack Width Gauge industry. This include advancements in Crack Width Gauge technology, Crack Width Gauge new entrants, Crack Width Gauge new investment, and other innovations that are shaping the future of Crack Width Gauge.

Downstream Procumbent Preference: The report can shed light on customer procumbent behaviour and adoption trends in the Crack Width Gauge market. It includes factors influencing customer 'purchasing decisions, preferences for Crack Width Gauge product.

Government Policies and Incentives: The research report analyse the impact of government policies and incentives on the Crack Width Gauge market. This may include an assessment of regulatory frameworks, subsidies, tax incentives, and other measures aimed at promoting Crack Width Gauge market. The report also evaluates the effectiveness of these policies in driving market growth.

Environmental Impact and Sustainability: The research report assess the environmental impact and sustainability aspects of the Crack Width Gauge market.

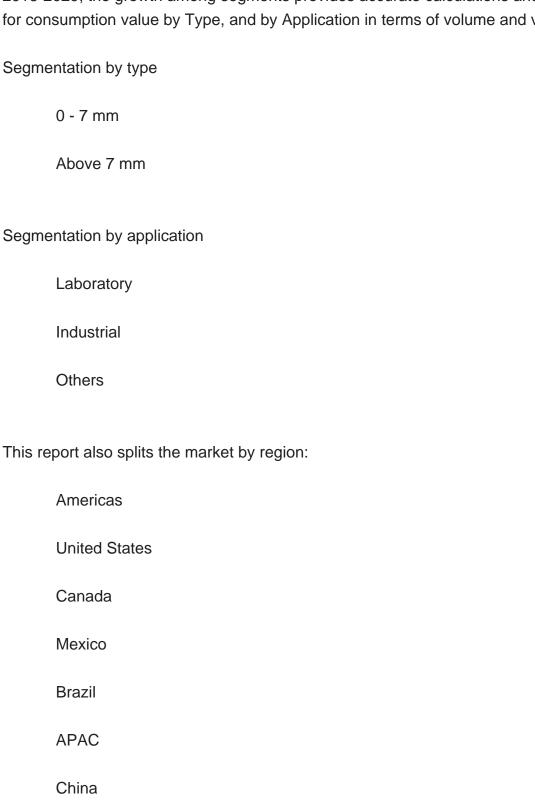
Market Forecasts and Future Outlook: Based on the analysis conducted, the research report provide market forecasts and outlook for the Crack Width Gauge industry. This includes projections of market size, growth rates, regional trends, and predictions on technological advancements and policy developments.

Recommendations and Opportunities: The report conclude with recommendations for industry stakeholders, policymakers, and investors. It highlights potential opportunities for market players to capitalize on emerging trends, overcome challenges, and contribute to the growth and development of the Crack Width Gauge market.



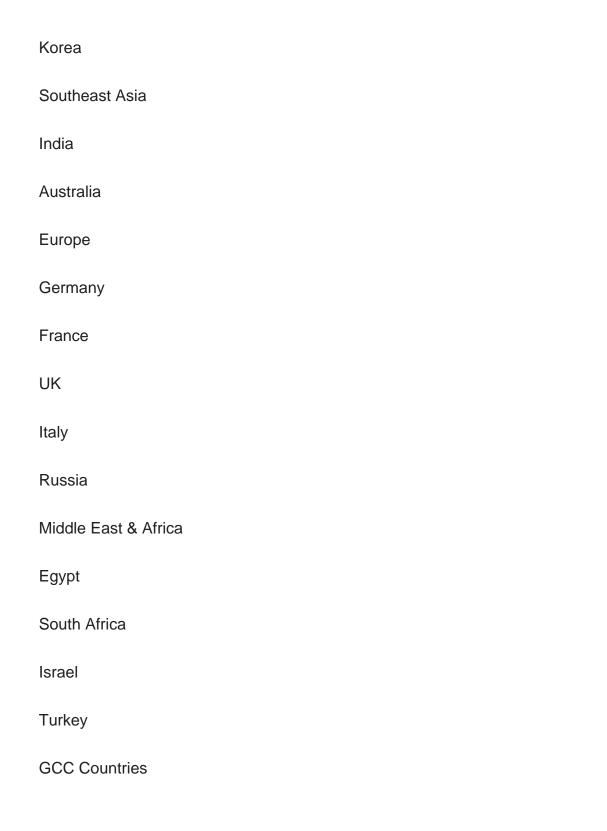
Market Segmentation:

Crack Width Gauge market is split by Type and by Application. For the period 2018-2029, the growth among segments provides accurate calculations and forecasts for consumption value by Type, and by Application in terms of volume and value.



Japan

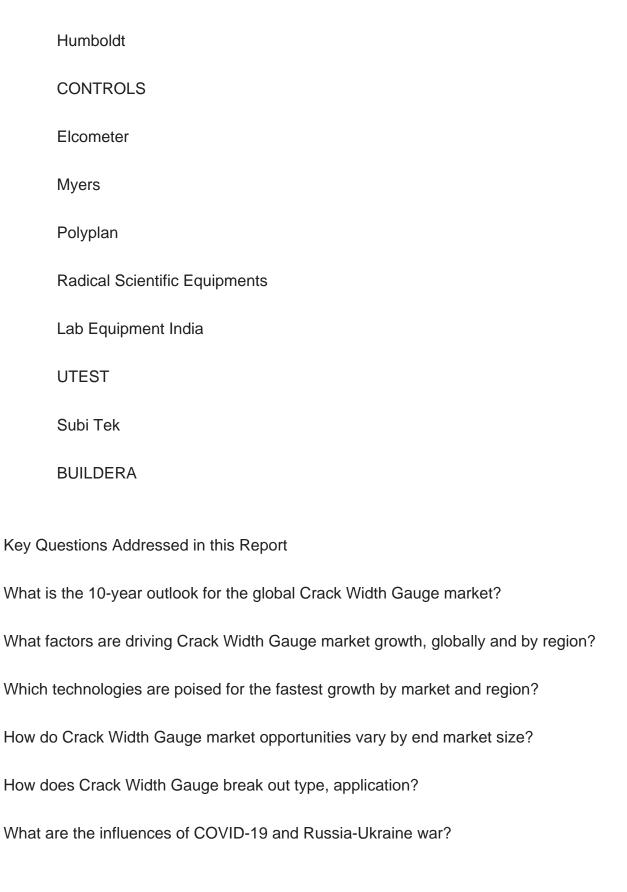




The below companies that are profiled have been selected based on inputs gathered from primary experts and analyzing the company's coverage, product portfolio, its market penetration.

Avongard







Contents

1 SCOPE OF THE REPORT

- 1.1 Market Introduction
- 1.2 Years Considered
- 1.3 Research Objectives
- 1.4 Market Research Methodology
- 1.5 Research Process and Data Source
- 1.6 Economic Indicators
- 1.7 Currency Considered
- 1.8 Market Estimation Caveats

2 EXECUTIVE SUMMARY

- 2.1 World Market Overview
 - 2.1.1 Global Crack Width Gauge Annual Sales 2018-2029
- 2.1.2 World Current & Future Analysis for Crack Width Gauge by Geographic Region, 2018, 2022 & 2029
- 2.1.3 World Current & Future Analysis for Crack Width Gauge by Country/Region, 2018, 2022 & 2029
- 2.2 Crack Width Gauge Segment by Type
 - 2.2.1 0 7 mm
 - 2.2.2 Above 7 mm
- 2.3 Crack Width Gauge Sales by Type
 - 2.3.1 Global Crack Width Gauge Sales Market Share by Type (2018-2023)
 - 2.3.2 Global Crack Width Gauge Revenue and Market Share by Type (2018-2023)
 - 2.3.3 Global Crack Width Gauge Sale Price by Type (2018-2023)
- 2.4 Crack Width Gauge Segment by Application
 - 2.4.1 Laboratory
 - 2.4.2 Industrial
 - 2.4.3 Others
- 2.5 Crack Width Gauge Sales by Application
 - 2.5.1 Global Crack Width Gauge Sale Market Share by Application (2018-2023)
- 2.5.2 Global Crack Width Gauge Revenue and Market Share by Application (2018-2023)
 - 2.5.3 Global Crack Width Gauge Sale Price by Application (2018-2023)

3 GLOBAL CRACK WIDTH GAUGE BY COMPANY



- 3.1 Global Crack Width Gauge Breakdown Data by Company
 - 3.1.1 Global Crack Width Gauge Annual Sales by Company (2018-2023)
 - 3.1.2 Global Crack Width Gauge Sales Market Share by Company (2018-2023)
- 3.2 Global Crack Width Gauge Annual Revenue by Company (2018-2023)
 - 3.2.1 Global Crack Width Gauge Revenue by Company (2018-2023)
 - 3.2.2 Global Crack Width Gauge Revenue Market Share by Company (2018-2023)
- 3.3 Global Crack Width Gauge Sale Price by Company
- 3.4 Key Manufacturers Crack Width Gauge Producing Area Distribution, Sales Area, Product Type
 - 3.4.1 Key Manufacturers Crack Width Gauge Product Location Distribution
 - 3.4.2 Players Crack Width Gauge Products Offered
- 3.5 Market Concentration Rate Analysis
 - 3.5.1 Competition Landscape Analysis
 - 3.5.2 Concentration Ratio (CR3, CR5 and CR10) & (2018-2023)
- 3.6 New Products and Potential Entrants
- 3.7 Mergers & Acquisitions, Expansion

4 WORLD HISTORIC REVIEW FOR CRACK WIDTH GAUGE BY GEOGRAPHIC REGION

- 4.1 World Historic Crack Width Gauge Market Size by Geographic Region (2018-2023)
- 4.1.1 Global Crack Width Gauge Annual Sales by Geographic Region (2018-2023)
- 4.1.2 Global Crack Width Gauge Annual Revenue by Geographic Region (2018-2023)
- 4.2 World Historic Crack Width Gauge Market Size by Country/Region (2018-2023)
 - 4.2.1 Global Crack Width Gauge Annual Sales by Country/Region (2018-2023)
 - 4.2.2 Global Crack Width Gauge Annual Revenue by Country/Region (2018-2023)
- 4.3 Americas Crack Width Gauge Sales Growth
- 4.4 APAC Crack Width Gauge Sales Growth
- 4.5 Europe Crack Width Gauge Sales Growth
- 4.6 Middle East & Africa Crack Width Gauge Sales Growth

5 AMERICAS

- 5.1 Americas Crack Width Gauge Sales by Country
 - 5.1.1 Americas Crack Width Gauge Sales by Country (2018-2023)
 - 5.1.2 Americas Crack Width Gauge Revenue by Country (2018-2023)
- 5.2 Americas Crack Width Gauge Sales by Type
- 5.3 Americas Crack Width Gauge Sales by Application



- 5.4 United States
- 5.5 Canada
- 5.6 Mexico
- 5.7 Brazil

6 APAC

- 6.1 APAC Crack Width Gauge Sales by Region
 - 6.1.1 APAC Crack Width Gauge Sales by Region (2018-2023)
 - 6.1.2 APAC Crack Width Gauge Revenue by Region (2018-2023)
- 6.2 APAC Crack Width Gauge Sales by Type
- 6.3 APAC Crack Width Gauge Sales by Application
- 6.4 China
- 6.5 Japan
- 6.6 South Korea
- 6.7 Southeast Asia
- 6.8 India
- 6.9 Australia
- 6.10 China Taiwan

7 EUROPE

- 7.1 Europe Crack Width Gauge by Country
 - 7.1.1 Europe Crack Width Gauge Sales by Country (2018-2023)
 - 7.1.2 Europe Crack Width Gauge Revenue by Country (2018-2023)
- 7.2 Europe Crack Width Gauge Sales by Type
- 7.3 Europe Crack Width Gauge Sales by Application
- 7.4 Germany
- 7.5 France
- 7.6 UK
- 7.7 Italy
- 7.8 Russia

8 MIDDLE EAST & AFRICA

- 8.1 Middle East & Africa Crack Width Gauge by Country
 - 8.1.1 Middle East & Africa Crack Width Gauge Sales by Country (2018-2023)
 - 8.1.2 Middle East & Africa Crack Width Gauge Revenue by Country (2018-2023)
- 8.2 Middle East & Africa Crack Width Gauge Sales by Type



- 8.3 Middle East & Africa Crack Width Gauge Sales by Application
- 8.4 Egypt
- 8.5 South Africa
- 8.6 Israel
- 8.7 Turkey
- 8.8 GCC Countries

9 MARKET DRIVERS, CHALLENGES AND TRENDS

- 9.1 Market Drivers & Growth Opportunities
- 9.2 Market Challenges & Risks
- 9.3 Industry Trends

10 MANUFACTURING COST STRUCTURE ANALYSIS

- 10.1 Raw Material and Suppliers
- 10.2 Manufacturing Cost Structure Analysis of Crack Width Gauge
- 10.3 Manufacturing Process Analysis of Crack Width Gauge
- 10.4 Industry Chain Structure of Crack Width Gauge

11 MARKETING, DISTRIBUTORS AND CUSTOMER

- 11.1 Sales Channel
 - 11.1.1 Direct Channels
 - 11.1.2 Indirect Channels
- 11.2 Crack Width Gauge Distributors
- 11.3 Crack Width Gauge Customer

12 WORLD FORECAST REVIEW FOR CRACK WIDTH GAUGE BY GEOGRAPHIC REGION

- 12.1 Global Crack Width Gauge Market Size Forecast by Region
 - 12.1.1 Global Crack Width Gauge Forecast by Region (2024-2029)
 - 12.1.2 Global Crack Width Gauge Annual Revenue Forecast by Region (2024-2029)
- 12.2 Americas Forecast by Country
- 12.3 APAC Forecast by Region
- 12.4 Europe Forecast by Country
- 12.5 Middle East & Africa Forecast by Country
- 12.6 Global Crack Width Gauge Forecast by Type



12.7 Global Crack Width Gauge Forecast by Application

13 KEY PLAYERS ANALYSIS

13.1 Avongard	1	3.	1.	Α١	/0	n	a	aı	rd
---------------	---	----	----	----	----	---	---	----	----

- 13.1.1 Avongard Company Information
- 13.1.2 Avongard Crack Width Gauge Product Portfolios and Specifications
- 13.1.3 Avongard Crack Width Gauge Sales, Revenue, Price and Gross Margin (2018-2023)
 - 13.1.4 Avongard Main Business Overview
 - 13.1.5 Avongard Latest Developments
- 13.2 Humboldt
- 13.2.1 Humboldt Company Information
- 13.2.2 Humboldt Crack Width Gauge Product Portfolios and Specifications
- 13.2.3 Humboldt Crack Width Gauge Sales, Revenue, Price and Gross Margin (2018-2023)
 - 13.2.4 Humboldt Main Business Overview
 - 13.2.5 Humboldt Latest Developments

13.3 CONTROLS

- 13.3.1 CONTROLS Company Information
- 13.3.2 CONTROLS Crack Width Gauge Product Portfolios and Specifications
- 13.3.3 CONTROLS Crack Width Gauge Sales, Revenue, Price and Gross Margin (2018-2023)
 - 13.3.4 CONTROLS Main Business Overview
 - 13.3.5 CONTROLS Latest Developments
- 13.4 Elcometer
 - 13.4.1 Elcometer Company Information
 - 13.4.2 Elcometer Crack Width Gauge Product Portfolios and Specifications
- 13.4.3 Elcometer Crack Width Gauge Sales, Revenue, Price and Gross Margin (2018-2023)
 - 13.4.4 Elcometer Main Business Overview
 - 13.4.5 Elcometer Latest Developments
- 13.5 Myers
 - 13.5.1 Myers Company Information
 - 13.5.2 Myers Crack Width Gauge Product Portfolios and Specifications
- 13.5.3 Myers Crack Width Gauge Sales, Revenue, Price and Gross Margin (2018-2023)
 - 13.5.4 Myers Main Business Overview
 - 13.5.5 Myers Latest Developments



- 13.6 Polyplan
 - 13.6.1 Polyplan Company Information
 - 13.6.2 Polyplan Crack Width Gauge Product Portfolios and Specifications
- 13.6.3 Polyplan Crack Width Gauge Sales, Revenue, Price and Gross Margin (2018-2023)
 - 13.6.4 Polyplan Main Business Overview
 - 13.6.5 Polyplan Latest Developments
- 13.7 Radical Scientific Equipments
 - 13.7.1 Radical Scientific Equipments Company Information
- 13.7.2 Radical Scientific Equipments Crack Width Gauge Product Portfolios and Specifications
- 13.7.3 Radical Scientific Equipments Crack Width Gauge Sales, Revenue, Price and Gross Margin (2018-2023)
 - 13.7.4 Radical Scientific Equipments Main Business Overview
 - 13.7.5 Radical Scientific Equipments Latest Developments
- 13.8 Lab Equipment India
 - 13.8.1 Lab Equipment India Company Information
- 13.8.2 Lab Equipment India Crack Width Gauge Product Portfolios and Specifications
- 13.8.3 Lab Equipment India Crack Width Gauge Sales, Revenue, Price and Gross Margin (2018-2023)
 - 13.8.4 Lab Equipment India Main Business Overview
 - 13.8.5 Lab Equipment India Latest Developments
- **13.9 UTEST**
 - 13.9.1 UTEST Company Information
 - 13.9.2 UTEST Crack Width Gauge Product Portfolios and Specifications
- 13.9.3 UTEST Crack Width Gauge Sales, Revenue, Price and Gross Margin (2018-2023)
 - 13.9.4 UTEST Main Business Overview
 - 13.9.5 UTEST Latest Developments
- 13.10 Subi Tek
 - 13.10.1 Subi Tek Company Information
 - 13.10.2 Subi Tek Crack Width Gauge Product Portfolios and Specifications
- 13.10.3 Subi Tek Crack Width Gauge Sales, Revenue, Price and Gross Margin (2018-2023)
 - 13.10.4 Subi Tek Main Business Overview
 - 13.10.5 Subi Tek Latest Developments
- 13.11 BUILDERA
 - 13.11.1 BUILDERA Company Information
 - 13.11.2 BUILDERA Crack Width Gauge Product Portfolios and Specifications



13.11.3 BUILDERA Crack Width Gauge Sales, Revenue, Price and Gross Margin (2018-2023)

13.11.4 BUILDERA Main Business Overview

13.11.5 BUILDERA Latest Developments

14 RESEARCH FINDINGS AND CONCLUSION



List Of Tables

LIST OF TABLES

- Table 1. Crack Width Gauge Annual Sales CAGR by Geographic Region (2018, 2022 &
- 2029) & (\$ millions)
- Table 2. Crack Width Gauge Annual Sales CAGR by Country/Region (2018, 2022 &
- 2029) & (\$ millions)
- Table 3. Major Players of 0 7 mm
- Table 4. Major Players of Above 7 mm
- Table 5. Global Crack Width Gauge Sales by Type (2018-2023) & (K Units)
- Table 6. Global Crack Width Gauge Sales Market Share by Type (2018-2023)
- Table 7. Global Crack Width Gauge Revenue by Type (2018-2023) & (\$ million)
- Table 8. Global Crack Width Gauge Revenue Market Share by Type (2018-2023)
- Table 9. Global Crack Width Gauge Sale Price by Type (2018-2023) & (US\$/Unit)
- Table 10. Global Crack Width Gauge Sales by Application (2018-2023) & (K Units)
- Table 11. Global Crack Width Gauge Sales Market Share by Application (2018-2023)
- Table 12. Global Crack Width Gauge Revenue by Application (2018-2023)
- Table 13. Global Crack Width Gauge Revenue Market Share by Application (2018-2023)
- Table 14. Global Crack Width Gauge Sale Price by Application (2018-2023) & (US\$/Unit)
- Table 15. Global Crack Width Gauge Sales by Company (2018-2023) & (K Units)
- Table 16. Global Crack Width Gauge Sales Market Share by Company (2018-2023)
- Table 17. Global Crack Width Gauge Revenue by Company (2018-2023) (\$ Millions)
- Table 18. Global Crack Width Gauge Revenue Market Share by Company (2018-2023)
- Table 19. Global Crack Width Gauge Sale Price by Company (2018-2023) & (US\$/Unit)
- Table 20. Key Manufacturers Crack Width Gauge Producing Area Distribution and Sales Area
- Table 21. Players Crack Width Gauge Products Offered
- Table 22. Crack Width Gauge Concentration Ratio (CR3, CR5 and CR10) & (2018-2023)
- Table 23. New Products and Potential Entrants
- Table 24. Mergers & Acquisitions, Expansion
- Table 25. Global Crack Width Gauge Sales by Geographic Region (2018-2023) & (K Units)
- Table 26. Global Crack Width Gauge Sales Market Share Geographic Region (2018-2023)
- Table 27. Global Crack Width Gauge Revenue by Geographic Region (2018-2023) & (\$



millions)

- Table 28. Global Crack Width Gauge Revenue Market Share by Geographic Region (2018-2023)
- Table 29. Global Crack Width Gauge Sales by Country/Region (2018-2023) & (K Units)
- Table 30. Global Crack Width Gauge Sales Market Share by Country/Region (2018-2023)
- Table 31. Global Crack Width Gauge Revenue by Country/Region (2018-2023) & (\$ millions)
- Table 32. Global Crack Width Gauge Revenue Market Share by Country/Region (2018-2023)
- Table 33. Americas Crack Width Gauge Sales by Country (2018-2023) & (K Units)
- Table 34. Americas Crack Width Gauge Sales Market Share by Country (2018-2023)
- Table 35. Americas Crack Width Gauge Revenue by Country (2018-2023) & (\$ Millions)
- Table 36. Americas Crack Width Gauge Revenue Market Share by Country (2018-2023)
- Table 37. Americas Crack Width Gauge Sales by Type (2018-2023) & (K Units)
- Table 38. Americas Crack Width Gauge Sales by Application (2018-2023) & (K Units)
- Table 39. APAC Crack Width Gauge Sales by Region (2018-2023) & (K Units)
- Table 40. APAC Crack Width Gauge Sales Market Share by Region (2018-2023)
- Table 41. APAC Crack Width Gauge Revenue by Region (2018-2023) & (\$ Millions)
- Table 42. APAC Crack Width Gauge Revenue Market Share by Region (2018-2023)
- Table 43. APAC Crack Width Gauge Sales by Type (2018-2023) & (K Units)
- Table 44. APAC Crack Width Gauge Sales by Application (2018-2023) & (K Units)
- Table 45. Europe Crack Width Gauge Sales by Country (2018-2023) & (K Units)
- Table 46. Europe Crack Width Gauge Sales Market Share by Country (2018-2023)
- Table 47. Europe Crack Width Gauge Revenue by Country (2018-2023) & (\$ Millions)
- Table 48. Europe Crack Width Gauge Revenue Market Share by Country (2018-2023)
- Table 49. Europe Crack Width Gauge Sales by Type (2018-2023) & (K Units)
- Table 50. Europe Crack Width Gauge Sales by Application (2018-2023) & (K Units)
- Table 51. Middle East & Africa Crack Width Gauge Sales by Country (2018-2023) & (K Units)
- Table 52. Middle East & Africa Crack Width Gauge Sales Market Share by Country (2018-2023)
- Table 53. Middle East & Africa Crack Width Gauge Revenue by Country (2018-2023) & (\$ Millions)
- Table 54. Middle East & Africa Crack Width Gauge Revenue Market Share by Country (2018-2023)
- Table 55. Middle East & Africa Crack Width Gauge Sales by Type (2018-2023) & (K Units)



- Table 56. Middle East & Africa Crack Width Gauge Sales by Application (2018-2023) & (K Units)
- Table 57. Key Market Drivers & Growth Opportunities of Crack Width Gauge
- Table 58. Key Market Challenges & Risks of Crack Width Gauge
- Table 59. Key Industry Trends of Crack Width Gauge
- Table 60. Crack Width Gauge Raw Material
- Table 61. Key Suppliers of Raw Materials
- Table 62. Crack Width Gauge Distributors List
- Table 63. Crack Width Gauge Customer List
- Table 64. Global Crack Width Gauge Sales Forecast by Region (2024-2029) & (K Units)
- Table 65. Global Crack Width Gauge Revenue Forecast by Region (2024-2029) & (\$ millions)
- Table 66. Americas Crack Width Gauge Sales Forecast by Country (2024-2029) & (K Units)
- Table 67. Americas Crack Width Gauge Revenue Forecast by Country (2024-2029) & (\$ millions)
- Table 68. APAC Crack Width Gauge Sales Forecast by Region (2024-2029) & (K Units)
- Table 69. APAC Crack Width Gauge Revenue Forecast by Region (2024-2029) & (\$ millions)
- Table 70. Europe Crack Width Gauge Sales Forecast by Country (2024-2029) & (K Units)
- Table 71. Europe Crack Width Gauge Revenue Forecast by Country (2024-2029) & (\$ millions)
- Table 72. Middle East & Africa Crack Width Gauge Sales Forecast by Country (2024-2029) & (K Units)
- Table 73. Middle East & Africa Crack Width Gauge Revenue Forecast by Country (2024-2029) & (\$ millions)
- Table 74. Global Crack Width Gauge Sales Forecast by Type (2024-2029) & (K Units)
- Table 75. Global Crack Width Gauge Revenue Forecast by Type (2024-2029) & (\$ Millions)
- Table 76. Global Crack Width Gauge Sales Forecast by Application (2024-2029) & (K Units)
- Table 77. Global Crack Width Gauge Revenue Forecast by Application (2024-2029) & (\$ Millions)
- Table 78. Avongard Basic Information, Crack Width Gauge Manufacturing Base, Sales Area and Its Competitors
- Table 79. Avongard Crack Width Gauge Product Portfolios and Specifications
- Table 80. Avongard Crack Width Gauge Sales (K Units), Revenue (\$ Million), Price (US\$/Unit) and Gross Margin (2018-2023)



- Table 81. Avongard Main Business
- Table 82. Avongard Latest Developments
- Table 83. Humboldt Basic Information, Crack Width Gauge Manufacturing Base, Sales Area and Its Competitors
- Table 84. Humboldt Crack Width Gauge Product Portfolios and Specifications
- Table 85. Humboldt Crack Width Gauge Sales (K Units), Revenue (\$ Million), Price (US\$/Unit) and Gross Margin (2018-2023)
- Table 86. Humboldt Main Business
- Table 87. Humboldt Latest Developments
- Table 88. CONTROLS Basic Information, Crack Width Gauge Manufacturing Base,
- Sales Area and Its Competitors
- Table 89. CONTROLS Crack Width Gauge Product Portfolios and Specifications
- Table 90. CONTROLS Crack Width Gauge Sales (K Units), Revenue (\$ Million), Price (US\$/Unit) and Gross Margin (2018-2023)
- Table 91. CONTROLS Main Business
- Table 92. CONTROLS Latest Developments
- Table 93. Elcometer Basic Information, Crack Width Gauge Manufacturing Base, Sales Area and Its Competitors
- Table 94. Elcometer Crack Width Gauge Product Portfolios and Specifications
- Table 95. Elcometer Crack Width Gauge Sales (K Units), Revenue (\$ Million), Price (US\$/Unit) and Gross Margin (2018-2023)
- Table 96. Elcometer Main Business
- Table 97. Elcometer Latest Developments
- Table 98. Myers Basic Information, Crack Width Gauge Manufacturing Base, Sales Area and Its Competitors
- Table 99. Myers Crack Width Gauge Product Portfolios and Specifications
- Table 100. Myers Crack Width Gauge Sales (K Units), Revenue (\$ Million), Price (US\$/Unit) and Gross Margin (2018-2023)
- Table 101. Myers Main Business
- Table 102. Myers Latest Developments
- Table 103. Polyplan Basic Information, Crack Width Gauge Manufacturing Base, Sales Area and Its Competitors
- Table 104. Polyplan Crack Width Gauge Product Portfolios and Specifications
- Table 105. Polyplan Crack Width Gauge Sales (K Units), Revenue (\$ Million), Price (US\$/Unit) and Gross Margin (2018-2023)
- Table 106. Polyplan Main Business
- Table 107. Polyplan Latest Developments
- Table 108. Radical Scientific Equipments Basic Information, Crack Width Gauge Manufacturing Base, Sales Area and Its Competitors



Table 109. Radical Scientific Equipments Crack Width Gauge Product Portfolios and Specifications

Table 110. Radical Scientific Equipments Crack Width Gauge Sales (K Units), Revenue (\$ Million), Price (US\$/Unit) and Gross Margin (2018-2023)

Table 111. Radical Scientific Equipments Main Business

Table 112. Radical Scientific Equipments Latest Developments

Table 113. Lab Equipment India Basic Information, Crack Width Gauge Manufacturing Base, Sales Area and Its Competitors

Table 114. Lab Equipment India Crack Width Gauge Product Portfolios and Specifications

Table 115. Lab Equipment India Crack Width Gauge Sales (K Units), Revenue (\$ Million), Price (US\$/Unit) and Gross Margin (2018-2023)

Table 116. Lab Equipment India Main Business

Table 117. Lab Equipment India Latest Developments

Table 118. UTEST Basic Information, Crack Width Gauge Manufacturing Base, Sales Area and Its Competitors

Table 119. UTEST Crack Width Gauge Product Portfolios and Specifications

Table 120. UTEST Crack Width Gauge Sales (K Units), Revenue (\$ Million), Price (US\$/Unit) and Gross Margin (2018-2023)

Table 121. UTEST Main Business

Table 122. UTEST Latest Developments

Table 123. Subi Tek Basic Information, Crack Width Gauge Manufacturing Base, Sales Area and Its Competitors

Table 124. Subi Tek Crack Width Gauge Product Portfolios and Specifications

Table 125. Subi Tek Crack Width Gauge Sales (K Units), Revenue (\$ Million), Price (US\$/Unit) and Gross Margin (2018-2023)

Table 126. Subi Tek Main Business

Table 127. Subi Tek Latest Developments

Table 128. BUILDERA Basic Information, Crack Width Gauge Manufacturing Base,

Sales Area and Its Competitors

Table 129. BUILDERA Crack Width Gauge Product Portfolios and Specifications

Table 130. BUILDERA Crack Width Gauge Sales (K Units), Revenue (\$ Million), Price (US\$/Unit) and Gross Margin (2018-2023)

Table 131. BUILDERA Main Business

Table 132. BUILDERA Latest Developments



List Of Figures

LIST OF FIGURES

- Figure 1. Picture of Crack Width Gauge
- Figure 2. Crack Width Gauge Report Years Considered
- Figure 3. Research Objectives
- Figure 4. Research Methodology
- Figure 5. Research Process and Data Source
- Figure 6. Global Crack Width Gauge Sales Growth Rate 2018-2029 (K Units)
- Figure 7. Global Crack Width Gauge Revenue Growth Rate 2018-2029 (\$ Millions)
- Figure 8. Crack Width Gauge Sales by Region (2018, 2022 & 2029) & (\$ Millions)
- Figure 9. Product Picture of 0 7 mm
- Figure 10. Product Picture of Above 7 mm
- Figure 11. Global Crack Width Gauge Sales Market Share by Type in 2022
- Figure 12. Global Crack Width Gauge Revenue Market Share by Type (2018-2023)
- Figure 13. Crack Width Gauge Consumed in Laboratory
- Figure 14. Global Crack Width Gauge Market: Laboratory (2018-2023) & (K Units)
- Figure 15. Crack Width Gauge Consumed in Industrial
- Figure 16. Global Crack Width Gauge Market: Industrial (2018-2023) & (K Units)
- Figure 17. Crack Width Gauge Consumed in Others
- Figure 18. Global Crack Width Gauge Market: Others (2018-2023) & (K Units)
- Figure 19. Global Crack Width Gauge Sales Market Share by Application (2022)
- Figure 20. Global Crack Width Gauge Revenue Market Share by Application in 2022
- Figure 21. Crack Width Gauge Sales Market by Company in 2022 (K Units)
- Figure 22. Global Crack Width Gauge Sales Market Share by Company in 2022
- Figure 23. Crack Width Gauge Revenue Market by Company in 2022 (\$ Million)
- Figure 24. Global Crack Width Gauge Revenue Market Share by Company in 2022
- Figure 25. Global Crack Width Gauge Sales Market Share by Geographic Region (2018-2023)
- Figure 26. Global Crack Width Gauge Revenue Market Share by Geographic Region in 2022
- Figure 27. Americas Crack Width Gauge Sales 2018-2023 (K Units)
- Figure 28. Americas Crack Width Gauge Revenue 2018-2023 (\$ Millions)
- Figure 29. APAC Crack Width Gauge Sales 2018-2023 (K Units)
- Figure 30. APAC Crack Width Gauge Revenue 2018-2023 (\$ Millions)
- Figure 31. Europe Crack Width Gauge Sales 2018-2023 (K Units)
- Figure 32. Europe Crack Width Gauge Revenue 2018-2023 (\$ Millions)
- Figure 33. Middle East & Africa Crack Width Gauge Sales 2018-2023 (K Units)



- Figure 34. Middle East & Africa Crack Width Gauge Revenue 2018-2023 (\$ Millions)
- Figure 35. Americas Crack Width Gauge Sales Market Share by Country in 2022
- Figure 36. Americas Crack Width Gauge Revenue Market Share by Country in 2022
- Figure 37. Americas Crack Width Gauge Sales Market Share by Type (2018-2023)
- Figure 38. Americas Crack Width Gauge Sales Market Share by Application (2018-2023)
- Figure 39. United States Crack Width Gauge Revenue Growth 2018-2023 (\$ Millions)
- Figure 40. Canada Crack Width Gauge Revenue Growth 2018-2023 (\$ Millions)
- Figure 41. Mexico Crack Width Gauge Revenue Growth 2018-2023 (\$ Millions)
- Figure 42. Brazil Crack Width Gauge Revenue Growth 2018-2023 (\$ Millions)
- Figure 43. APAC Crack Width Gauge Sales Market Share by Region in 2022
- Figure 44. APAC Crack Width Gauge Revenue Market Share by Regions in 2022
- Figure 45. APAC Crack Width Gauge Sales Market Share by Type (2018-2023)
- Figure 46. APAC Crack Width Gauge Sales Market Share by Application (2018-2023)
- Figure 47. China Crack Width Gauge Revenue Growth 2018-2023 (\$ Millions)
- Figure 48. Japan Crack Width Gauge Revenue Growth 2018-2023 (\$ Millions)
- Figure 49. South Korea Crack Width Gauge Revenue Growth 2018-2023 (\$ Millions)
- Figure 50. Southeast Asia Crack Width Gauge Revenue Growth 2018-2023 (\$ Millions)
- Figure 51. India Crack Width Gauge Revenue Growth 2018-2023 (\$ Millions)
- Figure 52. Australia Crack Width Gauge Revenue Growth 2018-2023 (\$ Millions)
- Figure 53. China Taiwan Crack Width Gauge Revenue Growth 2018-2023 (\$ Millions)
- Figure 54. Europe Crack Width Gauge Sales Market Share by Country in 2022
- Figure 55. Europe Crack Width Gauge Revenue Market Share by Country in 2022
- Figure 56. Europe Crack Width Gauge Sales Market Share by Type (2018-2023)
- Figure 57. Europe Crack Width Gauge Sales Market Share by Application (2018-2023)
- Figure 58. Germany Crack Width Gauge Revenue Growth 2018-2023 (\$ Millions)
- Figure 59. France Crack Width Gauge Revenue Growth 2018-2023 (\$ Millions)
- Figure 60. UK Crack Width Gauge Revenue Growth 2018-2023 (\$ Millions)
- Figure 61. Italy Crack Width Gauge Revenue Growth 2018-2023 (\$ Millions)
- Figure 62. Russia Crack Width Gauge Revenue Growth 2018-2023 (\$ Millions)
- Figure 63. Middle East & Africa Crack Width Gauge Sales Market Share by Country in 2022
- Figure 64. Middle East & Africa Crack Width Gauge Revenue Market Share by Country in 2022
- Figure 65. Middle East & Africa Crack Width Gauge Sales Market Share by Type (2018-2023)
- Figure 66. Middle East & Africa Crack Width Gauge Sales Market Share by Application (2018-2023)
- Figure 67. Egypt Crack Width Gauge Revenue Growth 2018-2023 (\$ Millions)



- Figure 68. South Africa Crack Width Gauge Revenue Growth 2018-2023 (\$ Millions)
- Figure 69. Israel Crack Width Gauge Revenue Growth 2018-2023 (\$ Millions)
- Figure 70. Turkey Crack Width Gauge Revenue Growth 2018-2023 (\$ Millions)
- Figure 71. GCC Country Crack Width Gauge Revenue Growth 2018-2023 (\$ Millions)
- Figure 72. Manufacturing Cost Structure Analysis of Crack Width Gauge in 2022
- Figure 73. Manufacturing Process Analysis of Crack Width Gauge
- Figure 74. Industry Chain Structure of Crack Width Gauge
- Figure 75. Channels of Distribution
- Figure 76. Global Crack Width Gauge Sales Market Forecast by Region (2024-2029)
- Figure 77. Global Crack Width Gauge Revenue Market Share Forecast by Region (2024-2029)
- Figure 78. Global Crack Width Gauge Sales Market Share Forecast by Type (2024-2029)
- Figure 79. Global Crack Width Gauge Revenue Market Share Forecast by Type (2024-2029)
- Figure 80. Global Crack Width Gauge Sales Market Share Forecast by Application (2024-2029)
- Figure 81. Global Crack Width Gauge Revenue Market Share Forecast by Application (2024-2029)



I would like to order

Product name: Global Crack Width Gauge Market Growth 2023-2029
Product link: https://marketpublishers.com/r/G1E459CEA045EN.html

Price: US\$ 3,660.00 (Single User License / Electronic Delivery)

If you want to order Corporate License or Hard Copy, please, contact our Customer

Service:

info@marketpublishers.com

Payment

To pay by Credit Card (Visa, MasterCard, American Express, PayPal), please, click button on product page https://marketpublishers.com/r/G1E459CEA045EN.html

To pay by Wire Transfer, please, fill in your contact details in the form below:

First name:		
Last name:		
Email:		
Company:		
Address:		
City:		
Zip code:		
Country:		
Tel:		
Fax:		
Your message:		
	**All fields are required	
	Custumer signature	

Please, note that by ordering from marketpublishers.com you are agreeing to our Terms & Conditions at https://marketpublishers.com/docs/terms.html

To place an order via fax simply print this form, fill in the information below and fax the completed form to +44 20 7900 3970