

Global Corn Oil Processing Machine Market Growth 2024-2030

https://marketpublishers.com/r/GC829AB7BA98EN.html

Date: July 2024

Pages: 140

Price: US\$ 3,660.00 (Single User License)

ID: GC829AB7BA98EN

Abstracts

The report requires updating with new data and is sent in 48 hours after order is placed.

A corn oil processing machine is a type of equipment used to extract oil from corn germ, which is the part of the corn kernel that contains the oil. Corn oil is a popular cooking oil due to its high smoke point and neutral taste. The process of extracting oil from corn germ typically involves several steps, from seed preparation to oil extraction and refining. Corn oil processing machines can vary in size and complexity, ranging from small-scale units suitable for local or artisanal oil production to large-scale industrial machines used in commercial oil refineries. The machines are designed to be efficient, reducing waste and labor while producing high-quality oil that can be used for cooking, frying, and in the production of various food products and biodiesel. Corn oil is also used in the manufacturing of cosmetics, soaps, and lubricants.

The global Corn Oil Processing Machine market size is projected to grow from US\$ million in 2024 to US\$ million in 2030; it is expected to grow at a CAGR of %from 2024 to 2030.

LP Information, Inc. (LPI) 'newest research report, the "Corn Oil Processing Machine Industry Forecast" looks at past sales and reviews total world Corn Oil Processing Machine sales in 2023, providing a comprehensive analysis by region and market sector of projected Corn Oil Processing Machine sales for 2024 through 2030. With Corn Oil Processing Machine sales broken down by region, market sector and subsector, this report provides a detailed analysis in US\$ millions of the world Corn Oil Processing Machine industry.

This Insight Report provides a comprehensive analysis of the global Corn Oil



Processing Machine landscape and highlights key trends related to product segmentation, company formation, revenue, and market share, latest development, and M&A activity. This report also analyzes the strategies of leading global companies with a focus on Corn Oil Processing Machine portfolios and capabilities, market entry strategies, market positions, and geographic footprints, to better understand these firms' unique position in an accelerating global Corn Oil Processing Machine market.

This Insight Report evaluates the key market trends, drivers, and affecting factors shaping the global outlook for Corn Oil Processing Machine and breaks down the forecast by Type, by Application, geography, and market size to highlight emerging pockets of opportunity. With a transparent methodology based on hundreds of bottom-up qualitative and quantitative market inputs, this study forecast offers a highly nuanced view of the current state and future trajectory in the global Corn Oil Processing Machine.

United States market for Corn Oil Processing Machine is estimated to increase from US\$ million in 2023 to US\$ million by 2030, at a CAGR of % from 2024 through 2030.

China market for Corn Oil Processing Machine is estimated to increase from US\$ million in 2023 to US\$ million by 2030, at a CAGR of % from 2024 through 2030.

Europe market for Corn Oil Processing Machine is estimated to increase from US\$ million in 2023 to US\$ million by 2030, at a CAGR of % from 2024 through 2030.

Global key Corn Oil Processing Machine players cover Sharma Expeller Company, Goyal Expeller Industries, Ruian Every Machinery, OM Engineering Works, Glory Oils & Fats Engineering, etc. In terms of revenue, the global two largest companies occupied for a share nearly

% in 2023.

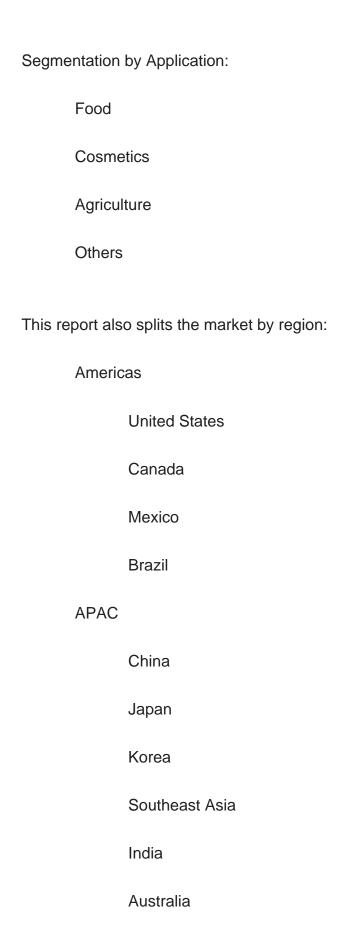
This report presents a comprehensive overview, market shares, and growth opportunities of Corn Oil Processing Machine market by product type, application, key manufacturers and key regions and countries.

Segmentation by Type:

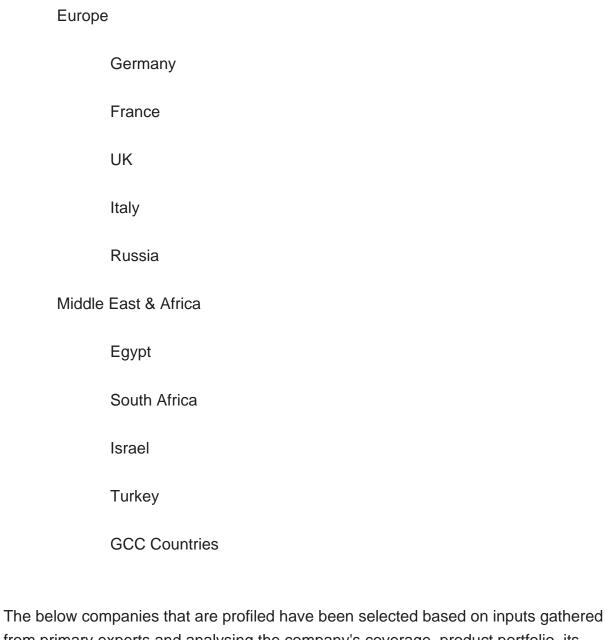
Semi-Automatic

Fully Automatic









The below companies that are profiled have been selected based on inputs gathered from primary experts and analysing the company's coverage, product portfolio, its market penetration.

Sharma Expeller Company

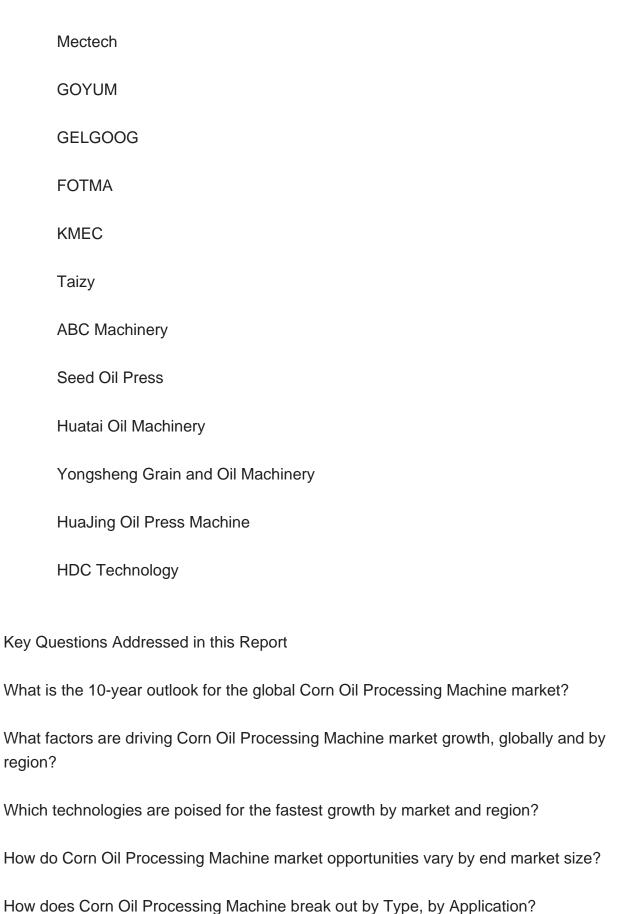
Goyal Expeller Industries

Ruian Every Machinery

OM Engineering Works

Glory Oils & Fats Engineering







Contents

1 SCOPE OF THE REPORT

- 1.1 Market Introduction
- 1.2 Years Considered
- 1.3 Research Objectives
- 1.4 Market Research Methodology
- 1.5 Research Process and Data Source
- 1.6 Economic Indicators
- 1.7 Currency Considered
- 1.8 Market Estimation Caveats

2 EXECUTIVE SUMMARY

- 2.1 World Market Overview
 - 2.1.1 Global Corn Oil Processing Machine Annual Sales 2019-2030
- 2.1.2 World Current & Future Analysis for Corn Oil Processing Machine by Geographic Region, 2019, 2023 & 2030
- 2.1.3 World Current & Future Analysis for Corn Oil Processing Machine by Country/Region, 2019, 2023 & 2030
- 2.2 Corn Oil Processing Machine Segment by Type
 - 2.2.1 Semi-Automatic
 - 2.2.2 Fully Automatic
- 2.3 Corn Oil Processing Machine Sales by Type
 - 2.3.1 Global Corn Oil Processing Machine Sales Market Share by Type (2019-2024)
- 2.3.2 Global Corn Oil Processing Machine Revenue and Market Share by Type (2019-2024)
- 2.3.3 Global Corn Oil Processing Machine Sale Price by Type (2019-2024)
- 2.4 Corn Oil Processing Machine Segment by Application
 - 2.4.1 Food
 - 2.4.2 Cosmetics
 - 2.4.3 Agriculture
 - 2.4.4 Others
- 2.5 Corn Oil Processing Machine Sales by Application
- 2.5.1 Global Corn Oil Processing Machine Sale Market Share by Application (2019-2024)
- 2.5.2 Global Corn Oil Processing Machine Revenue and Market Share by Application (2019-2024)



2.5.3 Global Corn Oil Processing Machine Sale Price by Application (2019-2024)

3 GLOBAL BY COMPANY

- 3.1 Global Corn Oil Processing Machine Breakdown Data by Company
- 3.1.1 Global Corn Oil Processing Machine Annual Sales by Company (2019-2024)
- 3.1.2 Global Corn Oil Processing Machine Sales Market Share by Company (2019-2024)
- 3.2 Global Corn Oil Processing Machine Annual Revenue by Company (2019-2024)
 - 3.2.1 Global Corn Oil Processing Machine Revenue by Company (2019-2024)
- 3.2.2 Global Corn Oil Processing Machine Revenue Market Share by Company (2019-2024)
- 3.3 Global Corn Oil Processing Machine Sale Price by Company
- 3.4 Key Manufacturers Corn Oil Processing Machine Producing Area Distribution, Sales Area, Product Type
 - 3.4.1 Key Manufacturers Corn Oil Processing Machine Product Location Distribution
 - 3.4.2 Players Corn Oil Processing Machine Products Offered
- 3.5 Market Concentration Rate Analysis
 - 3.5.1 Competition Landscape Analysis
 - 3.5.2 Concentration Ratio (CR3, CR5 and CR10) & (2019-2024)
- 3.6 New Products and Potential Entrants
- 3.7 Market M&A Activity & Strategy

4 WORLD HISTORIC REVIEW FOR CORN OIL PROCESSING MACHINE BY GEOGRAPHIC REGION

- 4.1 World Historic Corn Oil Processing Machine Market Size by Geographic Region (2019-2024)
- 4.1.1 Global Corn Oil Processing Machine Annual Sales by Geographic Region (2019-2024)
- 4.1.2 Global Corn Oil Processing Machine Annual Revenue by Geographic Region (2019-2024)
- 4.2 World Historic Corn Oil Processing Machine Market Size by Country/Region (2019-2024)
- 4.2.1 Global Corn Oil Processing Machine Annual Sales by Country/Region (2019-2024)
- 4.2.2 Global Corn Oil Processing Machine Annual Revenue by Country/Region (2019-2024)
- 4.3 Americas Corn Oil Processing Machine Sales Growth



- 4.4 APAC Corn Oil Processing Machine Sales Growth
- 4.5 Europe Corn Oil Processing Machine Sales Growth
- 4.6 Middle East & Africa Corn Oil Processing Machine Sales Growth

5 AMERICAS

- 5.1 Americas Corn Oil Processing Machine Sales by Country
 - 5.1.1 Americas Corn Oil Processing Machine Sales by Country (2019-2024)
 - 5.1.2 Americas Corn Oil Processing Machine Revenue by Country (2019-2024)
- 5.2 Americas Corn Oil Processing Machine Sales by Type (2019-2024)
- 5.3 Americas Corn Oil Processing Machine Sales by Application (2019-2024)
- 5.4 United States
- 5.5 Canada
- 5.6 Mexico
- 5.7 Brazil

6 APAC

- 6.1 APAC Corn Oil Processing Machine Sales by Region
 - 6.1.1 APAC Corn Oil Processing Machine Sales by Region (2019-2024)
 - 6.1.2 APAC Corn Oil Processing Machine Revenue by Region (2019-2024)
- 6.2 APAC Corn Oil Processing Machine Sales by Type (2019-2024)
- 6.3 APAC Corn Oil Processing Machine Sales by Application (2019-2024)
- 6.4 China
- 6.5 Japan
- 6.6 South Korea
- 6.7 Southeast Asia
- 6.8 India
- 6.9 Australia
- 6.10 China Taiwan

7 EUROPE

- 7.1 Europe Corn Oil Processing Machine by Country
 - 7.1.1 Europe Corn Oil Processing Machine Sales by Country (2019-2024)
 - 7.1.2 Europe Corn Oil Processing Machine Revenue by Country (2019-2024)
- 7.2 Europe Corn Oil Processing Machine Sales by Type (2019-2024)
- 7.3 Europe Corn Oil Processing Machine Sales by Application (2019-2024)
- 7.4 Germany



- 7.5 France
- 7.6 UK
- 7.7 Italy
- 7.8 Russia

8 MIDDLE EAST & AFRICA

- 8.1 Middle East & Africa Corn Oil Processing Machine by Country
 - 8.1.1 Middle East & Africa Corn Oil Processing Machine Sales by Country (2019-2024)
- 8.1.2 Middle East & Africa Corn Oil Processing Machine Revenue by Country (2019-2024)
- 8.2 Middle East & Africa Corn Oil Processing Machine Sales by Type (2019-2024)
- 8.3 Middle East & Africa Corn Oil Processing Machine Sales by Application (2019-2024)
- 8.4 Egypt
- 8.5 South Africa
- 8.6 Israel
- 8.7 Turkey
- 8.8 GCC Countries

9 MARKET DRIVERS, CHALLENGES AND TRENDS

- 9.1 Market Drivers & Growth Opportunities
- 9.2 Market Challenges & Risks
- 9.3 Industry Trends

10 MANUFACTURING COST STRUCTURE ANALYSIS

- 10.1 Raw Material and Suppliers
- 10.2 Manufacturing Cost Structure Analysis of Corn Oil Processing Machine
- 10.3 Manufacturing Process Analysis of Corn Oil Processing Machine
- 10.4 Industry Chain Structure of Corn Oil Processing Machine

11 MARKETING, DISTRIBUTORS AND CUSTOMER

- 11.1 Sales Channel
 - 11.1.1 Direct Channels
 - 11.1.2 Indirect Channels
- 11.2 Corn Oil Processing Machine Distributors
- 11.3 Corn Oil Processing Machine Customer



12 WORLD FORECAST REVIEW FOR CORN OIL PROCESSING MACHINE BY GEOGRAPHIC REGION

- 12.1 Global Corn Oil Processing Machine Market Size Forecast by Region
 - 12.1.1 Global Corn Oil Processing Machine Forecast by Region (2025-2030)
- 12.1.2 Global Corn Oil Processing Machine Annual Revenue Forecast by Region (2025-2030)
- 12.2 Americas Forecast by Country (2025-2030)
- 12.3 APAC Forecast by Region (2025-2030)
- 12.4 Europe Forecast by Country (2025-2030)
- 12.5 Middle East & Africa Forecast by Country (2025-2030)
- 12.6 Global Corn Oil Processing Machine Forecast by Type (2025-2030)
- 12.7 Global Corn Oil Processing Machine Forecast by Application (2025-2030)

13 KEY PLAYERS ANALYSIS

- 13.1 Sharma Expeller Company
 - 13.1.1 Sharma Expeller Company Company Information
- 13.1.2 Sharma Expeller Company Corn Oil Processing Machine Product Portfolios and Specifications
- 13.1.3 Sharma Expeller Company Corn Oil Processing Machine Sales, Revenue, Price and Gross Margin (2019-2024)
- 13.1.4 Sharma Expeller Company Main Business Overview
- 13.1.5 Sharma Expeller Company Latest Developments
- 13.2 Goyal Expeller Industries
 - 13.2.1 Goyal Expeller Industries Company Information
- 13.2.2 Goyal Expeller Industries Corn Oil Processing Machine Product Portfolios and Specifications
- 13.2.3 Goyal Expeller Industries Corn Oil Processing Machine Sales, Revenue, Price and Gross Margin (2019-2024)
 - 13.2.4 Goyal Expeller Industries Main Business Overview
 - 13.2.5 Goyal Expeller Industries Latest Developments
- 13.3 Ruian Every Machinery
 - 13.3.1 Ruian Every Machinery Company Information
- 13.3.2 Ruian Every Machinery Corn Oil Processing Machine Product Portfolios and Specifications
- 13.3.3 Ruian Every Machinery Corn Oil Processing Machine Sales, Revenue, Price and Gross Margin (2019-2024)



- 13.3.4 Ruian Every Machinery Main Business Overview
- 13.3.5 Ruian Every Machinery Latest Developments
- 13.4 OM Engineering Works
 - 13.4.1 OM Engineering Works Company Information
- 13.4.2 OM Engineering Works Corn Oil Processing Machine Product Portfolios and Specifications
- 13.4.3 OM Engineering Works Corn Oil Processing Machine Sales, Revenue, Price and Gross Margin (2019-2024)
 - 13.4.4 OM Engineering Works Main Business Overview
 - 13.4.5 OM Engineering Works Latest Developments
- 13.5 Glory Oils & Fats Engineering
- 13.5.1 Glory Oils & Fats Engineering Company Information
- 13.5.2 Glory Oils & Fats Engineering Corn Oil Processing Machine Product Portfolios and Specifications
- 13.5.3 Glory Oils & Fats Engineering Corn Oil Processing Machine Sales, Revenue, Price and Gross Margin (2019-2024)
 - 13.5.4 Glory Oils & Fats Engineering Main Business Overview
 - 13.5.5 Glory Oils & Fats Engineering Latest Developments
- 13.6 Mectech
 - 13.6.1 Mectech Company Information
 - 13.6.2 Mectech Corn Oil Processing Machine Product Portfolios and Specifications
- 13.6.3 Mectech Corn Oil Processing Machine Sales, Revenue, Price and Gross Margin (2019-2024)
 - 13.6.4 Mectech Main Business Overview
 - 13.6.5 Mectech Latest Developments
- **13.7 GOYUM**
 - 13.7.1 GOYUM Company Information
 - 13.7.2 GOYUM Corn Oil Processing Machine Product Portfolios and Specifications
- 13.7.3 GOYUM Corn Oil Processing Machine Sales, Revenue, Price and Gross Margin (2019-2024)
 - 13.7.4 GOYUM Main Business Overview
 - 13.7.5 GOYUM Latest Developments
- **13.8 GELGOOG**
 - 13.8.1 GELGOOG Company Information
 - 13.8.2 GELGOOG Corn Oil Processing Machine Product Portfolios and Specifications
 - 13.8.3 GELGOOG Corn Oil Processing Machine Sales, Revenue, Price and Gross
- Margin (2019-2024)
 - 13.8.4 GELGOOG Main Business Overview
 - 13.8.5 GELGOOG Latest Developments



- **13.9 FOTMA**
 - 13.9.1 FOTMA Company Information
 - 13.9.2 FOTMA Corn Oil Processing Machine Product Portfolios and Specifications
- 13.9.3 FOTMA Corn Oil Processing Machine Sales, Revenue, Price and Gross Margin (2019-2024)
 - 13.9.4 FOTMA Main Business Overview
 - 13.9.5 FOTMA Latest Developments
- 13.10 KMEC
 - 13.10.1 KMEC Company Information
 - 13.10.2 KMEC Corn Oil Processing Machine Product Portfolios and Specifications
- 13.10.3 KMEC Corn Oil Processing Machine Sales, Revenue, Price and Gross Margin (2019-2024)
 - 13.10.4 KMEC Main Business Overview
 - 13.10.5 KMEC Latest Developments
- 13.11 Taizy
 - 13.11.1 Taizy Company Information
 - 13.11.2 Taizy Corn Oil Processing Machine Product Portfolios and Specifications
- 13.11.3 Taizy Corn Oil Processing Machine Sales, Revenue, Price and Gross Margin (2019-2024)
 - 13.11.4 Taizy Main Business Overview
 - 13.11.5 Taizy Latest Developments
- 13.12 ABC Machinery
 - 13.12.1 ABC Machinery Company Information
- 13.12.2 ABC Machinery Corn Oil Processing Machine Product Portfolios and Specifications
- 13.12.3 ABC Machinery Corn Oil Processing Machine Sales, Revenue, Price and Gross Margin (2019-2024)
 - 13.12.4 ABC Machinery Main Business Overview
 - 13.12.5 ABC Machinery Latest Developments
- 13.13 Seed Oil Press
 - 13.13.1 Seed Oil Press Company Information
- 13.13.2 Seed Oil Press Corn Oil Processing Machine Product Portfolios and Specifications
- 13.13.3 Seed Oil Press Corn Oil Processing Machine Sales, Revenue, Price and Gross Margin (2019-2024)
 - 13.13.4 Seed Oil Press Main Business Overview
 - 13.13.5 Seed Oil Press Latest Developments
- 13.14 Huatai Oil Machinery
- 13.14.1 Huatai Oil Machinery Company Information



- 13.14.2 Huatai Oil Machinery Corn Oil Processing Machine Product Portfolios and Specifications
- 13.14.3 Huatai Oil Machinery Corn Oil Processing Machine Sales, Revenue, Price and Gross Margin (2019-2024)
 - 13.14.4 Huatai Oil Machinery Main Business Overview
 - 13.14.5 Huatai Oil Machinery Latest Developments
- 13.15 Yongsheng Grain and Oil Machinery
 - 13.15.1 Yongsheng Grain and Oil Machinery Company Information
- 13.15.2 Yongsheng Grain and Oil Machinery Corn Oil Processing Machine Product Portfolios and Specifications
- 13.15.3 Yongsheng Grain and Oil Machinery Corn Oil Processing Machine Sales, Revenue, Price and Gross Margin (2019-2024)
 - 13.15.4 Yongsheng Grain and Oil Machinery Main Business Overview
- 13.15.5 Yongsheng Grain and Oil Machinery Latest Developments
- 13.16 HuaJing Oil Press Machine
 - 13.16.1 HuaJing Oil Press Machine Company Information
- 13.16.2 HuaJing Oil Press Machine Corn Oil Processing Machine Product Portfolios and Specifications
- 13.16.3 HuaJing Oil Press Machine Corn Oil Processing Machine Sales, Revenue, Price and Gross Margin (2019-2024)
 - 13.16.4 HuaJing Oil Press Machine Main Business Overview
 - 13.16.5 HuaJing Oil Press Machine Latest Developments
- 13.17 HDC Technology
 - 13.17.1 HDC Technology Company Information
- 13.17.2 HDC Technology Corn Oil Processing Machine Product Portfolios and Specifications
- 13.17.3 HDC Technology Corn Oil Processing Machine Sales, Revenue, Price and Gross Margin (2019-2024)
 - 13.17.4 HDC Technology Main Business Overview
 - 13.17.5 HDC Technology Latest Developments

14 RESEARCH FINDINGS AND CONCLUSION



List Of Tables

LIST OF TABLES

- Table 1. Corn Oil Processing Machine Annual Sales CAGR by Geographic Region (2019, 2023 & 2030) & (\$ millions)
- Table 2. Corn Oil Processing Machine Annual Sales CAGR by Country/Region (2019, 2023 & 2030) & (\$ millions)
- Table 3. Major Players of Semi-Automatic
- Table 4. Major Players of Fully Automatic
- Table 5. Global Corn Oil Processing Machine Sales by Type (2019-2024) & (Units)
- Table 6. Global Corn Oil Processing Machine Sales Market Share by Type (2019-2024)
- Table 7. Global Corn Oil Processing Machine Revenue by Type (2019-2024) & (\$ million)
- Table 8. Global Corn Oil Processing Machine Revenue Market Share by Type (2019-2024)
- Table 9. Global Corn Oil Processing Machine Sale Price by Type (2019-2024) & (US\$/Unit)
- Table 10. Global Corn Oil Processing Machine Sale by Application (2019-2024) & (Units)
- Table 11. Global Corn Oil Processing Machine Sale Market Share by Application (2019-2024)
- Table 12. Global Corn Oil Processing Machine Revenue by Application (2019-2024) & (\$ million)
- Table 13. Global Corn Oil Processing Machine Revenue Market Share by Application (2019-2024)
- Table 14. Global Corn Oil Processing Machine Sale Price by Application (2019-2024) & (US\$/Unit)
- Table 15. Global Corn Oil Processing Machine Sales by Company (2019-2024) & (Units)
- Table 16. Global Corn Oil Processing Machine Sales Market Share by Company (2019-2024)
- Table 17. Global Corn Oil Processing Machine Revenue by Company (2019-2024) & (\$ millions)
- Table 18. Global Corn Oil Processing Machine Revenue Market Share by Company (2019-2024)
- Table 19. Global Corn Oil Processing Machine Sale Price by Company (2019-2024) & (US\$/Unit)
- Table 20. Key Manufacturers Corn Oil Processing Machine Producing Area Distribution



and Sales Area

Table 21. Players Corn Oil Processing Machine Products Offered

Table 22. Corn Oil Processing Machine Concentration Ratio (CR3, CR5 and CR10) & (2019-2024)

Table 23. New Products and Potential Entrants

Table 24. Market M&A Activity & Strategy

Table 25. Global Corn Oil Processing Machine Sales by Geographic Region (2019-2024) & (Units)

Table 26. Global Corn Oil Processing Machine Sales Market Share Geographic Region (2019-2024)

Table 27. Global Corn Oil Processing Machine Revenue by Geographic Region (2019-2024) & (\$ millions)

Table 28. Global Corn Oil Processing Machine Revenue Market Share by Geographic Region (2019-2024)

Table 29. Global Corn Oil Processing Machine Sales by Country/Region (2019-2024) & (Units)

Table 30. Global Corn Oil Processing Machine Sales Market Share by Country/Region (2019-2024)

Table 31. Global Corn Oil Processing Machine Revenue by Country/Region (2019-2024) & (\$ millions)

Table 32. Global Corn Oil Processing Machine Revenue Market Share by Country/Region (2019-2024)

Table 33. Americas Corn Oil Processing Machine Sales by Country (2019-2024) & (Units)

Table 34. Americas Corn Oil Processing Machine Sales Market Share by Country (2019-2024)

Table 35. Americas Corn Oil Processing Machine Revenue by Country (2019-2024) & (\$ millions)

Table 36. Americas Corn Oil Processing Machine Sales by Type (2019-2024) & (Units)

Table 37. Americas Corn Oil Processing Machine Sales by Application (2019-2024) & (Units)

Table 38. APAC Corn Oil Processing Machine Sales by Region (2019-2024) & (Units)

Table 39. APAC Corn Oil Processing Machine Sales Market Share by Region (2019-2024)

Table 40. APAC Corn Oil Processing Machine Revenue by Region (2019-2024) & (\$ millions)

Table 41. APAC Corn Oil Processing Machine Sales by Type (2019-2024) & (Units)

Table 42. APAC Corn Oil Processing Machine Sales by Application (2019-2024) & (Units)



- Table 43. Europe Corn Oil Processing Machine Sales by Country (2019-2024) & (Units)
- Table 44. Europe Corn Oil Processing Machine Revenue by Country (2019-2024) & (\$ millions)
- Table 45. Europe Corn Oil Processing Machine Sales by Type (2019-2024) & (Units)
- Table 46. Europe Corn Oil Processing Machine Sales by Application (2019-2024) & (Units)
- Table 47. Middle East & Africa Corn Oil Processing Machine Sales by Country (2019-2024) & (Units)
- Table 48. Middle East & Africa Corn Oil Processing Machine Revenue Market Share by Country (2019-2024)
- Table 49. Middle East & Africa Corn Oil Processing Machine Sales by Type (2019-2024) & (Units)
- Table 50. Middle East & Africa Corn Oil Processing Machine Sales by Application (2019-2024) & (Units)
- Table 51. Key Market Drivers & Growth Opportunities of Corn Oil Processing Machine
- Table 52. Key Market Challenges & Risks of Corn Oil Processing Machine
- Table 53. Key Industry Trends of Corn Oil Processing Machine
- Table 54. Corn Oil Processing Machine Raw Material
- Table 55. Key Suppliers of Raw Materials
- Table 56. Corn Oil Processing Machine Distributors List
- Table 57. Corn Oil Processing Machine Customer List
- Table 58. Global Corn Oil Processing Machine Sales Forecast by Region (2025-2030) & (Units)
- Table 59. Global Corn Oil Processing Machine Revenue Forecast by Region (2025-2030) & (\$ millions)
- Table 60. Americas Corn Oil Processing Machine Sales Forecast by Country (2025-2030) & (Units)
- Table 61. Americas Corn Oil Processing Machine Annual Revenue Forecast by Country (2025-2030) & (\$ millions)
- Table 62. APAC Corn Oil Processing Machine Sales Forecast by Region (2025-2030) & (Units)
- Table 63. APAC Corn Oil Processing Machine Annual Revenue Forecast by Region (2025-2030) & (\$ millions)
- Table 64. Europe Corn Oil Processing Machine Sales Forecast by Country (2025-2030) & (Units)
- Table 65. Europe Corn Oil Processing Machine Revenue Forecast by Country (2025-2030) & (\$ millions)
- Table 66. Middle East & Africa Corn Oil Processing Machine Sales Forecast by Country (2025-2030) & (Units)



Table 67. Middle East & Africa Corn Oil Processing Machine Revenue Forecast by Country (2025-2030) & (\$ millions)

Table 68. Global Corn Oil Processing Machine Sales Forecast by Type (2025-2030) & (Units)

Table 69. Global Corn Oil Processing Machine Revenue Forecast by Type (2025-2030) & (\$ millions)

Table 70. Global Corn Oil Processing Machine Sales Forecast by Application (2025-2030) & (Units)

Table 71. Global Corn Oil Processing Machine Revenue Forecast by Application (2025-2030) & (\$ millions)

Table 72. Sharma Expeller Company Basic Information, Corn Oil Processing Machine Manufacturing Base, Sales Area and Its Competitors

Table 73. Sharma Expeller Company Corn Oil Processing Machine Product Portfolios and Specifications

Table 74. Sharma Expeller Company Corn Oil Processing Machine Sales (Units),

Revenue (\$ Million), Price (US\$/Unit) and Gross Margin (2019-2024)

Table 75. Sharma Expeller Company Main Business

Table 76. Sharma Expeller Company Latest Developments

Table 77. Goyal Expeller Industries Basic Information, Corn Oil Processing Machine Manufacturing Base, Sales Area and Its Competitors

Table 78. Goyal Expeller Industries Corn Oil Processing Machine Product Portfolios and Specifications

Table 79. Goyal Expeller Industries Corn Oil Processing Machine Sales (Units),

Revenue (\$ Million), Price (US\$/Unit) and Gross Margin (2019-2024)

Table 80. Goyal Expeller Industries Main Business

Table 81. Goyal Expeller Industries Latest Developments

Table 82. Ruian Every Machinery Basic Information, Corn Oil Processing Machine Manufacturing Base, Sales Area and Its Competitors

Table 83. Ruian Every Machinery Corn Oil Processing Machine Product Portfolios and Specifications

Table 84. Ruian Every Machinery Corn Oil Processing Machine Sales (Units), Revenue (\$ Million), Price (US\$/Unit) and Gross Margin (2019-2024)

Table 85. Ruian Every Machinery Main Business

Table 86. Ruian Every Machinery Latest Developments

Table 87. OM Engineering Works Basic Information, Corn Oil Processing Machine Manufacturing Base, Sales Area and Its Competitors

Table 88. OM Engineering Works Corn Oil Processing Machine Product Portfolios and Specifications

Table 89. OM Engineering Works Corn Oil Processing Machine Sales (Units), Revenue



(\$ Million), Price (US\$/Unit) and Gross Margin (2019-2024)

Table 90. OM Engineering Works Main Business

Table 91. OM Engineering Works Latest Developments

Table 92. Glory Oils & Fats Engineering Basic Information, Corn Oil Processing

Machine Manufacturing Base, Sales Area and Its Competitors

Table 93. Glory Oils & Fats Engineering Corn Oil Processing Machine Product

Portfolios and Specifications

Table 94. Glory Oils & Fats Engineering Corn Oil Processing Machine Sales (Units),

Revenue (\$ Million), Price (US\$/Unit) and Gross Margin (2019-2024)

Table 95. Glory Oils & Fats Engineering Main Business

Table 96. Glory Oils & Fats Engineering Latest Developments

Table 97. Mectech Basic Information, Corn Oil Processing Machine Manufacturing

Base, Sales Area and Its Competitors

Table 98. Mectech Corn Oil Processing Machine Product Portfolios and Specifications

Table 99. Mectech Corn Oil Processing Machine Sales (Units), Revenue (\$ Million),

Price (US\$/Unit) and Gross Margin (2019-2024)

Table 100. Mectech Main Business

Table 101. Mectech Latest Developments

Table 102. GOYUM Basic Information, Corn Oil Processing Machine Manufacturing

Base, Sales Area and Its Competitors

Table 103. GOYUM Corn Oil Processing Machine Product Portfolios and Specifications

Table 104. GOYUM Corn Oil Processing Machine Sales (Units), Revenue (\$ Million),

Price (US\$/Unit) and Gross Margin (2019-2024)

Table 105. GOYUM Main Business

Table 106. GOYUM Latest Developments

Table 107. GELGOOG Basic Information, Corn Oil Processing Machine Manufacturing

Base, Sales Area and Its Competitors

Table 108. GELGOOG Corn Oil Processing Machine Product Portfolios and

Specifications

Table 109. GELGOOG Corn Oil Processing Machine Sales (Units), Revenue (\$ Million),

Price (US\$/Unit) and Gross Margin (2019-2024)

Table 110. GELGOOG Main Business

Table 111. GELGOOG Latest Developments

Table 112. FOTMA Basic Information, Corn Oil Processing Machine Manufacturing

Base, Sales Area and Its Competitors

Table 113. FOTMA Corn Oil Processing Machine Product Portfolios and Specifications

Table 114. FOTMA Corn Oil Processing Machine Sales (Units), Revenue (\$ Million),

Price (US\$/Unit) and Gross Margin (2019-2024)

Table 115. FOTMA Main Business



Table 116. FOTMA Latest Developments

Table 117. KMEC Basic Information, Corn Oil Processing Machine Manufacturing Base,

Sales Area and Its Competitors

Table 118. KMEC Corn Oil Processing Machine Product Portfolios and Specifications

Table 119. KMEC Corn Oil Processing Machine Sales (Units), Revenue (\$ Million),

Price (US\$/Unit) and Gross Margin (2019-2024)

Table 120. KMEC Main Business

Table 121. KMEC Latest Developments

Table 122. Taizy Basic Information, Corn Oil Processing Machine Manufacturing Base,

Sales Area and Its Competitors

Table 123. Taizy Corn Oil Processing Machine Product Portfolios and Specifications

Table 124. Taizy Corn Oil Processing Machine Sales (Units), Revenue (\$ Million), Price

(US\$/Unit) and Gross Margin (2019-2024)

Table 125. Taizy Main Business

Table 126. Taizy Latest Developments

Table 127. ABC Machinery Basic Information, Corn Oil Processing Machine

Manufacturing Base, Sales Area and Its Competitors

Table 128. ABC Machinery Corn Oil Processing Machine Product Portfolios and

Specifications

Table 129. ABC Machinery Corn Oil Processing Machine Sales (Units), Revenue (\$

Million), Price (US\$/Unit) and Gross Margin (2019-2024)

Table 130. ABC Machinery Main Business

Table 131. ABC Machinery Latest Developments

Table 132. Seed Oil Press Basic Information, Corn Oil Processing Machine

Manufacturing Base, Sales Area and Its Competitors

Table 133. Seed Oil Press Corn Oil Processing Machine Product Portfolios and

Specifications

Table 134. Seed Oil Press Corn Oil Processing Machine Sales (Units), Revenue (\$

Million), Price (US\$/Unit) and Gross Margin (2019-2024)

Table 135. Seed Oil Press Main Business

Table 136. Seed Oil Press Latest Developments

Table 137. Huatai Oil Machinery Basic Information, Corn Oil Processing Machine

Manufacturing Base, Sales Area and Its Competitors

Table 138. Huatai Oil Machinery Corn Oil Processing Machine Product Portfolios and

Specifications

Table 139. Huatai Oil Machinery Corn Oil Processing Machine Sales (Units), Revenue

(\$ Million), Price (US\$/Unit) and Gross Margin (2019-2024)

Table 140. Huatai Oil Machinery Main Business

Table 141. Huatai Oil Machinery Latest Developments



Table 142. Yongsheng Grain and Oil Machinery Basic Information, Corn Oil Processing Machine Manufacturing Base, Sales Area and Its Competitors

Table 143. Yongsheng Grain and Oil Machinery Corn Oil Processing Machine Product Portfolios and Specifications

Table 144. Yongsheng Grain and Oil Machinery Corn Oil Processing Machine Sales (Units), Revenue (\$ Million), Price (US\$/Unit) and Gross Margin (2019-2024)

Table 145. Yongsheng Grain and Oil Machinery Main Business

Table 146. Yongsheng Grain and Oil Machinery Latest Developments

Table 147. HuaJing Oil Press Machine Basic Information, Corn Oil Processing Machine Manufacturing Base, Sales Area and Its Competitors

Table 148. HuaJing Oil Press Machine Corn Oil Processing Machine Product Portfolios and Specifications

Table 149. HuaJing Oil Press Machine Corn Oil Processing Machine Sales (Units),

Revenue (\$ Million), Price (US\$/Unit) and Gross Margin (2019-2024)

Table 150. HuaJing Oil Press Machine Main Business

Table 151. HuaJing Oil Press Machine Latest Developments

Table 152. HDC Technology Basic Information, Corn Oil Processing Machine

Manufacturing Base, Sales Area and Its Competitors

Table 153. HDC Technology Corn Oil Processing Machine Product Portfolios and Specifications

Table 154. HDC Technology Corn Oil Processing Machine Sales (Units), Revenue (\$ Million), Price (US\$/Unit) and Gross Margin (2019-2024)

Table 155. HDC Technology Main Business

Table 156. HDC Technology Latest Developments



List Of Figures

LIST OF FIGURES

- Figure 1. Picture of Corn Oil Processing Machine
- Figure 2. Corn Oil Processing Machine Report Years Considered
- Figure 3. Research Objectives
- Figure 4. Research Methodology
- Figure 5. Research Process and Data Source
- Figure 6. Global Corn Oil Processing Machine Sales Growth Rate 2019-2030 (Units)
- Figure 7. Global Corn Oil Processing Machine Revenue Growth Rate 2019-2030 (\$ millions)
- Figure 8. Corn Oil Processing Machine Sales by Geographic Region (2019, 2023 & 2030) & (\$ millions)
- Figure 9. Corn Oil Processing Machine Sales Market Share by Country/Region (2023)
- Figure 10. Corn Oil Processing Machine Sales Market Share by Country/Region (2019, 2023 & 2030)
- Figure 11. Product Picture of Semi-Automatic
- Figure 12. Product Picture of Fully Automatic
- Figure 13. Global Corn Oil Processing Machine Sales Market Share by Type in 2023
- Figure 14. Global Corn Oil Processing Machine Revenue Market Share by Type (2019-2024)
- Figure 15. Corn Oil Processing Machine Consumed in Food
- Figure 16. Global Corn Oil Processing Machine Market: Food (2019-2024) & (Units)
- Figure 17. Corn Oil Processing Machine Consumed in Cosmetics
- Figure 18. Global Corn Oil Processing Machine Market: Cosmetics (2019-2024) & (Units)
- Figure 19. Corn Oil Processing Machine Consumed in Agriculture
- Figure 20. Global Corn Oil Processing Machine Market: Agriculture (2019-2024) & (Units)
- Figure 21. Corn Oil Processing Machine Consumed in Others
- Figure 22. Global Corn Oil Processing Machine Market: Others (2019-2024) & (Units)
- Figure 23. Global Corn Oil Processing Machine Sale Market Share by Application (2023)
- Figure 24. Global Corn Oil Processing Machine Revenue Market Share by Application in 2023
- Figure 25. Corn Oil Processing Machine Sales by Company in 2023 (Units)
- Figure 26. Global Corn Oil Processing Machine Sales Market Share by Company in 2023



- Figure 27. Corn Oil Processing Machine Revenue by Company in 2023 (\$ millions)
- Figure 28. Global Corn Oil Processing Machine Revenue Market Share by Company in 2023
- Figure 29. Global Corn Oil Processing Machine Sales Market Share by Geographic Region (2019-2024)
- Figure 30. Global Corn Oil Processing Machine Revenue Market Share by Geographic Region in 2023
- Figure 31. Americas Corn Oil Processing Machine Sales 2019-2024 (Units)
- Figure 32. Americas Corn Oil Processing Machine Revenue 2019-2024 (\$ millions)
- Figure 33. APAC Corn Oil Processing Machine Sales 2019-2024 (Units)
- Figure 34. APAC Corn Oil Processing Machine Revenue 2019-2024 (\$ millions)
- Figure 35. Europe Corn Oil Processing Machine Sales 2019-2024 (Units)
- Figure 36. Europe Corn Oil Processing Machine Revenue 2019-2024 (\$ millions)
- Figure 37. Middle East & Africa Corn Oil Processing Machine Sales 2019-2024 (Units)
- Figure 38. Middle East & Africa Corn Oil Processing Machine Revenue 2019-2024 (\$ millions)
- Figure 39. Americas Corn Oil Processing Machine Sales Market Share by Country in 2023
- Figure 40. Americas Corn Oil Processing Machine Revenue Market Share by Country (2019-2024)
- Figure 41. Americas Corn Oil Processing Machine Sales Market Share by Type (2019-2024)
- Figure 42. Americas Corn Oil Processing Machine Sales Market Share by Application (2019-2024)
- Figure 43. United States Corn Oil Processing Machine Revenue Growth 2019-2024 (\$ millions)
- Figure 44. Canada Corn Oil Processing Machine Revenue Growth 2019-2024 (\$ millions)
- Figure 45. Mexico Corn Oil Processing Machine Revenue Growth 2019-2024 (\$ millions)
- Figure 46. Brazil Corn Oil Processing Machine Revenue Growth 2019-2024 (\$ millions)
- Figure 47. APAC Corn Oil Processing Machine Sales Market Share by Region in 2023
- Figure 48. APAC Corn Oil Processing Machine Revenue Market Share by Region (2019-2024)
- Figure 49. APAC Corn Oil Processing Machine Sales Market Share by Type (2019-2024)
- Figure 50. APAC Corn Oil Processing Machine Sales Market Share by Application (2019-2024)
- Figure 51. China Corn Oil Processing Machine Revenue Growth 2019-2024 (\$ millions)



- Figure 52. Japan Corn Oil Processing Machine Revenue Growth 2019-2024 (\$ millions)
- Figure 53. South Korea Corn Oil Processing Machine Revenue Growth 2019-2024 (\$ millions)
- Figure 54. Southeast Asia Corn Oil Processing Machine Revenue Growth 2019-2024 (\$ millions)
- Figure 55. India Corn Oil Processing Machine Revenue Growth 2019-2024 (\$ millions)
- Figure 56. Australia Corn Oil Processing Machine Revenue Growth 2019-2024 (\$ millions)
- Figure 57. China Taiwan Corn Oil Processing Machine Revenue Growth 2019-2024 (\$ millions)
- Figure 58. Europe Corn Oil Processing Machine Sales Market Share by Country in 2023
- Figure 59. Europe Corn Oil Processing Machine Revenue Market Share by Country (2019-2024)
- Figure 60. Europe Corn Oil Processing Machine Sales Market Share by Type (2019-2024)
- Figure 61. Europe Corn Oil Processing Machine Sales Market Share by Application (2019-2024)
- Figure 62. Germany Corn Oil Processing Machine Revenue Growth 2019-2024 (\$ millions)
- Figure 63. France Corn Oil Processing Machine Revenue Growth 2019-2024 (\$ millions)
- Figure 64. UK Corn Oil Processing Machine Revenue Growth 2019-2024 (\$ millions)
- Figure 65. Italy Corn Oil Processing Machine Revenue Growth 2019-2024 (\$ millions)
- Figure 66. Russia Corn Oil Processing Machine Revenue Growth 2019-2024 (\$ millions)
- Figure 67. Middle East & Africa Corn Oil Processing Machine Sales Market Share by Country (2019-2024)
- Figure 68. Middle East & Africa Corn Oil Processing Machine Sales Market Share by Type (2019-2024)
- Figure 69. Middle East & Africa Corn Oil Processing Machine Sales Market Share by Application (2019-2024)
- Figure 70. Egypt Corn Oil Processing Machine Revenue Growth 2019-2024 (\$ millions)
- Figure 71. South Africa Corn Oil Processing Machine Revenue Growth 2019-2024 (\$ millions)
- Figure 72. Israel Corn Oil Processing Machine Revenue Growth 2019-2024 (\$ millions)
- Figure 73. Turkey Corn Oil Processing Machine Revenue Growth 2019-2024 (\$ millions)
- Figure 74. GCC Countries Corn Oil Processing Machine Revenue Growth 2019-2024 (\$ millions)



Figure 75. Manufacturing Cost Structure Analysis of Corn Oil Processing Machine in 2023

Figure 76. Manufacturing Process Analysis of Corn Oil Processing Machine

Figure 77. Industry Chain Structure of Corn Oil Processing Machine

Figure 78. Channels of Distribution

Figure 79. Global Corn Oil Processing Machine Sales Market Forecast by Region (2025-2030)

Figure 80. Global Corn Oil Processing Machine Revenue Market Share Forecast by Region (2025-2030)

Figure 81. Global Corn Oil Processing Machine Sales Market Share Forecast by Type (2025-2030)

Figure 82. Global Corn Oil Processing Machine Revenue Market Share Forecast by Type (2025-2030)

Figure 83. Global Corn Oil Processing Machine Sales Market Share Forecast by Application (2025-2030)

Figure 84. Global Corn Oil Processing Machine Revenue Market Share Forecast by Application (2025-2030)



I would like to order

Product name: Global Corn Oil Processing Machine Market Growth 2024-2030

Product link: https://marketpublishers.com/r/GC829AB7BA98EN.html

Price: US\$ 3,660.00 (Single User License / Electronic Delivery)

If you want to order Corporate License or Hard Copy, please, contact our Customer

Service:

info@marketpublishers.com

Payment

To pay by Credit Card (Visa, MasterCard, American Express, PayPal), please, click button on product page https://marketpublishers.com/r/GC829AB7BA98EN.html

To pay by Wire Transfer, please, fill in your contact details in the form below:

First name:		
Last name:		
Email:		
Company:		
Address:		
City:		
Zip code:		
Country:		
Tel:		
Fax:		
Your message:		
	**All fields are required	
	Custumer signature	

Please, note that by ordering from marketpublishers.com you are agreeing to our Terms & Conditions at https://marketpublishers.com/docs/terms.html

To place an order via fax simply print this form, fill in the information below and fax the completed form to +44 20 7900 3970