

Global Corgi Market Growth 2023-2029

https://marketpublishers.com/r/GC0FFE375ED9EN.html

Date: November 2023

Pages: 120

Price: US\$ 3,660.00 (Single User License)

ID: GC0FFE375ED9EN

Abstracts

The report requires updating with new data and is sent in 48 hours after order is placed.

According to our LPI (LP Information) latest study, the global Corgi market size was valued at US\$ 1000.7 million in 2022. With growing demand in downstream market, the Corgi is forecast to a readjusted size of US\$ 1569.4 million by 2029 with a CAGR of 6.6% during review period.

The research report highlights the growth potential of the global Corgi market. Corgi are expected to show stable growth in the future market. However, product differentiation, reducing costs, and supply chain optimization remain crucial for the widespread adoption of Corgi. Market players need to invest in research and development, forge strategic partnerships, and align their offerings with evolving consumer preferences to capitalize on the immense opportunities presented by the Corgi market.

The Corgi, formally known as the Pembroke Welsh Corgi, is a short-legged, stocky herding dog that originated in Wales.

Key Features:

The report on Corgi market reflects various aspects and provide valuable insights into the industry.

Market Size and Growth: The research report provide an overview of the current size and growth of the Corgi market. It may include historical data, market segmentation by Type (e.g., Cardigan Welsh Corgi, Pembroke Welsh Corgi), and regional breakdowns.

Market Drivers and Challenges: The report can identify and analyse the factors driving the growth of the Corgi market, such as government regulations, environmental



concerns, technological advancements, and changing consumer preferences. It can also highlight the challenges faced by the industry, including infrastructure limitations, range anxiety, and high upfront costs.

Competitive Landscape: The research report provides analysis of the competitive landscape within the Corgi market. It includes profiles of key players, their market share, strategies, and product offerings. The report can also highlight emerging players and their potential impact on the market.

Technological Developments: The research report can delve into the latest technological developments in the Corgi industry. This include advancements in Corgi technology, Corgi new entrants, Corgi new investment, and other innovations that are shaping the future of Corgi.

Downstream Procumbent Preference: The report can shed light on customer procumbent behaviour and adoption trends in the Corgi market. It includes factors influencing customer 'purchasing decisions, preferences for Corgi product.

Government Policies and Incentives: The research report analyse the impact of government policies and incentives on the Corgi market. This may include an assessment of regulatory frameworks, subsidies, tax incentives, and other measures aimed at promoting Corgi market. The report also evaluates the effectiveness of these policies in driving market growth.

Environmental Impact and Sustainability: The research report assess the environmental impact and sustainability aspects of the Corgi market.

Market Forecasts and Future Outlook: Based on the analysis conducted, the research report provide market forecasts and outlook for the Corgi industry. This includes projections of market size, growth rates, regional trends, and predictions on technological advancements and policy developments.

Recommendations and Opportunities: The report conclude with recommendations for industry stakeholders, policymakers, and investors. It highlights potential opportunities for market players to capitalize on emerging trends, overcome challenges, and contribute to the growth and development of the Corgi market.

Market Segmentation:




Corgi market is split by Type and by Application. For the period 2018-2029, the growth among segments provides accurate calculations and forecasts for consumption value by Type, and by Application in terms of volume and value.

Segmentation by type		
Cardig	an Welsh Corgi	
Pembr	oke Welsh Corgi	
Swedi	sh Corgi	
Segmentation	by application	
Young	Young People	
The El	derly	
This report als	o splits the market by region:	
Americ	cas	
	United States	
	Canada	
	Mexico	
	Brazil	
APAC		
	China	
	Japan	

Korea



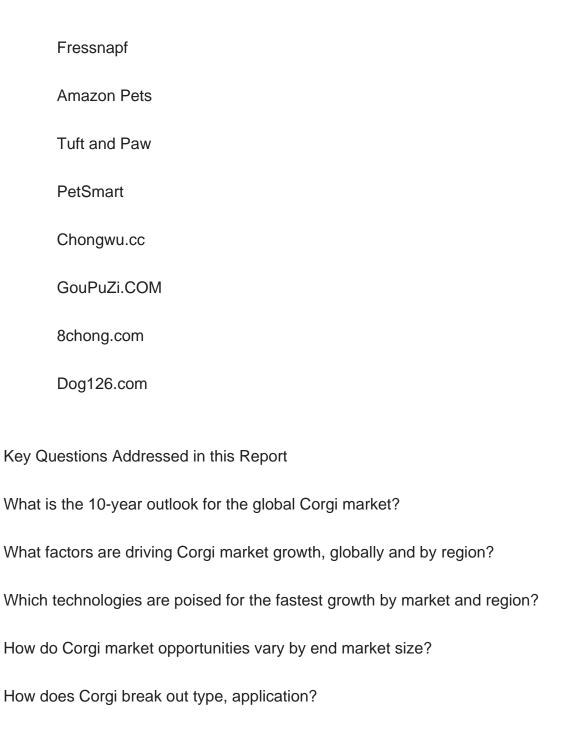


The below companies that are profiled have been selected based on inputs gathered from primary experts and analyzing the company's coverage, product portfolio, its market penetration.

Petco

Chewy







Contents

The report requires updating with new data and is sent in 48 hours after order is placed.

According to our LPI (LP Information) latest study, the global Corgi market size was valued at US\$ 1000.7 million in 2022. With growing demand in downstream market, the Corgi is forecast to a readjusted size of US\$ 1569.4 million by 2029 with a CAGR of 6.6% during review period.

The research report highlights the growth potential of the global Corgi market. Corgi are expected to show stable growth in the future market. However, product differentiation, reducing costs, and supply chain optimization remain crucial for the widespread adoption of Corgi. Market players need to invest in research and development, forge strategic partnerships, and align their offerings with evolving consumer preferences to capitalize on the immense opportunities presented by the Corgi market.

The Corgi, formally known as the Pembroke Welsh Corgi, is a short-legged, stocky herding dog that originated in Wales.

Key Features:

The report on Corgi market reflects various aspects and provide valuable insights into the industry.

Market Size and Growth: The research report provide an overview of the current size and growth of the Corgi market. It may include historical data, market segmentation by Type (e.g., Cardigan Welsh Corgi, Pembroke Welsh Corgi), and regional breakdowns.

Market Drivers and Challenges: The report can identify and analyse the factors driving the growth of the Corgi market, such as government regulations, environmental concerns, technological advancements, and changing consumer preferences. It can also highlight the challenges faced by the industry, including infrastructure limitations, range anxiety, and high upfront costs.

Competitive Landscape: The research report provides analysis of the competitive landscape within the Corgi market. It includes profiles of key players, their market share, strategies, and product offerings. The report can also highlight emerging players and their potential impact on the market.



Technological Developments: The research report can delve into the latest technological developments in the Corgi industry. This include advancements in Corgi technology, Corgi new entrants, Corgi new investment, and other innovations that are shaping the future of Corgi.

Downstream Procumbent Preference: The report can shed light on customer procumbent behaviour and adoption trends in the Corgi market. It includes factors influencing customer ' purchasing decisions, preferences for Corgi product.

Government Policies and Incentives: The research report analyse the impact of government policies and incentives on the Corgi market. This may include an assessment of regulatory frameworks, subsidies, tax incentives, and other measures aimed at promoting Corgi market. The report also evaluates the effectiveness of these policies in driving market growth.

Environmental Impact and Sustainability: The research report assess the environmental impact and sustainability aspects of the Corgi market.

Market Forecasts and Future Outlook: Based on the analysis conducted, the research report provide market forecasts and outlook for the Corgi industry. This includes projections of market size, growth rates, regional trends, and predictions on technological advancements and policy developments.

Recommendations and Opportunities: The report conclude with recommendations for industry stakeholders, policymakers, and investors. It highlights potential opportunities for market players to capitalize on emerging trends, overcome challenges, and contribute to the growth and development of the Corgi market.

Market Segmentation:

Corgi market is split by Type and by Application. For the period 2018-2029, the growth among segments provides accurate calculations and forecasts for consumption value by Type, and by Application in terms of volume and value.

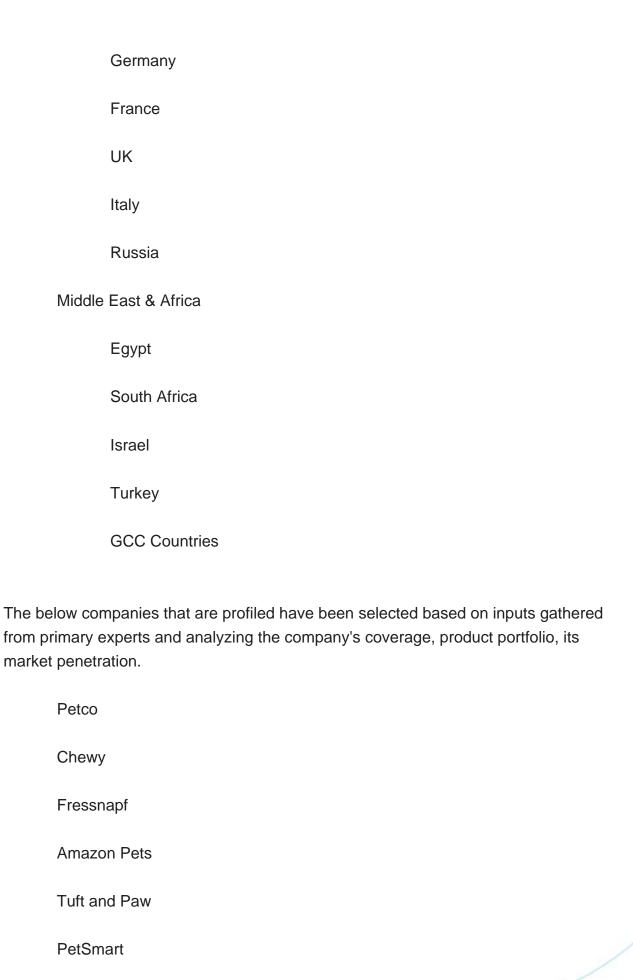
Segmentation by type

Cardigan Welsh Corgi



Pembroke Welsh Corgi			
Swedish Corgi			
Segmentation by application			
Young People			
The Elderly			
his report also splits the market by region:			
Americas			
United States			
Canada			
Mexico			
Brazil			
APAC			
China			
Japan			
Korea			
Southeast Asia			
India			
Australia			







Chongwu.cc		
GouPuZi.COM		
8chong.com		
Dog126.com		
Key Questions Addressed in this Report		
What is the 10-year outlook for the global Corgi market?		
What factors are driving Corgi market growth, globally and by region?		
Which technologies are poised for the fastest growth by market and region?		
How do Corgi market opportunities vary by end market size?		
How does Corgi break out type, application?		



List Of Tables

LIST OF TABLES

- Table 1. Corgi Annual Sales CAGR by Geographic Region (2018, 2022 & 2029) & (\$ millions)
- Table 2. Corgi Annual Sales CAGR by Country/Region (2018, 2022 & 2029) & (\$ millions)
- Table 3. Major Players of Cardigan Welsh Corgi
- Table 4. Major Players of Pembroke Welsh Corgi
- Table 5. Major Players of Swedish Corgi
- Table 6. Global Corgi Sales by Type (2018-2023) & (K Units)
- Table 7. Global Corgi Sales Market Share by Type (2018-2023)
- Table 8. Global Corgi Revenue by Type (2018-2023) & (\$ million)
- Table 9. Global Corgi Revenue Market Share by Type (2018-2023)
- Table 10. Global Corgi Sale Price by Type (2018-2023) & (US\$/Unit)
- Table 11. Global Corgi Sales by Application (2018-2023) & (K Units)
- Table 12. Global Corgi Sales Market Share by Application (2018-2023)
- Table 13. Global Corgi Revenue by Application (2018-2023)
- Table 14. Global Corgi Revenue Market Share by Application (2018-2023)
- Table 15. Global Corgi Sale Price by Application (2018-2023) & (US\$/Unit)
- Table 16. Global Corgi Sales by Company (2018-2023) & (K Units)
- Table 17. Global Corgi Sales Market Share by Company (2018-2023)
- Table 18. Global Corgi Revenue by Company (2018-2023) (\$ Millions)
- Table 19. Global Corgi Revenue Market Share by Company (2018-2023)
- Table 20. Global Corgi Sale Price by Company (2018-2023) & (US\$/Unit)
- Table 21. Key Manufacturers Corgi Producing Area Distribution and Sales Area
- Table 22. Players Corgi Products Offered
- Table 23. Corgi Concentration Ratio (CR3, CR5 and CR10) & (2018-2023)
- Table 24. New Products and Potential Entrants
- Table 25. Mergers & Acquisitions, Expansion
- Table 26. Global Corgi Sales by Geographic Region (2018-2023) & (K Units)
- Table 27. Global Corgi Sales Market Share Geographic Region (2018-2023)
- Table 28. Global Corgi Revenue by Geographic Region (2018-2023) & (\$ millions)
- Table 29. Global Corgi Revenue Market Share by Geographic Region (2018-2023)
- Table 30. Global Corgi Sales by Country/Region (2018-2023) & (K Units)
- Table 31. Global Corgi Sales Market Share by Country/Region (2018-2023)
- Table 32. Global Corgi Revenue by Country/Region (2018-2023) & (\$ millions)
- Table 33. Global Corgi Revenue Market Share by Country/Region (2018-2023)



- Table 34. Americas Corgi Sales by Country (2018-2023) & (K Units)
- Table 35. Americas Corgi Sales Market Share by Country (2018-2023)
- Table 36. Americas Corgi Revenue by Country (2018-2023) & (\$ Millions)
- Table 37. Americas Corgi Revenue Market Share by Country (2018-2023)
- Table 38. Americas Corgi Sales by Type (2018-2023) & (K Units)
- Table 39. Americas Corgi Sales by Application (2018-2023) & (K Units)
- Table 40. APAC Corgi Sales by Region (2018-2023) & (K Units)
- Table 41. APAC Corgi Sales Market Share by Region (2018-2023)
- Table 42. APAC Corgi Revenue by Region (2018-2023) & (\$ Millions)
- Table 43. APAC Corgi Revenue Market Share by Region (2018-2023)
- Table 44. APAC Corgi Sales by Type (2018-2023) & (K Units)
- Table 45. APAC Corgi Sales by Application (2018-2023) & (K Units)
- Table 46. Europe Corgi Sales by Country (2018-2023) & (K Units)
- Table 47. Europe Corgi Sales Market Share by Country (2018-2023)
- Table 48. Europe Corgi Revenue by Country (2018-2023) & (\$ Millions)
- Table 49. Europe Corgi Revenue Market Share by Country (2018-2023)
- Table 50. Europe Corgi Sales by Type (2018-2023) & (K Units)
- Table 51. Europe Corgi Sales by Application (2018-2023) & (K Units)
- Table 52. Middle East & Africa Corgi Sales by Country (2018-2023) & (K Units)
- Table 53. Middle East & Africa Corgi Sales Market Share by Country (2018-2023)
- Table 54. Middle East & Africa Corgi Revenue by Country (2018-2023) & (\$ Millions)
- Table 55. Middle East & Africa Corgi Revenue Market Share by Country (2018-2023)
- Table 56. Middle East & Africa Corgi Sales by Type (2018-2023) & (K Units)
- Table 57. Middle East & Africa Corgi Sales by Application (2018-2023) & (K Units)
- Table 58. Key Market Drivers & Growth Opportunities of Corgi
- Table 59. Key Market Challenges & Risks of Corgi
- Table 60. Key Industry Trends of Corgi
- Table 61. Corgi Raw Material
- Table 62. Key Suppliers of Raw Materials
- Table 63. Corgi Distributors List
- Table 64. Corgi Customer List
- Table 65. Global Corgi Sales Forecast by Region (2024-2029) & (K Units)
- Table 66. Global Corgi Revenue Forecast by Region (2024-2029) & (\$ millions)
- Table 67. Americas Corgi Sales Forecast by Country (2024-2029) & (K Units)
- Table 68. Americas Corgi Revenue Forecast by Country (2024-2029) & (\$ millions)
- Table 69. APAC Corgi Sales Forecast by Region (2024-2029) & (K Units)
- Table 70. APAC Corgi Revenue Forecast by Region (2024-2029) & (\$ millions)
- Table 71. Europe Corgi Sales Forecast by Country (2024-2029) & (K Units)
- Table 72. Europe Corgi Revenue Forecast by Country (2024-2029) & (\$ millions)



- Table 73. Middle East & Africa Corgi Sales Forecast by Country (2024-2029) & (K Units)
- Table 74. Middle East & Africa Corgi Revenue Forecast by Country (2024-2029) & (\$ millions)
- Table 75. Global Corgi Sales Forecast by Type (2024-2029) & (K Units)
- Table 76. Global Corgi Revenue Forecast by Type (2024-2029) & (\$ Millions)
- Table 77. Global Corgi Sales Forecast by Application (2024-2029) & (K Units)
- Table 78. Global Corgi Revenue Forecast by Application (2024-2029) & (\$ Millions)
- Table 79. Petco Basic Information, Corgi Manufacturing Base, Sales Area and Its Competitors
- Table 80. Petco Corgi Product Portfolios and Specifications
- Table 81. Petco Corgi Sales (K Units), Revenue (\$ Million), Price (US\$/Unit) and Gross Margin (2018-2023)
- Table 82. Petco Main Business
- Table 83. Petco Latest Developments
- Table 84. Chewy Basic Information, Corgi Manufacturing Base, Sales Area and Its Competitors
- Table 85. Chewy Corgi Product Portfolios and Specifications
- Table 86. Chewy Corgi Sales (K Units), Revenue (\$ Million), Price (US\$/Unit) and Gross Margin (2018-2023)
- Table 87. Chewy Main Business
- Table 88. Chewy Latest Developments
- Table 89. Fressnapf Basic Information, Corgi Manufacturing Base, Sales Area and Its Competitors
- Table 90. Fressnapf Corgi Product Portfolios and Specifications
- Table 91. Fressnapf Corgi Sales (K Units), Revenue (\$ Million), Price (US\$/Unit) and Gross Margin (2018-2023)
- Table 92. Fressnapf Main Business
- Table 93. Fressnapf Latest Developments
- Table 94. Amazon Pets Basic Information, Corgi Manufacturing Base, Sales Area and Its Competitors
- Table 95. Amazon Pets Corgi Product Portfolios and Specifications
- Table 96. Amazon Pets Corgi Sales (K Units), Revenue (\$ Million), Price (US\$/Unit) and Gross Margin (2018-2023)
- Table 97. Amazon Pets Main Business
- Table 98. Amazon Pets Latest Developments
- Table 99. Tuft and Paw Basic Information, Corgi Manufacturing Base, Sales Area and Its Competitors
- Table 100. Tuft and Paw Corgi Product Portfolios and Specifications



Table 101. Tuft and Paw Corgi Sales (K Units), Revenue (\$ Million), Price (US\$/Unit) and Gross Margin (2018-2023)

Table 102. Tuft and Paw Main Business

Table 103. Tuft and Paw Latest Developments

Table 104. PetSmart Basic Information, Corgi Manufacturing Base, Sales Area and Its Competitors

Table 105. PetSmart Corgi Product Portfolios and Specifications

Table 106. PetSmart Corgi Sales (K Units), Revenue (\$ Million), Price (US\$/Unit) and Gross Margin (2018-2023)

Table 107. PetSmart Main Business

Table 108. PetSmart Latest Developments

Table 109. Chongwu.cc Basic Information, Corgi Manufacturing Base, Sales Area and Its Competitors

Table 110. Chongwu.cc Corgi Product Portfolios and Specifications

Table 111. Chongwu.cc Corgi Sales (K Units), Revenue (\$ Million), Price (US\$/Unit) and Gross Margin (2018-2023)

Table 112. Chongwu.cc Main Business

Table 113. Chongwu.cc Latest Developments

Table 114. GouPuZi.COM Basic Information, Corgi Manufacturing Base, Sales Area and Its Competitors

Table 115. GouPuZi.COM Corgi Product Portfolios and Specifications

Table 116. GouPuZi.COM Corgi Sales (K Units), Revenue (\$ Million), Price (US\$/Unit) and Gross Margin (2018-2023)

Table 117. GouPuZi.COM Main Business

Table 118. GouPuZi.COM Latest Developments

Table 119. 8chong.com Basic Information, Corgi Manufacturing Base, Sales Area and Its Competitors

Table 120. 8chong.com Corgi Product Portfolios and Specifications

Table 121. 8chong.com Corgi Sales (K Units), Revenue (\$ Million), Price (US\$/Unit) and Gross Margin (2018-2023)

Table 122. 8chong.com Main Business

Table 123. 8chong.com Latest Developments

Table 124. Dog126.com Basic Information, Corgi Manufacturing Base, Sales Area and Its Competitors

Table 125. Dog126.com Corgi Product Portfolios and Specifications

Table 126. Dog126.com Corgi Sales (K Units), Revenue (\$ Million), Price (US\$/Unit) and Gross Margin (2018-2023)

Table 127. Dog126.com Main Business

Table 128. Dog126.com Latest Developments







List Of Figures

LIST OF FIGURES

- Figure 1. Picture of Corgi
- Figure 2. Corgi Report Years Considered
- Figure 3. Research Objectives
- Figure 4. Research Methodology
- Figure 5. Research Process and Data Source
- Figure 6. Global Corgi Sales Growth Rate 2018-2029 (K Units)
- Figure 7. Global Corgi Revenue Growth Rate 2018-2029 (\$ Millions)
- Figure 8. Corgi Sales by Region (2018, 2022 & 2029) & (\$ Millions)
- Figure 9. Product Picture of Cardigan Welsh Corgi
- Figure 10. Product Picture of Pembroke Welsh Corgi
- Figure 11. Product Picture of Swedish Corgi
- Figure 12. Global Corgi Sales Market Share by Type in 2022
- Figure 13. Global Corgi Revenue Market Share by Type (2018-2023)
- Figure 14. Corgi Consumed in Young People
- Figure 15. Global Corgi Market: Young People (2018-2023) & (K Units)
- Figure 16. Corgi Consumed in The Elderly
- Figure 17. Global Corgi Market: The Elderly (2018-2023) & (K Units)
- Figure 18. Global Corgi Sales Market Share by Application (2022)
- Figure 19. Global Corgi Revenue Market Share by Application in 2022
- Figure 20. Corgi Sales Market by Company in 2022 (K Units)
- Figure 21. Global Corgi Sales Market Share by Company in 2022
- Figure 22. Corgi Revenue Market by Company in 2022 (\$ Million)
- Figure 23. Global Corgi Revenue Market Share by Company in 2022
- Figure 24. Global Corgi Sales Market Share by Geographic Region (2018-2023)
- Figure 25. Global Corgi Revenue Market Share by Geographic Region in 2022
- Figure 26. Americas Corgi Sales 2018-2023 (K Units)
- Figure 27. Americas Corgi Revenue 2018-2023 (\$ Millions)
- Figure 28. APAC Corgi Sales 2018-2023 (K Units)
- Figure 29. APAC Corgi Revenue 2018-2023 (\$ Millions)
- Figure 30. Europe Corgi Sales 2018-2023 (K Units)
- Figure 31. Europe Corgi Revenue 2018-2023 (\$ Millions)
- Figure 32. Middle East & Africa Corgi Sales 2018-2023 (K Units)
- Figure 33. Middle East & Africa Corgi Revenue 2018-2023 (\$ Millions)
- Figure 34. Americas Corgi Sales Market Share by Country in 2022
- Figure 35. Americas Corgi Revenue Market Share by Country in 2022



- Figure 36. Americas Corgi Sales Market Share by Type (2018-2023)
- Figure 37. Americas Corgi Sales Market Share by Application (2018-2023)
- Figure 38. United States Corgi Revenue Growth 2018-2023 (\$ Millions)
- Figure 39. Canada Corgi Revenue Growth 2018-2023 (\$ Millions)
- Figure 40. Mexico Corgi Revenue Growth 2018-2023 (\$ Millions)
- Figure 41. Brazil Corgi Revenue Growth 2018-2023 (\$ Millions)
- Figure 42. APAC Corgi Sales Market Share by Region in 2022
- Figure 43. APAC Corgi Revenue Market Share by Regions in 2022
- Figure 44. APAC Corgi Sales Market Share by Type (2018-2023)
- Figure 45. APAC Corgi Sales Market Share by Application (2018-2023)
- Figure 46. China Corgi Revenue Growth 2018-2023 (\$ Millions)
- Figure 47. Japan Corgi Revenue Growth 2018-2023 (\$ Millions)
- Figure 48. South Korea Corgi Revenue Growth 2018-2023 (\$ Millions)
- Figure 49. Southeast Asia Corgi Revenue Growth 2018-2023 (\$ Millions)
- Figure 50. India Corgi Revenue Growth 2018-2023 (\$ Millions)
- Figure 51. Australia Corgi Revenue Growth 2018-2023 (\$ Millions)
- Figure 52. China Taiwan Corgi Revenue Growth 2018-2023 (\$ Millions)
- Figure 53. Europe Corgi Sales Market Share by Country in 2022
- Figure 54. Europe Corgi Revenue Market Share by Country in 2022
- Figure 55. Europe Corgi Sales Market Share by Type (2018-2023)
- Figure 56. Europe Corgi Sales Market Share by Application (2018-2023)
- Figure 57. Germany Corgi Revenue Growth 2018-2023 (\$ Millions)
- Figure 58. France Corgi Revenue Growth 2018-2023 (\$ Millions)
- Figure 59. UK Corgi Revenue Growth 2018-2023 (\$ Millions)
- Figure 60. Italy Corgi Revenue Growth 2018-2023 (\$ Millions)
- Figure 61. Russia Corgi Revenue Growth 2018-2023 (\$ Millions)
- Figure 62. Middle East & Africa Corgi Sales Market Share by Country in 2022
- Figure 63. Middle East & Africa Corgi Revenue Market Share by Country in 2022
- Figure 64. Middle East & Africa Corgi Sales Market Share by Type (2018-2023)
- Figure 65. Middle East & Africa Corgi Sales Market Share by Application (2018-2023)
- Figure 66. Egypt Corgi Revenue Growth 2018-2023 (\$ Millions)
- Figure 67. South Africa Corgi Revenue Growth 2018-2023 (\$ Millions)
- Figure 68. Israel Corgi Revenue Growth 2018-2023 (\$ Millions)
- Figure 69. Turkey Corgi Revenue Growth 2018-2023 (\$ Millions)
- Figure 70. GCC Country Corgi Revenue Growth 2018-2023 (\$ Millions)
- Figure 71. Manufacturing Cost Structure Analysis of Corgi in 2022
- Figure 72. Manufacturing Process Analysis of Corgi
- Figure 73. Industry Chain Structure of Corgi
- Figure 74. Channels of Distribution



- Figure 75. Global Corgi Sales Market Forecast by Region (2024-2029)
- Figure 76. Global Corgi Revenue Market Share Forecast by Region (2024-2029)
- Figure 77. Global Corgi Sales Market Share Forecast by Type (2024-2029)
- Figure 78. Global Corgi Revenue Market Share Forecast by Type (2024-2029)
- Figure 79. Global Corgi Sales Market Share Forecast by Application (2024-2029)
- Figure 80. Global Corgi Revenue Market Share Forecast by Application (2024-2029)



I would like to order

Product name: Global Corgi Market Growth 2023-2029

Product link: https://marketpublishers.com/r/GC0FFE375ED9EN.html

Price: US\$ 3,660.00 (Single User License / Electronic Delivery)

If you want to order Corporate License or Hard Copy, please, contact our Customer

Service:

info@marketpublishers.com

Payment

To pay by Credit Card (Visa, MasterCard, American Express, PayPal), please, click button on product page https://marketpublishers.com/r/GC0FFE375ED9EN.html

To pay by Wire Transfer, please, fill in your contact details in the form below:

First name:	
Last name:	
Email:	
Company:	
Address:	
City:	
Zip code:	
Country:	
Tel:	
Fax:	
Your message:	
	**All fields are required
	Custumer signature

Please, note that by ordering from marketpublishers.com you are agreeing to our Terms & Conditions at https://marketpublishers.com/docs/terms.html

To place an order via fax simply print this form, fill in the information below and fax the completed form to +44 20 7900 3970