

Global Cordless Track Saw Market Growth 2023-2029

https://marketpublishers.com/r/G4C4F93CDCD1EN.html

Date: August 2023

Pages: 104

Price: US\$ 3,660.00 (Single User License)

ID: G4C4F93CDCD1EN

Abstracts

The report requires updating with new data and is sent in 48 hours after order is placed.

According to our (LP Info Research) latest study, the global Cordless Track Saw market size was valued at US\$ million in 2022. With growing demand in downstream market and recovery from influence of COVID-19 and the Russia-Ukraine War, the Cordless Track Saw is forecast to a readjusted size of US\$ million by 2029 with a CAGR of % during review period.

The research report highlights the growth potential of the global Cordless Track Saw market. With recovery from influence of COVID-19 and the Russia-Ukraine War, Cordless Track Saw are expected to show stable growth in the future market. However, product differentiation, reducing costs, and supply chain optimization remain crucial for the widespread adoption of Cordless Track Saw. Market players need to invest in research and development, forge strategic partnerships, and align their offerings with evolving consumer preferences to capitalize on the immense opportunities presented by the Cordless Track Saw market.

Key Features:

The report on Cordless Track Saw market reflects various aspects and provide valuable insights into the industry.

Market Size and Growth: The research report provide an overview of the current size and growth of the Cordless Track Saw market. It may include historical data, market segmentation by Type (e.g., 18V, 20V), and regional breakdowns.

Market Drivers and Challenges: The report can identify and analyse the factors driving the growth of the Cordless Track Saw market, such as government regulations,



environmental concerns, technological advancements, and changing consumer preferences. It can also highlight the challenges faced by the industry, including infrastructure limitations, range anxiety, and high upfront costs.

Competitive Landscape: The research report provides analysis of the competitive landscape within the Cordless Track Saw market. It includes profiles of key players, their market share, strategies, and product offerings. The report can also highlight emerging players and their potential impact on the market.

Technological Developments: The research report can delve into the latest technological developments in the Cordless Track Saw industry. This include advancements in Cordless Track Saw technology, Cordless Track Saw new entrants, Cordless Track Saw new investment, and other innovations that are shaping the future of Cordless Track Saw.

Downstream Procumbent Preference: The report can shed light on customer procumbent behaviour and adoption trends in the Cordless Track Saw market. It includes factors influencing customer ' purchasing decisions, preferences for Cordless Track Saw product.

Government Policies and Incentives: The research report analyse the impact of government policies and incentives on the Cordless Track Saw market. This may include an assessment of regulatory frameworks, subsidies, tax incentives, and other measures aimed at promoting Cordless Track Saw market. The report also evaluates the effectiveness of these policies in driving market growth.

Environmental Impact and Sustainability: The research report assess the environmental impact and sustainability aspects of the Cordless Track Saw market.

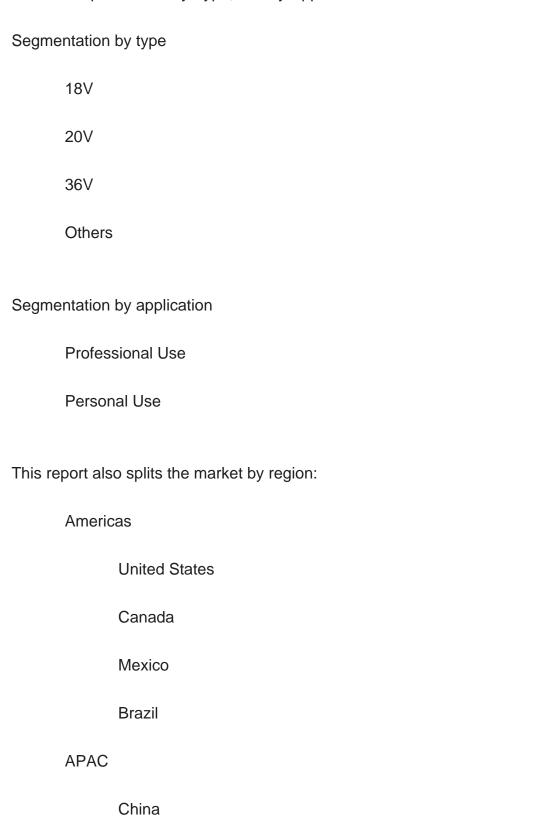
Market Forecasts and Future Outlook: Based on the analysis conducted, the research report provide market forecasts and outlook for the Cordless Track Saw industry. This includes projections of market size, growth rates, regional trends, and predictions on technological advancements and policy developments.

Recommendations and Opportunities: The report conclude with recommendations for industry stakeholders, policymakers, and investors. It highlights potential opportunities for market players to capitalize on emerging trends, overcome challenges, and contribute to the growth and development of the Cordless Track Saw market.

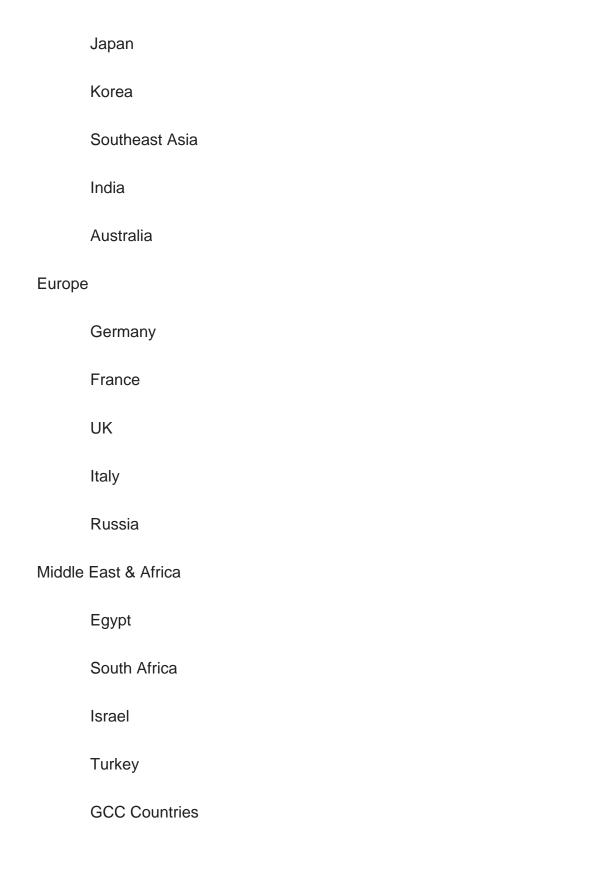


Market Segmentation:

Cordless Track Saw market is split by Type and by Application. For the period 2018-2029, the growth among segments provides accurate calculations and forecasts for consumption value by Type, and by Application in terms of volume and value.

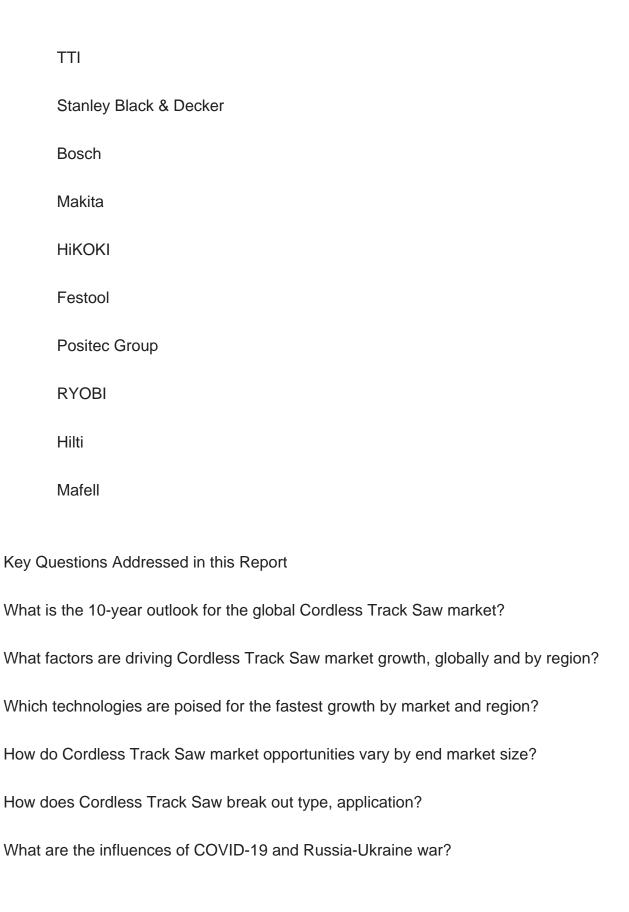






The below companies that are profiled have been selected based on inputs gathered from primary experts and analyzing the company's coverage, product portfolio, its market penetration.







Contents

1 SCOPE OF THE REPORT

- 1.1 Market Introduction
- 1.2 Years Considered
- 1.3 Research Objectives
- 1.4 Market Research Methodology
- 1.5 Research Process and Data Source
- 1.6 Economic Indicators
- 1.7 Currency Considered
- 1.8 Market Estimation Caveats

2 EXECUTIVE SUMMARY

- 2.1 World Market Overview
- 2.1.1 Global Cordless Track Saw Annual Sales 2018-2029
- 2.1.2 World Current & Future Analysis for Cordless Track Saw by Geographic Region, 2018, 2022 & 2029
- 2.1.3 World Current & Future Analysis for Cordless Track Saw by Country/Region, 2018, 2022 & 2029
- 2.2 Cordless Track Saw Segment by Type
 - 2.2.1 18V
 - 2.2.2 20V
 - 2.2.3 36V
 - 2.2.4 Others
- 2.3 Cordless Track Saw Sales by Type
- 2.3.1 Global Cordless Track Saw Sales Market Share by Type (2018-2023)
- 2.3.2 Global Cordless Track Saw Revenue and Market Share by Type (2018-2023)
- 2.3.3 Global Cordless Track Saw Sale Price by Type (2018-2023)
- 2.4 Cordless Track Saw Segment by Application
 - 2.4.1 Professional Use
 - 2.4.2 Personal Use
- 2.5 Cordless Track Saw Sales by Application
 - 2.5.1 Global Cordless Track Saw Sale Market Share by Application (2018-2023)
- 2.5.2 Global Cordless Track Saw Revenue and Market Share by Application (2018-2023)
 - 2.5.3 Global Cordless Track Saw Sale Price by Application (2018-2023)



3 GLOBAL CORDLESS TRACK SAW BY COMPANY

- 3.1 Global Cordless Track Saw Breakdown Data by Company
 - 3.1.1 Global Cordless Track Saw Annual Sales by Company (2018-2023)
 - 3.1.2 Global Cordless Track Saw Sales Market Share by Company (2018-2023)
- 3.2 Global Cordless Track Saw Annual Revenue by Company (2018-2023)
 - 3.2.1 Global Cordless Track Saw Revenue by Company (2018-2023)
- 3.2.2 Global Cordless Track Saw Revenue Market Share by Company (2018-2023)
- 3.3 Global Cordless Track Saw Sale Price by Company
- 3.4 Key Manufacturers Cordless Track Saw Producing Area Distribution, Sales Area, Product Type
 - 3.4.1 Key Manufacturers Cordless Track Saw Product Location Distribution
 - 3.4.2 Players Cordless Track Saw Products Offered
- 3.5 Market Concentration Rate Analysis
 - 3.5.1 Competition Landscape Analysis
 - 3.5.2 Concentration Ratio (CR3, CR5 and CR10) & (2018-2023)
- 3.6 New Products and Potential Entrants
- 3.7 Mergers & Acquisitions, Expansion

4 WORLD HISTORIC REVIEW FOR CORDLESS TRACK SAW BY GEOGRAPHIC REGION

- 4.1 World Historic Cordless Track Saw Market Size by Geographic Region (2018-2023)
- 4.1.1 Global Cordless Track Saw Annual Sales by Geographic Region (2018-2023)
- 4.1.2 Global Cordless Track Saw Annual Revenue by Geographic Region (2018-2023)
- 4.2 World Historic Cordless Track Saw Market Size by Country/Region (2018-2023)
 - 4.2.1 Global Cordless Track Saw Annual Sales by Country/Region (2018-2023)
 - 4.2.2 Global Cordless Track Saw Annual Revenue by Country/Region (2018-2023)
- 4.3 Americas Cordless Track Saw Sales Growth
- 4.4 APAC Cordless Track Saw Sales Growth
- 4.5 Europe Cordless Track Saw Sales Growth
- 4.6 Middle East & Africa Cordless Track Saw Sales Growth

5 AMERICAS

- 5.1 Americas Cordless Track Saw Sales by Country
 - 5.1.1 Americas Cordless Track Saw Sales by Country (2018-2023)
 - 5.1.2 Americas Cordless Track Saw Revenue by Country (2018-2023)
- 5.2 Americas Cordless Track Saw Sales by Type



- 5.3 Americas Cordless Track Saw Sales by Application
- 5.4 United States
- 5.5 Canada
- 5.6 Mexico
- 5.7 Brazil

6 APAC

- 6.1 APAC Cordless Track Saw Sales by Region
 - 6.1.1 APAC Cordless Track Saw Sales by Region (2018-2023)
 - 6.1.2 APAC Cordless Track Saw Revenue by Region (2018-2023)
- 6.2 APAC Cordless Track Saw Sales by Type
- 6.3 APAC Cordless Track Saw Sales by Application
- 6.4 China
- 6.5 Japan
- 6.6 South Korea
- 6.7 Southeast Asia
- 6.8 India
- 6.9 Australia
- 6.10 China Taiwan

7 EUROPE

- 7.1 Europe Cordless Track Saw by Country
 - 7.1.1 Europe Cordless Track Saw Sales by Country (2018-2023)
- 7.1.2 Europe Cordless Track Saw Revenue by Country (2018-2023)
- 7.2 Europe Cordless Track Saw Sales by Type
- 7.3 Europe Cordless Track Saw Sales by Application
- 7.4 Germany
- 7.5 France
- 7.6 UK
- 7.7 Italy
- 7.8 Russia

8 MIDDLE EAST & AFRICA

- 8.1 Middle East & Africa Cordless Track Saw by Country
 - 8.1.1 Middle East & Africa Cordless Track Saw Sales by Country (2018-2023)
 - 8.1.2 Middle East & Africa Cordless Track Saw Revenue by Country (2018-2023)



- 8.2 Middle East & Africa Cordless Track Saw Sales by Type
- 8.3 Middle East & Africa Cordless Track Saw Sales by Application
- 8.4 Egypt
- 8.5 South Africa
- 8.6 Israel
- 8.7 Turkey
- 8.8 GCC Countries

9 MARKET DRIVERS, CHALLENGES AND TRENDS

- 9.1 Market Drivers & Growth Opportunities
- 9.2 Market Challenges & Risks
- 9.3 Industry Trends

10 MANUFACTURING COST STRUCTURE ANALYSIS

- 10.1 Raw Material and Suppliers
- 10.2 Manufacturing Cost Structure Analysis of Cordless Track Saw
- 10.3 Manufacturing Process Analysis of Cordless Track Saw
- 10.4 Industry Chain Structure of Cordless Track Saw

11 MARKETING, DISTRIBUTORS AND CUSTOMER

- 11.1 Sales Channel
 - 11.1.1 Direct Channels
 - 11.1.2 Indirect Channels
- 11.2 Cordless Track Saw Distributors
- 11.3 Cordless Track Saw Customer

12 WORLD FORECAST REVIEW FOR CORDLESS TRACK SAW BY GEOGRAPHIC REGION

- 12.1 Global Cordless Track Saw Market Size Forecast by Region
 - 12.1.1 Global Cordless Track Saw Forecast by Region (2024-2029)
 - 12.1.2 Global Cordless Track Saw Annual Revenue Forecast by Region (2024-2029)
- 12.2 Americas Forecast by Country
- 12.3 APAC Forecast by Region
- 12.4 Europe Forecast by Country
- 12.5 Middle East & Africa Forecast by Country



- 12.6 Global Cordless Track Saw Forecast by Type
- 12.7 Global Cordless Track Saw Forecast by Application

13 KEY PLAYERS ANALYSIS

- 13.1 TTI
 - 13.1.1 TTI Company Information
 - 13.1.2 TTI Cordless Track Saw Product Portfolios and Specifications
 - 13.1.3 TTI Cordless Track Saw Sales, Revenue, Price and Gross Margin (2018-2023)
 - 13.1.4 TTI Main Business Overview
 - 13.1.5 TTI Latest Developments
- 13.2 Stanley Black & Decker
 - 13.2.1 Stanley Black & Decker Company Information
- 13.2.2 Stanley Black & Decker Cordless Track Saw Product Portfolios and

Specifications

- 13.2.3 Stanley Black & Decker Cordless Track Saw Sales, Revenue, Price and Gross Margin (2018-2023)
 - 13.2.4 Stanley Black & Decker Main Business Overview
 - 13.2.5 Stanley Black & Decker Latest Developments
- 13.3 Bosch
 - 13.3.1 Bosch Company Information
 - 13.3.2 Bosch Cordless Track Saw Product Portfolios and Specifications
- 13.3.3 Bosch Cordless Track Saw Sales, Revenue, Price and Gross Margin (2018-2023)
 - 13.3.4 Bosch Main Business Overview
 - 13.3.5 Bosch Latest Developments
- 13.4 Makita
- 13.4.1 Makita Company Information
- 13.4.2 Makita Cordless Track Saw Product Portfolios and Specifications
- 13.4.3 Makita Cordless Track Saw Sales, Revenue, Price and Gross Margin (2018-2023)
 - 13.4.4 Makita Main Business Overview
 - 13.4.5 Makita Latest Developments
- 13.5 HiKOKI
 - 13.5.1 HiKOKI Company Information
 - 13.5.2 HiKOKI Cordless Track Saw Product Portfolios and Specifications
- 13.5.3 HiKOKI Cordless Track Saw Sales, Revenue, Price and Gross Margin (2018-2023)
 - 13.5.4 HiKOKI Main Business Overview



13.5.5 HiKOKI Latest Developments

13.6 Festool

- 13.6.1 Festool Company Information
- 13.6.2 Festool Cordless Track Saw Product Portfolios and Specifications
- 13.6.3 Festool Cordless Track Saw Sales, Revenue, Price and Gross Margin (2018-2023)
 - 13.6.4 Festool Main Business Overview
 - 13.6.5 Festool Latest Developments
- 13.7 Positec Group
 - 13.7.1 Positec Group Company Information
 - 13.7.2 Positec Group Cordless Track Saw Product Portfolios and Specifications
- 13.7.3 Positec Group Cordless Track Saw Sales, Revenue, Price and Gross Margin (2018-2023)
 - 13.7.4 Positec Group Main Business Overview
 - 13.7.5 Positec Group Latest Developments

13.8 RYOBI

- 13.8.1 RYOBI Company Information
- 13.8.2 RYOBI Cordless Track Saw Product Portfolios and Specifications
- 13.8.3 RYOBI Cordless Track Saw Sales, Revenue, Price and Gross Margin (2018-2023)
 - 13.8.4 RYOBI Main Business Overview
 - 13.8.5 RYOBI Latest Developments

13.9 Hilti

- 13.9.1 Hilti Company Information
- 13.9.2 Hilti Cordless Track Saw Product Portfolios and Specifications
- 13.9.3 Hilti Cordless Track Saw Sales, Revenue, Price and Gross Margin (2018-2023)
- 13.9.4 Hilti Main Business Overview
- 13.9.5 Hilti Latest Developments

13.10 Mafell

- 13.10.1 Mafell Company Information
- 13.10.2 Mafell Cordless Track Saw Product Portfolios and Specifications
- 13.10.3 Mafell Cordless Track Saw Sales, Revenue, Price and Gross Margin (2018-2023)
 - 13.10.4 Mafell Main Business Overview
 - 13.10.5 Mafell Latest Developments

14 RESEARCH FINDINGS AND CONCLUSION



List Of Tables

LIST OF TABLES

- Table 1. Cordless Track Saw Annual Sales CAGR by Geographic Region (2018, 2022 &
- 2029) & (\$ millions)
- Table 2. Cordless Track Saw Annual Sales CAGR by Country/Region (2018, 2022 &
- 2029) & (\$ millions)
- Table 3. Major Players of 18V
- Table 4. Major Players of 20V
- Table 5. Major Players of 36V
- Table 6. Major Players of Others
- Table 7. Global Cordless Track Saw Sales by Type (2018-2023) & (Units)
- Table 8. Global Cordless Track Saw Sales Market Share by Type (2018-2023)
- Table 9. Global Cordless Track Saw Revenue by Type (2018-2023) & (\$ million)
- Table 10. Global Cordless Track Saw Revenue Market Share by Type (2018-2023)
- Table 11. Global Cordless Track Saw Sale Price by Type (2018-2023) & (US\$/Unit)
- Table 12. Global Cordless Track Saw Sales by Application (2018-2023) & (Units)
- Table 13. Global Cordless Track Saw Sales Market Share by Application (2018-2023)
- Table 14. Global Cordless Track Saw Revenue by Application (2018-2023)
- Table 15. Global Cordless Track Saw Revenue Market Share by Application (2018-2023)
- Table 16. Global Cordless Track Saw Sale Price by Application (2018-2023) & (US\$/Unit)
- Table 17. Global Cordless Track Saw Sales by Company (2018-2023) & (Units)
- Table 18. Global Cordless Track Saw Sales Market Share by Company (2018-2023)
- Table 19. Global Cordless Track Saw Revenue by Company (2018-2023) (\$ Millions)
- Table 20. Global Cordless Track Saw Revenue Market Share by Company (2018-2023)
- Table 21. Global Cordless Track Saw Sale Price by Company (2018-2023) & (US\$/Unit)
- Table 22. Key Manufacturers Cordless Track Saw Producing Area Distribution and Sales Area
- Table 23. Players Cordless Track Saw Products Offered
- Table 24. Cordless Track Saw Concentration Ratio (CR3, CR5 and CR10) & (2018-2023)
- Table 25. New Products and Potential Entrants
- Table 26. Mergers & Acquisitions, Expansion
- Table 27. Global Cordless Track Saw Sales by Geographic Region (2018-2023) & (Units)
- Table 28. Global Cordless Track Saw Sales Market Share Geographic Region



(2018-2023)

- Table 29. Global Cordless Track Saw Revenue by Geographic Region (2018-2023) & (\$ millions)
- Table 30. Global Cordless Track Saw Revenue Market Share by Geographic Region (2018-2023)
- Table 31. Global Cordless Track Saw Sales by Country/Region (2018-2023) & (Units)
- Table 32. Global Cordless Track Saw Sales Market Share by Country/Region (2018-2023)
- Table 33. Global Cordless Track Saw Revenue by Country/Region (2018-2023) & (\$ millions)
- Table 34. Global Cordless Track Saw Revenue Market Share by Country/Region (2018-2023)
- Table 35. Americas Cordless Track Saw Sales by Country (2018-2023) & (Units)
- Table 36. Americas Cordless Track Saw Sales Market Share by Country (2018-2023)
- Table 37. Americas Cordless Track Saw Revenue by Country (2018-2023) & (\$ Millions)
- Table 38. Americas Cordless Track Saw Revenue Market Share by Country (2018-2023)
- Table 39. Americas Cordless Track Saw Sales by Type (2018-2023) & (Units)
- Table 40. Americas Cordless Track Saw Sales by Application (2018-2023) & (Units)
- Table 41. APAC Cordless Track Saw Sales by Region (2018-2023) & (Units)
- Table 42. APAC Cordless Track Saw Sales Market Share by Region (2018-2023)
- Table 43. APAC Cordless Track Saw Revenue by Region (2018-2023) & (\$ Millions)
- Table 44. APAC Cordless Track Saw Revenue Market Share by Region (2018-2023)
- Table 45. APAC Cordless Track Saw Sales by Type (2018-2023) & (Units)
- Table 46. APAC Cordless Track Saw Sales by Application (2018-2023) & (Units)
- Table 47. Europe Cordless Track Saw Sales by Country (2018-2023) & (Units)
- Table 48. Europe Cordless Track Saw Sales Market Share by Country (2018-2023)
- Table 49. Europe Cordless Track Saw Revenue by Country (2018-2023) & (\$ Millions)
- Table 50. Europe Cordless Track Saw Revenue Market Share by Country (2018-2023)
- Table 51. Europe Cordless Track Saw Sales by Type (2018-2023) & (Units)
- Table 52. Europe Cordless Track Saw Sales by Application (2018-2023) & (Units)
- Table 53. Middle East & Africa Cordless Track Saw Sales by Country (2018-2023) & (Units)
- Table 54. Middle East & Africa Cordless Track Saw Sales Market Share by Country (2018-2023)
- Table 55. Middle East & Africa Cordless Track Saw Revenue by Country (2018-2023) & (\$ Millions)
- Table 56. Middle East & Africa Cordless Track Saw Revenue Market Share by Country



(2018-2023)

Table 57. Middle East & Africa Cordless Track Saw Sales by Type (2018-2023) & (Units)

Table 58. Middle East & Africa Cordless Track Saw Sales by Application (2018-2023) & (Units)

Table 59. Key Market Drivers & Growth Opportunities of Cordless Track Saw

Table 60. Key Market Challenges & Risks of Cordless Track Saw

Table 61. Key Industry Trends of Cordless Track Saw

Table 62. Cordless Track Saw Raw Material

Table 63. Key Suppliers of Raw Materials

Table 64. Cordless Track Saw Distributors List

Table 65. Cordless Track Saw Customer List

Table 66. Global Cordless Track Saw Sales Forecast by Region (2024-2029) & (Units)

Table 67. Global Cordless Track Saw Revenue Forecast by Region (2024-2029) & (\$ millions)

Table 68. Americas Cordless Track Saw Sales Forecast by Country (2024-2029) & (Units)

Table 69. Americas Cordless Track Saw Revenue Forecast by Country (2024-2029) & (\$ millions)

Table 70. APAC Cordless Track Saw Sales Forecast by Region (2024-2029) & (Units)

Table 71. APAC Cordless Track Saw Revenue Forecast by Region (2024-2029) & (\$ millions)

Table 72. Europe Cordless Track Saw Sales Forecast by Country (2024-2029) & (Units)

Table 73. Europe Cordless Track Saw Revenue Forecast by Country (2024-2029) & (\$ millions)

Table 74. Middle East & Africa Cordless Track Saw Sales Forecast by Country (2024-2029) & (Units)

Table 75. Middle East & Africa Cordless Track Saw Revenue Forecast by Country (2024-2029) & (\$ millions)

Table 76. Global Cordless Track Saw Sales Forecast by Type (2024-2029) & (Units)

Table 77. Global Cordless Track Saw Revenue Forecast by Type (2024-2029) & (\$ Millions)

Table 78. Global Cordless Track Saw Sales Forecast by Application (2024-2029) & (Units)

Table 79. Global Cordless Track Saw Revenue Forecast by Application (2024-2029) & (\$ Millions)

Table 80. TTI Basic Information, Cordless Track Saw Manufacturing Base, Sales Area and Its Competitors

Table 81. TTI Cordless Track Saw Product Portfolios and Specifications



Table 82. TTI Cordless Track Saw Sales (Units), Revenue (\$ Million), Price (US\$/Unit) and Gross Margin (2018-2023)

Table 83. TTI Main Business

Table 84. TTI Latest Developments

Table 85. Stanley Black & Decker Basic Information, Cordless Track Saw

Manufacturing Base, Sales Area and Its Competitors

Table 86. Stanley Black & Decker Cordless Track Saw Product Portfolios and Specifications

Table 87. Stanley Black & Decker Cordless Track Saw Sales (Units), Revenue (\$

Million), Price (US\$/Unit) and Gross Margin (2018-2023)

Table 88. Stanley Black & Decker Main Business

Table 89. Stanley Black & Decker Latest Developments

Table 90. Bosch Basic Information, Cordless Track Saw Manufacturing Base, Sales Area and Its Competitors

Table 91. Bosch Cordless Track Saw Product Portfolios and Specifications

Table 92. Bosch Cordless Track Saw Sales (Units), Revenue (\$ Million), Price

(US\$/Unit) and Gross Margin (2018-2023)

Table 93. Bosch Main Business

Table 94. Bosch Latest Developments

Table 95. Makita Basic Information, Cordless Track Saw Manufacturing Base, Sales Area and Its Competitors

Table 96. Makita Cordless Track Saw Product Portfolios and Specifications

Table 97. Makita Cordless Track Saw Sales (Units), Revenue (\$ Million), Price (US\$/Unit) and Gross Margin (2018-2023)

Table 98. Makita Main Business

Table 99. Makita Latest Developments

Table 100. HiKOKI Basic Information, Cordless Track Saw Manufacturing Base, Sales Area and Its Competitors

Table 101. HiKOKI Cordless Track Saw Product Portfolios and Specifications

Table 102. HiKOKI Cordless Track Saw Sales (Units), Revenue (\$ Million), Price

(US\$/Unit) and Gross Margin (2018-2023)

Table 103. HiKOKI Main Business

Table 104. HiKOKI Latest Developments

Table 105. Festool Basic Information, Cordless Track Saw Manufacturing Base, Sales Area and Its Competitors

Table 106. Festool Cordless Track Saw Product Portfolios and Specifications

Table 107. Festool Cordless Track Saw Sales (Units), Revenue (\$ Million), Price

(US\$/Unit) and Gross Margin (2018-2023)

Table 108. Festool Main Business



Table 109. Festool Latest Developments

Table 110. Positec Group Basic Information, Cordless Track Saw Manufacturing Base, Sales Area and Its Competitors

Sales Alea and its Competitors

Table 111. Positec Group Cordless Track Saw Product Portfolios and Specifications

Table 112. Positec Group Cordless Track Saw Sales (Units), Revenue (\$ Million), Price

(US\$/Unit) and Gross Margin (2018-2023)

Table 113. Positec Group Main Business

Table 114. Positec Group Latest Developments

Table 115. RYOBI Basic Information, Cordless Track Saw Manufacturing Base, Sales Area and Its Competitors

Table 116. RYOBI Cordless Track Saw Product Portfolios and Specifications

Table 117. RYOBI Cordless Track Saw Sales (Units), Revenue (\$ Million), Price

(US\$/Unit) and Gross Margin (2018-2023)

Table 118. RYOBI Main Business

Table 119. RYOBI Latest Developments

Table 120. Hilti Basic Information, Cordless Track Saw Manufacturing Base, Sales Area and Its Competitors

Table 121. Hilti Cordless Track Saw Product Portfolios and Specifications

Table 122. Hilti Cordless Track Saw Sales (Units), Revenue (\$ Million), Price (US\$/Unit) and Gross Margin (2018-2023)

Table 123. Hilti Main Business

Table 124. Hilti Latest Developments

Table 125. Mafell Basic Information, Cordless Track Saw Manufacturing Base, Sales Area and Its Competitors

Table 126. Mafell Cordless Track Saw Product Portfolios and Specifications

Table 127. Mafell Cordless Track Saw Sales (Units), Revenue (\$ Million), Price

(US\$/Unit) and Gross Margin (2018-2023)

Table 128. Mafell Main Business

Table 129. Mafell Latest Developments



List Of Figures

LIST OF FIGURES

- Figure 1. Picture of Cordless Track Saw
- Figure 2. Cordless Track Saw Report Years Considered
- Figure 3. Research Objectives
- Figure 4. Research Methodology
- Figure 5. Research Process and Data Source
- Figure 6. Global Cordless Track Saw Sales Growth Rate 2018-2029 (Units)
- Figure 7. Global Cordless Track Saw Revenue Growth Rate 2018-2029 (\$ Millions)
- Figure 8. Cordless Track Saw Sales by Region (2018, 2022 & 2029) & (\$ Millions)
- Figure 9. Product Picture of 18V
- Figure 10. Product Picture of 20V
- Figure 11. Product Picture of 36V
- Figure 12. Product Picture of Others
- Figure 13. Global Cordless Track Saw Sales Market Share by Type in 2022
- Figure 14. Global Cordless Track Saw Revenue Market Share by Type (2018-2023)
- Figure 15. Cordless Track Saw Consumed in Professional Use
- Figure 16. Global Cordless Track Saw Market: Professional Use (2018-2023) & (Units)
- Figure 17. Cordless Track Saw Consumed in Personal Use
- Figure 18. Global Cordless Track Saw Market: Personal Use (2018-2023) & (Units)
- Figure 19. Global Cordless Track Saw Sales Market Share by Application (2022)
- Figure 20. Global Cordless Track Saw Revenue Market Share by Application in 2022
- Figure 21. Cordless Track Saw Sales Market by Company in 2022 (Units)
- Figure 22. Global Cordless Track Saw Sales Market Share by Company in 2022
- Figure 23. Cordless Track Saw Revenue Market by Company in 2022 (\$ Million)
- Figure 24. Global Cordless Track Saw Revenue Market Share by Company in 2022
- Figure 25. Global Cordless Track Saw Sales Market Share by Geographic Region (2018-2023)
- Figure 26. Global Cordless Track Saw Revenue Market Share by Geographic Region in 2022
- Figure 27. Americas Cordless Track Saw Sales 2018-2023 (Units)
- Figure 28. Americas Cordless Track Saw Revenue 2018-2023 (\$ Millions)
- Figure 29. APAC Cordless Track Saw Sales 2018-2023 (Units)
- Figure 30. APAC Cordless Track Saw Revenue 2018-2023 (\$ Millions)
- Figure 31. Europe Cordless Track Saw Sales 2018-2023 (Units)
- Figure 32. Europe Cordless Track Saw Revenue 2018-2023 (\$ Millions)
- Figure 33. Middle East & Africa Cordless Track Saw Sales 2018-2023 (Units)



- Figure 34. Middle East & Africa Cordless Track Saw Revenue 2018-2023 (\$ Millions)
- Figure 35. Americas Cordless Track Saw Sales Market Share by Country in 2022
- Figure 36. Americas Cordless Track Saw Revenue Market Share by Country in 2022
- Figure 37. Americas Cordless Track Saw Sales Market Share by Type (2018-2023)
- Figure 38. Americas Cordless Track Saw Sales Market Share by Application (2018-2023)
- Figure 39. United States Cordless Track Saw Revenue Growth 2018-2023 (\$ Millions)
- Figure 40. Canada Cordless Track Saw Revenue Growth 2018-2023 (\$ Millions)
- Figure 41. Mexico Cordless Track Saw Revenue Growth 2018-2023 (\$ Millions)
- Figure 42. Brazil Cordless Track Saw Revenue Growth 2018-2023 (\$ Millions)
- Figure 43. APAC Cordless Track Saw Sales Market Share by Region in 2022
- Figure 44. APAC Cordless Track Saw Revenue Market Share by Regions in 2022
- Figure 45. APAC Cordless Track Saw Sales Market Share by Type (2018-2023)
- Figure 46. APAC Cordless Track Saw Sales Market Share by Application (2018-2023)
- Figure 47. China Cordless Track Saw Revenue Growth 2018-2023 (\$ Millions)
- Figure 48. Japan Cordless Track Saw Revenue Growth 2018-2023 (\$ Millions)
- Figure 49. South Korea Cordless Track Saw Revenue Growth 2018-2023 (\$ Millions)
- Figure 50. Southeast Asia Cordless Track Saw Revenue Growth 2018-2023 (\$ Millions)
- Figure 51. India Cordless Track Saw Revenue Growth 2018-2023 (\$ Millions)
- Figure 52. Australia Cordless Track Saw Revenue Growth 2018-2023 (\$ Millions)
- Figure 53. China Taiwan Cordless Track Saw Revenue Growth 2018-2023 (\$ Millions)
- Figure 54. Europe Cordless Track Saw Sales Market Share by Country in 2022
- Figure 55. Europe Cordless Track Saw Revenue Market Share by Country in 2022
- Figure 56. Europe Cordless Track Saw Sales Market Share by Type (2018-2023)
- Figure 57. Europe Cordless Track Saw Sales Market Share by Application (2018-2023)
- Figure 58. Germany Cordless Track Saw Revenue Growth 2018-2023 (\$ Millions)
- Figure 59. France Cordless Track Saw Revenue Growth 2018-2023 (\$ Millions)
- Figure 60. UK Cordless Track Saw Revenue Growth 2018-2023 (\$ Millions)
- Figure 61. Italy Cordless Track Saw Revenue Growth 2018-2023 (\$ Millions)
- Figure 62. Russia Cordless Track Saw Revenue Growth 2018-2023 (\$ Millions)
- Figure 63. Middle East & Africa Cordless Track Saw Sales Market Share by Country in 2022
- Figure 64. Middle East & Africa Cordless Track Saw Revenue Market Share by Country in 2022
- Figure 65. Middle East & Africa Cordless Track Saw Sales Market Share by Type (2018-2023)
- Figure 66. Middle East & Africa Cordless Track Saw Sales Market Share by Application (2018-2023)
- Figure 67. Egypt Cordless Track Saw Revenue Growth 2018-2023 (\$ Millions)



- Figure 68. South Africa Cordless Track Saw Revenue Growth 2018-2023 (\$ Millions)
- Figure 69. Israel Cordless Track Saw Revenue Growth 2018-2023 (\$ Millions)
- Figure 70. Turkey Cordless Track Saw Revenue Growth 2018-2023 (\$ Millions)
- Figure 71. GCC Country Cordless Track Saw Revenue Growth 2018-2023 (\$ Millions)
- Figure 72. Manufacturing Cost Structure Analysis of Cordless Track Saw in 2022
- Figure 73. Manufacturing Process Analysis of Cordless Track Saw
- Figure 74. Industry Chain Structure of Cordless Track Saw
- Figure 75. Channels of Distribution
- Figure 76. Global Cordless Track Saw Sales Market Forecast by Region (2024-2029)
- Figure 77. Global Cordless Track Saw Revenue Market Share Forecast by Region (2024-2029)
- Figure 78. Global Cordless Track Saw Sales Market Share Forecast by Type (2024-2029)
- Figure 79. Global Cordless Track Saw Revenue Market Share Forecast by Type (2024-2029)
- Figure 80. Global Cordless Track Saw Sales Market Share Forecast by Application (2024-2029)
- Figure 81. Global Cordless Track Saw Revenue Market Share Forecast by Application (2024-2029)



I would like to order

Product name: Global Cordless Track Saw Market Growth 2023-2029

Product link: https://marketpublishers.com/r/G4C4F93CDCD1EN.html

Price: US\$ 3,660.00 (Single User License / Electronic Delivery)

If you want to order Corporate License or Hard Copy, please, contact our Customer

Service:

info@marketpublishers.com

Payment

First name:

To pay by Credit Card (Visa, MasterCard, American Express, PayPal), please, click button on product page https://marketpublishers.com/r/G4C4F93CDCD1EN.html

To pay by Wire Transfer, please, fill in your contact details in the form below:

Last name:	
Email:	
Company:	
Address:	
City:	
Zip code:	
Country:	
Tel:	
Fax:	
Your message:	
	**All fields are required
	Custumer signature

To place an order via fax simply print this form, fill in the information below and fax the completed form to +44 20 7900 3970

& Conditions at https://marketpublishers.com/docs/terms.html

Please, note that by ordering from marketpublishers.com you are agreeing to our Terms