

# Global Copper Wire Separation Granulator Market Growth 2024-2030

https://marketpublishers.com/r/GB95A6F4B713EN.html

Date: May 2024

Pages: 112

Price: US\$ 3,660.00 (Single User License)

ID: GB95A6F4B713EN

# **Abstracts**

The report requires updating with new data and is sent in 48 hours after order is placed.

Recycling cables has been a profitable business for decades, since copper and aluminium harnessed from old cables can be recycled again and again. Copper wire separation granulating is the process of downsizing cables and sorting metal from insulation for the purpose of recycling. The most sought-after resources are copper and aluminium.

The global Copper Wire Separation Granulator market size is projected to grow from US\$ 8.4 million in 2024 to US\$ 11.8 million in 2030; it is expected to grow at a CAGR of 5.7% from 2024 to 2030.

LP Information, Inc. (LPI) 'newest research report, the "Copper Wire Separation Granulator Industry Forecast" looks at past sales and reviews total world Copper Wire Separation Granulator sales in 2023, providing a comprehensive analysis by region and market sector of projected Copper Wire Separation Granulator sales for 2024 through 2030. With Copper Wire Separation Granulator sales broken down by region, market sector and sub-sector, this report provides a detailed analysis in US\$ millions of the world Copper Wire Separation Granulator industry.

This Insight Report provides a comprehensive analysis of the global Copper Wire Separation Granulator landscape and highlights key trends related to product segmentation, company formation, revenue, and market share, latest development, and M&A activity. This report also analyzes the strategies of leading global companies with a focus on Copper Wire Separation Granulator portfolios and capabilities, market entry strategies, market positions, and geographic footprints, to better understand these



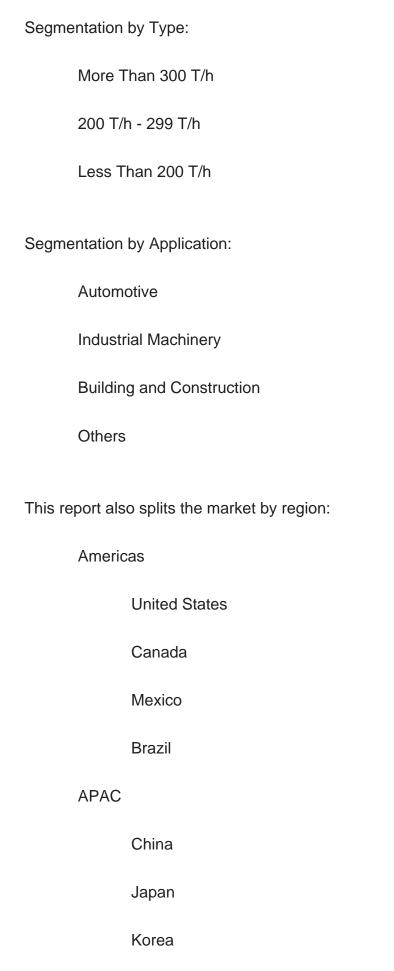
firms' unique position in an accelerating global Copper Wire Separation Granulator market.

This Insight Report evaluates the key market trends, drivers, and affecting factors shaping the global outlook for Copper Wire Separation Granulator and breaks down the forecast by Type, by Application, geography, and market size to highlight emerging pockets of opportunity. With a transparent methodology based on hundreds of bottom-up qualitative and quantitative market inputs, this study forecast offers a highly nuanced view of the current state and future trajectory in the global Copper Wire Separation Granulator.


E-waste is the fastest growing segment of the waste stream. Much of the e-waste generated is sent to landfills and incinerators. Cables and wires are an integral part of the electrical and electronics industry and consist of plastic, aluminum and copper. Cables are often recycled once electronic equipment reaches the end of their useful life. Waste cables are an important source of raw materials for non-ferrous metal content. It helps restore metal content for economic and ecological reasons. Recycling of these metals reduces the danger of global warming. Companies in the wire and cable recycling market are focused on recycling and recycling e-waste generated across the globe. They segregate and recycle electronic components after they have been disposed of. Increased global warming and rising volumes of waste and scrap are some of the key reasons for wire and cable recycling. Furthermore, the existing nature of wire and cable recycling is driving the global market. Companies should invest in R&D to optimize energy consumption to recycle insulation in the wire and cable industry. The use of wire and cable in the electronics industry is inevitable and is expected to continue to grow substantially in the near future. Various types of wires and cables with different material compounds are used as conductive and insulating materials. Essentially, the stranded wire in the core wire is valuable as a secondary raw material due to its high metal content. In most cases, the various materials in a cable or flexible cord adhere very tightly to each other. Recovery techniques are required to expose and process these fractions producing small particle sizes for optimal separation. Hence, the favorable characteristics of wire and cable recycling, especially in the application to extract valuable metals, is expected to drive the growth of the wire and cable recycling market over the forecast period.

This report presents a comprehensive overview, market shares, and growth opportunities of Copper Wire Separation Granulator market by product type, application, key manufacturers and key regions and countries.







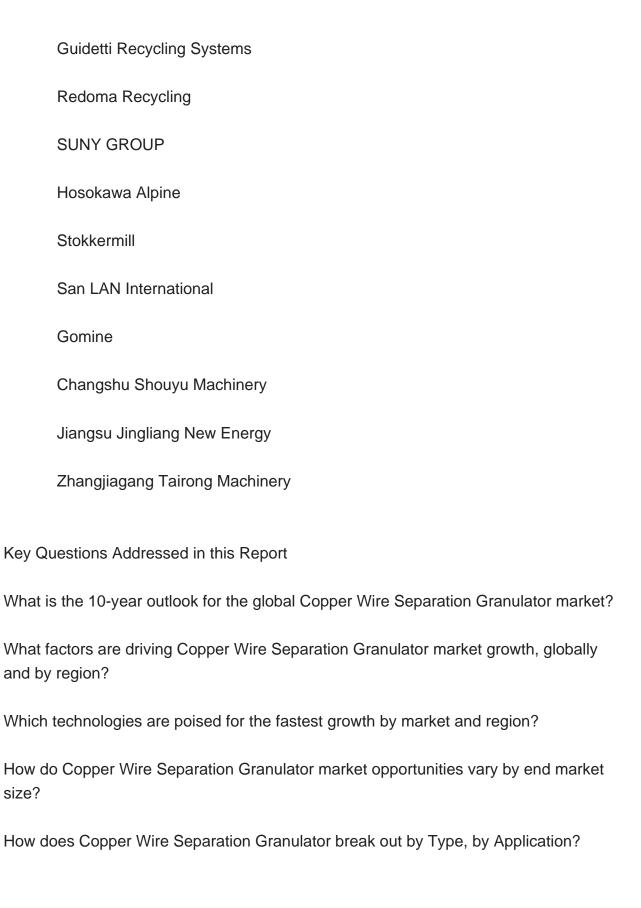


The below companies that are profiled have been selected based on inputs gathered from primary experts and analysing the company's coverage, product portfolio, its market penetration.

**ELDAN** 

Bronneberg







# **Contents**

#### 1 SCOPE OF THE REPORT

- 1.1 Market Introduction
- 1.2 Years Considered
- 1.3 Research Objectives
- 1.4 Market Research Methodology
- 1.5 Research Process and Data Source
- 1.6 Economic Indicators
- 1.7 Currency Considered
- 1.8 Market Estimation Caveats

#### **2 EXECUTIVE SUMMARY**

- 2.1 World Market Overview
  - 2.1.1 Global Copper Wire Separation Granulator Annual Sales 2019-2030
- 2.1.2 World Current & Future Analysis for Copper Wire Separation Granulator by Geographic Region, 2019, 2023 & 2030
- 2.1.3 World Current & Future Analysis for Copper Wire Separation Granulator by Country/Region, 2019, 2023 & 2030
- 2.2 Copper Wire Separation Granulator Segment by Type
  - 2.2.1 More Than 300 T/h
  - 2.2.2 200 T/h 299 T/h
  - 2.2.3 Less Than 200 T/h
- 2.3 Copper Wire Separation Granulator Sales by Type
- 2.3.1 Global Copper Wire Separation Granulator Sales Market Share by Type (2019-2024)
- 2.3.2 Global Copper Wire Separation Granulator Revenue and Market Share by Type (2019-2024)
- 2.3.3 Global Copper Wire Separation Granulator Sale Price by Type (2019-2024)
- 2.4 Copper Wire Separation Granulator Segment by Application
  - 2.4.1 Automotive
  - 2.4.2 Industrial Machinery
  - 2.4.3 Building and Construction
  - 2.4.4 Others
- 2.5 Copper Wire Separation Granulator Sales by Application
- 2.5.1 Global Copper Wire Separation Granulator Sale Market Share by Application (2019-2024)



- 2.5.2 Global Copper Wire Separation Granulator Revenue and Market Share by Application (2019-2024)
- 2.5.3 Global Copper Wire Separation Granulator Sale Price by Application (2019-2024)

#### **3 GLOBAL BY COMPANY**

- 3.1 Global Copper Wire Separation Granulator Breakdown Data by Company
- 3.1.1 Global Copper Wire Separation Granulator Annual Sales by Company (2019-2024)
- 3.1.2 Global Copper Wire Separation Granulator Sales Market Share by Company (2019-2024)
- 3.2 Global Copper Wire Separation Granulator Annual Revenue by Company (2019-2024)
  - 3.2.1 Global Copper Wire Separation Granulator Revenue by Company (2019-2024)
- 3.2.2 Global Copper Wire Separation Granulator Revenue Market Share by Company (2019-2024)
- 3.3 Global Copper Wire Separation Granulator Sale Price by Company
- 3.4 Key Manufacturers Copper Wire Separation Granulator Producing Area Distribution, Sales Area, Product Type
- 3.4.1 Key Manufacturers Copper Wire Separation Granulator Product Location Distribution
- 3.4.2 Players Copper Wire Separation Granulator Products Offered
- 3.5 Market Concentration Rate Analysis
  - 3.5.1 Competition Landscape Analysis
  - 3.5.2 Concentration Ratio (CR3, CR5 and CR10) & (2019-2024)
- 3.6 New Products and Potential Entrants
- 3.7 Market M&A Activity & Strategy

# 4 WORLD HISTORIC REVIEW FOR COPPER WIRE SEPARATION GRANULATOR BY GEOGRAPHIC REGION

- 4.1 World Historic Copper Wire Separation Granulator Market Size by Geographic Region (2019-2024)
- 4.1.1 Global Copper Wire Separation Granulator Annual Sales by Geographic Region (2019-2024)
- 4.1.2 Global Copper Wire Separation Granulator Annual Revenue by Geographic Region (2019-2024)
- 4.2 World Historic Copper Wire Separation Granulator Market Size by Country/Region



#### (2019-2024)

- 4.2.1 Global Copper Wire Separation Granulator Annual Sales by Country/Region (2019-2024)
- 4.2.2 Global Copper Wire Separation Granulator Annual Revenue by Country/Region (2019-2024)
- 4.3 Americas Copper Wire Separation Granulator Sales Growth
- 4.4 APAC Copper Wire Separation Granulator Sales Growth
- 4.5 Europe Copper Wire Separation Granulator Sales Growth
- 4.6 Middle East & Africa Copper Wire Separation Granulator Sales Growth

# **5 AMERICAS**

- 5.1 Americas Copper Wire Separation Granulator Sales by Country
  - 5.1.1 Americas Copper Wire Separation Granulator Sales by Country (2019-2024)
- 5.1.2 Americas Copper Wire Separation Granulator Revenue by Country (2019-2024)
- 5.2 Americas Copper Wire Separation Granulator Sales by Type (2019-2024)
- 5.3 Americas Copper Wire Separation Granulator Sales by Application (2019-2024)
- 5.4 United States
- 5.5 Canada
- 5.6 Mexico
- 5.7 Brazil

#### 6 APAC

- 6.1 APAC Copper Wire Separation Granulator Sales by Region
  - 6.1.1 APAC Copper Wire Separation Granulator Sales by Region (2019-2024)
  - 6.1.2 APAC Copper Wire Separation Granulator Revenue by Region (2019-2024)
- 6.2 APAC Copper Wire Separation Granulator Sales by Type (2019-2024)
- 6.3 APAC Copper Wire Separation Granulator Sales by Application (2019-2024)
- 6.4 China
- 6.5 Japan
- 6.6 South Korea
- 6.7 Southeast Asia
- 6.8 India
- 6.9 Australia
- 6.10 China Taiwan

#### **7 EUROPE**



- 7.1 Europe Copper Wire Separation Granulator by Country
  - 7.1.1 Europe Copper Wire Separation Granulator Sales by Country (2019-2024)
  - 7.1.2 Europe Copper Wire Separation Granulator Revenue by Country (2019-2024)
- 7.2 Europe Copper Wire Separation Granulator Sales by Type (2019-2024)
- 7.3 Europe Copper Wire Separation Granulator Sales by Application (2019-2024)
- 7.4 Germany
- 7.5 France
- 7.6 UK
- 7.7 Italy
- 7.8 Russia

#### **8 MIDDLE EAST & AFRICA**

- 8.1 Middle East & Africa Copper Wire Separation Granulator by Country
- 8.1.1 Middle East & Africa Copper Wire Separation Granulator Sales by Country (2019-2024)
- 8.1.2 Middle East & Africa Copper Wire Separation Granulator Revenue by Country (2019-2024)
- 8.2 Middle East & Africa Copper Wire Separation Granulator Sales by Type (2019-2024)
- 8.3 Middle East & Africa Copper Wire Separation Granulator Sales by Application (2019-2024)
- 8.4 Egypt
- 8.5 South Africa
- 8.6 Israel
- 8.7 Turkey
- 8.8 GCC Countries

#### 9 MARKET DRIVERS, CHALLENGES AND TRENDS

- 9.1 Market Drivers & Growth Opportunities
- 9.2 Market Challenges & Risks
- 9.3 Industry Trends

#### 10 MANUFACTURING COST STRUCTURE ANALYSIS

- 10.1 Raw Material and Suppliers
- 10.2 Manufacturing Cost Structure Analysis of Copper Wire Separation Granulator
- 10.3 Manufacturing Process Analysis of Copper Wire Separation Granulator



# 10.4 Industry Chain Structure of Copper Wire Separation Granulator

# 11 MARKETING, DISTRIBUTORS AND CUSTOMER

- 11.1 Sales Channel
  - 11.1.1 Direct Channels
  - 11.1.2 Indirect Channels
- 11.2 Copper Wire Separation Granulator Distributors
- 11.3 Copper Wire Separation Granulator Customer

# 12 WORLD FORECAST REVIEW FOR COPPER WIRE SEPARATION GRANULATOR BY GEOGRAPHIC REGION

- 12.1 Global Copper Wire Separation Granulator Market Size Forecast by Region
  - 12.1.1 Global Copper Wire Separation Granulator Forecast by Region (2025-2030)
- 12.1.2 Global Copper Wire Separation Granulator Annual Revenue Forecast by Region (2025-2030)
- 12.2 Americas Forecast by Country (2025-2030)
- 12.3 APAC Forecast by Region (2025-2030)
- 12.4 Europe Forecast by Country (2025-2030)
- 12.5 Middle East & Africa Forecast by Country (2025-2030)
- 12.6 Global Copper Wire Separation Granulator Forecast by Type (2025-2030)
- 12.7 Global Copper Wire Separation Granulator Forecast by Application (2025-2030)

#### 13 KEY PLAYERS ANALYSIS

- 13.1 ELDAN
  - 13.1.1 ELDAN Company Information
- 13.1.2 ELDAN Copper Wire Separation Granulator Product Portfolios and Specifications
- 13.1.3 ELDAN Copper Wire Separation Granulator Sales, Revenue, Price and Gross Margin (2019-2024)
  - 13.1.4 ELDAN Main Business Overview
  - 13.1.5 ELDAN Latest Developments
- 13.2 Bronneberg
  - 13.2.1 Bronneberg Company Information
- 13.2.2 Bronneberg Copper Wire Separation Granulator Product Portfolios and Specifications
  - 13.2.3 Bronneberg Copper Wire Separation Granulator Sales, Revenue, Price and



Gross Margin (2019-2024)

13.2.4 Bronneberg Main Business Overview

13.2.5 Bronneberg Latest Developments

13.3 Guidetti Recycling Systems

13.3.1 Guidetti Recycling Systems Company Information

13.3.2 Guidetti Recycling Systems Copper Wire Separation Granulator Product

Portfolios and Specifications

13.3.3 Guidetti Recycling Systems Copper Wire Separation Granulator Sales,

Revenue, Price and Gross Margin (2019-2024)

13.3.4 Guidetti Recycling Systems Main Business Overview

13.3.5 Guidetti Recycling Systems Latest Developments

13.4 Redoma Recycling

13.4.1 Redoma Recycling Company Information

13.4.2 Redoma Recycling Copper Wire Separation Granulator Product Portfolios and Specifications

13.4.3 Redoma Recycling Copper Wire Separation Granulator Sales, Revenue, Price and Gross Margin (2019-2024)

13.4.4 Redoma Recycling Main Business Overview

13.4.5 Redoma Recycling Latest Developments

13.5 SUNY GROUP

13.5.1 SUNY GROUP Company Information

13.5.2 SUNY GROUP Copper Wire Separation Granulator Product Portfolios and Specifications

13.5.3 SUNY GROUP Copper Wire Separation Granulator Sales, Revenue, Price and Gross Margin (2019-2024)

13.5.4 SUNY GROUP Main Business Overview

13.5.5 SUNY GROUP Latest Developments

13.6 Hosokawa Alpine

13.6.1 Hosokawa Alpine Company Information

13.6.2 Hosokawa Alpine Copper Wire Separation Granulator Product Portfolios and Specifications

13.6.3 Hosokawa Alpine Copper Wire Separation Granulator Sales, Revenue, Price and Gross Margin (2019-2024)

13.6.4 Hosokawa Alpine Main Business Overview

13.6.5 Hosokawa Alpine Latest Developments

13.7 Stokkermill

13.7.1 Stokkermill Company Information

13.7.2 Stokkermill Copper Wire Separation Granulator Product Portfolios and Specifications



- 13.7.3 Stokkermill Copper Wire Separation Granulator Sales, Revenue, Price and Gross Margin (2019-2024)
  - 13.7.4 Stokkermill Main Business Overview
  - 13.7.5 Stokkermill Latest Developments
- 13.8 San LAN International
  - 13.8.1 San LAN International Company Information
- 13.8.2 San LAN International Copper Wire Separation Granulator Product Portfolios and Specifications
- 13.8.3 San LAN International Copper Wire Separation Granulator Sales, Revenue, Price and Gross Margin (2019-2024)
  - 13.8.4 San LAN International Main Business Overview
  - 13.8.5 San LAN International Latest Developments
- 13.9 Gomine
  - 13.9.1 Gomine Company Information
- 13.9.2 Gomine Copper Wire Separation Granulator Product Portfolios and Specifications
- 13.9.3 Gomine Copper Wire Separation Granulator Sales, Revenue, Price and Gross Margin (2019-2024)
  - 13.9.4 Gomine Main Business Overview
  - 13.9.5 Gomine Latest Developments
- 13.10 Changshu Shouyu Machinery
  - 13.10.1 Changshu Shouyu Machinery Company Information
- 13.10.2 Changshu Shouyu Machinery Copper Wire Separation Granulator Product Portfolios and Specifications
- 13.10.3 Changshu Shouyu Machinery Copper Wire Separation Granulator Sales, Revenue, Price and Gross Margin (2019-2024)
- 13.10.4 Changshu Shouyu Machinery Main Business Overview
- 13.10.5 Changshu Shouyu Machinery Latest Developments
- 13.11 Jiangsu Jingliang New Energy
- 13.11.1 Jiangsu Jingliang New Energy Company Information
- 13.11.2 Jiangsu Jingliang New Energy Copper Wire Separation Granulator Product Portfolios and Specifications
- 13.11.3 Jiangsu Jingliang New Energy Copper Wire Separation Granulator Sales, Revenue, Price and Gross Margin (2019-2024)
  - 13.11.4 Jiangsu Jingliang New Energy Main Business Overview
  - 13.11.5 Jiangsu Jingliang New Energy Latest Developments
- 13.12 Zhangjiagang Tairong Machinery
- 13.12.1 Zhangjiagang Tairong Machinery Company Information
- 13.12.2 Zhangjiagang Tairong Machinery Copper Wire Separation Granulator Product



# Portfolios and Specifications

13.12.3 Zhangjiagang Tairong Machinery Copper Wire Separation Granulator Sales, Revenue, Price and Gross Margin (2019-2024)

- 13.12.4 Zhangjiagang Tairong Machinery Main Business Overview
- 13.12.5 Zhangjiagang Tairong Machinery Latest Developments

# 14 RESEARCH FINDINGS AND CONCLUSION



# **List Of Tables**

#### LIST OF TABLES

- Table 1. Copper Wire Separation Granulator Annual Sales CAGR by Geographic Region (2019, 2023 & 2030) & (\$ millions)
- Table 2. Copper Wire Separation Granulator Annual Sales CAGR by Country/Region (2019, 2023 & 2030) & (\$ millions)
- Table 3. Major Players of More Than 300 T/h
- Table 4. Major Players of 200 T/h 299 T/h
- Table 5. Major Players of Less Than 200 T/h
- Table 6. Global Copper Wire Separation Granulator Sales by Type (2019-2024) & (Units)
- Table 7. Global Copper Wire Separation Granulator Sales Market Share by Type (2019-2024)
- Table 8. Global Copper Wire Separation Granulator Revenue by Type (2019-2024) & (\$ million)
- Table 9. Global Copper Wire Separation Granulator Revenue Market Share by Type (2019-2024)
- Table 10. Global Copper Wire Separation Granulator Sale Price by Type (2019-2024) & (K USD/Unit)
- Table 11. Global Copper Wire Separation Granulator Sale by Application (2019-2024) & (Units)
- Table 12. Global Copper Wire Separation Granulator Sale Market Share by Application (2019-2024)
- Table 13. Global Copper Wire Separation Granulator Revenue by Application (2019-2024) & (\$ million)
- Table 14. Global Copper Wire Separation Granulator Revenue Market Share by Application (2019-2024)
- Table 15. Global Copper Wire Separation Granulator Sale Price by Application (2019-2024) & (K USD/Unit)
- Table 16. Global Copper Wire Separation Granulator Sales by Company (2019-2024) & (Units)
- Table 17. Global Copper Wire Separation Granulator Sales Market Share by Company (2019-2024)
- Table 18. Global Copper Wire Separation Granulator Revenue by Company (2019-2024) & (\$ millions)
- Table 19. Global Copper Wire Separation Granulator Revenue Market Share by Company (2019-2024)



- Table 20. Global Copper Wire Separation Granulator Sale Price by Company (2019-2024) & (K USD/Unit)
- Table 21. Key Manufacturers Copper Wire Separation Granulator Producing Area Distribution and Sales Area
- Table 22. Players Copper Wire Separation Granulator Products Offered
- Table 23. Copper Wire Separation Granulator Concentration Ratio (CR3, CR5 and CR10) & (2019-2024)
- Table 24. New Products and Potential Entrants
- Table 25. Market M&A Activity & Strategy
- Table 26. Global Copper Wire Separation Granulator Sales by Geographic Region (2019-2024) & (Units)
- Table 27. Global Copper Wire Separation Granulator Sales Market Share Geographic Region (2019-2024)
- Table 28. Global Copper Wire Separation Granulator Revenue by Geographic Region (2019-2024) & (\$ millions)
- Table 29. Global Copper Wire Separation Granulator Revenue Market Share by Geographic Region (2019-2024)
- Table 30. Global Copper Wire Separation Granulator Sales by Country/Region (2019-2024) & (Units)
- Table 31. Global Copper Wire Separation Granulator Sales Market Share by Country/Region (2019-2024)
- Table 32. Global Copper Wire Separation Granulator Revenue by Country/Region (2019-2024) & (\$ millions)
- Table 33. Global Copper Wire Separation Granulator Revenue Market Share by Country/Region (2019-2024)
- Table 34. Americas Copper Wire Separation Granulator Sales by Country (2019-2024) & (Units)
- Table 35. Americas Copper Wire Separation Granulator Sales Market Share by Country (2019-2024)
- Table 36. Americas Copper Wire Separation Granulator Revenue by Country (2019-2024) & (\$ millions)
- Table 37. Americas Copper Wire Separation Granulator Sales by Type (2019-2024) & (Units)
- Table 38. Americas Copper Wire Separation Granulator Sales by Application (2019-2024) & (Units)
- Table 39. APAC Copper Wire Separation Granulator Sales by Region (2019-2024) & (Units)
- Table 40. APAC Copper Wire Separation Granulator Sales Market Share by Region (2019-2024)



- Table 41. APAC Copper Wire Separation Granulator Revenue by Region (2019-2024) & (\$ millions)
- Table 42. APAC Copper Wire Separation Granulator Sales by Type (2019-2024) & (Units)
- Table 43. APAC Copper Wire Separation Granulator Sales by Application (2019-2024) & (Units)
- Table 44. Europe Copper Wire Separation Granulator Sales by Country (2019-2024) & (Units)
- Table 45. Europe Copper Wire Separation Granulator Revenue by Country (2019-2024) & (\$ millions)
- Table 46. Europe Copper Wire Separation Granulator Sales by Type (2019-2024) & (Units)
- Table 47. Europe Copper Wire Separation Granulator Sales by Application (2019-2024) & (Units)
- Table 48. Middle East & Africa Copper Wire Separation Granulator Sales by Country (2019-2024) & (Units)
- Table 49. Middle East & Africa Copper Wire Separation Granulator Revenue Market Share by Country (2019-2024)
- Table 50. Middle East & Africa Copper Wire Separation Granulator Sales by Type (2019-2024) & (Units)
- Table 51. Middle East & Africa Copper Wire Separation Granulator Sales by Application (2019-2024) & (Units)
- Table 52. Key Market Drivers & Growth Opportunities of Copper Wire Separation Granulator
- Table 53. Key Market Challenges & Risks of Copper Wire Separation Granulator
- Table 54. Key Industry Trends of Copper Wire Separation Granulator
- Table 55. Copper Wire Separation Granulator Raw Material
- Table 56. Key Suppliers of Raw Materials
- Table 57. Copper Wire Separation Granulator Distributors List
- Table 58. Copper Wire Separation Granulator Customer List
- Table 59. Global Copper Wire Separation Granulator Sales Forecast by Region (2025-2030) & (Units)
- Table 60. Global Copper Wire Separation Granulator Revenue Forecast by Region (2025-2030) & (\$ millions)
- Table 61. Americas Copper Wire Separation Granulator Sales Forecast by Country (2025-2030) & (Units)
- Table 62. Americas Copper Wire Separation Granulator Annual Revenue Forecast by Country (2025-2030) & (\$ millions)
- Table 63. APAC Copper Wire Separation Granulator Sales Forecast by Region



(2025-2030) & (Units)

Table 64. APAC Copper Wire Separation Granulator Annual Revenue Forecast by Region (2025-2030) & (\$ millions)

Table 65. Europe Copper Wire Separation Granulator Sales Forecast by Country (2025-2030) & (Units)

Table 66. Europe Copper Wire Separation Granulator Revenue Forecast by Country (2025-2030) & (\$ millions)

Table 67. Middle East & Africa Copper Wire Separation Granulator Sales Forecast by Country (2025-2030) & (Units)

Table 68. Middle East & Africa Copper Wire Separation Granulator Revenue Forecast by Country (2025-2030) & (\$ millions)

Table 69. Global Copper Wire Separation Granulator Sales Forecast by Type (2025-2030) & (Units)

Table 70. Global Copper Wire Separation Granulator Revenue Forecast by Type (2025-2030) & (\$ millions)

Table 71. Global Copper Wire Separation Granulator Sales Forecast by Application (2025-2030) & (Units)

Table 72. Global Copper Wire Separation Granulator Revenue Forecast by Application (2025-2030) & (\$ millions)

Table 73. ELDAN Basic Information, Copper Wire Separation Granulator Manufacturing Base, Sales Area and Its Competitors

Table 74. ELDAN Copper Wire Separation Granulator Product Portfolios and Specifications

Table 75. ELDAN Copper Wire Separation Granulator Sales (Units), Revenue (\$ Million), Price (K USD/Unit) and Gross Margin (2019-2024)

Table 76. ELDAN Main Business

Table 77. ELDAN Latest Developments

Table 78. Bronneberg Basic Information, Copper Wire Separation Granulator Manufacturing Base, Sales Area and Its Competitors

Table 79. Bronneberg Copper Wire Separation Granulator Product Portfolios and Specifications

Table 80. Bronneberg Copper Wire Separation Granulator Sales (Units), Revenue (\$ Million), Price (K USD/Unit) and Gross Margin (2019-2024)

Table 81. Bronneberg Main Business

Table 82. Bronneberg Latest Developments

Table 83. Guidetti Recycling Systems Basic Information, Copper Wire Separation Granulator Manufacturing Base, Sales Area and Its Competitors

Table 84. Guidetti Recycling Systems Copper Wire Separation Granulator Product Portfolios and Specifications



Table 85. Guidetti Recycling Systems Copper Wire Separation Granulator Sales (Units),

Revenue (\$ Million), Price (K USD/Unit) and Gross Margin (2019-2024)

Table 86. Guidetti Recycling Systems Main Business

Table 87. Guidetti Recycling Systems Latest Developments

Table 88. Redoma Recycling Basic Information, Copper Wire Separation Granulator

Manufacturing Base, Sales Area and Its Competitors

Table 89. Redoma Recycling Copper Wire Separation Granulator Product Portfolios and Specifications

Table 90. Redoma Recycling Copper Wire Separation Granulator Sales (Units),

Revenue (\$ Million), Price (K USD/Unit) and Gross Margin (2019-2024)

Table 91. Redoma Recycling Main Business

Table 92. Redoma Recycling Latest Developments

Table 93. SUNY GROUP Basic Information, Copper Wire Separation Granulator

Manufacturing Base, Sales Area and Its Competitors

Table 94. SUNY GROUP Copper Wire Separation Granulator Product Portfolios and Specifications

Table 95. SUNY GROUP Copper Wire Separation Granulator Sales (Units), Revenue (\$ Million), Price (K USD/Unit) and Gross Margin (2019-2024)

Table 96. SUNY GROUP Main Business

Table 97. SUNY GROUP Latest Developments

Table 98. Hosokawa Alpine Basic Information, Copper Wire Separation Granulator

Manufacturing Base, Sales Area and Its Competitors

Table 99. Hosokawa Alpine Copper Wire Separation Granulator Product Portfolios and Specifications

Table 100. Hosokawa Alpine Copper Wire Separation Granulator Sales (Units),

Revenue (\$ Million), Price (K USD/Unit) and Gross Margin (2019-2024)

Table 101. Hosokawa Alpine Main Business

Table 102. Hosokawa Alpine Latest Developments

Table 103. Stokkermill Basic Information, Copper Wire Separation Granulator

Manufacturing Base, Sales Area and Its Competitors

Table 104. Stokkermill Copper Wire Separation Granulator Product Portfolios and Specifications

Table 105. Stokkermill Copper Wire Separation Granulator Sales (Units), Revenue (\$ Million), Price (K USD/Unit) and Gross Margin (2019-2024)

Table 106. Stokkermill Main Business

Table 107. Stokkermill Latest Developments

Table 108. San LAN International Basic Information, Copper Wire Separation

Granulator Manufacturing Base, Sales Area and Its Competitors

Table 109. San LAN International Copper Wire Separation Granulator Product Portfolios



# and Specifications

Table 110. San LAN International Copper Wire Separation Granulator Sales (Units),

Revenue (\$ Million), Price (K USD/Unit) and Gross Margin (2019-2024)

Table 111. San LAN International Main Business

Table 112. San LAN International Latest Developments

Table 113. Gomine Basic Information, Copper Wire Separation Granulator

Manufacturing Base, Sales Area and Its Competitors

Table 114. Gomine Copper Wire Separation Granulator Product Portfolios and Specifications

Table 115. Gomine Copper Wire Separation Granulator Sales (Units), Revenue (\$

Million), Price (K USD/Unit) and Gross Margin (2019-2024)

Table 116. Gomine Main Business

Table 117. Gomine Latest Developments

Table 118. Changshu Shouyu Machinery Basic Information, Copper Wire Separation

Granulator Manufacturing Base, Sales Area and Its Competitors

Table 119. Changshu Shouyu Machinery Copper Wire Separation Granulator Product Portfolios and Specifications

Table 120. Changshu Shouyu Machinery Copper Wire Separation Granulator Sales

(Units), Revenue (\$ Million), Price (K USD/Unit) and Gross Margin (2019-2024)

Table 121. Changshu Shouyu Machinery Main Business

Table 122. Changshu Shouyu Machinery Latest Developments

Table 123. Jiangsu Jingliang New Energy Basic Information, Copper Wire Separation

Granulator Manufacturing Base, Sales Area and Its Competitors

Table 124. Jiangsu Jingliang New Energy Copper Wire Separation Granulator Product Portfolios and Specifications

Table 125. Jiangsu Jingliang New Energy Copper Wire Separation Granulator Sales

(Units), Revenue (\$ Million), Price (K USD/Unit) and Gross Margin (2019-2024)

Table 126. Jiangsu Jingliang New Energy Main Business

Table 127. Jiangsu Jingliang New Energy Latest Developments

Table 128. Zhangjiagang Tairong Machinery Basic Information, Copper Wire Separation

Granulator Manufacturing Base, Sales Area and Its Competitors

Table 129. Zhangjiagang Tairong Machinery Copper Wire Separation Granulator

**Product Portfolios and Specifications** 

Table 130. Zhangjiagang Tairong Machinery Copper Wire Separation Granulator Sales

(Units), Revenue (\$ Million), Price (K USD/Unit) and Gross Margin (2019-2024)

Table 131. Zhangjiagang Tairong Machinery Main Business

Table 132. Zhangjiagang Tairong Machinery Latest Developments



# **List Of Figures**

#### LIST OF FIGURES

- Figure 1. Picture of Copper Wire Separation Granulator
- Figure 2. Copper Wire Separation Granulator Report Years Considered
- Figure 3. Research Objectives
- Figure 4. Research Methodology
- Figure 5. Research Process and Data Source
- Figure 6. Global Copper Wire Separation Granulator Sales Growth Rate 2019-2030 (Units)
- Figure 7. Global Copper Wire Separation Granulator Revenue Growth Rate 2019-2030 (\$ millions)
- Figure 8. Copper Wire Separation Granulator Sales by Geographic Region (2019, 2023 & 2030) & (\$ millions)
- Figure 9. Copper Wire Separation Granulator Sales Market Share by Country/Region (2023)
- Figure 10. Copper Wire Separation Granulator Sales Market Share by Country/Region (2019, 2023 & 2030)
- Figure 11. Product Picture of More Than 300 T/h
- Figure 12. Product Picture of 200 T/h 299 T/h
- Figure 13. Product Picture of Less Than 200 T/h
- Figure 14. Global Copper Wire Separation Granulator Sales Market Share by Type in 2023
- Figure 15. Global Copper Wire Separation Granulator Revenue Market Share by Type (2019-2024)
- Figure 16. Copper Wire Separation Granulator Consumed in Automotive
- Figure 17. Global Copper Wire Separation Granulator Market: Automotive (2019-2024) & (Units)
- Figure 18. Copper Wire Separation Granulator Consumed in Industrial Machinery
- Figure 19. Global Copper Wire Separation Granulator Market: Industrial Machinery (2019-2024) & (Units)
- Figure 20. Copper Wire Separation Granulator Consumed in Building and Construction
- Figure 21. Global Copper Wire Separation Granulator Market: Building and Construction (2019-2024) & (Units)
- Figure 22. Copper Wire Separation Granulator Consumed in Others
- Figure 23. Global Copper Wire Separation Granulator Market: Others (2019-2024) & (Units)
- Figure 24. Global Copper Wire Separation Granulator Sale Market Share by Application



# (2023)

- Figure 25. Global Copper Wire Separation Granulator Revenue Market Share by Application in 2023
- Figure 26. Copper Wire Separation Granulator Sales by Company in 2023 (Units)
- Figure 27. Global Copper Wire Separation Granulator Sales Market Share by Company in 2023
- Figure 28. Copper Wire Separation Granulator Revenue by Company in 2023 (\$ millions)
- Figure 29. Global Copper Wire Separation Granulator Revenue Market Share by Company in 2023
- Figure 30. Global Copper Wire Separation Granulator Sales Market Share by Geographic Region (2019-2024)
- Figure 31. Global Copper Wire Separation Granulator Revenue Market Share by Geographic Region in 2023
- Figure 32. Americas Copper Wire Separation Granulator Sales 2019-2024 (Units)
- Figure 33. Americas Copper Wire Separation Granulator Revenue 2019-2024 (\$ millions)
- Figure 34. APAC Copper Wire Separation Granulator Sales 2019-2024 (Units)
- Figure 35. APAC Copper Wire Separation Granulator Revenue 2019-2024 (\$ millions)
- Figure 36. Europe Copper Wire Separation Granulator Sales 2019-2024 (Units)
- Figure 37. Europe Copper Wire Separation Granulator Revenue 2019-2024 (\$ millions)
- Figure 38. Middle East & Africa Copper Wire Separation Granulator Sales 2019-2024 (Units)
- Figure 39. Middle East & Africa Copper Wire Separation Granulator Revenue 2019-2024 (\$ millions)
- Figure 40. Americas Copper Wire Separation Granulator Sales Market Share by Country in 2023
- Figure 41. Americas Copper Wire Separation Granulator Revenue Market Share by Country (2019-2024)
- Figure 42. Americas Copper Wire Separation Granulator Sales Market Share by Type (2019-2024)
- Figure 43. Americas Copper Wire Separation Granulator Sales Market Share by Application (2019-2024)
- Figure 44. United States Copper Wire Separation Granulator Revenue Growth 2019-2024 (\$ millions)
- Figure 45. Canada Copper Wire Separation Granulator Revenue Growth 2019-2024 (\$ millions)
- Figure 46. Mexico Copper Wire Separation Granulator Revenue Growth 2019-2024 (\$ millions)



- Figure 47. Brazil Copper Wire Separation Granulator Revenue Growth 2019-2024 (\$ millions)
- Figure 48. APAC Copper Wire Separation Granulator Sales Market Share by Region in 2023
- Figure 49. APAC Copper Wire Separation Granulator Revenue Market Share by Region (2019-2024)
- Figure 50. APAC Copper Wire Separation Granulator Sales Market Share by Type (2019-2024)
- Figure 51. APAC Copper Wire Separation Granulator Sales Market Share by Application (2019-2024)
- Figure 52. China Copper Wire Separation Granulator Revenue Growth 2019-2024 (\$ millions)
- Figure 53. Japan Copper Wire Separation Granulator Revenue Growth 2019-2024 (\$ millions)
- Figure 54. South Korea Copper Wire Separation Granulator Revenue Growth 2019-2024 (\$ millions)
- Figure 55. Southeast Asia Copper Wire Separation Granulator Revenue Growth 2019-2024 (\$ millions)
- Figure 56. India Copper Wire Separation Granulator Revenue Growth 2019-2024 (\$ millions)
- Figure 57. Australia Copper Wire Separation Granulator Revenue Growth 2019-2024 (\$ millions)
- Figure 58. China Taiwan Copper Wire Separation Granulator Revenue Growth 2019-2024 (\$ millions)
- Figure 59. Europe Copper Wire Separation Granulator Sales Market Share by Country in 2023
- Figure 60. Europe Copper Wire Separation Granulator Revenue Market Share by Country (2019-2024)
- Figure 61. Europe Copper Wire Separation Granulator Sales Market Share by Type (2019-2024)
- Figure 62. Europe Copper Wire Separation Granulator Sales Market Share by Application (2019-2024)
- Figure 63. Germany Copper Wire Separation Granulator Revenue Growth 2019-2024 (\$ millions)
- Figure 64. France Copper Wire Separation Granulator Revenue Growth 2019-2024 (\$ millions)
- Figure 65. UK Copper Wire Separation Granulator Revenue Growth 2019-2024 (\$ millions)
- Figure 66. Italy Copper Wire Separation Granulator Revenue Growth 2019-2024 (\$



millions)

Figure 67. Russia Copper Wire Separation Granulator Revenue Growth 2019-2024 (\$ millions)

Figure 68. Middle East & Africa Copper Wire Separation Granulator Sales Market Share by Country (2019-2024)

Figure 69. Middle East & Africa Copper Wire Separation Granulator Sales Market Share by Type (2019-2024)

Figure 70. Middle East & Africa Copper Wire Separation Granulator Sales Market Share by Application (2019-2024)

Figure 71. Egypt Copper Wire Separation Granulator Revenue Growth 2019-2024 (\$ millions)

Figure 72. South Africa Copper Wire Separation Granulator Revenue Growth 2019-2024 (\$ millions)

Figure 73. Israel Copper Wire Separation Granulator Revenue Growth 2019-2024 (\$ millions)

Figure 74. Turkey Copper Wire Separation Granulator Revenue Growth 2019-2024 (\$ millions)

Figure 75. GCC Countries Copper Wire Separation Granulator Revenue Growth 2019-2024 (\$ millions)

Figure 76. Manufacturing Cost Structure Analysis of Copper Wire Separation Granulator in 2023

Figure 77. Manufacturing Process Analysis of Copper Wire Separation Granulator

Figure 78. Industry Chain Structure of Copper Wire Separation Granulator

Figure 79. Channels of Distribution

Figure 80. Global Copper Wire Separation Granulator Sales Market Forecast by Region (2025-2030)

Figure 81. Global Copper Wire Separation Granulator Revenue Market Share Forecast by Region (2025-2030)

Figure 82. Global Copper Wire Separation Granulator Sales Market Share Forecast by Type (2025-2030)

Figure 83. Global Copper Wire Separation Granulator Revenue Market Share Forecast by Type (2025-2030)

Figure 84. Global Copper Wire Separation Granulator Sales Market Share Forecast by Application (2025-2030)

Figure 85. Global Copper Wire Separation Granulator Revenue Market Share Forecast by Application (2025-2030)



#### I would like to order

Product name: Global Copper Wire Separation Granulator Market Growth 2024-2030

Product link: https://marketpublishers.com/r/GB95A6F4B713EN.html

Price: US\$ 3,660.00 (Single User License / Electronic Delivery)

If you want to order Corporate License or Hard Copy, please, contact our Customer

Service:

info@marketpublishers.com

# **Payment**

First name: Last name:

To pay by Credit Card (Visa, MasterCard, American Express, PayPal), please, click button on product page <a href="https://marketpublishers.com/r/GB95A6F4B713EN.html">https://marketpublishers.com/r/GB95A6F4B713EN.html</a>

To pay by Wire Transfer, please, fill in your contact details in the form below:

Email:	
Company:	
Address:	
City:	
Zip code:	
Country:	
Tel:	
Fax:	
Your message:	
	**All fields are required
	Custumer signature

& Conditions at https://marketpublishers.com/docs/terms.html

and fax the completed form to +44 20 7900 3970

To place an order via fax simply print this form, fill in the information below

Please, note that by ordering from marketpublishers.com you are agreeing to our Terms