

Global Cooling Weighted Blanket Market Growth 2023-2029

https://marketpublishers.com/r/G848A329E673EN.html

Date: March 2023

Pages: 109

Price: US\$ 3,660.00 (Single User License)

ID: G848A329E673EN

Abstracts

The report requires updating with new data and is sent in 48 hours after order is placed.

While weighted blankets are known for having tons of benefits (think: stress relief, improved sleep, and an overall calming effect on your body), sleeping with an extra 15 or 20 pounds isn't always easy when a customer is a hot sleeper. The good news is that there are actually Cooling Weighted Blanket (Tree Napper) s out there to address this problem—they're designed to feel like the cool side of the pillow, so we can enjoy the calming effects of a weighted blanket without the added heat. Usually made of breathable materials like organic cotton or bamboo, these cooling versions have moisture-wicking capabilities that help us feel sweat-free and comfortable. While the fabric often feels cool to the touch, it's important to note that most rely on temperature-regulating technology to prevent us from overheating—so we'll still need a window air conditioner or reliable tower fan in the bedroom during the summer.

LPI (LP Information)' newest research report, the "Cooling Weighted Blanket Industry Forecast" looks at past sales and reviews total world Cooling Weighted Blanket sales in 2022, providing a comprehensive analysis by region and market sector of projected Cooling Weighted Blanket sales for 2023 through 2029. With Cooling Weighted Blanket sales broken down by region, market sector and sub-sector, this report provides a detailed analysis in US\$ millions of the world Cooling Weighted Blanket industry.

This Insight Report provides a comprehensive analysis of the global Cooling Weighted Blanket landscape and highlights key trends related to product segmentation, company formation, revenue, and market share, latest development, and M&A activity. This report also analyzes the strategies of leading global companies with a focus on Cooling Weighted Blanket portfolios and capabilities, market entry strategies, market positions,



and geographic footprints, to better understand these firms' unique position in an accelerating global Cooling Weighted Blanket market.

This Insight Report evaluates the key market trends, drivers, and affecting factors shaping the global outlook for Cooling Weighted Blanket and breaks down the forecast by type, by application, geography, and market size to highlight emerging pockets of opportunity. With a transparent methodology based on hundreds of bottom-up qualitative and quantitative market inputs, this study forecast offers a highly nuanced view of the current state and future trajectory in the global Cooling Weighted Blanket.

The global Cooling Weighted Blanket market size is projected to grow from US\$ million in 2022 to US\$ million in 2029; it is expected to grow at a CAGR of % from 2023 to 2029.

United States market for Cooling Weighted Blanket is estimated to increase from US\$ million in 2022 to US\$ million by 2029, at a CAGR of % from 2023 through 2029.

China market for Cooling Weighted Blanket is estimated to increase from US\$ million in 2022 to US\$ million by 2029, at a CAGR of % from 2023 through 2029.

Europe market for Cooling Weighted Blanket is estimated to increase from US\$ million in 2022 to US\$ million by 2029, at a CAGR of % from 2023 through 2029.

Global key Cooling Weighted Blanket players cover YnM, CoziRest, Gravity, ZonLi, LUNA, Coolmax, Luxome, Degrees of Comfort and Bearaby, etc. In terms of revenue, the global two largest companies occupied for a share nearly % in 2022.

This report presents a comprehensive overview, market shares, and growth opportunities of Cooling Weighted Blanket market by product type, application, key manufacturers and key regions and countries.

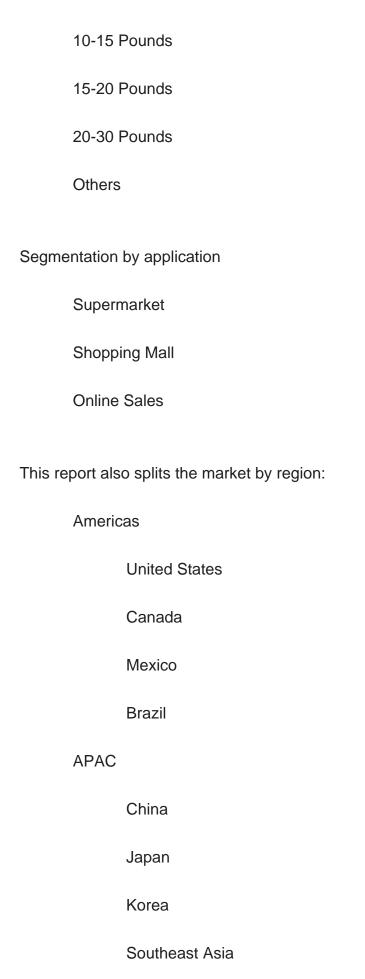
Market Segmentation:

Segmentation by type

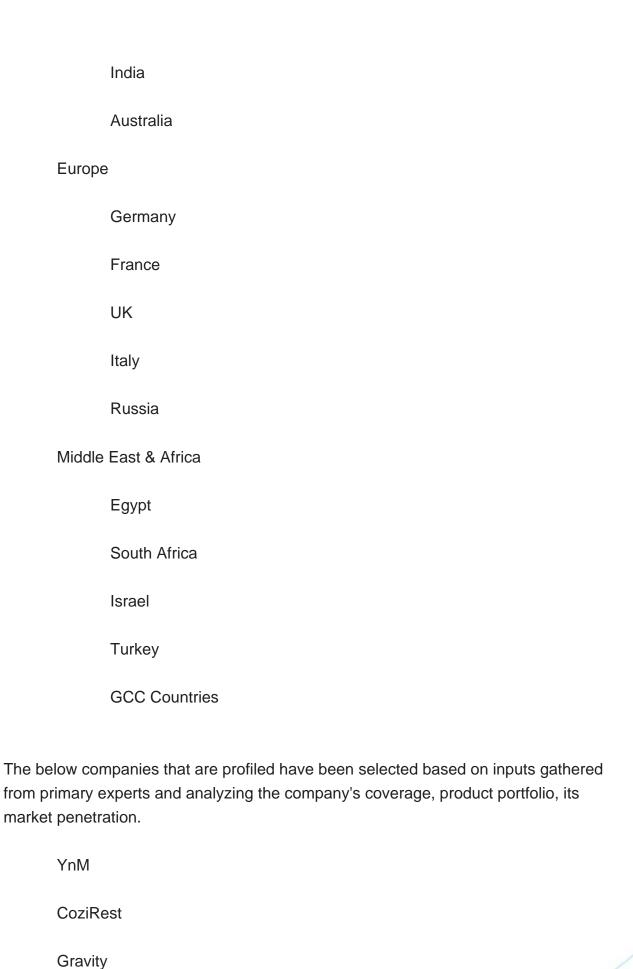
0-5 Pounds

5-10 Pounds

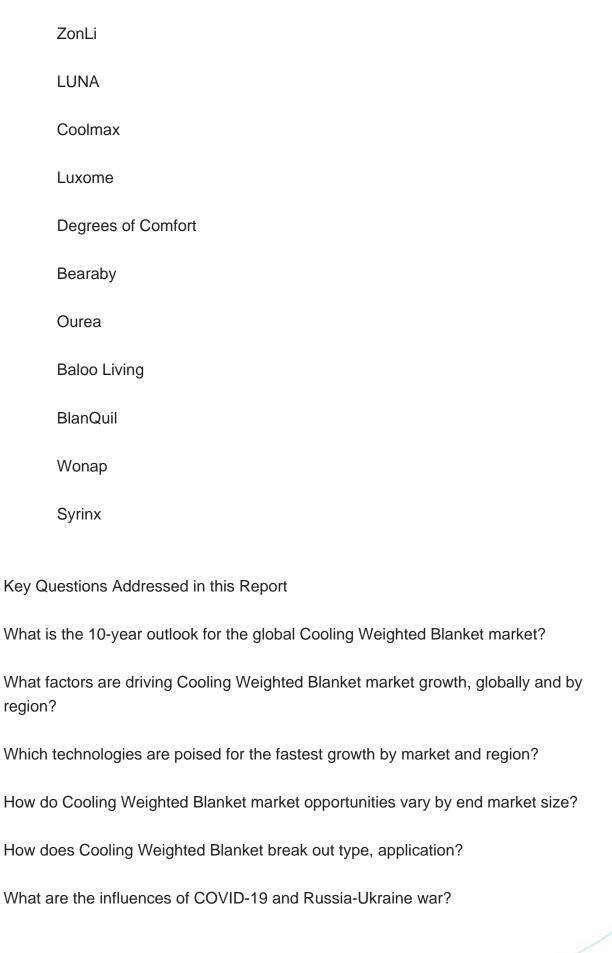














Contents

1 SCOPE OF THE REPORT

- 1.1 Market Introduction
- 1.2 Years Considered
- 1.3 Research Objectives
- 1.4 Market Research Methodology
- 1.5 Research Process and Data Source
- 1.6 Economic Indicators
- 1.7 Currency Considered
- 1.8 Market Estimation Caveats

2 EXECUTIVE SUMMARY

- 2.1 World Market Overview
 - 2.1.1 Global Cooling Weighted Blanket Annual Sales 2018-2029
- 2.1.2 World Current & Future Analysis for Cooling Weighted Blanket by Geographic Region, 2018, 2022 & 2029
- 2.1.3 World Current & Future Analysis for Cooling Weighted Blanket by Country/Region, 2018, 2022 & 2029
- 2.2 Cooling Weighted Blanket Segment by Type
 - 2.2.1 0-5 Pounds
 - 2.2.2 5-10 Pounds
 - 2.2.3 10-15 Pounds
 - 2.2.4 15-20 Pounds
 - 2.2.5 20-30 Pounds
 - 2.2.6 Others
- 2.3 Cooling Weighted Blanket Sales by Type
 - 2.3.1 Global Cooling Weighted Blanket Sales Market Share by Type (2018-2023)
- 2.3.2 Global Cooling Weighted Blanket Revenue and Market Share by Type (2018-2023)
 - 2.3.3 Global Cooling Weighted Blanket Sale Price by Type (2018-2023)
- 2.4 Cooling Weighted Blanket Segment by Application
 - 2.4.1 Supermarket
 - 2.4.2 Shopping Mall
 - 2.4.3 Online Sales
- 2.5 Cooling Weighted Blanket Sales by Application
- 2.5.1 Global Cooling Weighted Blanket Sale Market Share by Application (2018-2023)



- 2.5.2 Global Cooling Weighted Blanket Revenue and Market Share by Application (2018-2023)
- 2.5.3 Global Cooling Weighted Blanket Sale Price by Application (2018-2023)

3 GLOBAL COOLING WEIGHTED BLANKET BY COMPANY

- 3.1 Global Cooling Weighted Blanket Breakdown Data by Company
- 3.1.1 Global Cooling Weighted Blanket Annual Sales by Company (2018-2023)
- 3.1.2 Global Cooling Weighted Blanket Sales Market Share by Company (2018-2023)
- 3.2 Global Cooling Weighted Blanket Annual Revenue by Company (2018-2023)
 - 3.2.1 Global Cooling Weighted Blanket Revenue by Company (2018-2023)
- 3.2.2 Global Cooling Weighted Blanket Revenue Market Share by Company (2018-2023)
- 3.3 Global Cooling Weighted Blanket Sale Price by Company
- 3.4 Key Manufacturers Cooling Weighted Blanket Producing Area Distribution, Sales Area, Product Type
 - 3.4.1 Key Manufacturers Cooling Weighted Blanket Product Location Distribution
 - 3.4.2 Players Cooling Weighted Blanket Products Offered
- 3.5 Market Concentration Rate Analysis
 - 3.5.1 Competition Landscape Analysis
 - 3.5.2 Concentration Ratio (CR3, CR5 and CR10) & (2018-2023)
- 3.6 New Products and Potential Entrants
- 3.7 Mergers & Acquisitions, Expansion

4 WORLD HISTORIC REVIEW FOR COOLING WEIGHTED BLANKET BY GEOGRAPHIC REGION

- 4.1 World Historic Cooling Weighted Blanket Market Size by Geographic Region (2018-2023)
- 4.1.1 Global Cooling Weighted Blanket Annual Sales by Geographic Region (2018-2023)
- 4.1.2 Global Cooling Weighted Blanket Annual Revenue by Geographic Region (2018-2023)
- 4.2 World Historic Cooling Weighted Blanket Market Size by Country/Region (2018-2023)
 - 4.2.1 Global Cooling Weighted Blanket Annual Sales by Country/Region (2018-2023)
- 4.2.2 Global Cooling Weighted Blanket Annual Revenue by Country/Region (2018-2023)
- 4.3 Americas Cooling Weighted Blanket Sales Growth



- 4.4 APAC Cooling Weighted Blanket Sales Growth
- 4.5 Europe Cooling Weighted Blanket Sales Growth
- 4.6 Middle East & Africa Cooling Weighted Blanket Sales Growth

5 AMERICAS

- 5.1 Americas Cooling Weighted Blanket Sales by Country
 - 5.1.1 Americas Cooling Weighted Blanket Sales by Country (2018-2023)
 - 5.1.2 Americas Cooling Weighted Blanket Revenue by Country (2018-2023)
- 5.2 Americas Cooling Weighted Blanket Sales by Type
- 5.3 Americas Cooling Weighted Blanket Sales by Application
- 5.4 United States
- 5.5 Canada
- 5.6 Mexico
- 5.7 Brazil

6 APAC

- 6.1 APAC Cooling Weighted Blanket Sales by Region
 - 6.1.1 APAC Cooling Weighted Blanket Sales by Region (2018-2023)
 - 6.1.2 APAC Cooling Weighted Blanket Revenue by Region (2018-2023)
- 6.2 APAC Cooling Weighted Blanket Sales by Type
- 6.3 APAC Cooling Weighted Blanket Sales by Application
- 6.4 China
- 6.5 Japan
- 6.6 South Korea
- 6.7 Southeast Asia
- 6.8 India
- 6.9 Australia
- 6.10 China Taiwan

7 EUROPE

- 7.1 Europe Cooling Weighted Blanket by Country
 - 7.1.1 Europe Cooling Weighted Blanket Sales by Country (2018-2023)
 - 7.1.2 Europe Cooling Weighted Blanket Revenue by Country (2018-2023)
- 7.2 Europe Cooling Weighted Blanket Sales by Type
- 7.3 Europe Cooling Weighted Blanket Sales by Application
- 7.4 Germany



- 7.5 France
- 7.6 UK
- 7.7 Italy
- 7.8 Russia

8 MIDDLE EAST & AFRICA

- 8.1 Middle East & Africa Cooling Weighted Blanket by Country
 - 8.1.1 Middle East & Africa Cooling Weighted Blanket Sales by Country (2018-2023)
 - 8.1.2 Middle East & Africa Cooling Weighted Blanket Revenue by Country (2018-2023)
- 8.2 Middle East & Africa Cooling Weighted Blanket Sales by Type
- 8.3 Middle East & Africa Cooling Weighted Blanket Sales by Application
- 8.4 Egypt
- 8.5 South Africa
- 8.6 Israel
- 8.7 Turkey
- 8.8 GCC Countries

9 MARKET DRIVERS, CHALLENGES AND TRENDS

- 9.1 Market Drivers & Growth Opportunities
- 9.2 Market Challenges & Risks
- 9.3 Industry Trends

10 MANUFACTURING COST STRUCTURE ANALYSIS

- 10.1 Raw Material and Suppliers
- 10.2 Manufacturing Cost Structure Analysis of Cooling Weighted Blanket
- 10.3 Manufacturing Process Analysis of Cooling Weighted Blanket
- 10.4 Industry Chain Structure of Cooling Weighted Blanket

11 MARKETING, DISTRIBUTORS AND CUSTOMER

- 11.1 Sales Channel
 - 11.1.1 Direct Channels
 - 11.1.2 Indirect Channels
- 11.2 Cooling Weighted Blanket Distributors
- 11.3 Cooling Weighted Blanket Customer



12 WORLD FORECAST REVIEW FOR COOLING WEIGHTED BLANKET BY GEOGRAPHIC REGION

- 12.1 Global Cooling Weighted Blanket Market Size Forecast by Region
 - 12.1.1 Global Cooling Weighted Blanket Forecast by Region (2024-2029)
- 12.1.2 Global Cooling Weighted Blanket Annual Revenue Forecast by Region (2024-2029)
- 12.2 Americas Forecast by Country
- 12.3 APAC Forecast by Region
- 12.4 Europe Forecast by Country
- 12.5 Middle East & Africa Forecast by Country
- 12.6 Global Cooling Weighted Blanket Forecast by Type
- 12.7 Global Cooling Weighted Blanket Forecast by Application

13 KEY PLAYERS ANALYSIS

- 13.1 YnM
 - 13.1.1 YnM Company Information
 - 13.1.2 YnM Cooling Weighted Blanket Product Portfolios and Specifications
- 13.1.3 YnM Cooling Weighted Blanket Sales, Revenue, Price and Gross Margin (2018-2023)
 - 13.1.4 YnM Main Business Overview
 - 13.1.5 YnM Latest Developments
- 13.2 CoziRest
 - 13.2.1 CoziRest Company Information
 - 13.2.2 CoziRest Cooling Weighted Blanket Product Portfolios and Specifications
- 13.2.3 CoziRest Cooling Weighted Blanket Sales, Revenue, Price and Gross Margin (2018-2023)
 - 13.2.4 CoziRest Main Business Overview
 - 13.2.5 CoziRest Latest Developments
- 13.3 Gravity
 - 13.3.1 Gravity Company Information
 - 13.3.2 Gravity Cooling Weighted Blanket Product Portfolios and Specifications
- 13.3.3 Gravity Cooling Weighted Blanket Sales, Revenue, Price and Gross Margin (2018-2023)
 - 13.3.4 Gravity Main Business Overview
 - 13.3.5 Gravity Latest Developments
- 13.4 ZonLi
- 13.4.1 ZonLi Company Information



- 13.4.2 ZonLi Cooling Weighted Blanket Product Portfolios and Specifications
- 13.4.3 ZonLi Cooling Weighted Blanket Sales, Revenue, Price and Gross Margin (2018-2023)
 - 13.4.4 ZonLi Main Business Overview
 - 13.4.5 ZonLi Latest Developments
- 13.5 LUNA
 - 13.5.1 LUNA Company Information
 - 13.5.2 LUNA Cooling Weighted Blanket Product Portfolios and Specifications
- 13.5.3 LUNA Cooling Weighted Blanket Sales, Revenue, Price and Gross Margin (2018-2023)
 - 13.5.4 LUNA Main Business Overview
 - 13.5.5 LUNA Latest Developments
- 13.6 Coolmax
 - 13.6.1 Coolmax Company Information
 - 13.6.2 Coolmax Cooling Weighted Blanket Product Portfolios and Specifications
- 13.6.3 Coolmax Cooling Weighted Blanket Sales, Revenue, Price and Gross Margin (2018-2023)
 - 13.6.4 Coolmax Main Business Overview
 - 13.6.5 Coolmax Latest Developments
- 13.7 Luxome
 - 13.7.1 Luxome Company Information
 - 13.7.2 Luxome Cooling Weighted Blanket Product Portfolios and Specifications
- 13.7.3 Luxome Cooling Weighted Blanket Sales, Revenue, Price and Gross Margin (2018-2023)
 - 13.7.4 Luxome Main Business Overview
 - 13.7.5 Luxome Latest Developments
- 13.8 Degrees of Comfort
 - 13.8.1 Degrees of Comfort Company Information
- 13.8.2 Degrees of Comfort Cooling Weighted Blanket Product Portfolios and Specifications
- 13.8.3 Degrees of Comfort Cooling Weighted Blanket Sales, Revenue, Price and Gross Margin (2018-2023)
 - 13.8.4 Degrees of Comfort Main Business Overview
 - 13.8.5 Degrees of Comfort Latest Developments
- 13.9 Bearaby
 - 13.9.1 Bearaby Company Information
 - 13.9.2 Bearaby Cooling Weighted Blanket Product Portfolios and Specifications
- 13.9.3 Bearaby Cooling Weighted Blanket Sales, Revenue, Price and Gross Margin (2018-2023)



- 13.9.4 Bearaby Main Business Overview
- 13.9.5 Bearaby Latest Developments
- 13.10 Ourea
 - 13.10.1 Ourea Company Information
 - 13.10.2 Ourea Cooling Weighted Blanket Product Portfolios and Specifications
- 13.10.3 Ourea Cooling Weighted Blanket Sales, Revenue, Price and Gross Margin (2018-2023)
 - 13.10.4 Ourea Main Business Overview
 - 13.10.5 Ourea Latest Developments
- 13.11 Baloo Living
- 13.11.1 Baloo Living Company Information
- 13.11.2 Baloo Living Cooling Weighted Blanket Product Portfolios and Specifications
- 13.11.3 Baloo Living Cooling Weighted Blanket Sales, Revenue, Price and Gross Margin (2018-2023)
 - 13.11.4 Baloo Living Main Business Overview
 - 13.11.5 Baloo Living Latest Developments
- 13.12 BlanQuil
- 13.12.1 BlanQuil Company Information
- 13.12.2 BlanQuil Cooling Weighted Blanket Product Portfolios and Specifications
- 13.12.3 BlanQuil Cooling Weighted Blanket Sales, Revenue, Price and Gross Margin (2018-2023)
 - 13.12.4 BlanQuil Main Business Overview
 - 13.12.5 BlanQuil Latest Developments
- 13.13 Wonap
- 13.13.1 Wonap Company Information
- 13.13.2 Wonap Cooling Weighted Blanket Product Portfolios and Specifications
- 13.13.3 Wonap Cooling Weighted Blanket Sales, Revenue, Price and Gross Margin (2018-2023)
 - 13.13.4 Wonap Main Business Overview
 - 13.13.5 Wonap Latest Developments
- 13.14 Syrinx
 - 13.14.1 Syrinx Company Information
 - 13.14.2 Syrinx Cooling Weighted Blanket Product Portfolios and Specifications
- 13.14.3 Syrinx Cooling Weighted Blanket Sales, Revenue, Price and Gross Margin (2018-2023)
 - 13.14.4 Syrinx Main Business Overview
 - 13.14.5 Syrinx Latest Developments

14 RESEARCH FINDINGS AND CONCLUSION



List Of Tables

LIST OF TABLES

- Table 1. Cooling Weighted Blanket Annual Sales CAGR by Geographic Region (2018, 2022 & 2029) & (\$ millions)
- Table 2. Cooling Weighted Blanket Annual Sales CAGR by Country/Region (2018, 2022 & 2029) & (\$ millions)
- Table 3. Major Players of 0-5 Pounds
- Table 4. Major Players of 5-10 Pounds
- Table 5. Major Players of 10-15 Pounds
- Table 6. Major Players of 15-20 Pounds
- Table 7. Major Players of 20-30 Pounds
- Table 8. Major Players of Others
- Table 9. Global Cooling Weighted Blanket Sales by Type (2018-2023) & (K Units)
- Table 10. Global Cooling Weighted Blanket Sales Market Share by Type (2018-2023)
- Table 11. Global Cooling Weighted Blanket Revenue by Type (2018-2023) & (\$ million)
- Table 12. Global Cooling Weighted Blanket Revenue Market Share by Type (2018-2023)
- Table 13. Global Cooling Weighted Blanket Sale Price by Type (2018-2023) & (US\$/Unit)
- Table 14. Global Cooling Weighted Blanket Sales by Application (2018-2023) & (K Units)
- Table 15. Global Cooling Weighted Blanket Sales Market Share by Application (2018-2023)
- Table 16. Global Cooling Weighted Blanket Revenue by Application (2018-2023)
- Table 17. Global Cooling Weighted Blanket Revenue Market Share by Application (2018-2023)
- Table 18. Global Cooling Weighted Blanket Sale Price by Application (2018-2023) & (US\$/Unit)
- Table 19. Global Cooling Weighted Blanket Sales by Company (2018-2023) & (K Units)
- Table 20. Global Cooling Weighted Blanket Sales Market Share by Company (2018-2023)
- Table 21. Global Cooling Weighted Blanket Revenue by Company (2018-2023) (\$ Millions)
- Table 22. Global Cooling Weighted Blanket Revenue Market Share by Company (2018-2023)
- Table 23. Global Cooling Weighted Blanket Sale Price by Company (2018-2023) & (US\$/Unit)



- Table 24. Key Manufacturers Cooling Weighted Blanket Producing Area Distribution and Sales Area
- Table 25. Players Cooling Weighted Blanket Products Offered
- Table 26. Cooling Weighted Blanket Concentration Ratio (CR3, CR5 and CR10) & (2018-2023)
- Table 27. New Products and Potential Entrants
- Table 28. Mergers & Acquisitions, Expansion
- Table 29. Global Cooling Weighted Blanket Sales by Geographic Region (2018-2023) & (K Units)
- Table 30. Global Cooling Weighted Blanket Sales Market Share Geographic Region (2018-2023)
- Table 31. Global Cooling Weighted Blanket Revenue by Geographic Region (2018-2023) & (\$ millions)
- Table 32. Global Cooling Weighted Blanket Revenue Market Share by Geographic Region (2018-2023)
- Table 33. Global Cooling Weighted Blanket Sales by Country/Region (2018-2023) & (K Units)
- Table 34. Global Cooling Weighted Blanket Sales Market Share by Country/Region (2018-2023)
- Table 35. Global Cooling Weighted Blanket Revenue by Country/Region (2018-2023) & (\$ millions)
- Table 36. Global Cooling Weighted Blanket Revenue Market Share by Country/Region (2018-2023)
- Table 37. Americas Cooling Weighted Blanket Sales by Country (2018-2023) & (K Units)
- Table 38. Americas Cooling Weighted Blanket Sales Market Share by Country (2018-2023)
- Table 39. Americas Cooling Weighted Blanket Revenue by Country (2018-2023) & (\$ Millions)
- Table 40. Americas Cooling Weighted Blanket Revenue Market Share by Country (2018-2023)
- Table 41. Americas Cooling Weighted Blanket Sales by Type (2018-2023) & (K Units)
- Table 42. Americas Cooling Weighted Blanket Sales by Application (2018-2023) & (K Units)
- Table 43. APAC Cooling Weighted Blanket Sales by Region (2018-2023) & (K Units)
- Table 44. APAC Cooling Weighted Blanket Sales Market Share by Region (2018-2023)
- Table 45. APAC Cooling Weighted Blanket Revenue by Region (2018-2023) & (\$ Millions)
- Table 46. APAC Cooling Weighted Blanket Revenue Market Share by Region



(2018-2023)

Table 47. APAC Cooling Weighted Blanket Sales by Type (2018-2023) & (K Units)

Table 48. APAC Cooling Weighted Blanket Sales by Application (2018-2023) & (K Units)

Table 49. Europe Cooling Weighted Blanket Sales by Country (2018-2023) & (K Units)

Table 50. Europe Cooling Weighted Blanket Sales Market Share by Country (2018-2023)

Table 51. Europe Cooling Weighted Blanket Revenue by Country (2018-2023) & (\$ Millions)

Table 52. Europe Cooling Weighted Blanket Revenue Market Share by Country (2018-2023)

Table 53. Europe Cooling Weighted Blanket Sales by Type (2018-2023) & (K Units)

Table 54. Europe Cooling Weighted Blanket Sales by Application (2018-2023) & (K Units)

Table 55. Middle East & Africa Cooling Weighted Blanket Sales by Country (2018-2023) & (K Units)

Table 56. Middle East & Africa Cooling Weighted Blanket Sales Market Share by Country (2018-2023)

Table 57. Middle East & Africa Cooling Weighted Blanket Revenue by Country (2018-2023) & (\$ Millions)

Table 58. Middle East & Africa Cooling Weighted Blanket Revenue Market Share by Country (2018-2023)

Table 59. Middle East & Africa Cooling Weighted Blanket Sales by Type (2018-2023) & (K Units)

Table 60. Middle East & Africa Cooling Weighted Blanket Sales by Application (2018-2023) & (K Units)

Table 61. Key Market Drivers & Growth Opportunities of Cooling Weighted Blanket

Table 62. Key Market Challenges & Risks of Cooling Weighted Blanket

Table 63. Key Industry Trends of Cooling Weighted Blanket

Table 64. Cooling Weighted Blanket Raw Material

Table 65. Key Suppliers of Raw Materials

Table 66. Cooling Weighted Blanket Distributors List

Table 67. Cooling Weighted Blanket Customer List

Table 68. Global Cooling Weighted Blanket Sales Forecast by Region (2024-2029) & (K Units)

Table 69. Global Cooling Weighted Blanket Revenue Forecast by Region (2024-2029) & (\$ millions)

Table 70. Americas Cooling Weighted Blanket Sales Forecast by Country (2024-2029) & (K Units)



Table 71. Americas Cooling Weighted Blanket Revenue Forecast by Country (2024-2029) & (\$ millions)

Table 72. APAC Cooling Weighted Blanket Sales Forecast by Region (2024-2029) & (K Units)

Table 73. APAC Cooling Weighted Blanket Revenue Forecast by Region (2024-2029) & (\$ millions)

Table 74. Europe Cooling Weighted Blanket Sales Forecast by Country (2024-2029) & (K Units)

Table 75. Europe Cooling Weighted Blanket Revenue Forecast by Country (2024-2029) & (\$ millions)

Table 76. Middle East & Africa Cooling Weighted Blanket Sales Forecast by Country (2024-2029) & (K Units)

Table 77. Middle East & Africa Cooling Weighted Blanket Revenue Forecast by Country (2024-2029) & (\$ millions)

Table 78. Global Cooling Weighted Blanket Sales Forecast by Type (2024-2029) & (K Units)

Table 79. Global Cooling Weighted Blanket Revenue Forecast by Type (2024-2029) & (\$ Millions)

Table 80. Global Cooling Weighted Blanket Sales Forecast by Application (2024-2029) & (K Units)

Table 81. Global Cooling Weighted Blanket Revenue Forecast by Application (2024-2029) & (\$ Millions)

Table 82. YnM Basic Information, Cooling Weighted Blanket Manufacturing Base, Sales Area and Its Competitors

Table 83. YnM Cooling Weighted Blanket Product Portfolios and Specifications

Table 84. YnM Cooling Weighted Blanket Sales (K Units), Revenue (\$ Million), Price (US\$/Unit) and Gross Margin (2018-2023)

Table 85. YnM Main Business

Table 86. YnM Latest Developments

Table 87. CoziRest Basic Information, Cooling Weighted Blanket Manufacturing Base, Sales Area and Its Competitors

Table 88. CoziRest Cooling Weighted Blanket Product Portfolios and Specifications

Table 89. CoziRest Cooling Weighted Blanket Sales (K Units), Revenue (\$ Million),

Price (US\$/Unit) and Gross Margin (2018-2023)

Table 90. CoziRest Main Business

Table 91. CoziRest Latest Developments

Table 92. Gravity Basic Information, Cooling Weighted Blanket Manufacturing Base, Sales Area and Its Competitors

Table 93. Gravity Cooling Weighted Blanket Product Portfolios and Specifications



Table 94. Gravity Cooling Weighted Blanket Sales (K Units), Revenue (\$ Million), Price (US\$/Unit) and Gross Margin (2018-2023)

Table 95. Gravity Main Business

Table 96. Gravity Latest Developments

Table 97. ZonLi Basic Information, Cooling Weighted Blanket Manufacturing Base,

Sales Area and Its Competitors

Table 98. ZonLi Cooling Weighted Blanket Product Portfolios and Specifications

Table 99. ZonLi Cooling Weighted Blanket Sales (K Units), Revenue (\$ Million), Price (US\$/Unit) and Gross Margin (2018-2023)

Table 100. ZonLi Main Business

Table 101. ZonLi Latest Developments

Table 102. LUNA Basic Information, Cooling Weighted Blanket Manufacturing Base,

Sales Area and Its Competitors

Table 103. LUNA Cooling Weighted Blanket Product Portfolios and Specifications

Table 104. LUNA Cooling Weighted Blanket Sales (K Units), Revenue (\$ Million), Price (US\$/Unit) and Gross Margin (2018-2023)

Table 105. LUNA Main Business

Table 106. LUNA Latest Developments

Table 107. Coolmax Basic Information, Cooling Weighted Blanket Manufacturing Base,

Sales Area and Its Competitors

Table 108. Coolmax Cooling Weighted Blanket Product Portfolios and Specifications

Table 109. Coolmax Cooling Weighted Blanket Sales (K Units), Revenue (\$ Million),

Price (US\$/Unit) and Gross Margin (2018-2023)

Table 110. Coolmax Main Business

Table 111. Coolmax Latest Developments

Table 112. Luxome Basic Information, Cooling Weighted Blanket Manufacturing Base,

Sales Area and Its Competitors

Table 113. Luxome Cooling Weighted Blanket Product Portfolios and Specifications

Table 114. Luxome Cooling Weighted Blanket Sales (K Units), Revenue (\$ Million),

Price (US\$/Unit) and Gross Margin (2018-2023)

Table 115. Luxome Main Business

Table 116. Luxome Latest Developments

Table 117. Degrees of Comfort Basic Information, Cooling Weighted Blanket

Manufacturing Base, Sales Area and Its Competitors

Table 118. Degrees of Comfort Cooling Weighted Blanket Product Portfolios and Specifications

Table 119. Degrees of Comfort Cooling Weighted Blanket Sales (K Units), Revenue (\$ Million), Price (US\$/Unit) and Gross Margin (2018-2023)

Table 120. Degrees of Comfort Main Business



Table 121. Degrees of Comfort Latest Developments

Table 122. Bearaby Basic Information, Cooling Weighted Blanket Manufacturing Base,

Sales Area and Its Competitors

Table 123. Bearaby Cooling Weighted Blanket Product Portfolios and Specifications

Table 124. Bearaby Cooling Weighted Blanket Sales (K Units), Revenue (\$ Million),

Price (US\$/Unit) and Gross Margin (2018-2023)

Table 125. Bearaby Main Business

Table 126. Bearaby Latest Developments

Table 127. Ourea Basic Information, Cooling Weighted Blanket Manufacturing Base,

Sales Area and Its Competitors

Table 128. Ourea Cooling Weighted Blanket Product Portfolios and Specifications

Table 129. Ourea Cooling Weighted Blanket Sales (K Units), Revenue (\$ Million), Price

(US\$/Unit) and Gross Margin (2018-2023)

Table 130. Ourea Main Business

Table 131. Ourea Latest Developments

Table 132. Baloo Living Basic Information, Cooling Weighted Blanket Manufacturing

Base, Sales Area and Its Competitors

Table 133. Baloo Living Cooling Weighted Blanket Product Portfolios and Specifications

Table 134. Baloo Living Cooling Weighted Blanket Sales (K Units), Revenue (\$ Million),

Price (US\$/Unit) and Gross Margin (2018-2023)

Table 135. Baloo Living Main Business

Table 136. Baloo Living Latest Developments

Table 137. BlanQuil Basic Information, Cooling Weighted Blanket Manufacturing Base,

Sales Area and Its Competitors

Table 138. BlanQuil Cooling Weighted Blanket Product Portfolios and Specifications

Table 139. BlanQuil Cooling Weighted Blanket Sales (K Units), Revenue (\$ Million),

Price (US\$/Unit) and Gross Margin (2018-2023)

Table 140. BlanQuil Main Business

Table 141. BlanQuil Latest Developments

Table 142. Wonap Basic Information, Cooling Weighted Blanket Manufacturing Base,

Sales Area and Its Competitors

Table 143. Wonap Cooling Weighted Blanket Product Portfolios and Specifications

Table 144. Wonap Cooling Weighted Blanket Sales (K Units), Revenue (\$ Million), Price

(US\$/Unit) and Gross Margin (2018-2023)

Table 145. Wonap Main Business

Table 146. Wonap Latest Developments

Table 147. Syrinx Basic Information, Cooling Weighted Blanket Manufacturing Base,

Sales Area and Its Competitors

Table 148. Syrinx Cooling Weighted Blanket Product Portfolios and Specifications



Table 149. Syrinx Cooling Weighted Blanket Sales (K Units), Revenue (\$ Million), Price (US\$/Unit) and Gross Margin (2018-2023)

Table 150. Syrinx Main Business

Table 151. Syrinx Latest Developments



List Of Figures

LIST OF FIGURES

- Figure 1. Picture of Cooling Weighted Blanket
- Figure 2. Cooling Weighted Blanket Report Years Considered
- Figure 3. Research Objectives
- Figure 4. Research Methodology
- Figure 5. Research Process and Data Source
- Figure 6. Global Cooling Weighted Blanket Sales Growth Rate 2018-2029 (K Units)
- Figure 7. Global Cooling Weighted Blanket Revenue Growth Rate 2018-2029 (\$ Millions)
- Figure 8. Cooling Weighted Blanket Sales by Region (2018, 2022 & 2029) & (\$ Millions)
- Figure 9. Product Picture of 0-5 Pounds
- Figure 10. Product Picture of 5-10 Pounds
- Figure 11. Product Picture of 10-15 Pounds
- Figure 12. Product Picture of 15-20 Pounds
- Figure 13. Product Picture of 20-30 Pounds
- Figure 14. Product Picture of Others
- Figure 15. Global Cooling Weighted Blanket Sales Market Share by Type in 2022
- Figure 16. Global Cooling Weighted Blanket Revenue Market Share by Type (2018-2023)
- Figure 17. Cooling Weighted Blanket Consumed in Supermarket
- Figure 18. Global Cooling Weighted Blanket Market: Supermarket (2018-2023) & (K Units)
- Figure 19. Cooling Weighted Blanket Consumed in Shopping Mall
- Figure 20. Global Cooling Weighted Blanket Market: Shopping Mall (2018-2023) & (K Units)
- Figure 21. Cooling Weighted Blanket Consumed in Online Sales
- Figure 22. Global Cooling Weighted Blanket Market: Online Sales (2018-2023) & (K Units)
- Figure 23. Global Cooling Weighted Blanket Sales Market Share by Application (2022)
- Figure 24. Global Cooling Weighted Blanket Revenue Market Share by Application in 2022
- Figure 25. Cooling Weighted Blanket Sales Market by Company in 2022 (K Units)
- Figure 26. Global Cooling Weighted Blanket Sales Market Share by Company in 2022
- Figure 27. Cooling Weighted Blanket Revenue Market by Company in 2022 (\$ Million)
- Figure 28. Global Cooling Weighted Blanket Revenue Market Share by Company in 2022



- Figure 29. Global Cooling Weighted Blanket Sales Market Share by Geographic Region (2018-2023)
- Figure 30. Global Cooling Weighted Blanket Revenue Market Share by Geographic Region in 2022
- Figure 31. Americas Cooling Weighted Blanket Sales 2018-2023 (K Units)
- Figure 32. Americas Cooling Weighted Blanket Revenue 2018-2023 (\$ Millions)
- Figure 33. APAC Cooling Weighted Blanket Sales 2018-2023 (K Units)
- Figure 34. APAC Cooling Weighted Blanket Revenue 2018-2023 (\$ Millions)
- Figure 35. Europe Cooling Weighted Blanket Sales 2018-2023 (K Units)
- Figure 36. Europe Cooling Weighted Blanket Revenue 2018-2023 (\$ Millions)
- Figure 37. Middle East & Africa Cooling Weighted Blanket Sales 2018-2023 (K Units)
- Figure 38. Middle East & Africa Cooling Weighted Blanket Revenue 2018-2023 (\$ Millions)
- Figure 39. Americas Cooling Weighted Blanket Sales Market Share by Country in 2022
- Figure 40. Americas Cooling Weighted Blanket Revenue Market Share by Country in 2022
- Figure 41. Americas Cooling Weighted Blanket Sales Market Share by Type (2018-2023)
- Figure 42. Americas Cooling Weighted Blanket Sales Market Share by Application (2018-2023)
- Figure 43. United States Cooling Weighted Blanket Revenue Growth 2018-2023 (\$ Millions)
- Figure 44. Canada Cooling Weighted Blanket Revenue Growth 2018-2023 (\$ Millions)
- Figure 45. Mexico Cooling Weighted Blanket Revenue Growth 2018-2023 (\$ Millions)
- Figure 46. Brazil Cooling Weighted Blanket Revenue Growth 2018-2023 (\$ Millions)
- Figure 47. APAC Cooling Weighted Blanket Sales Market Share by Region in 2022
- Figure 48. APAC Cooling Weighted Blanket Revenue Market Share by Regions in 2022
- Figure 49. APAC Cooling Weighted Blanket Sales Market Share by Type (2018-2023)
- Figure 50. APAC Cooling Weighted Blanket Sales Market Share by Application (2018-2023)
- Figure 51. China Cooling Weighted Blanket Revenue Growth 2018-2023 (\$ Millions)
- Figure 52. Japan Cooling Weighted Blanket Revenue Growth 2018-2023 (\$ Millions)
- Figure 53. South Korea Cooling Weighted Blanket Revenue Growth 2018-2023 (\$ Millions)
- Figure 54. Southeast Asia Cooling Weighted Blanket Revenue Growth 2018-2023 (\$ Millions)
- Figure 55. India Cooling Weighted Blanket Revenue Growth 2018-2023 (\$ Millions)
- Figure 56. Australia Cooling Weighted Blanket Revenue Growth 2018-2023 (\$ Millions)
- Figure 57. China Taiwan Cooling Weighted Blanket Revenue Growth 2018-2023 (\$



Millions)

- Figure 58. Europe Cooling Weighted Blanket Sales Market Share by Country in 2022
- Figure 59. Europe Cooling Weighted Blanket Revenue Market Share by Country in 2022
- Figure 60. Europe Cooling Weighted Blanket Sales Market Share by Type (2018-2023)
- Figure 61. Europe Cooling Weighted Blanket Sales Market Share by Application (2018-2023)
- Figure 62. Germany Cooling Weighted Blanket Revenue Growth 2018-2023 (\$ Millions)
- Figure 63. France Cooling Weighted Blanket Revenue Growth 2018-2023 (\$ Millions)
- Figure 64. UK Cooling Weighted Blanket Revenue Growth 2018-2023 (\$ Millions)
- Figure 65. Italy Cooling Weighted Blanket Revenue Growth 2018-2023 (\$ Millions)
- Figure 66. Russia Cooling Weighted Blanket Revenue Growth 2018-2023 (\$ Millions)
- Figure 67. Middle East & Africa Cooling Weighted Blanket Sales Market Share by Country in 2022
- Figure 68. Middle East & Africa Cooling Weighted Blanket Revenue Market Share by Country in 2022
- Figure 69. Middle East & Africa Cooling Weighted Blanket Sales Market Share by Type (2018-2023)
- Figure 70. Middle East & Africa Cooling Weighted Blanket Sales Market Share by Application (2018-2023)
- Figure 71. Egypt Cooling Weighted Blanket Revenue Growth 2018-2023 (\$ Millions)
- Figure 72. South Africa Cooling Weighted Blanket Revenue Growth 2018-2023 (\$ Millions)
- Figure 73. Israel Cooling Weighted Blanket Revenue Growth 2018-2023 (\$ Millions)
- Figure 74. Turkey Cooling Weighted Blanket Revenue Growth 2018-2023 (\$ Millions)
- Figure 75. GCC Country Cooling Weighted Blanket Revenue Growth 2018-2023 (\$ Millions)
- Figure 76. Manufacturing Cost Structure Analysis of Cooling Weighted Blanket in 2022
- Figure 77. Manufacturing Process Analysis of Cooling Weighted Blanket
- Figure 78. Industry Chain Structure of Cooling Weighted Blanket
- Figure 79. Channels of Distribution
- Figure 80. Global Cooling Weighted Blanket Sales Market Forecast by Region (2024-2029)
- Figure 81. Global Cooling Weighted Blanket Revenue Market Share Forecast by Region (2024-2029)
- Figure 82. Global Cooling Weighted Blanket Sales Market Share Forecast by Type (2024-2029)
- Figure 83. Global Cooling Weighted Blanket Revenue Market Share Forecast by Type (2024-2029)



Figure 84. Global Cooling Weighted Blanket Sales Market Share Forecast by Application (2024-2029)

Figure 85. Global Cooling Weighted Blanket Revenue Market Share Forecast by Application (2024-2029)



I would like to order

Product name: Global Cooling Weighted Blanket Market Growth 2023-2029

Product link: https://marketpublishers.com/r/G848A329E673EN.html

Price: US\$ 3,660.00 (Single User License / Electronic Delivery)

If you want to order Corporate License or Hard Copy, please, contact our Customer

Service:

info@marketpublishers.com

Payment

To pay by Credit Card (Visa, MasterCard, American Express, PayPal), please, click button on product page https://marketpublishers.com/r/G848A329E673EN.html

To pay by Wire Transfer, please, fill in your contact details in the form below:

First name:	
Last name:	
Email:	
Company:	
Address:	
City:	
Zip code:	
Country:	
Tel:	
Fax:	
Your message:	
	**All fields are required
	Custumer signature

Please, note that by ordering from marketpublishers.com you are agreeing to our Terms & Conditions at https://marketpublishers.com/docs/terms.html

To place an order via fax simply print this form, fill in the information below and fax the completed form to +44 20 7900 3970