

## Global Contour Brush Market Growth 2024-2030

https://marketpublishers.com/r/G44809541CEAEN.html

Date: June 2024

Pages: 89

Price: US\$ 3,660.00 (Single User License)

ID: G44809541CEAEN

## **Abstracts**

The report requires updating with new data and is sent in 48 hours after order is placed.

According to our LPI (LP Information) latest study, the global Contour Brush market size was valued at US\$ million in 2023. With growing demand in downstream market, the Contour Brush is forecast to a readjusted size of US\$ million by 2030 with a CAGR of % during review period.

The research report highlights the growth potential of the global Contour Brush market. Contour Brush are expected to show stable growth in the future market. However, product differentiation, reducing costs, and supply chain optimization remain crucial for the widespread adoption of Contour Brush. Market players need to invest in research and development, forge strategic partnerships, and align their offerings with evolving consumer preferences to capitalize on the immense opportunities presented by the Contour Brush market.

Contouring brush is a kind of makeup brush, which can be used in conjunction with contouring sticks, contouring powder and other contouring cosmetic products to modify the face shape and enhance the three-dimensional sense of facial contours.

## Key Features:

The report on Contour Brush market reflects various aspects and provide valuable insights into the industry.

Market Size and Growth: The research report provide an overview of the current size and growth of the Contour Brush market. It may include historical data, market segmentation by Type (e.g., Facial Contour Brush, Nose Shadow Brush), and regional breakdowns.



Market Drivers and Challenges: The report can identify and analyse the factors driving the growth of the Contour Brush market, such as government regulations, environmental concerns, technological advancements, and changing consumer preferences. It can also highlight the challenges faced by the industry, including infrastructure limitations, range anxiety, and high upfront costs.

Competitive Landscape: The research report provides analysis of the competitive landscape within the Contour Brush market. It includes profiles of key players, their market share, strategies, and product offerings. The report can also highlight emerging players and their potential impact on the market.

Technological Developments: The research report can delve into the latest technological developments in the Contour Brush industry. This include advancements in Contour Brush technology, Contour Brush new entrants, Contour Brush new investment, and other innovations that are shaping the future of Contour Brush.

Downstream Procumbent Preference: The report can shed light on customer procumbent behaviour and adoption trends in the Contour Brush market. It includes factors influencing customer ' purchasing decisions, preferences for Contour Brush product.

Government Policies and Incentives: The research report analyse the impact of government policies and incentives on the Contour Brush market. This may include an assessment of regulatory frameworks, subsidies, tax incentives, and other measures aimed at promoting Contour Brush market. The report also evaluates the effectiveness of these policies in driving market growth.

Environmental Impact and Sustainability: The research report assess the environmental impact and sustainability aspects of the Contour Brush market.

Market Forecasts and Future Outlook: Based on the analysis conducted, the research report provide market forecasts and outlook for the Contour Brush industry. This includes projections of market size, growth rates, regional trends, and predictions on technological advancements and policy developments.

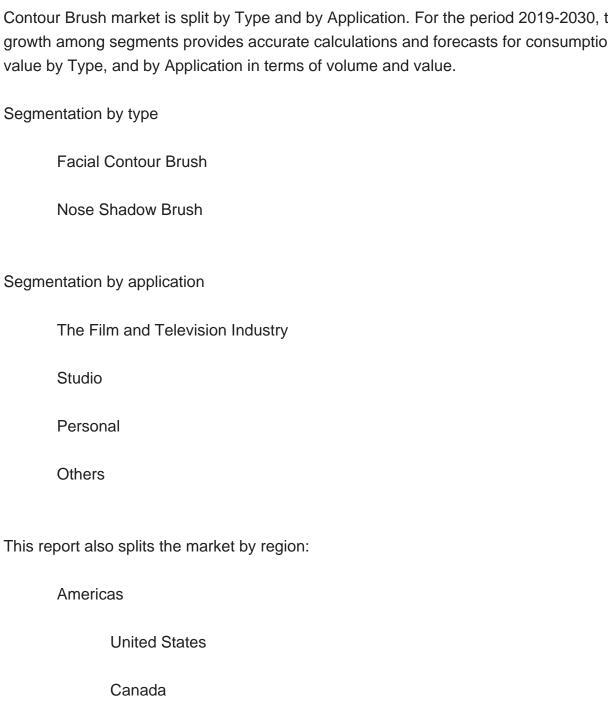
Recommendations and Opportunities: The report conclude with recommendations for industry stakeholders, policymakers, and investors. It highlights potential opportunities for market players to capitalize on emerging trends, overcome challenges, and



contribute to the growth and development of the Contour Brush market.

Market Segmentation:

Contour Brush market is split by Type and by Application. For the period 2019-2030, the growth among segments provides accurate calculations and forecasts for consumption

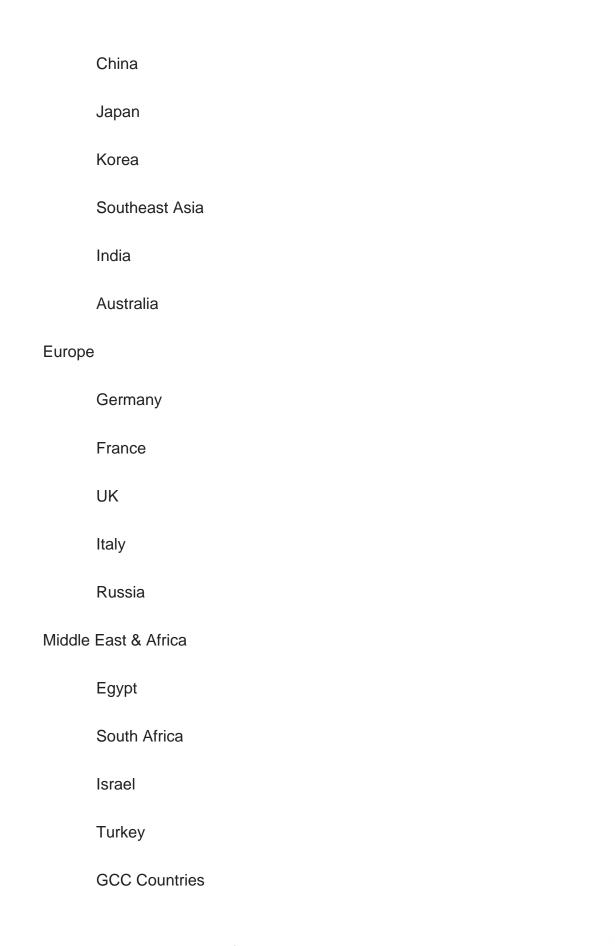


**APAC** 

Mexico

Brazil

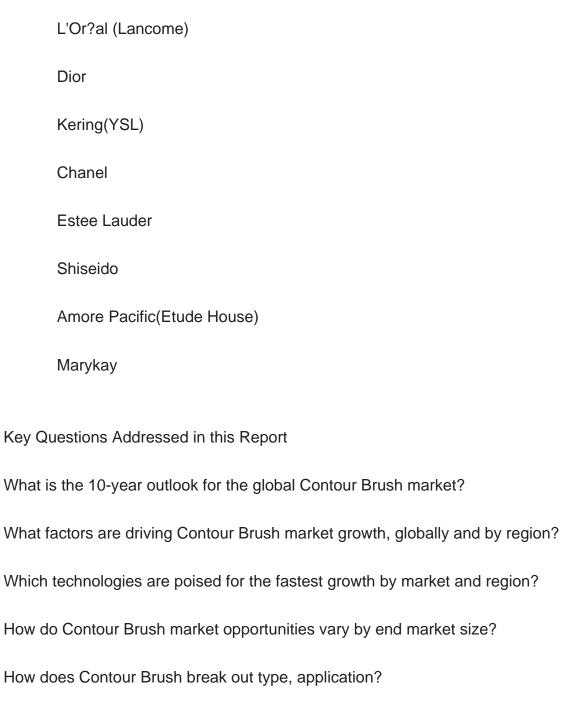




The below companies that are profiled have been selected based on inputs gathered



from primary experts and analyzing the company's coverage, product portfolio, its market penetration.





## **Contents**

#### 1 SCOPE OF THE REPORT

- 1.1 Market Introduction
- 1.2 Years Considered
- 1.3 Research Objectives
- 1.4 Market Research Methodology
- 1.5 Research Process and Data Source
- 1.6 Economic Indicators
- 1.7 Currency Considered
- 1.8 Market Estimation Caveats

### **2 EXECUTIVE SUMMARY**

- 2.1 World Market Overview
  - 2.1.1 Global Contour Brush Annual Sales 2019-2030
- 2.1.2 World Current & Future Analysis for Contour Brush by Geographic Region, 2019, 2023 & 2030
- 2.1.3 World Current & Future Analysis for Contour Brush by Country/Region, 2019, 2023 & 2030
- 2.2 Contour Brush Segment by Type
  - 2.2.1 Facial Contour Brush
- 2.2.2 Nose Shadow Brush
- 2.3 Contour Brush Sales by Type
  - 2.3.1 Global Contour Brush Sales Market Share by Type (2019-2024)
  - 2.3.2 Global Contour Brush Revenue and Market Share by Type (2019-2024)
  - 2.3.3 Global Contour Brush Sale Price by Type (2019-2024)
- 2.4 Contour Brush Segment by Application
  - 2.4.1 The Film and Television Industry
  - 2.4.2 Studio
  - 2.4.3 Personal
  - 2.4.4 Others
- 2.5 Contour Brush Sales by Application
- 2.5.1 Global Contour Brush Sale Market Share by Application (2019-2024)
- 2.5.2 Global Contour Brush Revenue and Market Share by Application (2019-2024)
- 2.5.3 Global Contour Brush Sale Price by Application (2019-2024)

### **3 GLOBAL CONTOUR BRUSH BY COMPANY**



- 3.1 Global Contour Brush Breakdown Data by Company
  - 3.1.1 Global Contour Brush Annual Sales by Company (2019-2024)
  - 3.1.2 Global Contour Brush Sales Market Share by Company (2019-2024)
- 3.2 Global Contour Brush Annual Revenue by Company (2019-2024)
  - 3.2.1 Global Contour Brush Revenue by Company (2019-2024)
- 3.2.2 Global Contour Brush Revenue Market Share by Company (2019-2024)
- 3.3 Global Contour Brush Sale Price by Company
- 3.4 Key Manufacturers Contour Brush Producing Area Distribution, Sales Area, Product Type
  - 3.4.1 Key Manufacturers Contour Brush Product Location Distribution
- 3.4.2 Players Contour Brush Products Offered
- 3.5 Market Concentration Rate Analysis
  - 3.5.1 Competition Landscape Analysis
  - 3.5.2 Concentration Ratio (CR3, CR5 and CR10) & (2019-2024)
- 3.6 New Products and Potential Entrants
- 3.7 Mergers & Acquisitions, Expansion

## 4 WORLD HISTORIC REVIEW FOR CONTOUR BRUSH BY GEOGRAPHIC REGION

- 4.1 World Historic Contour Brush Market Size by Geographic Region (2019-2024)
  - 4.1.1 Global Contour Brush Annual Sales by Geographic Region (2019-2024)
- 4.1.2 Global Contour Brush Annual Revenue by Geographic Region (2019-2024)
- 4.2 World Historic Contour Brush Market Size by Country/Region (2019-2024)
  - 4.2.1 Global Contour Brush Annual Sales by Country/Region (2019-2024)
  - 4.2.2 Global Contour Brush Annual Revenue by Country/Region (2019-2024)
- 4.3 Americas Contour Brush Sales Growth
- 4.4 APAC Contour Brush Sales Growth
- 4.5 Europe Contour Brush Sales Growth
- 4.6 Middle East & Africa Contour Brush Sales Growth

#### **5 AMERICAS**

- 5.1 Americas Contour Brush Sales by Country
  - 5.1.1 Americas Contour Brush Sales by Country (2019-2024)
  - 5.1.2 Americas Contour Brush Revenue by Country (2019-2024)
- 5.2 Americas Contour Brush Sales by Type
- 5.3 Americas Contour Brush Sales by Application
- 5.4 United States



- 5.5 Canada
- 5.6 Mexico
- 5.7 Brazil

#### 6 APAC

- 6.1 APAC Contour Brush Sales by Region
  - 6.1.1 APAC Contour Brush Sales by Region (2019-2024)
  - 6.1.2 APAC Contour Brush Revenue by Region (2019-2024)
- 6.2 APAC Contour Brush Sales by Type
- 6.3 APAC Contour Brush Sales by Application
- 6.4 China
- 6.5 Japan
- 6.6 South Korea
- 6.7 Southeast Asia
- 6.8 India
- 6.9 Australia
- 6.10 China Taiwan

#### **7 EUROPE**

- 7.1 Europe Contour Brush by Country
  - 7.1.1 Europe Contour Brush Sales by Country (2019-2024)
  - 7.1.2 Europe Contour Brush Revenue by Country (2019-2024)
- 7.2 Europe Contour Brush Sales by Type
- 7.3 Europe Contour Brush Sales by Application
- 7.4 Germany
- 7.5 France
- 7.6 UK
- 7.7 Italy
- 7.8 Russia

## **8 MIDDLE EAST & AFRICA**

- 8.1 Middle East & Africa Contour Brush by Country
  - 8.1.1 Middle East & Africa Contour Brush Sales by Country (2019-2024)
  - 8.1.2 Middle East & Africa Contour Brush Revenue by Country (2019-2024)
- 8.2 Middle East & Africa Contour Brush Sales by Type
- 8.3 Middle East & Africa Contour Brush Sales by Application



- 8.4 Egypt
- 8.5 South Africa
- 8.6 Israel
- 8.7 Turkey
- 8.8 GCC Countries

## 9 MARKET DRIVERS, CHALLENGES AND TRENDS

- 9.1 Market Drivers & Growth Opportunities
- 9.2 Market Challenges & Risks
- 9.3 Industry Trends

#### 10 MANUFACTURING COST STRUCTURE ANALYSIS

- 10.1 Raw Material and Suppliers
- 10.2 Manufacturing Cost Structure Analysis of Contour Brush
- 10.3 Manufacturing Process Analysis of Contour Brush
- 10.4 Industry Chain Structure of Contour Brush

## 11 MARKETING, DISTRIBUTORS AND CUSTOMER

- 11.1 Sales Channel
  - 11.1.1 Direct Channels
  - 11.1.2 Indirect Channels
- 11.2 Contour Brush Distributors
- 11.3 Contour Brush Customer

# 12 WORLD FORECAST REVIEW FOR CONTOUR BRUSH BY GEOGRAPHIC REGION

- 12.1 Global Contour Brush Market Size Forecast by Region
- 12.1.1 Global Contour Brush Forecast by Region (2025-2030)
- 12.1.2 Global Contour Brush Annual Revenue Forecast by Region (2025-2030)
- 12.2 Americas Forecast by Country
- 12.3 APAC Forecast by Region
- 12.4 Europe Forecast by Country
- 12.5 Middle East & Africa Forecast by Country
- 12.6 Global Contour Brush Forecast by Type
- 12.7 Global Contour Brush Forecast by Application



## 13 KEY PLAYERS ANALYSIS

- 13.1 L'Or?al (Lancome)
  - 13.1.1 L'Or?al (Lancome) Company Information
  - 13.1.2 L'Or?al (Lancome) Contour Brush Product Portfolios and Specifications
- 13.1.3 L'Or?al (Lancome) Contour Brush Sales, Revenue, Price and Gross Margin (2019-2024)
  - 13.1.4 L'Or?al (Lancome) Main Business Overview
  - 13.1.5 L'Or?al (Lancome) Latest Developments
- 13.2 Dior
  - 13.2.1 Dior Company Information
  - 13.2.2 Dior Contour Brush Product Portfolios and Specifications
  - 13.2.3 Dior Contour Brush Sales, Revenue, Price and Gross Margin (2019-2024)
  - 13.2.4 Dior Main Business Overview
  - 13.2.5 Dior Latest Developments
- 13.3 Kering(YSL)
  - 13.3.1 Kering(YSL) Company Information
  - 13.3.2 Kering(YSL) Contour Brush Product Portfolios and Specifications
- 13.3.3 Kering(YSL) Contour Brush Sales, Revenue, Price and Gross Margin (2019-2024)
  - 13.3.4 Kering(YSL) Main Business Overview
  - 13.3.5 Kering(YSL) Latest Developments
- 13.4 Chanel
  - 13.4.1 Chanel Company Information
  - 13.4.2 Chanel Contour Brush Product Portfolios and Specifications
  - 13.4.3 Chanel Contour Brush Sales, Revenue, Price and Gross Margin (2019-2024)
  - 13.4.4 Chanel Main Business Overview
  - 13.4.5 Chanel Latest Developments
- 13.5 Estee Lauder
  - 13.5.1 Estee Lauder Company Information
  - 13.5.2 Estee Lauder Contour Brush Product Portfolios and Specifications
- 13.5.3 Estee Lauder Contour Brush Sales, Revenue, Price and Gross Margin (2019-2024)
  - 13.5.4 Estee Lauder Main Business Overview
  - 13.5.5 Estee Lauder Latest Developments
- 13.6 Shiseido
- 13.6.1 Shiseido Company Information
- 13.6.2 Shiseido Contour Brush Product Portfolios and Specifications



- 13.6.3 Shiseido Contour Brush Sales, Revenue, Price and Gross Margin (2019-2024)
- 13.6.4 Shiseido Main Business Overview
- 13.6.5 Shiseido Latest Developments
- 13.7 Amore Pacific(Etude House)
  - 13.7.1 Amore Pacific(Etude House) Company Information
  - 13.7.2 Amore Pacific(Etude House) Contour Brush Product Portfolios and

## Specifications

- 13.7.3 Amore Pacific(Etude House) Contour Brush Sales, Revenue, Price and Gross Margin (2019-2024)
  - 13.7.4 Amore Pacific(Etude House) Main Business Overview
  - 13.7.5 Amore Pacific(Etude House) Latest Developments
- 13.8 Marykay
- 13.8.1 Marykay Company Information
- 13.8.2 Marykay Contour Brush Product Portfolios and Specifications
- 13.8.3 Marykay Contour Brush Sales, Revenue, Price and Gross Margin (2019-2024)
- 13.8.4 Marykay Main Business Overview
- 13.8.5 Marykay Latest Developments

## 14 RESEARCH FINDINGS AND CONCLUSION



## **List Of Tables**

#### LIST OF TABLES

- Table 1. Contour Brush Annual Sales CAGR by Geographic Region (2019, 2023 &
- 2030) & (\$ millions)
- Table 2. Contour Brush Annual Sales CAGR by Country/Region (2019, 2023 & 2030) & (\$ millions)
- Table 3. Major Players of Facial Contour Brush
- Table 4. Major Players of Nose Shadow Brush
- Table 5. Global Contour Brush Sales by Type (2019-2024) & (K Units)
- Table 6. Global Contour Brush Sales Market Share by Type (2019-2024)
- Table 7. Global Contour Brush Revenue by Type (2019-2024) & (\$ million)
- Table 8. Global Contour Brush Revenue Market Share by Type (2019-2024)
- Table 9. Global Contour Brush Sale Price by Type (2019-2024) & (US\$/Unit)
- Table 10. Global Contour Brush Sales by Application (2019-2024) & (K Units)
- Table 11. Global Contour Brush Sales Market Share by Application (2019-2024)
- Table 12. Global Contour Brush Revenue by Application (2019-2024)
- Table 13. Global Contour Brush Revenue Market Share by Application (2019-2024)
- Table 14. Global Contour Brush Sale Price by Application (2019-2024) & (US\$/Unit)
- Table 15. Global Contour Brush Sales by Company (2019-2024) & (K Units)
- Table 16. Global Contour Brush Sales Market Share by Company (2019-2024)
- Table 17. Global Contour Brush Revenue by Company (2019-2024) (\$ Millions)
- Table 18. Global Contour Brush Revenue Market Share by Company (2019-2024)
- Table 19. Global Contour Brush Sale Price by Company (2019-2024) & (US\$/Unit)
- Table 20. Key Manufacturers Contour Brush Producing Area Distribution and Sales Area
- Table 21. Players Contour Brush Products Offered
- Table 22. Contour Brush Concentration Ratio (CR3, CR5 and CR10) & (2019-2024)
- Table 23. New Products and Potential Entrants
- Table 24. Mergers & Acquisitions, Expansion
- Table 25. Global Contour Brush Sales by Geographic Region (2019-2024) & (K Units)
- Table 26. Global Contour Brush Sales Market Share Geographic Region (2019-2024)
- Table 27. Global Contour Brush Revenue by Geographic Region (2019-2024) & (\$ millions)
- Table 28. Global Contour Brush Revenue Market Share by Geographic Region (2019-2024)
- Table 29. Global Contour Brush Sales by Country/Region (2019-2024) & (K Units)
- Table 30. Global Contour Brush Sales Market Share by Country/Region (2019-2024)



- Table 31. Global Contour Brush Revenue by Country/Region (2019-2024) & (\$ millions)
- Table 32. Global Contour Brush Revenue Market Share by Country/Region (2019-2024)
- Table 33. Americas Contour Brush Sales by Country (2019-2024) & (K Units)
- Table 34. Americas Contour Brush Sales Market Share by Country (2019-2024)
- Table 35. Americas Contour Brush Revenue by Country (2019-2024) & (\$ Millions)
- Table 36. Americas Contour Brush Revenue Market Share by Country (2019-2024)
- Table 37. Americas Contour Brush Sales by Type (2019-2024) & (K Units)
- Table 38. Americas Contour Brush Sales by Application (2019-2024) & (K Units)
- Table 39. APAC Contour Brush Sales by Region (2019-2024) & (K Units)
- Table 40. APAC Contour Brush Sales Market Share by Region (2019-2024)
- Table 41. APAC Contour Brush Revenue by Region (2019-2024) & (\$ Millions)
- Table 42. APAC Contour Brush Revenue Market Share by Region (2019-2024)
- Table 43. APAC Contour Brush Sales by Type (2019-2024) & (K Units)
- Table 44. APAC Contour Brush Sales by Application (2019-2024) & (K Units)
- Table 45. Europe Contour Brush Sales by Country (2019-2024) & (K Units)
- Table 46. Europe Contour Brush Sales Market Share by Country (2019-2024)
- Table 47. Europe Contour Brush Revenue by Country (2019-2024) & (\$ Millions)
- Table 48. Europe Contour Brush Revenue Market Share by Country (2019-2024)
- Table 49. Europe Contour Brush Sales by Type (2019-2024) & (K Units)
- Table 50. Europe Contour Brush Sales by Application (2019-2024) & (K Units)
- Table 51. Middle East & Africa Contour Brush Sales by Country (2019-2024) & (K Units)
- Table 52. Middle East & Africa Contour Brush Sales Market Share by Country (2019-2024)
- Table 53. Middle East & Africa Contour Brush Revenue by Country (2019-2024) & (\$ Millions)
- Table 54. Middle East & Africa Contour Brush Revenue Market Share by Country (2019-2024)
- Table 55. Middle East & Africa Contour Brush Sales by Type (2019-2024) & (K Units)
- Table 56. Middle East & Africa Contour Brush Sales by Application (2019-2024) & (K Units)
- Table 57. Key Market Drivers & Growth Opportunities of Contour Brush
- Table 58. Key Market Challenges & Risks of Contour Brush
- Table 59. Key Industry Trends of Contour Brush
- Table 60. Contour Brush Raw Material
- Table 61. Key Suppliers of Raw Materials
- Table 62. Contour Brush Distributors List
- Table 63. Contour Brush Customer List
- Table 64. Global Contour Brush Sales Forecast by Region (2025-2030) & (K Units)
- Table 65. Global Contour Brush Revenue Forecast by Region (2025-2030) & (\$



## millions)

- Table 66. Americas Contour Brush Sales Forecast by Country (2025-2030) & (K Units)
- Table 67. Americas Contour Brush Revenue Forecast by Country (2025-2030) & (\$ millions)
- Table 68. APAC Contour Brush Sales Forecast by Region (2025-2030) & (K Units)
- Table 69. APAC Contour Brush Revenue Forecast by Region (2025-2030) & (\$ millions)
- Table 70. Europe Contour Brush Sales Forecast by Country (2025-2030) & (K Units)
- Table 71. Europe Contour Brush Revenue Forecast by Country (2025-2030) & (\$ millions)
- Table 72. Middle East & Africa Contour Brush Sales Forecast by Country (2025-2030) & (K Units)
- Table 73. Middle East & Africa Contour Brush Revenue Forecast by Country (2025-2030) & (\$ millions)
- Table 74. Global Contour Brush Sales Forecast by Type (2025-2030) & (K Units)
- Table 75. Global Contour Brush Revenue Forecast by Type (2025-2030) & (\$ Millions)
- Table 76. Global Contour Brush Sales Forecast by Application (2025-2030) & (K Units)
- Table 77. Global Contour Brush Revenue Forecast by Application (2025-2030) & (\$ Millions)
- Table 78. L'Or?al (Lancome) Basic Information, Contour Brush Manufacturing Base, Sales Area and Its Competitors
- Table 79. L'Or?al (Lancome) Contour Brush Product Portfolios and Specifications
- Table 80. L'Or?al (Lancome) Contour Brush Sales (K Units), Revenue (\$ Million), Price (US\$/Unit) and Gross Margin (2019-2024)
- Table 81. L'Or?al (Lancome) Main Business
- Table 82. L'Or?al (Lancome) Latest Developments
- Table 83. Dior Basic Information, Contour Brush Manufacturing Base, Sales Area and Its Competitors
- Table 84. Dior Contour Brush Product Portfolios and Specifications
- Table 85. Dior Contour Brush Sales (K Units), Revenue (\$ Million), Price (US\$/Unit) and Gross Margin (2019-2024)
- Table 86. Dior Main Business
- Table 87. Dior Latest Developments
- Table 88. Kering(YSL) Basic Information, Contour Brush Manufacturing Base, Sales Area and Its Competitors
- Table 89. Kering(YSL) Contour Brush Product Portfolios and Specifications
- Table 90. Kering(YSL) Contour Brush Sales (K Units), Revenue (\$ Million), Price (US\$/Unit) and Gross Margin (2019-2024)
- Table 91. Kering(YSL) Main Business
- Table 92. Kering(YSL) Latest Developments



Table 93. Chanel Basic Information, Contour Brush Manufacturing Base, Sales Area and Its Competitors

Table 94. Chanel Contour Brush Product Portfolios and Specifications

Table 95. Chanel Contour Brush Sales (K Units), Revenue (\$ Million), Price (US\$/Unit) and Gross Margin (2019-2024)

Table 96. Chanel Main Business

Table 97. Chanel Latest Developments

Table 98. Estee Lauder Basic Information, Contour Brush Manufacturing Base, Sales Area and Its Competitors

Table 99. Estee Lauder Contour Brush Product Portfolios and Specifications

Table 100. Estee Lauder Contour Brush Sales (K Units), Revenue (\$ Million), Price (US\$/Unit) and Gross Margin (2019-2024)

Table 101. Estee Lauder Main Business

Table 102. Estee Lauder Latest Developments

Table 103. Shiseido Basic Information, Contour Brush Manufacturing Base, Sales Area and Its Competitors

Table 104. Shiseido Contour Brush Product Portfolios and Specifications

Table 105. Shiseido Contour Brush Sales (K Units), Revenue (\$ Million), Price

(US\$/Unit) and Gross Margin (2019-2024)

Table 106. Shiseido Main Business

Table 107. Shiseido Latest Developments

Table 108. Amore Pacific(Etude House) Basic Information, Contour Brush

Manufacturing Base, Sales Area and Its Competitors

Table 109. Amore Pacific(Etude House) Contour Brush Product Portfolios and Specifications

Table 110. Amore Pacific(Etude House) Contour Brush Sales (K Units), Revenue (\$

Million), Price (US\$/Unit) and Gross Margin (2019-2024)

Table 111. Amore Pacific(Etude House) Main Business

Table 112. Amore Pacific(Etude House) Latest Developments

Table 113. Marykay Basic Information, Contour Brush Manufacturing Base, Sales Area and Its Competitors

Table 114. Marykay Contour Brush Product Portfolios and Specifications

Table 115. Marykay Contour Brush Sales (K Units), Revenue (\$ Million), Price

(US\$/Unit) and Gross Margin (2019-2024)

Table 116. Marykay Main Business

Table 117. Marykay Latest Developments



# **List Of Figures**

#### LIST OF FIGURES

- Figure 1. Picture of Contour Brush
- Figure 2. Contour Brush Report Years Considered
- Figure 3. Research Objectives
- Figure 4. Research Methodology
- Figure 5. Research Process and Data Source
- Figure 6. Global Contour Brush Sales Growth Rate 2019-2030 (K Units)
- Figure 7. Global Contour Brush Revenue Growth Rate 2019-2030 (\$ Millions)
- Figure 8. Contour Brush Sales by Region (2019, 2023 & 2030) & (\$ Millions)
- Figure 9. Product Picture of Facial Contour Brush
- Figure 10. Product Picture of Nose Shadow Brush
- Figure 11. Global Contour Brush Sales Market Share by Type in 2023
- Figure 12. Global Contour Brush Revenue Market Share by Type (2019-2024)
- Figure 13. Contour Brush Consumed in The Film and Television Industry
- Figure 14. Global Contour Brush Market: The Film and Television Industry (2019-2024) & (K Units)
- Figure 15. Contour Brush Consumed in Studio
- Figure 16. Global Contour Brush Market: Studio (2019-2024) & (K Units)
- Figure 17. Contour Brush Consumed in Personal
- Figure 18. Global Contour Brush Market: Personal (2019-2024) & (K Units)
- Figure 19. Contour Brush Consumed in Others
- Figure 20. Global Contour Brush Market: Others (2019-2024) & (K Units)
- Figure 21. Global Contour Brush Sales Market Share by Application (2023)
- Figure 22. Global Contour Brush Revenue Market Share by Application in 2023
- Figure 23. Contour Brush Sales Market by Company in 2023 (K Units)
- Figure 24. Global Contour Brush Sales Market Share by Company in 2023
- Figure 25. Contour Brush Revenue Market by Company in 2023 (\$ Million)
- Figure 26. Global Contour Brush Revenue Market Share by Company in 2023
- Figure 27. Global Contour Brush Sales Market Share by Geographic Region (2019-2024)
- Figure 28. Global Contour Brush Revenue Market Share by Geographic Region in 2023
- Figure 29. Americas Contour Brush Sales 2019-2024 (K Units)
- Figure 30. Americas Contour Brush Revenue 2019-2024 (\$ Millions)
- Figure 31. APAC Contour Brush Sales 2019-2024 (K Units)
- Figure 32. APAC Contour Brush Revenue 2019-2024 (\$ Millions)
- Figure 33. Europe Contour Brush Sales 2019-2024 (K Units)



- Figure 34. Europe Contour Brush Revenue 2019-2024 (\$ Millions)
- Figure 35. Middle East & Africa Contour Brush Sales 2019-2024 (K Units)
- Figure 36. Middle East & Africa Contour Brush Revenue 2019-2024 (\$ Millions)
- Figure 37. Americas Contour Brush Sales Market Share by Country in 2023
- Figure 38. Americas Contour Brush Revenue Market Share by Country in 2023
- Figure 39. Americas Contour Brush Sales Market Share by Type (2019-2024)
- Figure 40. Americas Contour Brush Sales Market Share by Application (2019-2024)
- Figure 41. United States Contour Brush Revenue Growth 2019-2024 (\$ Millions)
- Figure 42. Canada Contour Brush Revenue Growth 2019-2024 (\$ Millions)
- Figure 43. Mexico Contour Brush Revenue Growth 2019-2024 (\$ Millions)
- Figure 44. Brazil Contour Brush Revenue Growth 2019-2024 (\$ Millions)
- Figure 45. APAC Contour Brush Sales Market Share by Region in 2023
- Figure 46. APAC Contour Brush Revenue Market Share by Regions in 2023
- Figure 47. APAC Contour Brush Sales Market Share by Type (2019-2024)
- Figure 48. APAC Contour Brush Sales Market Share by Application (2019-2024)
- Figure 49. China Contour Brush Revenue Growth 2019-2024 (\$ Millions)
- Figure 50. Japan Contour Brush Revenue Growth 2019-2024 (\$ Millions)
- Figure 51. South Korea Contour Brush Revenue Growth 2019-2024 (\$ Millions)
- Figure 52. Southeast Asia Contour Brush Revenue Growth 2019-2024 (\$ Millions)
- Figure 53. India Contour Brush Revenue Growth 2019-2024 (\$ Millions)
- Figure 54. Australia Contour Brush Revenue Growth 2019-2024 (\$ Millions)
- Figure 55. China Taiwan Contour Brush Revenue Growth 2019-2024 (\$ Millions)
- Figure 56. Europe Contour Brush Sales Market Share by Country in 2023
- Figure 57. Europe Contour Brush Revenue Market Share by Country in 2023
- Figure 58. Europe Contour Brush Sales Market Share by Type (2019-2024)
- Figure 59. Europe Contour Brush Sales Market Share by Application (2019-2024)
- Figure 60. Germany Contour Brush Revenue Growth 2019-2024 (\$ Millions)
- Figure 61. France Contour Brush Revenue Growth 2019-2024 (\$ Millions)
- Figure 62. UK Contour Brush Revenue Growth 2019-2024 (\$ Millions)
- Figure 63. Italy Contour Brush Revenue Growth 2019-2024 (\$ Millions)
- Figure 64. Russia Contour Brush Revenue Growth 2019-2024 (\$ Millions)
- Figure 65. Middle East & Africa Contour Brush Sales Market Share by Country in 2023
- Figure 66. Middle East & Africa Contour Brush Revenue Market Share by Country in 2023
- Figure 67. Middle East & Africa Contour Brush Sales Market Share by Type (2019-2024)
- Figure 68. Middle East & Africa Contour Brush Sales Market Share by Application (2019-2024)
- Figure 69. Egypt Contour Brush Revenue Growth 2019-2024 (\$ Millions)



- Figure 70. South Africa Contour Brush Revenue Growth 2019-2024 (\$ Millions)
- Figure 71. Israel Contour Brush Revenue Growth 2019-2024 (\$ Millions)
- Figure 72. Turkey Contour Brush Revenue Growth 2019-2024 (\$ Millions)
- Figure 73. GCC Country Contour Brush Revenue Growth 2019-2024 (\$ Millions)
- Figure 74. Manufacturing Cost Structure Analysis of Contour Brush in 2023
- Figure 75. Manufacturing Process Analysis of Contour Brush
- Figure 76. Industry Chain Structure of Contour Brush
- Figure 77. Channels of Distribution
- Figure 78. Global Contour Brush Sales Market Forecast by Region (2025-2030)
- Figure 79. Global Contour Brush Revenue Market Share Forecast by Region (2025-2030)
- Figure 80. Global Contour Brush Sales Market Share Forecast by Type (2025-2030)
- Figure 81. Global Contour Brush Revenue Market Share Forecast by Type (2025-2030)
- Figure 82. Global Contour Brush Sales Market Share Forecast by Application (2025-2030)
- Figure 83. Global Contour Brush Revenue Market Share Forecast by Application (2025-2030)



## I would like to order

Product name: Global Contour Brush Market Growth 2024-2030

Product link: https://marketpublishers.com/r/G44809541CEAEN.html

Price: US\$ 3,660.00 (Single User License / Electronic Delivery)

If you want to order Corporate License or Hard Copy, please, contact our Customer

Service:

info@marketpublishers.com

# **Payment**

First name:

To pay by Credit Card (Visa, MasterCard, American Express, PayPal), please, click button on product page <a href="https://marketpublishers.com/r/G44809541CEAEN.html">https://marketpublishers.com/r/G44809541CEAEN.html</a>

To pay by Wire Transfer, please, fill in your contact details in the form below:

Last name:	
Email:	
Company:	
Address:	
City:	
Zip code:	
Country:	
Tel:	
Fax:	
Your message:	
	**All fields are required
	Custumer signature

Please, note that by ordering from marketpublishers.com you are agreeing to our Terms & Conditions at <a href="https://marketpublishers.com/docs/terms.html">https://marketpublishers.com/docs/terms.html</a>

To place an order via fax simply print this form, fill in the information below and fax the completed form to +44 20 7900 3970