

Global Construction Adhesive Market Growth 2024-2030

https://marketpublishers.com/r/G640F06FB9AEN.html

Date: January 2024

Pages: 159

Price: US\$ 3,660.00 (Single User License)

ID: G640F06FB9AEN

Abstracts

The report requires updating with new data and is sent in 48 hours after order is placed.

According to our LPI (LP Information) latest study, the global Construction Adhesive market size was valued at US\$ 6020.1 million in 2023. With growing demand in downstream market, the Construction Adhesive is forecast to a readjusted size of US\$ 7836.1 million by 2030 with a CAGR of 3.8% during review period.

The research report highlights the growth potential of the global Construction Adhesive market. Construction Adhesive are expected to show stable growth in the future market. However, product differentiation, reducing costs, and supply chain optimization remain crucial for the widespread adoption of Construction Adhesive. Market players need to invest in research and development, forge strategic partnerships, and align their offerings with evolving consumer preferences to capitalize on the immense opportunities presented by the Construction Adhesive market.

An adhesive is any substance applied to the surfaces of materials that binds them together and resists separation. Construction Adhesives are used to bond or repair two items in the home & construction site, replacing traditional adhesives such as contact cements and wood glues, and traditional physical fixings such as nails and screws. Construction Adhesives are available in drywall, subfloor, roofing

resilient flooring, other.

Henkel, H.B. Fuller, Sika, DOW CORNING, Bostik, LORD Corp., Wacker Chemie AG, ITW, 3M, Huntsman, ThreeBond, Avery Dennison, Ashland, Franklin International, Momentive, Dymax, Dap, Permabond, Beijing Comens, Chengdu Guibao and Huitian



are the key players of Construction Adhesive, with about 88% market shares.

Key Features:

The report on Construction Adhesive market reflects various aspects and provide valuable insights into the industry.

Market Size and Growth: The research report provide an overview of the current size and growth of the Construction Adhesive market. It may include historical data, market segmentation by Type (e.g., Acrylic, Polyurethane), and regional breakdowns.

Market Drivers and Challenges: The report can identify and analyse the factors driving the growth of the Construction Adhesive market, such as government regulations, environmental concerns, technological advancements, and changing consumer preferences. It can also highlight the challenges faced by the industry, including infrastructure limitations, range anxiety, and high upfront costs.

Competitive Landscape: The research report provides analysis of the competitive landscape within the Construction Adhesive market. It includes profiles of key players, their market share, strategies, and product offerings. The report can also highlight emerging players and their potential impact on the market.

Technological Developments: The research report can delve into the latest technological developments in the Construction Adhesive industry. This include advancements in Construction Adhesive technology, Construction Adhesive new entrants, Construction Adhesive new investment, and other innovations that are shaping the future of Construction Adhesive.

Downstream Procumbent Preference: The report can shed light on customer procumbent behaviour and adoption trends in the Construction Adhesive market. It includes factors influencing customer 'purchasing decisions, preferences for Construction Adhesive product.

Government Policies and Incentives: The research report analyse the impact of government policies and incentives on the Construction Adhesive market. This may include an assessment of regulatory frameworks, subsidies, tax incentives, and other measures aimed at promoting Construction Adhesive market. The report also evaluates the effectiveness of these policies in driving market growth.



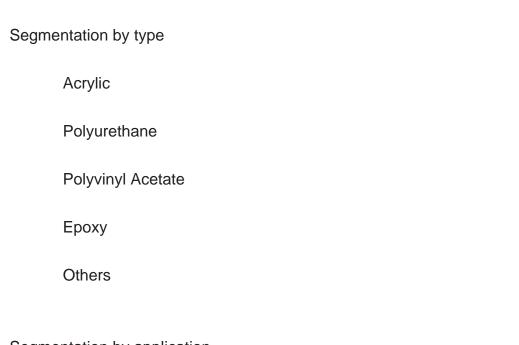
Environmental Impact and Sustainability: The research report assess the environmental impact and sustainability aspects of the Construction Adhesive market.

Market Forecasts and Future Outlook: Based on the analysis conducted, the research report provide market forecasts and outlook for the Construction Adhesive industry. This includes projections of market size, growth rates, regional trends, and predictions on technological advancements and policy developments.

Recommendations and Opportunities: The report conclude with recommendations for industry stakeholders, policymakers, and investors. It highlights potential opportunities for market players to capitalize on emerging trends, overcome challenges, and contribute to the growth and development of the Construction Adhesive market.

Market Segmentation:

Construction Adhesive market is split by Type and by Application. For the period 2019-2030, the growth among segments provides accurate calculations and forecasts for consumption value by Type, and by Application in terms of volume and value.



Segmentation by application

Residential

Commercial

Industrial

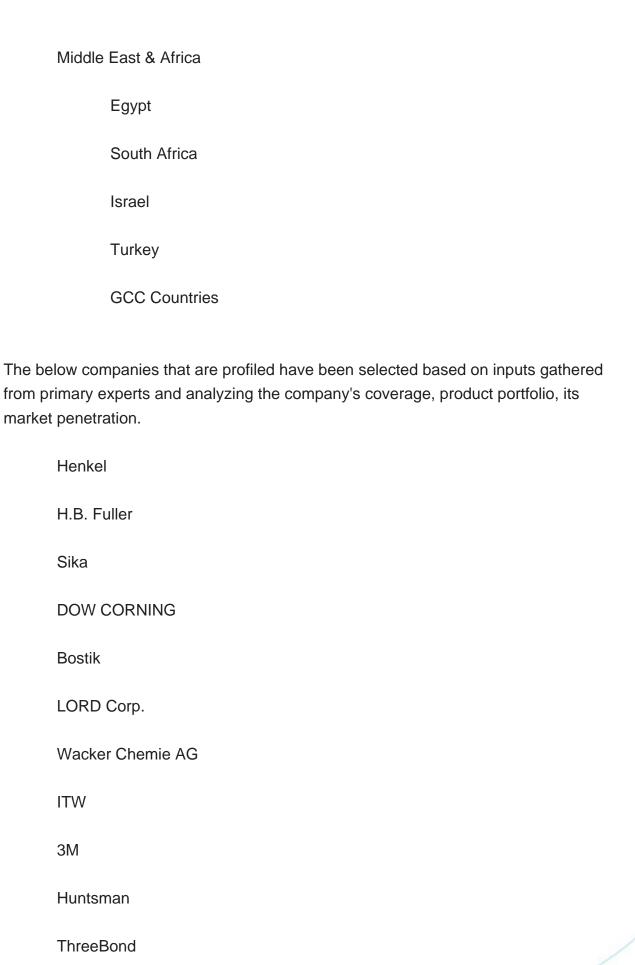


This report also splits the market by region:

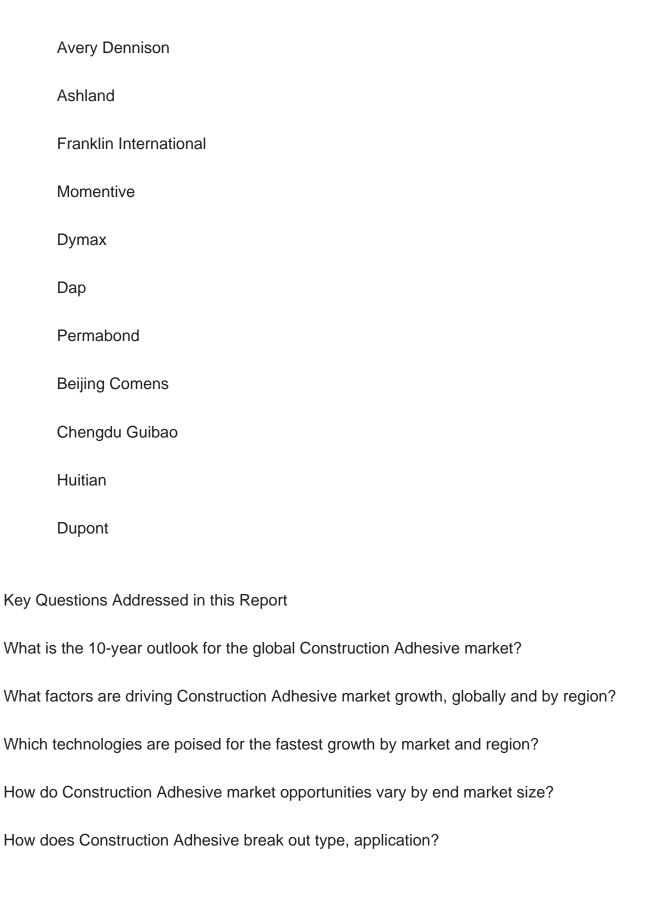
eport also splits the market by region:		
Americas		
	United States	
	Canada	
	Mexico	
	Brazil	
APAC		
	China	
	Japan	
	Korea	
	Southeast Asia	
	India	
	Australia	
Europe		
	Germany	
	France	
	UK	
	Italy	
	Б	

Russia











Contents

1 SCOPE OF THE REPORT

- 1.1 Market Introduction
- 1.2 Years Considered
- 1.3 Research Objectives
- 1.4 Market Research Methodology
- 1.5 Research Process and Data Source
- 1.6 Economic Indicators
- 1.7 Currency Considered
- 1.8 Market Estimation Caveats

2 EXECUTIVE SUMMARY

- 2.1 World Market Overview
 - 2.1.1 Global Construction Adhesive Annual Sales 2019-2030
- 2.1.2 World Current & Future Analysis for Construction Adhesive by Geographic Region, 2019, 2023 & 2030
- 2.1.3 World Current & Future Analysis for Construction Adhesive by Country/Region, 2019, 2023 & 2030
- 2.2 Construction Adhesive Segment by Type
 - 2.2.1 Acrylic
 - 2.2.2 Polyurethane
 - 2.2.3 Polyvinyl Acetate
 - 2.2.4 Epoxy
 - 2.2.5 Others
- 2.3 Construction Adhesive Sales by Type
 - 2.3.1 Global Construction Adhesive Sales Market Share by Type (2019-2024)
 - 2.3.2 Global Construction Adhesive Revenue and Market Share by Type (2019-2024)
 - 2.3.3 Global Construction Adhesive Sale Price by Type (2019-2024)
- 2.4 Construction Adhesive Segment by Application
 - 2.4.1 Residential
 - 2.4.2 Commercial
 - 2.4.3 Industrial
- 2.5 Construction Adhesive Sales by Application
 - 2.5.1 Global Construction Adhesive Sale Market Share by Application (2019-2024)
- 2.5.2 Global Construction Adhesive Revenue and Market Share by Application (2019-2024)



2.5.3 Global Construction Adhesive Sale Price by Application (2019-2024)

3 GLOBAL CONSTRUCTION ADHESIVE BY COMPANY

- 3.1 Global Construction Adhesive Breakdown Data by Company
- 3.1.1 Global Construction Adhesive Annual Sales by Company (2019-2024)
- 3.1.2 Global Construction Adhesive Sales Market Share by Company (2019-2024)
- 3.2 Global Construction Adhesive Annual Revenue by Company (2019-2024)
 - 3.2.1 Global Construction Adhesive Revenue by Company (2019-2024)
- 3.2.2 Global Construction Adhesive Revenue Market Share by Company (2019-2024)
- 3.3 Global Construction Adhesive Sale Price by Company
- 3.4 Key Manufacturers Construction Adhesive Producing Area Distribution, Sales Area, Product Type
 - 3.4.1 Key Manufacturers Construction Adhesive Product Location Distribution
 - 3.4.2 Players Construction Adhesive Products Offered
- 3.5 Market Concentration Rate Analysis
 - 3.5.1 Competition Landscape Analysis
 - 3.5.2 Concentration Ratio (CR3, CR5 and CR10) & (2019-2024)
- 3.6 New Products and Potential Entrants
- 3.7 Mergers & Acquisitions, Expansion

4 WORLD HISTORIC REVIEW FOR CONSTRUCTION ADHESIVE BY GEOGRAPHIC REGION

- 4.1 World Historic Construction Adhesive Market Size by Geographic Region (2019-2024)
 - 4.1.1 Global Construction Adhesive Annual Sales by Geographic Region (2019-2024)
- 4.1.2 Global Construction Adhesive Annual Revenue by Geographic Region (2019-2024)
- 4.2 World Historic Construction Adhesive Market Size by Country/Region (2019-2024)
- 4.2.1 Global Construction Adhesive Annual Sales by Country/Region (2019-2024)
- 4.2.2 Global Construction Adhesive Annual Revenue by Country/Region (2019-2024)
- 4.3 Americas Construction Adhesive Sales Growth
- 4.4 APAC Construction Adhesive Sales Growth
- 4.5 Europe Construction Adhesive Sales Growth
- 4.6 Middle East & Africa Construction Adhesive Sales Growth

5 AMERICAS



- 5.1 Americas Construction Adhesive Sales by Country
 - 5.1.1 Americas Construction Adhesive Sales by Country (2019-2024)
 - 5.1.2 Americas Construction Adhesive Revenue by Country (2019-2024)
- 5.2 Americas Construction Adhesive Sales by Type
- 5.3 Americas Construction Adhesive Sales by Application
- 5.4 United States
- 5.5 Canada
- 5.6 Mexico
- 5.7 Brazil

6 APAC

- 6.1 APAC Construction Adhesive Sales by Region
 - 6.1.1 APAC Construction Adhesive Sales by Region (2019-2024)
 - 6.1.2 APAC Construction Adhesive Revenue by Region (2019-2024)
- 6.2 APAC Construction Adhesive Sales by Type
- 6.3 APAC Construction Adhesive Sales by Application
- 6.4 China
- 6.5 Japan
- 6.6 South Korea
- 6.7 Southeast Asia
- 6.8 India
- 6.9 Australia
- 6.10 China Taiwan

7 EUROPE

- 7.1 Europe Construction Adhesive by Country
 - 7.1.1 Europe Construction Adhesive Sales by Country (2019-2024)
 - 7.1.2 Europe Construction Adhesive Revenue by Country (2019-2024)
- 7.2 Europe Construction Adhesive Sales by Type
- 7.3 Europe Construction Adhesive Sales by Application
- 7.4 Germany
- 7.5 France
- 7.6 UK
- 7.7 Italy
- 7.8 Russia

8 MIDDLE EAST & AFRICA



- 8.1 Middle East & Africa Construction Adhesive by Country
 - 8.1.1 Middle East & Africa Construction Adhesive Sales by Country (2019-2024)
 - 8.1.2 Middle East & Africa Construction Adhesive Revenue by Country (2019-2024)
- 8.2 Middle East & Africa Construction Adhesive Sales by Type
- 8.3 Middle East & Africa Construction Adhesive Sales by Application
- 8.4 Egypt
- 8.5 South Africa
- 8.6 Israel
- 8.7 Turkey
- 8.8 GCC Countries

9 MARKET DRIVERS, CHALLENGES AND TRENDS

- 9.1 Market Drivers & Growth Opportunities
- 9.2 Market Challenges & Risks
- 9.3 Industry Trends

10 MANUFACTURING COST STRUCTURE ANALYSIS

- 10.1 Raw Material and Suppliers
- 10.2 Manufacturing Cost Structure Analysis of Construction Adhesive
- 10.3 Manufacturing Process Analysis of Construction Adhesive
- 10.4 Industry Chain Structure of Construction Adhesive

11 MARKETING, DISTRIBUTORS AND CUSTOMER

- 11.1 Sales Channel
 - 11.1.1 Direct Channels
 - 11.1.2 Indirect Channels
- 11.2 Construction Adhesive Distributors
- 11.3 Construction Adhesive Customer

12 WORLD FORECAST REVIEW FOR CONSTRUCTION ADHESIVE BY GEOGRAPHIC REGION

- 12.1 Global Construction Adhesive Market Size Forecast by Region
- 12.1.1 Global Construction Adhesive Forecast by Region (2025-2030)
- 12.1.2 Global Construction Adhesive Annual Revenue Forecast by Region



(2025-2030)

- 12.2 Americas Forecast by Country
- 12.3 APAC Forecast by Region
- 12.4 Europe Forecast by Country
- 12.5 Middle East & Africa Forecast by Country
- 12.6 Global Construction Adhesive Forecast by Type
- 12.7 Global Construction Adhesive Forecast by Application

13 KEY PLAYERS ANALYSIS

13.1 Henkel

- 13.1.1 Henkel Company Information
- 13.1.2 Henkel Construction Adhesive Product Portfolios and Specifications
- 13.1.3 Henkel Construction Adhesive Sales, Revenue, Price and Gross Margin (2019-2024)
 - 13.1.4 Henkel Main Business Overview
 - 13.1.5 Henkel Latest Developments
- 13.2 H.B. Fuller
 - 13.2.1 H.B. Fuller Company Information
 - 13.2.2 H.B. Fuller Construction Adhesive Product Portfolios and Specifications
- 13.2.3 H.B. Fuller Construction Adhesive Sales, Revenue, Price and Gross Margin (2019-2024)
 - 13.2.4 H.B. Fuller Main Business Overview
 - 13.2.5 H.B. Fuller Latest Developments
- 13.3 Sika
 - 13.3.1 Sika Company Information
 - 13.3.2 Sika Construction Adhesive Product Portfolios and Specifications
- 13.3.3 Sika Construction Adhesive Sales, Revenue, Price and Gross Margin (2019-2024)
 - 13.3.4 Sika Main Business Overview
 - 13.3.5 Sika Latest Developments
- 13.4 DOW CORNING
 - 13.4.1 DOW CORNING Company Information
 - 13.4.2 DOW CORNING Construction Adhesive Product Portfolios and Specifications
- 13.4.3 DOW CORNING Construction Adhesive Sales, Revenue, Price and Gross

Margin (2019-2024)

- 13.4.4 DOW CORNING Main Business Overview
- 13.4.5 DOW CORNING Latest Developments
- 13.5 Bostik



- 13.5.1 Bostik Company Information
- 13.5.2 Bostik Construction Adhesive Product Portfolios and Specifications
- 13.5.3 Bostik Construction Adhesive Sales, Revenue, Price and Gross Margin (2019-2024)
 - 13.5.4 Bostik Main Business Overview
 - 13.5.5 Bostik Latest Developments
- 13.6 LORD Corp.
 - 13.6.1 LORD Corp. Company Information
 - 13.6.2 LORD Corp. Construction Adhesive Product Portfolios and Specifications
- 13.6.3 LORD Corp. Construction Adhesive Sales, Revenue, Price and Gross Margin (2019-2024)
 - 13.6.4 LORD Corp. Main Business Overview
 - 13.6.5 LORD Corp. Latest Developments
- 13.7 Wacker Chemie AG
 - 13.7.1 Wacker Chemie AG Company Information
- 13.7.2 Wacker Chemie AG Construction Adhesive Product Portfolios and Specifications
- 13.7.3 Wacker Chemie AG Construction Adhesive Sales, Revenue, Price and Gross Margin (2019-2024)
 - 13.7.4 Wacker Chemie AG Main Business Overview
 - 13.7.5 Wacker Chemie AG Latest Developments
- 13.8 ITW
 - 13.8.1 ITW Company Information
 - 13.8.2 ITW Construction Adhesive Product Portfolios and Specifications
- 13.8.3 ITW Construction Adhesive Sales, Revenue, Price and Gross Margin (2019-2024)
 - 13.8.4 ITW Main Business Overview
 - 13.8.5 ITW Latest Developments
- 13.9 3M
 - 13.9.1 3M Company Information
 - 13.9.2 3M Construction Adhesive Product Portfolios and Specifications
- 13.9.3 3M Construction Adhesive Sales, Revenue, Price and Gross Margin (2019-2024)
 - 13.9.4 3M Main Business Overview
 - 13.9.5 3M Latest Developments
- 13.10 Huntsman
 - 13.10.1 Huntsman Company Information
- 13.10.2 Huntsman Construction Adhesive Product Portfolios and Specifications
- 13.10.3 Huntsman Construction Adhesive Sales, Revenue, Price and Gross Margin



(2019-2024)

- 13.10.4 Huntsman Main Business Overview
- 13.10.5 Huntsman Latest Developments
- 13.11 ThreeBond
 - 13.11.1 ThreeBond Company Information
 - 13.11.2 ThreeBond Construction Adhesive Product Portfolios and Specifications
- 13.11.3 ThreeBond Construction Adhesive Sales, Revenue, Price and Gross Margin (2019-2024)
 - 13.11.4 ThreeBond Main Business Overview
 - 13.11.5 ThreeBond Latest Developments
- 13.12 Avery Dennison
 - 13.12.1 Avery Dennison Company Information
 - 13.12.2 Avery Dennison Construction Adhesive Product Portfolios and Specifications
- 13.12.3 Avery Dennison Construction Adhesive Sales, Revenue, Price and Gross Margin (2019-2024)
 - 13.12.4 Avery Dennison Main Business Overview
 - 13.12.5 Avery Dennison Latest Developments
- 13.13 Ashland
 - 13.13.1 Ashland Company Information
 - 13.13.2 Ashland Construction Adhesive Product Portfolios and Specifications
- 13.13.3 Ashland Construction Adhesive Sales, Revenue, Price and Gross Margin (2019-2024)
 - 13.13.4 Ashland Main Business Overview
 - 13.13.5 Ashland Latest Developments
- 13.14 Franklin International
 - 13.14.1 Franklin International Company Information
- 13.14.2 Franklin International Construction Adhesive Product Portfolios and Specifications
- 13.14.3 Franklin International Construction Adhesive Sales, Revenue, Price and Gross Margin (2019-2024)
 - 13.14.4 Franklin International Main Business Overview
 - 13.14.5 Franklin International Latest Developments
- 13.15 Momentive
 - 13.15.1 Momentive Company Information
 - 13.15.2 Momentive Construction Adhesive Product Portfolios and Specifications
- 13.15.3 Momentive Construction Adhesive Sales, Revenue, Price and Gross Margin (2019-2024)
 - 13.15.4 Momentive Main Business Overview
 - 13.15.5 Momentive Latest Developments



- 13.16 Dymax
 - 13.16.1 Dymax Company Information
 - 13.16.2 Dymax Construction Adhesive Product Portfolios and Specifications
- 13.16.3 Dymax Construction Adhesive Sales, Revenue, Price and Gross Margin (2019-2024)
 - 13.16.4 Dymax Main Business Overview
- 13.16.5 Dymax Latest Developments
- 13.17 Dap
 - 13.17.1 Dap Company Information
 - 13.17.2 Dap Construction Adhesive Product Portfolios and Specifications
- 13.17.3 Dap Construction Adhesive Sales, Revenue, Price and Gross Margin (2019-2024)
 - 13.17.4 Dap Main Business Overview
 - 13.17.5 Dap Latest Developments
- 13.18 Permabond
 - 13.18.1 Permabond Company Information
 - 13.18.2 Permabond Construction Adhesive Product Portfolios and Specifications
- 13.18.3 Permabond Construction Adhesive Sales, Revenue, Price and Gross Margin (2019-2024)
 - 13.18.4 Permabond Main Business Overview
 - 13.18.5 Permabond Latest Developments
- 13.19 Beijing Comens
 - 13.19.1 Beijing Comens Company Information
 - 13.19.2 Beijing Comens Construction Adhesive Product Portfolios and Specifications
- 13.19.3 Beijing Comens Construction Adhesive Sales, Revenue, Price and Gross Margin (2019-2024)
 - 13.19.4 Beijing Comens Main Business Overview
 - 13.19.5 Beijing Comens Latest Developments
- 13.20 Chengdu Guibao
 - 13.20.1 Chengdu Guibao Company Information
 - 13.20.2 Chengdu Guibao Construction Adhesive Product Portfolios and Specifications
- 13.20.3 Chengdu Guibao Construction Adhesive Sales, Revenue, Price and Gross Margin (2019-2024)
 - 13.20.4 Chengdu Guibao Main Business Overview
 - 13.20.5 Chengdu Guibao Latest Developments
- 13.21 Huitian
- 13.21.1 Huitian Company Information
- 13.21.2 Huitian Construction Adhesive Product Portfolios and Specifications
- 13.21.3 Huitian Construction Adhesive Sales, Revenue, Price and Gross Margin



(2019-2024)

- 13.21.4 Huitian Main Business Overview
- 13.21.5 Huitian Latest Developments
- 13.22 Dupont
 - 13.22.1 Dupont Company Information
 - 13.22.2 Dupont Construction Adhesive Product Portfolios and Specifications
- 13.22.3 Dupont Construction Adhesive Sales, Revenue, Price and Gross Margin (2019-2024)
 - 13.22.4 Dupont Main Business Overview
 - 13.22.5 Dupont Latest Developments

14 RESEARCH FINDINGS AND CONCLUSION



List Of Tables

LIST OF TABLES

- Table 1. Construction Adhesive Annual Sales CAGR by Geographic Region (2019,
- 2023 & 2030) & (\$ millions)
- Table 2. Construction Adhesive Annual Sales CAGR by Country/Region (2019, 2023 &
- 2030) & (\$ millions)
- Table 3. Major Players of Acrylic
- Table 4. Major Players of Polyurethane
- Table 5. Major Players of Polyvinyl Acetate
- Table 6. Major Players of Epoxy
- Table 7. Major Players of Others
- Table 8. Global Construction Adhesive Sales by Type (2019-2024) & (K MT)
- Table 9. Global Construction Adhesive Sales Market Share by Type (2019-2024)
- Table 10. Global Construction Adhesive Revenue by Type (2019-2024) & (\$ million)
- Table 11. Global Construction Adhesive Revenue Market Share by Type (2019-2024)
- Table 12. Global Construction Adhesive Sale Price by Type (2019-2024) & (USD/MT)
- Table 13. Global Construction Adhesive Sales by Application (2019-2024) & (K MT)
- Table 14. Global Construction Adhesive Sales Market Share by Application (2019-2024)
- Table 15. Global Construction Adhesive Revenue by Application (2019-2024)
- Table 16. Global Construction Adhesive Revenue Market Share by Application (2019-2024)
- Table 17. Global Construction Adhesive Sale Price by Application (2019-2024) & (USD/MT)
- Table 18. Global Construction Adhesive Sales by Company (2019-2024) & (K MT)
- Table 19. Global Construction Adhesive Sales Market Share by Company (2019-2024)
- Table 20. Global Construction Adhesive Revenue by Company (2019-2024) (\$ Millions)
- Table 21. Global Construction Adhesive Revenue Market Share by Company (2019-2024)
- Table 22. Global Construction Adhesive Sale Price by Company (2019-2024) & (USD/MT)
- Table 23. Key Manufacturers Construction Adhesive Producing Area Distribution and Sales Area
- Table 24. Players Construction Adhesive Products Offered
- Table 25. Construction Adhesive Concentration Ratio (CR3, CR5 and CR10) & (2019-2024)
- Table 26. New Products and Potential Entrants
- Table 27. Mergers & Acquisitions, Expansion



- Table 28. Global Construction Adhesive Sales by Geographic Region (2019-2024) & (K MT)
- Table 29. Global Construction Adhesive Sales Market Share Geographic Region (2019-2024)
- Table 30. Global Construction Adhesive Revenue by Geographic Region (2019-2024) & (\$ millions)
- Table 31. Global Construction Adhesive Revenue Market Share by Geographic Region (2019-2024)
- Table 32. Global Construction Adhesive Sales by Country/Region (2019-2024) & (K MT)
- Table 33. Global Construction Adhesive Sales Market Share by Country/Region (2019-2024)
- Table 34. Global Construction Adhesive Revenue by Country/Region (2019-2024) & (\$ millions)
- Table 35. Global Construction Adhesive Revenue Market Share by Country/Region (2019-2024)
- Table 36. Americas Construction Adhesive Sales by Country (2019-2024) & (K MT)
- Table 37. Americas Construction Adhesive Sales Market Share by Country (2019-2024)
- Table 38. Americas Construction Adhesive Revenue by Country (2019-2024) & (\$ Millions)
- Table 39. Americas Construction Adhesive Revenue Market Share by Country (2019-2024)
- Table 40. Americas Construction Adhesive Sales by Type (2019-2024) & (K MT)
- Table 41. Americas Construction Adhesive Sales by Application (2019-2024) & (K MT)
- Table 42. APAC Construction Adhesive Sales by Region (2019-2024) & (K MT)
- Table 43. APAC Construction Adhesive Sales Market Share by Region (2019-2024)
- Table 44. APAC Construction Adhesive Revenue by Region (2019-2024) & (\$ Millions)
- Table 45. APAC Construction Adhesive Revenue Market Share by Region (2019-2024)
- Table 46. APAC Construction Adhesive Sales by Type (2019-2024) & (K MT)
- Table 47. APAC Construction Adhesive Sales by Application (2019-2024) & (K MT)
- Table 48. Europe Construction Adhesive Sales by Country (2019-2024) & (K MT)
- Table 49. Europe Construction Adhesive Sales Market Share by Country (2019-2024)
- Table 50. Europe Construction Adhesive Revenue by Country (2019-2024) & (\$ Millions)
- Table 51. Europe Construction Adhesive Revenue Market Share by Country (2019-2024)
- Table 52. Europe Construction Adhesive Sales by Type (2019-2024) & (K MT)
- Table 53. Europe Construction Adhesive Sales by Application (2019-2024) & (K MT)
- Table 54. Middle East & Africa Construction Adhesive Sales by Country (2019-2024) & (K MT)



- Table 55. Middle East & Africa Construction Adhesive Sales Market Share by Country (2019-2024)
- Table 56. Middle East & Africa Construction Adhesive Revenue by Country (2019-2024) & (\$ Millions)
- Table 57. Middle East & Africa Construction Adhesive Revenue Market Share by Country (2019-2024)
- Table 58. Middle East & Africa Construction Adhesive Sales by Type (2019-2024) & (K MT)
- Table 59. Middle East & Africa Construction Adhesive Sales by Application (2019-2024) & (K MT)
- Table 60. Key Market Drivers & Growth Opportunities of Construction Adhesive
- Table 61. Key Market Challenges & Risks of Construction Adhesive
- Table 62. Key Industry Trends of Construction Adhesive
- Table 63. Construction Adhesive Raw Material
- Table 64. Key Suppliers of Raw Materials
- Table 65. Construction Adhesive Distributors List
- Table 66. Construction Adhesive Customer List
- Table 67. Global Construction Adhesive Sales Forecast by Region (2025-2030) & (K MT)
- Table 68. Global Construction Adhesive Revenue Forecast by Region (2025-2030) & (\$ millions)
- Table 69. Americas Construction Adhesive Sales Forecast by Country (2025-2030) & (K MT)
- Table 70. Americas Construction Adhesive Revenue Forecast by Country (2025-2030) & (\$ millions)
- Table 71. APAC Construction Adhesive Sales Forecast by Region (2025-2030) & (K MT)
- Table 72. APAC Construction Adhesive Revenue Forecast by Region (2025-2030) & (\$ millions)
- Table 73. Europe Construction Adhesive Sales Forecast by Country (2025-2030) & (K MT)
- Table 74. Europe Construction Adhesive Revenue Forecast by Country (2025-2030) & (\$ millions)
- Table 75. Middle East & Africa Construction Adhesive Sales Forecast by Country (2025-2030) & (K MT)
- Table 76. Middle East & Africa Construction Adhesive Revenue Forecast by Country (2025-2030) & (\$ millions)
- Table 77. Global Construction Adhesive Sales Forecast by Type (2025-2030) & (K MT)
- Table 78. Global Construction Adhesive Revenue Forecast by Type (2025-2030) & (\$



Millions)

Table 79. Global Construction Adhesive Sales Forecast by Application (2025-2030) & (K MT)

Table 80. Global Construction Adhesive Revenue Forecast by Application (2025-2030) & (\$ Millions)

Table 81. Henkel Basic Information, Construction Adhesive Manufacturing Base, Sales Area and Its Competitors

Table 82. Henkel Construction Adhesive Product Portfolios and Specifications

Table 83. Henkel Construction Adhesive Sales (K MT), Revenue (\$ Million), Price (USD/MT) and Gross Margin (2019-2024)

Table 84. Henkel Main Business

Table 85. Henkel Latest Developments

Table 86. H.B. Fuller Basic Information, Construction Adhesive Manufacturing Base, Sales Area and Its Competitors

Table 87. H.B. Fuller Construction Adhesive Product Portfolios and Specifications

Table 88. H.B. Fuller Construction Adhesive Sales (K MT), Revenue (\$ Million), Price (USD/MT) and Gross Margin (2019-2024)

Table 89. H.B. Fuller Main Business

Table 90. H.B. Fuller Latest Developments

Table 91. Sika Basic Information, Construction Adhesive Manufacturing Base, Sales Area and Its Competitors

Table 92. Sika Construction Adhesive Product Portfolios and Specifications

Table 93. Sika Construction Adhesive Sales (K MT), Revenue (\$ Million), Price (USD/MT) and Gross Margin (2019-2024)

Table 94. Sika Main Business

Table 95. Sika Latest Developments

Table 96. DOW CORNING Basic Information, Construction Adhesive Manufacturing

Base, Sales Area and Its Competitors

Table 97. DOW CORNING Construction Adhesive Product Portfolios and Specifications

Table 98. DOW CORNING Construction Adhesive Sales (K MT), Revenue (\$ Million),

Price (USD/MT) and Gross Margin (2019-2024)

Table 99. DOW CORNING Main Business

Table 100. DOW CORNING Latest Developments

Table 101. Bostik Basic Information, Construction Adhesive Manufacturing Base, Sales Area and Its Competitors

Table 102. Bostik Construction Adhesive Product Portfolios and Specifications

Table 103. Bostik Construction Adhesive Sales (K MT), Revenue (\$ Million), Price

(USD/MT) and Gross Margin (2019-2024)

Table 104. Bostik Main Business



Table 105. Bostik Latest Developments

Table 106. LORD Corp. Basic Information, Construction Adhesive Manufacturing Base,

Sales Area and Its Competitors

Table 107. LORD Corp. Construction Adhesive Product Portfolios and Specifications

Table 108. LORD Corp. Construction Adhesive Sales (K MT), Revenue (\$ Million), Price

(USD/MT) and Gross Margin (2019-2024)

Table 109. LORD Corp. Main Business

Table 110. LORD Corp. Latest Developments

Table 111. Wacker Chemie AG Basic Information, Construction Adhesive

Manufacturing Base, Sales Area and Its Competitors

Table 112. Wacker Chemie AG Construction Adhesive Product Portfolios and

Specifications

Table 113. Wacker Chemie AG Construction Adhesive Sales (K MT), Revenue (\$

Million), Price (USD/MT) and Gross Margin (2019-2024)

Table 114. Wacker Chemie AG Main Business

Table 115. Wacker Chemie AG Latest Developments

Table 116. ITW Basic Information, Construction Adhesive Manufacturing Base, Sales

Area and Its Competitors

Table 117. ITW Construction Adhesive Product Portfolios and Specifications

Table 118. ITW Construction Adhesive Sales (K MT), Revenue (\$ Million), Price

(USD/MT) and Gross Margin (2019-2024)

Table 119. ITW Main Business

Table 120. ITW Latest Developments

Table 121. 3M Basic Information, Construction Adhesive Manufacturing Base, Sales

Area and Its Competitors

Table 122. 3M Construction Adhesive Product Portfolios and Specifications

Table 123. 3M Construction Adhesive Sales (K MT), Revenue (\$ Million), Price

(USD/MT) and Gross Margin (2019-2024)

Table 124. 3M Main Business

Table 125. 3M Latest Developments

Table 126. Huntsman Basic Information, Construction Adhesive Manufacturing Base,

Sales Area and Its Competitors

Table 127. Huntsman Construction Adhesive Product Portfolios and Specifications

Table 128. Huntsman Construction Adhesive Sales (K MT), Revenue (\$ Million), Price

(USD/MT) and Gross Margin (2019-2024)

Table 129. Huntsman Main Business

Table 130. Huntsman Latest Developments

Table 131. ThreeBond Basic Information, Construction Adhesive Manufacturing Base,

Sales Area and Its Competitors



Table 132. ThreeBond Construction Adhesive Product Portfolios and Specifications

Table 133. ThreeBond Construction Adhesive Sales (K MT), Revenue (\$ Million), Price

(USD/MT) and Gross Margin (2019-2024)

Table 134. ThreeBond Main Business

Table 135. ThreeBond Latest Developments

Table 136. Avery Dennison Basic Information, Construction Adhesive Manufacturing

Base, Sales Area and Its Competitors

Table 137. Avery Dennison Construction Adhesive Product Portfolios and Specifications

Table 138. Avery Dennison Construction Adhesive Sales (K MT), Revenue (\$ Million),

Price (USD/MT) and Gross Margin (2019-2024)

Table 139. Avery Dennison Main Business

Table 140. Avery Dennison Latest Developments

Table 141. Ashland Basic Information, Construction Adhesive Manufacturing Base,

Sales Area and Its Competitors

Table 142. Ashland Construction Adhesive Product Portfolios and Specifications

Table 143. Ashland Construction Adhesive Sales (K MT), Revenue (\$ Million), Price

(USD/MT) and Gross Margin (2019-2024)

Table 144. Ashland Main Business

Table 145. Ashland Latest Developments

Table 146. Franklin International Basic Information, Construction Adhesive

Manufacturing Base, Sales Area and Its Competitors

Table 147. Franklin International Construction Adhesive Product Portfolios and

Specifications

Table 148. Franklin International Construction Adhesive Sales (K MT), Revenue (\$

Million), Price (USD/MT) and Gross Margin (2019-2024)

Table 149. Franklin International Main Business

Table 150. Franklin International Latest Developments

Table 151. Momentive Basic Information, Construction Adhesive Manufacturing Base,

Sales Area and Its Competitors

Table 152. Momentive Construction Adhesive Product Portfolios and Specifications

Table 153. Momentive Construction Adhesive Sales (K MT), Revenue (\$ Million), Price

(USD/MT) and Gross Margin (2019-2024)

Table 154. Momentive Main Business

Table 155. Momentive Latest Developments

Table 156. Dymax Basic Information, Construction Adhesive Manufacturing Base, Sales

Area and Its Competitors

Table 157. Dymax Construction Adhesive Product Portfolios and Specifications

Table 158. Dymax Construction Adhesive Sales (K MT), Revenue (\$ Million), Price

(USD/MT) and Gross Margin (2019-2024)



Table 159. Dymax Main Business

Table 160. Dymax Latest Developments

Table 161. Dap Basic Information, Construction Adhesive Manufacturing Base, Sales

Area and Its Competitors

Table 162. Dap Construction Adhesive Product Portfolios and Specifications

Table 163. Dap Construction Adhesive Sales (K MT), Revenue (\$ Million), Price

(USD/MT) and Gross Margin (2019-2024)

Table 164. Dap Main Business

Table 165. Dap Latest Developments

Table 166. Permabond Basic Information, Construction Adhesive Manufacturing Base,

Sales Area and Its Competitors

Table 167. Permabond Construction Adhesive Product Portfolios and Specifications

Table 168. Permabond Construction Adhesive Sales (K MT), Revenue (\$ Million), Price

(USD/MT) and Gross Margin (2019-2024)

Table 169. Permabond Main Business

Table 170. Permabond Latest Developments

Table 171. Beijing Comens Basic Information, Construction Adhesive Manufacturing

Base, Sales Area and Its Competitors

Table 172. Beijing Comens Construction Adhesive Product Portfolios and Specifications

Table 173. Beijing Comens Construction Adhesive Sales (K MT), Revenue (\$ Million),

Price (USD/MT) and Gross Margin (2019-2024)

Table 174. Beijing Comens Main Business

Table 175. Beijing Comens Latest Developments

Table 176. Chengdu Guibao Basic Information, Construction Adhesive Manufacturing

Base, Sales Area and Its Competitors

Table 177. Chengdu Guibao Construction Adhesive Product Portfolios and

Specifications

Table 178. Chengdu Guibao Construction Adhesive Sales (K MT), Revenue (\$ Million),

Price (USD/MT) and Gross Margin (2019-2024)

Table 179. Chengdu Guibao Main Business

Table 180. Chengdu Guibao Latest Developments

Table 181. Huitian Basic Information, Construction Adhesive Manufacturing Base, Sales

Area and Its Competitors

Table 182. Huitian Construction Adhesive Product Portfolios and Specifications

Table 183. Huitian Construction Adhesive Sales (K MT), Revenue (\$ Million), Price

(USD/MT) and Gross Margin (2019-2024)

Table 184. Huitian Main Business

Table 185. Huitian Latest Developments

Table 186. Dupont Basic Information, Construction Adhesive Manufacturing Base,



Sales Area and Its Competitors

Table 187. Dupont Construction Adhesive Product Portfolios and Specifications

Table 188. Dupont Construction Adhesive Sales (K MT), Revenue (\$ Million), Price

(USD/MT) and Gross Margin (2019-2024)

Table 189. Dupont Main Business

Table 190. Dupont Latest Developments



List Of Figures

LIST OF FIGURES

- Figure 1. Picture of Construction Adhesive
- Figure 2. Construction Adhesive Report Years Considered
- Figure 3. Research Objectives
- Figure 4. Research Methodology
- Figure 5. Research Process and Data Source
- Figure 6. Global Construction Adhesive Sales Growth Rate 2019-2030 (K MT)
- Figure 7. Global Construction Adhesive Revenue Growth Rate 2019-2030 (\$ Millions)
- Figure 8. Construction Adhesive Sales by Region (2019, 2023 & 2030) & (\$ Millions)
- Figure 9. Product Picture of Acrylic
- Figure 10. Product Picture of Polyurethane
- Figure 11. Product Picture of Polyvinyl Acetate
- Figure 12. Product Picture of Epoxy
- Figure 13. Product Picture of Others
- Figure 14. Global Construction Adhesive Sales Market Share by Type in 2023
- Figure 15. Global Construction Adhesive Revenue Market Share by Type (2019-2024)
- Figure 16. Construction Adhesive Consumed in Residential
- Figure 17. Global Construction Adhesive Market: Residential (2019-2024) & (K MT)
- Figure 18. Construction Adhesive Consumed in Commercial
- Figure 19. Global Construction Adhesive Market: Commercial (2019-2024) & (K MT)
- Figure 20. Construction Adhesive Consumed in Industrial
- Figure 21. Global Construction Adhesive Market: Industrial (2019-2024) & (K MT)
- Figure 22. Global Construction Adhesive Sales Market Share by Application (2023)
- Figure 23. Global Construction Adhesive Revenue Market Share by Application in 2023
- Figure 24. Construction Adhesive Sales Market by Company in 2023 (K MT)
- Figure 25. Global Construction Adhesive Sales Market Share by Company in 2023
- Figure 26. Construction Adhesive Revenue Market by Company in 2023 (\$ Million)
- Figure 27. Global Construction Adhesive Revenue Market Share by Company in 2023
- Figure 28. Global Construction Adhesive Sales Market Share by Geographic Region (2019-2024)
- Figure 29. Global Construction Adhesive Revenue Market Share by Geographic Region in 2023
- Figure 30. Americas Construction Adhesive Sales 2019-2024 (K MT)
- Figure 31. Americas Construction Adhesive Revenue 2019-2024 (\$ Millions)
- Figure 32. APAC Construction Adhesive Sales 2019-2024 (K MT)
- Figure 33. APAC Construction Adhesive Revenue 2019-2024 (\$ Millions)



- Figure 34. Europe Construction Adhesive Sales 2019-2024 (K MT)
- Figure 35. Europe Construction Adhesive Revenue 2019-2024 (\$ Millions)
- Figure 36. Middle East & Africa Construction Adhesive Sales 2019-2024 (K MT)
- Figure 37. Middle East & Africa Construction Adhesive Revenue 2019-2024 (\$ Millions)
- Figure 38. Americas Construction Adhesive Sales Market Share by Country in 2023
- Figure 39. Americas Construction Adhesive Revenue Market Share by Country in 2023
- Figure 40. Americas Construction Adhesive Sales Market Share by Type (2019-2024)
- Figure 41. Americas Construction Adhesive Sales Market Share by Application (2019-2024)
- Figure 42. United States Construction Adhesive Revenue Growth 2019-2024 (\$ Millions)
- Figure 43. Canada Construction Adhesive Revenue Growth 2019-2024 (\$ Millions)
- Figure 44. Mexico Construction Adhesive Revenue Growth 2019-2024 (\$ Millions)
- Figure 45. Brazil Construction Adhesive Revenue Growth 2019-2024 (\$ Millions)
- Figure 46. APAC Construction Adhesive Sales Market Share by Region in 2023
- Figure 47. APAC Construction Adhesive Revenue Market Share by Regions in 2023
- Figure 48. APAC Construction Adhesive Sales Market Share by Type (2019-2024)
- Figure 49. APAC Construction Adhesive Sales Market Share by Application (2019-2024)
- Figure 50. China Construction Adhesive Revenue Growth 2019-2024 (\$ Millions)
- Figure 51. Japan Construction Adhesive Revenue Growth 2019-2024 (\$ Millions)
- Figure 52. South Korea Construction Adhesive Revenue Growth 2019-2024 (\$ Millions)
- Figure 53. Southeast Asia Construction Adhesive Revenue Growth 2019-2024 (\$ Millions)
- Figure 54. India Construction Adhesive Revenue Growth 2019-2024 (\$ Millions)
- Figure 55. Australia Construction Adhesive Revenue Growth 2019-2024 (\$ Millions)
- Figure 56. China Taiwan Construction Adhesive Revenue Growth 2019-2024 (\$ Millions)
- Figure 57. Europe Construction Adhesive Sales Market Share by Country in 2023
- Figure 58. Europe Construction Adhesive Revenue Market Share by Country in 2023
- Figure 59. Europe Construction Adhesive Sales Market Share by Type (2019-2024)
- Figure 60. Europe Construction Adhesive Sales Market Share by Application (2019-2024)
- Figure 61. Germany Construction Adhesive Revenue Growth 2019-2024 (\$ Millions)
- Figure 62. France Construction Adhesive Revenue Growth 2019-2024 (\$ Millions)
- Figure 63. UK Construction Adhesive Revenue Growth 2019-2024 (\$ Millions)
- Figure 64. Italy Construction Adhesive Revenue Growth 2019-2024 (\$ Millions)
- Figure 65. Russia Construction Adhesive Revenue Growth 2019-2024 (\$ Millions)
- Figure 66. Middle East & Africa Construction Adhesive Sales Market Share by Country



in 2023

Figure 67. Middle East & Africa Construction Adhesive Revenue Market Share by Country in 2023

Figure 68. Middle East & Africa Construction Adhesive Sales Market Share by Type (2019-2024)

Figure 69. Middle East & Africa Construction Adhesive Sales Market Share by Application (2019-2024)

Figure 70. Egypt Construction Adhesive Revenue Growth 2019-2024 (\$ Millions)

Figure 71. South Africa Construction Adhesive Revenue Growth 2019-2024 (\$ Millions)

Figure 72. Israel Construction Adhesive Revenue Growth 2019-2024 (\$ Millions)

Figure 73. Turkey Construction Adhesive Revenue Growth 2019-2024 (\$ Millions)

Figure 74. GCC Country Construction Adhesive Revenue Growth 2019-2024 (\$ Millions)

Figure 75. Manufacturing Cost Structure Analysis of Construction Adhesive in 2023

Figure 76. Manufacturing Process Analysis of Construction Adhesive

Figure 77. Industry Chain Structure of Construction Adhesive

Figure 78. Channels of Distribution

Figure 79. Global Construction Adhesive Sales Market Forecast by Region (2025-2030)

Figure 80. Global Construction Adhesive Revenue Market Share Forecast by Region (2025-2030)

Figure 81. Global Construction Adhesive Sales Market Share Forecast by Type (2025-2030)

Figure 82. Global Construction Adhesive Revenue Market Share Forecast by Type (2025-2030)

Figure 83. Global Construction Adhesive Sales Market Share Forecast by Application (2025-2030)

Figure 84. Global Construction Adhesive Revenue Market Share Forecast by Application (2025-2030)



I would like to order

Product name: Global Construction Adhesive Market Growth 2024-2030

Product link: https://marketpublishers.com/r/G640F06FB9AEN.html

Price: US\$ 3,660.00 (Single User License / Electronic Delivery)

If you want to order Corporate License or Hard Copy, please, contact our Customer

Service:

info@marketpublishers.com

Payment

To pay by Credit Card (Visa, MasterCard, American Express, PayPal), please, click button on product page https://marketpublishers.com/r/G640F06FB9AEN.html

To pay by Wire Transfer, please, fill in your contact details in the form below:

First name:	
Last name:	
Email:	
Company:	
Address:	
City:	
Zip code:	
Country:	
Tel:	
Fax:	
Your message:	
	**All fields are required
	Custumer signature

Please, note that by ordering from marketpublishers.com you are agreeing to our Terms & Conditions at https://marketpublishers.com/docs/terms.html

To place an order via fax simply print this form, fill in the information below and fax the completed form to +44 20 7900 3970