

Global Constant Tension Hose Clamp Market Growth 2023-2029

https://marketpublishers.com/r/G0E7F71123FDEN.html

Date: August 2023

Pages: 108

Price: US\$ 3,660.00 (Single User License)

ID: G0E7F71123FDEN

Abstracts

The report requires updating with new data and is sent in 48 hours after order is placed.

According to our (LP Info Research) latest study, the global Constant Tension Hose Clamp market size was valued at US\$ million in 2022. With growing demand in downstream market and recovery from influence of COVID-19 and the Russia-Ukraine War, the Constant Tension Hose Clamp is forecast to a readjusted size of US\$ million by 2029 with a CAGR of % during review period.

The research report highlights the growth potential of the global Constant Tension Hose Clamp market. With recovery from influence of COVID-19 and the Russia-Ukraine War, Constant Tension Hose Clamp are expected to show stable growth in the future market. However, product differentiation, reducing costs, and supply chain optimization remain crucial for the widespread adoption of Constant Tension Hose Clamp. Market players need to invest in research and development, forge strategic partnerships, and align their offerings with evolving consumer preferences to capitalize on the immense opportunities presented by the Constant Tension Hose Clamp market.

Key Features:

The report on Constant Tension Hose Clamp market reflects various aspects and provide valuable insights into the industry.

Market Size and Growth: The research report provide an overview of the current size and growth of the Constant Tension Hose Clamp market. It may include historical data, market segmentation by Type (e.g., Stainless Steel, Carbon Steel), and regional breakdowns.



Market Drivers and Challenges: The report can identify and analyse the factors driving the growth of the Constant Tension Hose Clamp market, such as government regulations, environmental concerns, technological advancements, and changing consumer preferences. It can also highlight the challenges faced by the industry, including infrastructure limitations, range anxiety, and high upfront costs.

Competitive Landscape: The research report provides analysis of the competitive landscape within the Constant Tension Hose Clamp market. It includes profiles of key players, their market share, strategies, and product offerings. The report can also highlight emerging players and their potential impact on the market.

Technological Developments: The research report can delve into the latest technological developments in the Constant Tension Hose Clamp industry. This include advancements in Constant Tension Hose Clamp technology, Constant Tension Hose Clamp new entrants, Constant Tension Hose Clamp new investment, and other innovations that are shaping the future of Constant Tension Hose Clamp.

Downstream Procumbent Preference: The report can shed light on customer procumbent behaviour and adoption trends in the Constant Tension Hose Clamp market. It includes factors influencing customer ' purchasing decisions, preferences for Constant Tension Hose Clamp product.

Government Policies and Incentives: The research report analyse the impact of government policies and incentives on the Constant Tension Hose Clamp market. This may include an assessment of regulatory frameworks, subsidies, tax incentives, and other measures aimed at promoting Constant Tension Hose Clamp market. The report also evaluates the effectiveness of these policies in driving market growth.

Environmental Impact and Sustainability: The research report assess the environmental impact and sustainability aspects of the Constant Tension Hose Clamp market.

Market Forecasts and Future Outlook: Based on the analysis conducted, the research report provide market forecasts and outlook for the Constant Tension Hose Clamp industry. This includes projections of market size, growth rates, regional trends, and predictions on technological advancements and policy developments.

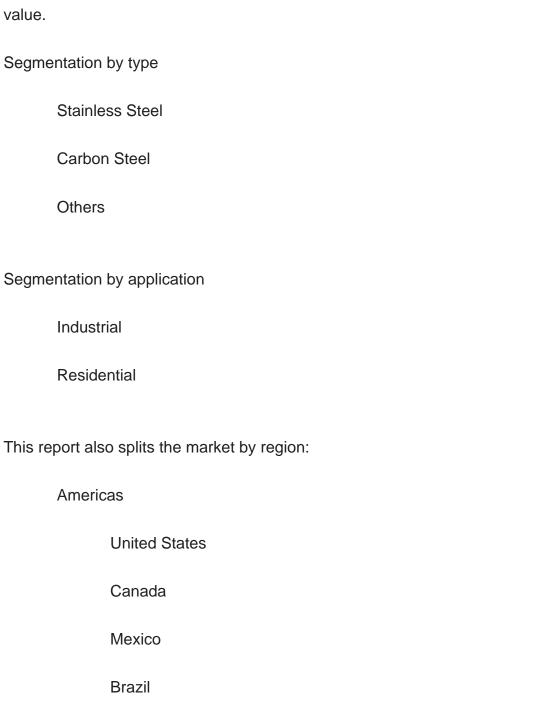
Recommendations and Opportunities: The report conclude with recommendations for industry stakeholders, policymakers, and investors. It highlights potential opportunities



for market players to capitalize on emerging trends, overcome challenges, and contribute to the growth and development of the Constant Tension Hose Clamp market.

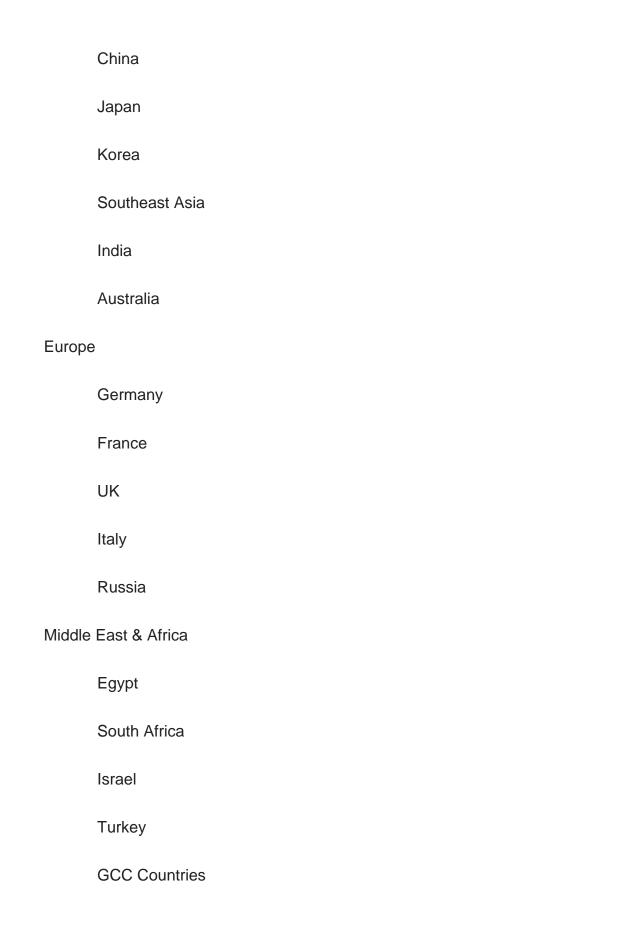
Market Segmentation:

Constant Tension Hose Clamp market is split by Type and by Application. For the period 2018-2029, the growth among segments provides accurate calculations and forecasts for consumption value by Type, and by Application in terms of volume and value



APAC

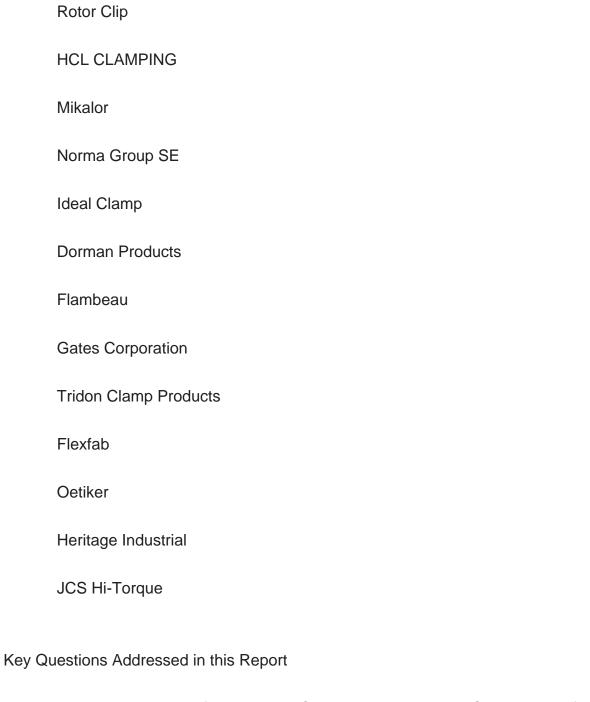




The below companies that are profiled have been selected based on inputs gathered



from primary experts and analyzing the company's coverage, product portfolio, its market penetration.



What is the 10-year outlook for the global Constant Tension Hose Clamp market?

What factors are driving Constant Tension Hose Clamp market growth, globally and by region?

Which technologies are poised for the fastest growth by market and region?



How do Constant Tension Hose Clamp market opportunities vary by end market size?

How does Constant Tension Hose Clamp break out type, application?

What are the influences of COVID-19 and Russia-Ukraine war?



Contents

1 SCOPE OF THE REPORT

- 1.1 Market Introduction
- 1.2 Years Considered
- 1.3 Research Objectives
- 1.4 Market Research Methodology
- 1.5 Research Process and Data Source
- 1.6 Economic Indicators
- 1.7 Currency Considered
- 1.8 Market Estimation Caveats

2 EXECUTIVE SUMMARY

- 2.1 World Market Overview
 - 2.1.1 Global Constant Tension Hose Clamp Annual Sales 2018-2029
- 2.1.2 World Current & Future Analysis for Constant Tension Hose Clamp by Geographic Region, 2018, 2022 & 2029
- 2.1.3 World Current & Future Analysis for Constant Tension Hose Clamp by Country/Region, 2018, 2022 & 2029
- 2.2 Constant Tension Hose Clamp Segment by Type
 - 2.2.1 Stainless Steel
 - 2.2.2 Carbon Steel
 - 2.2.3 Others
- 2.3 Constant Tension Hose Clamp Sales by Type
 - 2.3.1 Global Constant Tension Hose Clamp Sales Market Share by Type (2018-2023)
- 2.3.2 Global Constant Tension Hose Clamp Revenue and Market Share by Type (2018-2023)
- 2.3.3 Global Constant Tension Hose Clamp Sale Price by Type (2018-2023)
- 2.4 Constant Tension Hose Clamp Segment by Application
 - 2.4.1 Industrial
 - 2.4.2 Residential
- 2.5 Constant Tension Hose Clamp Sales by Application
- 2.5.1 Global Constant Tension Hose Clamp Sale Market Share by Application (2018-2023)
- 2.5.2 Global Constant Tension Hose Clamp Revenue and Market Share by Application (2018-2023)
- 2.5.3 Global Constant Tension Hose Clamp Sale Price by Application (2018-2023)



3 GLOBAL CONSTANT TENSION HOSE CLAMP BY COMPANY

- 3.1 Global Constant Tension Hose Clamp Breakdown Data by Company
 - 3.1.1 Global Constant Tension Hose Clamp Annual Sales by Company (2018-2023)
- 3.1.2 Global Constant Tension Hose Clamp Sales Market Share by Company (2018-2023)
- 3.2 Global Constant Tension Hose Clamp Annual Revenue by Company (2018-2023)
 - 3.2.1 Global Constant Tension Hose Clamp Revenue by Company (2018-2023)
- 3.2.2 Global Constant Tension Hose Clamp Revenue Market Share by Company (2018-2023)
- 3.3 Global Constant Tension Hose Clamp Sale Price by Company
- 3.4 Key Manufacturers Constant Tension Hose Clamp Producing Area Distribution, Sales Area, Product Type
 - 3.4.1 Key Manufacturers Constant Tension Hose Clamp Product Location Distribution
 - 3.4.2 Players Constant Tension Hose Clamp Products Offered
- 3.5 Market Concentration Rate Analysis
 - 3.5.1 Competition Landscape Analysis
 - 3.5.2 Concentration Ratio (CR3, CR5 and CR10) & (2018-2023)
- 3.6 New Products and Potential Entrants
- 3.7 Mergers & Acquisitions, Expansion

4 WORLD HISTORIC REVIEW FOR CONSTANT TENSION HOSE CLAMP BY GEOGRAPHIC REGION

- 4.1 World Historic Constant Tension Hose Clamp Market Size by Geographic Region (2018-2023)
- 4.1.1 Global Constant Tension Hose Clamp Annual Sales by Geographic Region (2018-2023)
- 4.1.2 Global Constant Tension Hose Clamp Annual Revenue by Geographic Region (2018-2023)
- 4.2 World Historic Constant Tension Hose Clamp Market Size by Country/Region (2018-2023)
- 4.2.1 Global Constant Tension Hose Clamp Annual Sales by Country/Region (2018-2023)
- 4.2.2 Global Constant Tension Hose Clamp Annual Revenue by Country/Region (2018-2023)
- 4.3 Americas Constant Tension Hose Clamp Sales Growth
- 4.4 APAC Constant Tension Hose Clamp Sales Growth



- 4.5 Europe Constant Tension Hose Clamp Sales Growth
- 4.6 Middle East & Africa Constant Tension Hose Clamp Sales Growth

5 AMERICAS

- 5.1 Americas Constant Tension Hose Clamp Sales by Country
- 5.1.1 Americas Constant Tension Hose Clamp Sales by Country (2018-2023)
- 5.1.2 Americas Constant Tension Hose Clamp Revenue by Country (2018-2023)
- 5.2 Americas Constant Tension Hose Clamp Sales by Type
- 5.3 Americas Constant Tension Hose Clamp Sales by Application
- 5.4 United States
- 5.5 Canada
- 5.6 Mexico
- 5.7 Brazil

6 APAC

- 6.1 APAC Constant Tension Hose Clamp Sales by Region
 - 6.1.1 APAC Constant Tension Hose Clamp Sales by Region (2018-2023)
 - 6.1.2 APAC Constant Tension Hose Clamp Revenue by Region (2018-2023)
- 6.2 APAC Constant Tension Hose Clamp Sales by Type
- 6.3 APAC Constant Tension Hose Clamp Sales by Application
- 6.4 China
- 6.5 Japan
- 6.6 South Korea
- 6.7 Southeast Asia
- 6.8 India
- 6.9 Australia
- 6.10 China Taiwan

7 EUROPE

- 7.1 Europe Constant Tension Hose Clamp by Country
 - 7.1.1 Europe Constant Tension Hose Clamp Sales by Country (2018-2023)
- 7.1.2 Europe Constant Tension Hose Clamp Revenue by Country (2018-2023)
- 7.2 Europe Constant Tension Hose Clamp Sales by Type
- 7.3 Europe Constant Tension Hose Clamp Sales by Application
- 7.4 Germany
- 7.5 France



- 7.6 UK
- 7.7 Italy
- 7.8 Russia

8 MIDDLE EAST & AFRICA

- 8.1 Middle East & Africa Constant Tension Hose Clamp by Country
- 8.1.1 Middle East & Africa Constant Tension Hose Clamp Sales by Country (2018-2023)
- 8.1.2 Middle East & Africa Constant Tension Hose Clamp Revenue by Country (2018-2023)
- 8.2 Middle East & Africa Constant Tension Hose Clamp Sales by Type
- 8.3 Middle East & Africa Constant Tension Hose Clamp Sales by Application
- 8.4 Egypt
- 8.5 South Africa
- 8.6 Israel
- 8.7 Turkey
- 8.8 GCC Countries

9 MARKET DRIVERS, CHALLENGES AND TRENDS

- 9.1 Market Drivers & Growth Opportunities
- 9.2 Market Challenges & Risks
- 9.3 Industry Trends

10 MANUFACTURING COST STRUCTURE ANALYSIS

- 10.1 Raw Material and Suppliers
- 10.2 Manufacturing Cost Structure Analysis of Constant Tension Hose Clamp
- 10.3 Manufacturing Process Analysis of Constant Tension Hose Clamp
- 10.4 Industry Chain Structure of Constant Tension Hose Clamp

11 MARKETING, DISTRIBUTORS AND CUSTOMER

- 11.1 Sales Channel
 - 11.1.1 Direct Channels
 - 11.1.2 Indirect Channels
- 11.2 Constant Tension Hose Clamp Distributors
- 11.3 Constant Tension Hose Clamp Customer



12 WORLD FORECAST REVIEW FOR CONSTANT TENSION HOSE CLAMP BY GEOGRAPHIC REGION

- 12.1 Global Constant Tension Hose Clamp Market Size Forecast by Region
 - 12.1.1 Global Constant Tension Hose Clamp Forecast by Region (2024-2029)
- 12.1.2 Global Constant Tension Hose Clamp Annual Revenue Forecast by Region (2024-2029)
- 12.2 Americas Forecast by Country
- 12.3 APAC Forecast by Region
- 12.4 Europe Forecast by Country
- 12.5 Middle East & Africa Forecast by Country
- 12.6 Global Constant Tension Hose Clamp Forecast by Type
- 12.7 Global Constant Tension Hose Clamp Forecast by Application

13 KEY PLAYERS ANALYSIS

- 13.1 Rotor Clip
 - 13.1.1 Rotor Clip Company Information
 - 13.1.2 Rotor Clip Constant Tension Hose Clamp Product Portfolios and Specifications
- 13.1.3 Rotor Clip Constant Tension Hose Clamp Sales, Revenue, Price and Gross Margin (2018-2023)
 - 13.1.4 Rotor Clip Main Business Overview
 - 13.1.5 Rotor Clip Latest Developments
- 13.2 HCL CLAMPING
 - 13.2.1 HCL CLAMPING Company Information
- 13.2.2 HCL CLAMPING Constant Tension Hose Clamp Product Portfolios and Specifications
- 13.2.3 HCL CLAMPING Constant Tension Hose Clamp Sales, Revenue, Price and Gross Margin (2018-2023)
 - 13.2.4 HCL CLAMPING Main Business Overview
 - 13.2.5 HCL CLAMPING Latest Developments
- 13.3 Mikalor
 - 13.3.1 Mikalor Company Information
 - 13.3.2 Mikalor Constant Tension Hose Clamp Product Portfolios and Specifications
- 13.3.3 Mikalor Constant Tension Hose Clamp Sales, Revenue, Price and Gross
- Margin (2018-2023)
 - 13.3.4 Mikalor Main Business Overview
 - 13.3.5 Mikalor Latest Developments



- 13.4 Norma Group SE
 - 13.4.1 Norma Group SE Company Information
- 13.4.2 Norma Group SE Constant Tension Hose Clamp Product Portfolios and Specifications
- 13.4.3 Norma Group SE Constant Tension Hose Clamp Sales, Revenue, Price and Gross Margin (2018-2023)
 - 13.4.4 Norma Group SE Main Business Overview
 - 13.4.5 Norma Group SE Latest Developments
- 13.5 Ideal Clamp
 - 13.5.1 Ideal Clamp Company Information
- 13.5.2 Ideal Clamp Constant Tension Hose Clamp Product Portfolios and Specifications
- 13.5.3 Ideal Clamp Constant Tension Hose Clamp Sales, Revenue, Price and Gross Margin (2018-2023)
 - 13.5.4 Ideal Clamp Main Business Overview
 - 13.5.5 Ideal Clamp Latest Developments
- 13.6 Dorman Products
 - 13.6.1 Dorman Products Company Information
- 13.6.2 Dorman Products Constant Tension Hose Clamp Product Portfolios and Specifications
- 13.6.3 Dorman Products Constant Tension Hose Clamp Sales, Revenue, Price and Gross Margin (2018-2023)
 - 13.6.4 Dorman Products Main Business Overview
 - 13.6.5 Dorman Products Latest Developments
- 13.7 Flambeau
 - 13.7.1 Flambeau Company Information
 - 13.7.2 Flambeau Constant Tension Hose Clamp Product Portfolios and Specifications
- 13.7.3 Flambeau Constant Tension Hose Clamp Sales, Revenue, Price and Gross Margin (2018-2023)
 - 13.7.4 Flambeau Main Business Overview
 - 13.7.5 Flambeau Latest Developments
- 13.8 Gates Corporation
 - 13.8.1 Gates Corporation Company Information
- 13.8.2 Gates Corporation Constant Tension Hose Clamp Product Portfolios and Specifications
- 13.8.3 Gates Corporation Constant Tension Hose Clamp Sales, Revenue, Price and Gross Margin (2018-2023)
 - 13.8.4 Gates Corporation Main Business Overview
 - 13.8.5 Gates Corporation Latest Developments



- 13.9 Tridon Clamp Products
 - 13.9.1 Tridon Clamp Products Company Information
- 13.9.2 Tridon Clamp Products Constant Tension Hose Clamp Product Portfolios and Specifications
- 13.9.3 Tridon Clamp Products Constant Tension Hose Clamp Sales, Revenue, Price and Gross Margin (2018-2023)
 - 13.9.4 Tridon Clamp Products Main Business Overview
 - 13.9.5 Tridon Clamp Products Latest Developments
- 13.10 Flexfab
 - 13.10.1 Flexfab Company Information
- 13.10.2 Flexfab Constant Tension Hose Clamp Product Portfolios and Specifications
- 13.10.3 Flexfab Constant Tension Hose Clamp Sales, Revenue, Price and Gross Margin (2018-2023)
 - 13.10.4 Flexfab Main Business Overview
 - 13.10.5 Flexfab Latest Developments
- 13.11 Oetiker
 - 13.11.1 Oetiker Company Information
 - 13.11.2 Oetiker Constant Tension Hose Clamp Product Portfolios and Specifications
- 13.11.3 Oetiker Constant Tension Hose Clamp Sales, Revenue, Price and Gross Margin (2018-2023)
 - 13.11.4 Oetiker Main Business Overview
 - 13.11.5 Oetiker Latest Developments
- 13.12 Heritage Industrial
 - 13.12.1 Heritage Industrial Company Information
- 13.12.2 Heritage Industrial Constant Tension Hose Clamp Product Portfolios and Specifications
- 13.12.3 Heritage Industrial Constant Tension Hose Clamp Sales, Revenue, Price and Gross Margin (2018-2023)
 - 13.12.4 Heritage Industrial Main Business Overview
 - 13.12.5 Heritage Industrial Latest Developments
- 13.13 JCS Hi-Torque
 - 13.13.1 JCS Hi-Torque Company Information
- 13.13.2 JCS Hi-Torque Constant Tension Hose Clamp Product Portfolios and Specifications
- 13.13.3 JCS Hi-Torque Constant Tension Hose Clamp Sales, Revenue, Price and Gross Margin (2018-2023)
 - 13.13.4 JCS Hi-Torque Main Business Overview
 - 13.13.5 JCS Hi-Torque Latest Developments



14 RESEARCH FINDINGS AND CONCLUSION



List Of Tables

LIST OF TABLES

- Table 1. Constant Tension Hose Clamp Annual Sales CAGR by Geographic Region (2018, 2022 & 2029) & (\$ millions)
- Table 2. Constant Tension Hose Clamp Annual Sales CAGR by Country/Region (2018, 2022 & 2029) & (\$ millions)
- Table 3. Major Players of Stainless Steel
- Table 4. Major Players of Carbon Steel
- Table 5. Major Players of Others
- Table 6. Global Constant Tension Hose Clamp Sales by Type (2018-2023) & (K Units)
- Table 7. Global Constant Tension Hose Clamp Sales Market Share by Type (2018-2023)
- Table 8. Global Constant Tension Hose Clamp Revenue by Type (2018-2023) & (\$ million)
- Table 9. Global Constant Tension Hose Clamp Revenue Market Share by Type (2018-2023)
- Table 10. Global Constant Tension Hose Clamp Sale Price by Type (2018-2023) & (US\$/Unit)
- Table 11. Global Constant Tension Hose Clamp Sales by Application (2018-2023) & (K Units)
- Table 12. Global Constant Tension Hose Clamp Sales Market Share by Application (2018-2023)
- Table 13. Global Constant Tension Hose Clamp Revenue by Application (2018-2023)
- Table 14. Global Constant Tension Hose Clamp Revenue Market Share by Application (2018-2023)
- Table 15. Global Constant Tension Hose Clamp Sale Price by Application (2018-2023) & (US\$/Unit)
- Table 16. Global Constant Tension Hose Clamp Sales by Company (2018-2023) & (K Units)
- Table 17. Global Constant Tension Hose Clamp Sales Market Share by Company (2018-2023)
- Table 18. Global Constant Tension Hose Clamp Revenue by Company (2018-2023) (\$ Millions)
- Table 19. Global Constant Tension Hose Clamp Revenue Market Share by Company (2018-2023)
- Table 20. Global Constant Tension Hose Clamp Sale Price by Company (2018-2023) & (US\$/Unit)



- Table 21. Key Manufacturers Constant Tension Hose Clamp Producing Area Distribution and Sales Area
- Table 22. Players Constant Tension Hose Clamp Products Offered
- Table 23. Constant Tension Hose Clamp Concentration Ratio (CR3, CR5 and CR10) & (2018-2023)
- Table 24. New Products and Potential Entrants
- Table 25. Mergers & Acquisitions, Expansion
- Table 26. Global Constant Tension Hose Clamp Sales by Geographic Region (2018-2023) & (K Units)
- Table 27. Global Constant Tension Hose Clamp Sales Market Share Geographic Region (2018-2023)
- Table 28. Global Constant Tension Hose Clamp Revenue by Geographic Region (2018-2023) & (\$ millions)
- Table 29. Global Constant Tension Hose Clamp Revenue Market Share by Geographic Region (2018-2023)
- Table 30. Global Constant Tension Hose Clamp Sales by Country/Region (2018-2023) & (K Units)
- Table 31. Global Constant Tension Hose Clamp Sales Market Share by Country/Region (2018-2023)
- Table 32. Global Constant Tension Hose Clamp Revenue by Country/Region (2018-2023) & (\$ millions)
- Table 33. Global Constant Tension Hose Clamp Revenue Market Share by Country/Region (2018-2023)
- Table 34. Americas Constant Tension Hose Clamp Sales by Country (2018-2023) & (K Units)
- Table 35. Americas Constant Tension Hose Clamp Sales Market Share by Country (2018-2023)
- Table 36. Americas Constant Tension Hose Clamp Revenue by Country (2018-2023) & (\$ Millions)
- Table 37. Americas Constant Tension Hose Clamp Revenue Market Share by Country (2018-2023)
- Table 38. Americas Constant Tension Hose Clamp Sales by Type (2018-2023) & (K Units)
- Table 39. Americas Constant Tension Hose Clamp Sales by Application (2018-2023) & (K Units)
- Table 40. APAC Constant Tension Hose Clamp Sales by Region (2018-2023) & (K Units)
- Table 41. APAC Constant Tension Hose Clamp Sales Market Share by Region (2018-2023)



- Table 42. APAC Constant Tension Hose Clamp Revenue by Region (2018-2023) & (\$ Millions)
- Table 43. APAC Constant Tension Hose Clamp Revenue Market Share by Region (2018-2023)
- Table 44. APAC Constant Tension Hose Clamp Sales by Type (2018-2023) & (K Units)
- Table 45. APAC Constant Tension Hose Clamp Sales by Application (2018-2023) & (K Units)
- Table 46. Europe Constant Tension Hose Clamp Sales by Country (2018-2023) & (K Units)
- Table 47. Europe Constant Tension Hose Clamp Sales Market Share by Country (2018-2023)
- Table 48. Europe Constant Tension Hose Clamp Revenue by Country (2018-2023) & (\$ Millions)
- Table 49. Europe Constant Tension Hose Clamp Revenue Market Share by Country (2018-2023)
- Table 50. Europe Constant Tension Hose Clamp Sales by Type (2018-2023) & (K Units)
- Table 51. Europe Constant Tension Hose Clamp Sales by Application (2018-2023) & (K Units)
- Table 52. Middle East & Africa Constant Tension Hose Clamp Sales by Country (2018-2023) & (K Units)
- Table 53. Middle East & Africa Constant Tension Hose Clamp Sales Market Share by Country (2018-2023)
- Table 54. Middle East & Africa Constant Tension Hose Clamp Revenue by Country (2018-2023) & (\$ Millions)
- Table 55. Middle East & Africa Constant Tension Hose Clamp Revenue Market Share by Country (2018-2023)
- Table 56. Middle East & Africa Constant Tension Hose Clamp Sales by Type (2018-2023) & (K Units)
- Table 57. Middle East & Africa Constant Tension Hose Clamp Sales by Application (2018-2023) & (K Units)
- Table 58. Key Market Drivers & Growth Opportunities of Constant Tension Hose Clamp
- Table 59. Key Market Challenges & Risks of Constant Tension Hose Clamp
- Table 60. Key Industry Trends of Constant Tension Hose Clamp
- Table 61. Constant Tension Hose Clamp Raw Material
- Table 62. Key Suppliers of Raw Materials
- Table 63. Constant Tension Hose Clamp Distributors List
- Table 64. Constant Tension Hose Clamp Customer List
- Table 65. Global Constant Tension Hose Clamp Sales Forecast by Region (2024-2029)



& (K Units)

Table 66. Global Constant Tension Hose Clamp Revenue Forecast by Region (2024-2029) & (\$ millions)

Table 67. Americas Constant Tension Hose Clamp Sales Forecast by Country (2024-2029) & (K Units)

Table 68. Americas Constant Tension Hose Clamp Revenue Forecast by Country (2024-2029) & (\$ millions)

Table 69. APAC Constant Tension Hose Clamp Sales Forecast by Region (2024-2029) & (K Units)

Table 70. APAC Constant Tension Hose Clamp Revenue Forecast by Region (2024-2029) & (\$ millions)

Table 71. Europe Constant Tension Hose Clamp Sales Forecast by Country (2024-2029) & (K Units)

Table 72. Europe Constant Tension Hose Clamp Revenue Forecast by Country (2024-2029) & (\$ millions)

Table 73. Middle East & Africa Constant Tension Hose Clamp Sales Forecast by Country (2024-2029) & (K Units)

Table 74. Middle East & Africa Constant Tension Hose Clamp Revenue Forecast by Country (2024-2029) & (\$ millions)

Table 75. Global Constant Tension Hose Clamp Sales Forecast by Type (2024-2029) & (K Units)

Table 76. Global Constant Tension Hose Clamp Revenue Forecast by Type (2024-2029) & (\$ Millions)

Table 77. Global Constant Tension Hose Clamp Sales Forecast by Application (2024-2029) & (K Units)

Table 78. Global Constant Tension Hose Clamp Revenue Forecast by Application (2024-2029) & (\$ Millions)

Table 79. Rotor Clip Basic Information, Constant Tension Hose Clamp Manufacturing Base, Sales Area and Its Competitors

Table 80. Rotor Clip Constant Tension Hose Clamp Product Portfolios and Specifications

Table 81. Rotor Clip Constant Tension Hose Clamp Sales (K Units), Revenue (\$ Million), Price (US\$/Unit) and Gross Margin (2018-2023)

Table 82. Rotor Clip Main Business

Table 83. Rotor Clip Latest Developments

Table 84. HCL CLAMPING Basic Information, Constant Tension Hose Clamp Manufacturing Base, Sales Area and Its Competitors

Table 85. HCL CLAMPING Constant Tension Hose Clamp Product Portfolios and Specifications



Table 86. HCL CLAMPING Constant Tension Hose Clamp Sales (K Units), Revenue (\$ Million), Price (US\$/Unit) and Gross Margin (2018-2023)

Table 87. HCL CLAMPING Main Business

Table 88. HCL CLAMPING Latest Developments

Table 89. Mikalor Basic Information, Constant Tension Hose Clamp Manufacturing

Base, Sales Area and Its Competitors

Table 90. Mikalor Constant Tension Hose Clamp Product Portfolios and Specifications

Table 91. Mikalor Constant Tension Hose Clamp Sales (K Units), Revenue (\$ Million),

Price (US\$/Unit) and Gross Margin (2018-2023)

Table 92. Mikalor Main Business

Table 93. Mikalor Latest Developments

Table 94. Norma Group SE Basic Information, Constant Tension Hose Clamp

Manufacturing Base, Sales Area and Its Competitors

Table 95. Norma Group SE Constant Tension Hose Clamp Product Portfolios and Specifications

Table 96. Norma Group SE Constant Tension Hose Clamp Sales (K Units), Revenue (\$ Million), Price (US\$/Unit) and Gross Margin (2018-2023)

Table 97. Norma Group SE Main Business

Table 98. Norma Group SE Latest Developments

Table 99. Ideal Clamp Basic Information, Constant Tension Hose Clamp Manufacturing Base, Sales Area and Its Competitors

Table 100. Ideal Clamp Constant Tension Hose Clamp Product Portfolios and Specifications

Table 101. Ideal Clamp Constant Tension Hose Clamp Sales (K Units), Revenue (\$ Million), Price (US\$/Unit) and Gross Margin (2018-2023)

Table 102. Ideal Clamp Main Business

Table 103. Ideal Clamp Latest Developments

Table 104. Dorman Products Basic Information, Constant Tension Hose Clamp

Manufacturing Base, Sales Area and Its Competitors

Table 105. Dorman Products Constant Tension Hose Clamp Product Portfolios and Specifications

Table 106. Dorman Products Constant Tension Hose Clamp Sales (K Units), Revenue (\$ Million), Price (US\$/Unit) and Gross Margin (2018-2023)

Table 107. Dorman Products Main Business

Table 108. Dorman Products Latest Developments

Table 109. Flambeau Basic Information, Constant Tension Hose Clamp Manufacturing

Base, Sales Area and Its Competitors

Table 110. Flambeau Constant Tension Hose Clamp Product Portfolios and Specifications



Table 111. Flambeau Constant Tension Hose Clamp Sales (K Units), Revenue (\$ Million), Price (US\$/Unit) and Gross Margin (2018-2023)

Table 112. Flambeau Main Business

Table 113. Flambeau Latest Developments

Table 114. Gates Corporation Basic Information, Constant Tension Hose Clamp Manufacturing Base, Sales Area and Its Competitors

Table 115. Gates Corporation Constant Tension Hose Clamp Product Portfolios and Specifications

Table 116. Gates Corporation Constant Tension Hose Clamp Sales (K Units), Revenue (\$ Million), Price (US\$/Unit) and Gross Margin (2018-2023)

Table 117. Gates Corporation Main Business

Table 118. Gates Corporation Latest Developments

Table 119. Tridon Clamp Products Basic Information, Constant Tension Hose Clamp Manufacturing Base, Sales Area and Its Competitors

Table 120. Tridon Clamp Products Constant Tension Hose Clamp Product Portfolios and Specifications

Table 121. Tridon Clamp Products Constant Tension Hose Clamp Sales (K Units),

Revenue (\$ Million), Price (US\$/Unit) and Gross Margin (2018-2023)

Table 122. Tridon Clamp Products Main Business

Table 123. Tridon Clamp Products Latest Developments

Table 124. Flexfab Basic Information, Constant Tension Hose Clamp Manufacturing

Base, Sales Area and Its Competitors

Table 125. Flexfab Constant Tension Hose Clamp Product Portfolios and Specifications

Table 126. Flexfab Constant Tension Hose Clamp Sales (K Units), Revenue (\$ Million),

Price (US\$/Unit) and Gross Margin (2018-2023)

Table 127. Flexfab Main Business

Table 128. Flexfab Latest Developments

Table 129. Oetiker Basic Information, Constant Tension Hose Clamp Manufacturing

Base, Sales Area and Its Competitors

Table 130. Oetiker Constant Tension Hose Clamp Product Portfolios and Specifications

Table 131. Oetiker Constant Tension Hose Clamp Sales (K Units), Revenue (\$ Million),

Price (US\$/Unit) and Gross Margin (2018-2023)

Table 132. Oetiker Main Business

Table 133. Oetiker Latest Developments

Table 134. Heritage Industrial Basic Information, Constant Tension Hose Clamp

Manufacturing Base, Sales Area and Its Competitors

Table 135. Heritage Industrial Constant Tension Hose Clamp Product Portfolios and Specifications

Table 136. Heritage Industrial Constant Tension Hose Clamp Sales (K Units), Revenue



(\$ Million), Price (US\$/Unit) and Gross Margin (2018-2023)

Table 137. Heritage Industrial Main Business

Table 138. Heritage Industrial Latest Developments

Table 139. JCS Hi-Torque Basic Information, Constant Tension Hose Clamp

Manufacturing Base, Sales Area and Its Competitors

Table 140. JCS Hi-Torque Constant Tension Hose Clamp Product Portfolios and Specifications

Table 141. JCS Hi-Torque Constant Tension Hose Clamp Sales (K Units), Revenue (\$

Million), Price (US\$/Unit) and Gross Margin (2018-2023)

Table 142. JCS Hi-Torque Main Business

Table 143. JCS Hi-Torque Latest Developments



List Of Figures

LIST OF FIGURES

- Figure 1. Picture of Constant Tension Hose Clamp
- Figure 2. Constant Tension Hose Clamp Report Years Considered
- Figure 3. Research Objectives
- Figure 4. Research Methodology
- Figure 5. Research Process and Data Source
- Figure 6. Global Constant Tension Hose Clamp Sales Growth Rate 2018-2029 (K Units)
- Figure 7. Global Constant Tension Hose Clamp Revenue Growth Rate 2018-2029 (\$ Millions)
- Figure 8. Constant Tension Hose Clamp Sales by Region (2018, 2022 & 2029) & (\$ Millions)
- Figure 9. Product Picture of Stainless Steel
- Figure 10. Product Picture of Carbon Steel
- Figure 11. Product Picture of Others
- Figure 12. Global Constant Tension Hose Clamp Sales Market Share by Type in 2022
- Figure 13. Global Constant Tension Hose Clamp Revenue Market Share by Type (2018-2023)
- Figure 14. Constant Tension Hose Clamp Consumed in Industrial
- Figure 15. Global Constant Tension Hose Clamp Market: Industrial (2018-2023) & (K Units)
- Figure 16. Constant Tension Hose Clamp Consumed in Residential
- Figure 17. Global Constant Tension Hose Clamp Market: Residential (2018-2023) & (K Units)
- Figure 18. Global Constant Tension Hose Clamp Sales Market Share by Application (2022)
- Figure 19. Global Constant Tension Hose Clamp Revenue Market Share by Application in 2022
- Figure 20. Constant Tension Hose Clamp Sales Market by Company in 2022 (K Units)
- Figure 21. Global Constant Tension Hose Clamp Sales Market Share by Company in 2022
- Figure 22. Constant Tension Hose Clamp Revenue Market by Company in 2022 (\$ Million)
- Figure 23. Global Constant Tension Hose Clamp Revenue Market Share by Company in 2022
- Figure 24. Global Constant Tension Hose Clamp Sales Market Share by Geographic Region (2018-2023)



- Figure 25. Global Constant Tension Hose Clamp Revenue Market Share by Geographic Region in 2022
- Figure 26. Americas Constant Tension Hose Clamp Sales 2018-2023 (K Units)
- Figure 27. Americas Constant Tension Hose Clamp Revenue 2018-2023 (\$ Millions)
- Figure 28. APAC Constant Tension Hose Clamp Sales 2018-2023 (K Units)
- Figure 29. APAC Constant Tension Hose Clamp Revenue 2018-2023 (\$ Millions)
- Figure 30. Europe Constant Tension Hose Clamp Sales 2018-2023 (K Units)
- Figure 31. Europe Constant Tension Hose Clamp Revenue 2018-2023 (\$ Millions)
- Figure 32. Middle East & Africa Constant Tension Hose Clamp Sales 2018-2023 (K Units)
- Figure 33. Middle East & Africa Constant Tension Hose Clamp Revenue 2018-2023 (\$ Millions)
- Figure 34. Americas Constant Tension Hose Clamp Sales Market Share by Country in 2022
- Figure 35. Americas Constant Tension Hose Clamp Revenue Market Share by Country in 2022
- Figure 36. Americas Constant Tension Hose Clamp Sales Market Share by Type (2018-2023)
- Figure 37. Americas Constant Tension Hose Clamp Sales Market Share by Application (2018-2023)
- Figure 38. United States Constant Tension Hose Clamp Revenue Growth 2018-2023 (\$ Millions)
- Figure 39. Canada Constant Tension Hose Clamp Revenue Growth 2018-2023 (\$ Millions)
- Figure 40. Mexico Constant Tension Hose Clamp Revenue Growth 2018-2023 (\$ Millions)
- Figure 41. Brazil Constant Tension Hose Clamp Revenue Growth 2018-2023 (\$ Millions)
- Figure 42. APAC Constant Tension Hose Clamp Sales Market Share by Region in 2022
- Figure 43. APAC Constant Tension Hose Clamp Revenue Market Share by Regions in 2022
- Figure 44. APAC Constant Tension Hose Clamp Sales Market Share by Type (2018-2023)
- Figure 45. APAC Constant Tension Hose Clamp Sales Market Share by Application (2018-2023)
- Figure 46. China Constant Tension Hose Clamp Revenue Growth 2018-2023 (\$ Millions)
- Figure 47. Japan Constant Tension Hose Clamp Revenue Growth 2018-2023 (\$ Millions)



- Figure 48. South Korea Constant Tension Hose Clamp Revenue Growth 2018-2023 (\$ Millions)
- Figure 49. Southeast Asia Constant Tension Hose Clamp Revenue Growth 2018-2023 (\$ Millions)
- Figure 50. India Constant Tension Hose Clamp Revenue Growth 2018-2023 (\$ Millions)
- Figure 51. Australia Constant Tension Hose Clamp Revenue Growth 2018-2023 (\$ Millions)
- Figure 52. China Taiwan Constant Tension Hose Clamp Revenue Growth 2018-2023 (\$ Millions)
- Figure 53. Europe Constant Tension Hose Clamp Sales Market Share by Country in 2022
- Figure 54. Europe Constant Tension Hose Clamp Revenue Market Share by Country in 2022
- Figure 55. Europe Constant Tension Hose Clamp Sales Market Share by Type (2018-2023)
- Figure 56. Europe Constant Tension Hose Clamp Sales Market Share by Application (2018-2023)
- Figure 57. Germany Constant Tension Hose Clamp Revenue Growth 2018-2023 (\$ Millions)
- Figure 58. France Constant Tension Hose Clamp Revenue Growth 2018-2023 (\$ Millions)
- Figure 59. UK Constant Tension Hose Clamp Revenue Growth 2018-2023 (\$ Millions)
- Figure 60. Italy Constant Tension Hose Clamp Revenue Growth 2018-2023 (\$ Millions)
- Figure 61. Russia Constant Tension Hose Clamp Revenue Growth 2018-2023 (\$ Millions)
- Figure 62. Middle East & Africa Constant Tension Hose Clamp Sales Market Share by Country in 2022
- Figure 63. Middle East & Africa Constant Tension Hose Clamp Revenue Market Share by Country in 2022
- Figure 64. Middle East & Africa Constant Tension Hose Clamp Sales Market Share by Type (2018-2023)
- Figure 65. Middle East & Africa Constant Tension Hose Clamp Sales Market Share by Application (2018-2023)
- Figure 66. Egypt Constant Tension Hose Clamp Revenue Growth 2018-2023 (\$ Millions)
- Figure 67. South Africa Constant Tension Hose Clamp Revenue Growth 2018-2023 (\$ Millions)
- Figure 68. Israel Constant Tension Hose Clamp Revenue Growth 2018-2023 (\$ Millions)



- Figure 69. Turkey Constant Tension Hose Clamp Revenue Growth 2018-2023 (\$ Millions)
- Figure 70. GCC Country Constant Tension Hose Clamp Revenue Growth 2018-2023 (\$ Millions)
- Figure 71. Manufacturing Cost Structure Analysis of Constant Tension Hose Clamp in 2022
- Figure 72. Manufacturing Process Analysis of Constant Tension Hose Clamp
- Figure 73. Industry Chain Structure of Constant Tension Hose Clamp
- Figure 74. Channels of Distribution
- Figure 75. Global Constant Tension Hose Clamp Sales Market Forecast by Region (2024-2029)
- Figure 76. Global Constant Tension Hose Clamp Revenue Market Share Forecast by Region (2024-2029)
- Figure 77. Global Constant Tension Hose Clamp Sales Market Share Forecast by Type (2024-2029)
- Figure 78. Global Constant Tension Hose Clamp Revenue Market Share Forecast by Type (2024-2029)
- Figure 79. Global Constant Tension Hose Clamp Sales Market Share Forecast by Application (2024-2029)
- Figure 80. Global Constant Tension Hose Clamp Revenue Market Share Forecast by Application (2024-2029)



I would like to order

Product name: Global Constant Tension Hose Clamp Market Growth 2023-2029

Product link: https://marketpublishers.com/r/G0E7F71123FDEN.html

Price: US\$ 3,660.00 (Single User License / Electronic Delivery)

If you want to order Corporate License or Hard Copy, please, contact our Customer

Service:

info@marketpublishers.com

Payment

First name:

To pay by Credit Card (Visa, MasterCard, American Express, PayPal), please, click button on product page https://marketpublishers.com/r/G0E7F71123FDEN.html

To pay by Wire Transfer, please, fill in your contact details in the form below:

Last name:	
Email:	
Company:	
Address:	
City:	
Zip code:	
Country:	
Tel:	
Fax:	
Your message:	
	**All fields are required
	Custumer signature

Please, note that by ordering from marketpublishers.com you are agreeing to our Terms & Conditions at https://marketpublishers.com/docs/terms.html

To place an order via fax simply print this form, fill in the information below and fax the completed form to +44 20 7900 3970