

# Global Concrete Power Trowels Market Growth 2023-2029

https://marketpublishers.com/r/G7E3F5D0ADB2EN.html

Date: January 2023

Pages: 113

Price: US\$ 3,660.00 (Single User License)

ID: G7E3F5D0ADB2EN

#### **Abstracts**

Power trowels (also called power floats or trowel machines) are highly versatile pieces of construction equipment designed for heavy-duty concrete finishing tasks. A power trowel consists of one or multiple rotating wheels fitted with troweling blades and protected with safety cages, capable of performing the tasks of a hand float, a darby, and a hand trowel in a single device. The power trowel's rotating wheels typically range between 24" and 48" in diameter.

Concrete power trowels are ideal for applying a floated or troweled finish to freshly poured large concrete floors and surfaces. This includes multi-car garage floors, parking lots, and driveways. There are two types of power trowels: ride-on and walk-behind.

A ride-on concrete power trowel is a large machine, typically fitted with two rotating wheels, a seat on top, and top-mounted controls. The operator sits on top of the device, using the controls to steer and direct the blades over the concrete floor, driving over the entire surface area until it has been fully troweled. Ride-on models are easier to use and more comfortable for vast surfaces, allowing you to work more efficiently.

Walk-behind concrete power trowels are manually operated devices. They typically feature a single rotating wheel and are controlled using a hand-operated handle and shaft assembly. The blades and engine are generally smaller than those mounted on ride-on models to limit the device's overall weight, making it more maneuverable.'

LPI (LP Information)' newest research report, the "Concrete Power Trowels Industry Forecast" looks at past sales and reviews total world Concrete Power Trowels sales in 2022, providing a comprehensive analysis by region and market sector of projected Concrete Power Trowels sales for 2023 through 2029. With Concrete Power Trowels



sales broken down by region, market sector and sub-sector, this report provides a detailed analysis in US\$ millions of the world Concrete Power Trowels industry.

This Insight Report provides a comprehensive analysis of the global Concrete Power Trowels landscape and highlights key trends related to product segmentation, company formation, revenue, and market share, latest development, and M&A activity. This report also analyzes the strategies of leading global companies with a focus on Concrete Power Trowels portfolios and capabilities, market entry strategies, market positions, and geographic footprints, to better understand these firms' unique position in an accelerating global Concrete Power Trowels market.

This Insight Report evaluates the key market trends, drivers, and affecting factors shaping the global outlook for Concrete Power Trowels and breaks down the forecast by type, by application, geography, and market size to highlight emerging pockets of opportunity. With a transparent methodology based on hundreds of bottom-up qualitative and quantitative market inputs, this study forecast offers a highly nuanced view of the current state and future trajectory in the global Concrete Power Trowels.

The global Concrete Power Trowels market size is projected to grow from US\$ million in 2022 to US\$ million in 2029; it is expected to grow at a CAGR of % from 2023 to 2029.

United States market for Concrete Power Trowels is estimated to increase from US\$ million in 2022 to US\$ million by 2029, at a CAGR of % from 2023 through 2029.

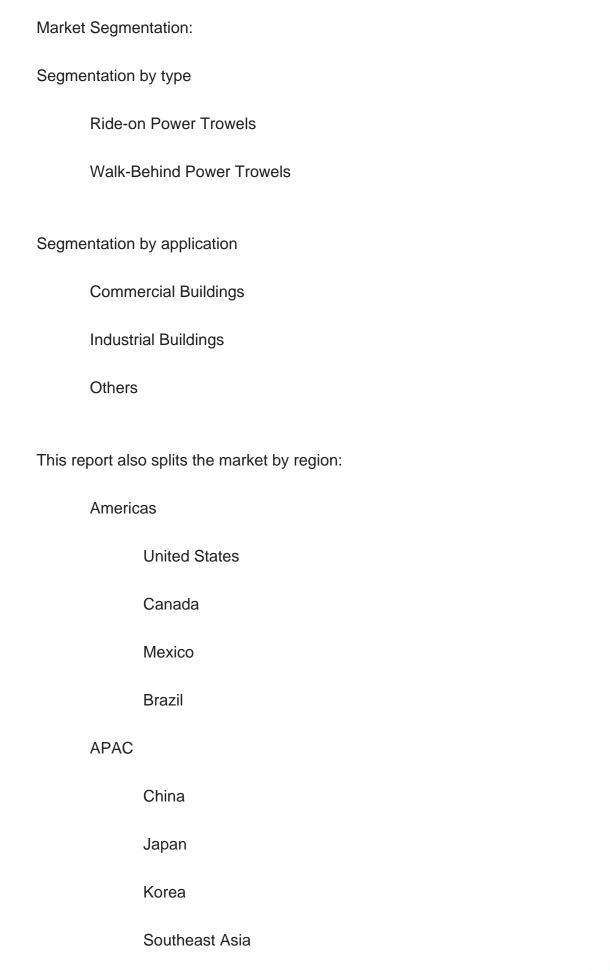
China market for Concrete Power Trowels is estimated to increase from US\$ million in 2022 to US\$ million by 2029, at a CAGR of % from 2023 through 2029.

Europe market for Concrete Power Trowels is estimated to increase from US\$ million in 2022 to US\$ million by 2029, at a CAGR of % from 2023 through 2029.

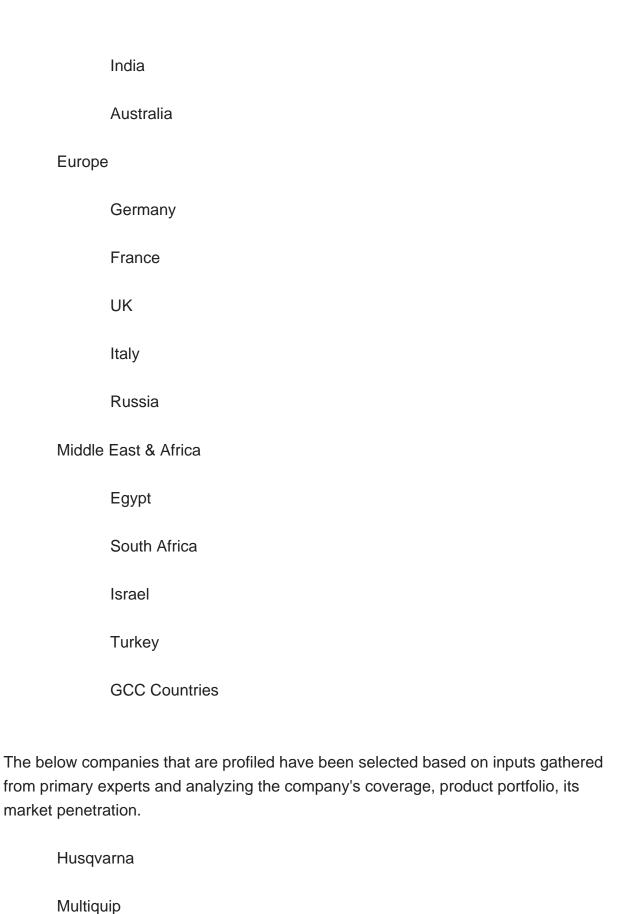
Global key Concrete Power Trowels players cover Husqvarna, Multiquip, Allen Engineering, Atlas Copco, Dragon, Parchem Construction, Bartell, Dynamic and MBW, etc. In terms of revenue, the global two largest companies occupied for a share nearly % in 2022.

This report presents a comprehensive overview, market shares, and growth opportunities of Concrete Power Trowels market by product type, application, key manufacturers and key regions and countries.





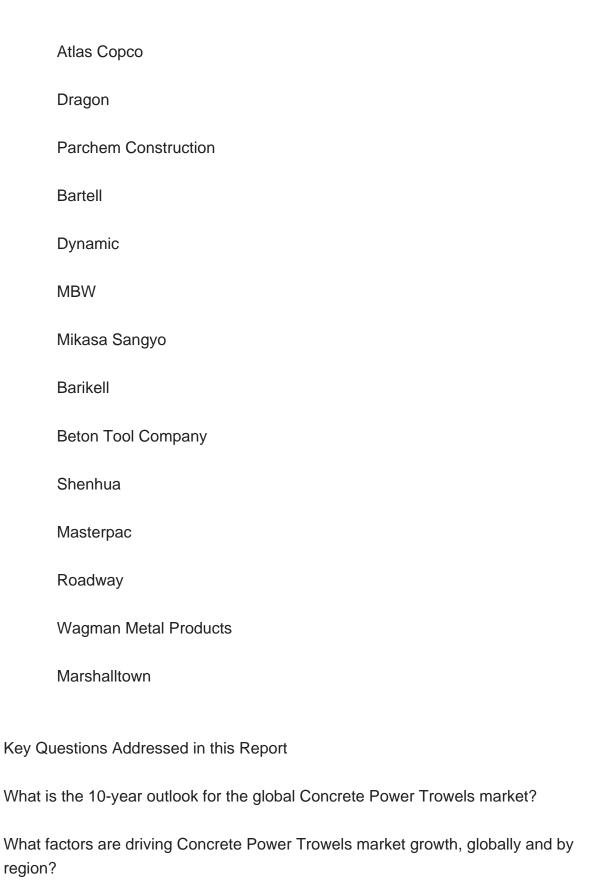




Global Concrete Power Trowels Market Growth 2023-2029

Allen Engineering





Which technologies are poised for the fastest growth by market and region?



How do Concrete Power Trowels market opportunities vary by end market size?

How does Concrete Power Trowels break out type, application?

What are the influences of COVID-19 and Russia-Ukraine war?



#### **Contents**

#### 1 SCOPE OF THE REPORT

- 1.1 Market Introduction
- 1.2 Years Considered
- 1.3 Research Objectives
- 1.4 Market Research Methodology
- 1.5 Research Process and Data Source
- 1.6 Economic Indicators
- 1.7 Currency Considered
- 1.8 Market Estimation Caveats

#### **2 EXECUTIVE SUMMARY**

- 2.1 World Market Overview
  - 2.1.1 Global Concrete Power Trowels Annual Sales 2018-2029
- 2.1.2 World Current & Future Analysis for Concrete Power Trowels by Geographic Region, 2018, 2022 & 2029
- 2.1.3 World Current & Future Analysis for Concrete Power Trowels by Country/Region, 2018, 2022 & 2029
- 2.2 Concrete Power Trowels Segment by Type
  - 2.2.1 Ride-on Power Trowels
  - 2.2.2 Walk-Behind Power Trowels
- 2.3 Concrete Power Trowels Sales by Type
  - 2.3.1 Global Concrete Power Trowels Sales Market Share by Type (2018-2023)
- 2.3.2 Global Concrete Power Trowels Revenue and Market Share by Type (2018-2023)
  - 2.3.3 Global Concrete Power Trowels Sale Price by Type (2018-2023)
- 2.4 Concrete Power Trowels Segment by Application
  - 2.4.1 Commercial Buildings
  - 2.4.2 Industrial Buildings
  - 2.4.3 Others
- 2.5 Concrete Power Trowels Sales by Application
  - 2.5.1 Global Concrete Power Trowels Sale Market Share by Application (2018-2023)
- 2.5.2 Global Concrete Power Trowels Revenue and Market Share by Application (2018-2023)
  - 2.5.3 Global Concrete Power Trowels Sale Price by Application (2018-2023)



#### 3 GLOBAL CONCRETE POWER TROWELS BY COMPANY

- 3.1 Global Concrete Power Trowels Breakdown Data by Company
  - 3.1.1 Global Concrete Power Trowels Annual Sales by Company (2018-2023)
  - 3.1.2 Global Concrete Power Trowels Sales Market Share by Company (2018-2023)
- 3.2 Global Concrete Power Trowels Annual Revenue by Company (2018-2023)
  - 3.2.1 Global Concrete Power Trowels Revenue by Company (2018-2023)
- 3.2.2 Global Concrete Power Trowels Revenue Market Share by Company (2018-2023)
- 3.3 Global Concrete Power Trowels Sale Price by Company
- 3.4 Key Manufacturers Concrete Power Trowels Producing Area Distribution, Sales Area, Product Type
- 3.4.1 Key Manufacturers Concrete Power Trowels Product Location Distribution
- 3.4.2 Players Concrete Power Trowels Products Offered
- 3.5 Market Concentration Rate Analysis
  - 3.5.1 Competition Landscape Analysis
  - 3.5.2 Concentration Ratio (CR3, CR5 and CR10) & (2018-2023)
- 3.6 New Products and Potential Entrants
- 3.7 Mergers & Acquisitions, Expansion

# 4 WORLD HISTORIC REVIEW FOR CONCRETE POWER TROWELS BY GEOGRAPHIC REGION

- 4.1 World Historic Concrete Power Trowels Market Size by Geographic Region (2018-2023)
- 4.1.1 Global Concrete Power Trowels Annual Sales by Geographic Region (2018-2023)
- 4.1.2 Global Concrete Power Trowels Annual Revenue by Geographic Region (2018-2023)
- 4.2 World Historic Concrete Power Trowels Market Size by Country/Region (2018-2023)
- 4.2.1 Global Concrete Power Trowels Annual Sales by Country/Region (2018-2023)
- 4.2.2 Global Concrete Power Trowels Annual Revenue by Country/Region (2018-2023)
- 4.3 Americas Concrete Power Trowels Sales Growth
- 4.4 APAC Concrete Power Trowels Sales Growth
- 4.5 Europe Concrete Power Trowels Sales Growth
- 4.6 Middle East & Africa Concrete Power Trowels Sales Growth

#### **5 AMERICAS**



- 5.1 Americas Concrete Power Trowels Sales by Country
  - 5.1.1 Americas Concrete Power Trowels Sales by Country (2018-2023)
  - 5.1.2 Americas Concrete Power Trowels Revenue by Country (2018-2023)
- 5.2 Americas Concrete Power Trowels Sales by Type
- 5.3 Americas Concrete Power Trowels Sales by Application
- 5.4 United States
- 5.5 Canada
- 5.6 Mexico
- 5.7 Brazil

#### 6 APAC

- 6.1 APAC Concrete Power Trowels Sales by Region
  - 6.1.1 APAC Concrete Power Trowels Sales by Region (2018-2023)
- 6.1.2 APAC Concrete Power Trowels Revenue by Region (2018-2023)
- 6.2 APAC Concrete Power Trowels Sales by Type
- 6.3 APAC Concrete Power Trowels Sales by Application
- 6.4 China
- 6.5 Japan
- 6.6 South Korea
- 6.7 Southeast Asia
- 6.8 India
- 6.9 Australia
- 6.10 China Taiwan

#### **7 EUROPE**

- 7.1 Europe Concrete Power Trowels by Country
  - 7.1.1 Europe Concrete Power Trowels Sales by Country (2018-2023)
  - 7.1.2 Europe Concrete Power Trowels Revenue by Country (2018-2023)
- 7.2 Europe Concrete Power Trowels Sales by Type
- 7.3 Europe Concrete Power Trowels Sales by Application
- 7.4 Germany
- 7.5 France
- 7.6 UK
- 7.7 Italy
- 7.8 Russia



#### **8 MIDDLE EAST & AFRICA**

- 8.1 Middle East & Africa Concrete Power Trowels by Country
  - 8.1.1 Middle East & Africa Concrete Power Trowels Sales by Country (2018-2023)
- 8.1.2 Middle East & Africa Concrete Power Trowels Revenue by Country (2018-2023)
- 8.2 Middle East & Africa Concrete Power Trowels Sales by Type
- 8.3 Middle East & Africa Concrete Power Trowels Sales by Application
- 8.4 Egypt
- 8.5 South Africa
- 8.6 Israel
- 8.7 Turkey
- 8.8 GCC Countries

#### 9 MARKET DRIVERS, CHALLENGES AND TRENDS

- 9.1 Market Drivers & Growth Opportunities
- 9.2 Market Challenges & Risks
- 9.3 Industry Trends

#### 10 MANUFACTURING COST STRUCTURE ANALYSIS

- 10.1 Raw Material and Suppliers
- 10.2 Manufacturing Cost Structure Analysis of Concrete Power Trowels
- 10.3 Manufacturing Process Analysis of Concrete Power Trowels
- 10.4 Industry Chain Structure of Concrete Power Trowels

#### 11 MARKETING, DISTRIBUTORS AND CUSTOMER

- 11.1 Sales Channel
  - 11.1.1 Direct Channels
  - 11.1.2 Indirect Channels
- 11.2 Concrete Power Trowels Distributors
- 11.3 Concrete Power Trowels Customer

# 12 WORLD FORECAST REVIEW FOR CONCRETE POWER TROWELS BY GEOGRAPHIC REGION

- 12.1 Global Concrete Power Trowels Market Size Forecast by Region
- 12.1.1 Global Concrete Power Trowels Forecast by Region (2024-2029)



- 12.1.2 Global Concrete Power Trowels Annual Revenue Forecast by Region (2024-2029)
- 12.2 Americas Forecast by Country
- 12.3 APAC Forecast by Region
- 12.4 Europe Forecast by Country
- 12.5 Middle East & Africa Forecast by Country
- 12.6 Global Concrete Power Trowels Forecast by Type
- 12.7 Global Concrete Power Trowels Forecast by Application

#### 13 KEY PLAYERS ANALYSIS

- 13.1 Husqvarna
- 13.1.1 Husqvarna Company Information
- 13.1.2 Husqvarna Concrete Power Trowels Product Portfolios and Specifications
- 13.1.3 Husqvarna Concrete Power Trowels Sales, Revenue, Price and Gross Margin (2018-2023)
  - 13.1.4 Husqvarna Main Business Overview
  - 13.1.5 Husqvarna Latest Developments
- 13.2 Multiquip
  - 13.2.1 Multiquip Company Information
  - 13.2.2 Multiquip Concrete Power Trowels Product Portfolios and Specifications
- 13.2.3 Multiquip Concrete Power Trowels Sales, Revenue, Price and Gross Margin (2018-2023)
  - 13.2.4 Multiquip Main Business Overview
  - 13.2.5 Multiquip Latest Developments
- 13.3 Allen Engineering
  - 13.3.1 Allen Engineering Company Information
- 13.3.2 Allen Engineering Concrete Power Trowels Product Portfolios and Specifications
- 13.3.3 Allen Engineering Concrete Power Trowels Sales, Revenue, Price and Gross Margin (2018-2023)
  - 13.3.4 Allen Engineering Main Business Overview
  - 13.3.5 Allen Engineering Latest Developments
- 13.4 Atlas Copco
- 13.4.1 Atlas Copco Company Information
- 13.4.2 Atlas Copco Concrete Power Trowels Product Portfolios and Specifications
- 13.4.3 Atlas Copco Concrete Power Trowels Sales, Revenue, Price and Gross Margin (2018-2023)
  - 13.4.4 Atlas Copco Main Business Overview



- 13.4.5 Atlas Copco Latest Developments
- 13.5 Dragon
- 13.5.1 Dragon Company Information
- 13.5.2 Dragon Concrete Power Trowels Product Portfolios and Specifications
- 13.5.3 Dragon Concrete Power Trowels Sales, Revenue, Price and Gross Margin (2018-2023)
  - 13.5.4 Dragon Main Business Overview
  - 13.5.5 Dragon Latest Developments
- 13.6 Parchem Construction
- 13.6.1 Parchem Construction Company Information
- 13.6.2 Parchem Construction Concrete Power Trowels Product Portfolios and Specifications
- 13.6.3 Parchem Construction Concrete Power Trowels Sales, Revenue, Price and Gross Margin (2018-2023)
  - 13.6.4 Parchem Construction Main Business Overview
  - 13.6.5 Parchem Construction Latest Developments
- 13.7 Bartell
  - 13.7.1 Bartell Company Information
  - 13.7.2 Bartell Concrete Power Trowels Product Portfolios and Specifications
- 13.7.3 Bartell Concrete Power Trowels Sales, Revenue, Price and Gross Margin (2018-2023)
  - 13.7.4 Bartell Main Business Overview
  - 13.7.5 Bartell Latest Developments
- 13.8 Dynamic
  - 13.8.1 Dynamic Company Information
  - 13.8.2 Dynamic Concrete Power Trowels Product Portfolios and Specifications
- 13.8.3 Dynamic Concrete Power Trowels Sales, Revenue, Price and Gross Margin (2018-2023)
  - 13.8.4 Dynamic Main Business Overview
  - 13.8.5 Dynamic Latest Developments
- 13.9 MBW
  - 13.9.1 MBW Company Information
  - 13.9.2 MBW Concrete Power Trowels Product Portfolios and Specifications
- 13.9.3 MBW Concrete Power Trowels Sales, Revenue, Price and Gross Margin (2018-2023)
  - 13.9.4 MBW Main Business Overview
  - 13.9.5 MBW Latest Developments
- 13.10 Mikasa Sangyo
- 13.10.1 Mikasa Sangyo Company Information



- 13.10.2 Mikasa Sangyo Concrete Power Trowels Product Portfolios and Specifications
- 13.10.3 Mikasa Sangyo Concrete Power Trowels Sales, Revenue, Price and Gross Margin (2018-2023)
  - 13.10.4 Mikasa Sangyo Main Business Overview
  - 13.10.5 Mikasa Sangyo Latest Developments
- 13.11 Barikell
  - 13.11.1 Barikell Company Information
  - 13.11.2 Barikell Concrete Power Trowels Product Portfolios and Specifications
- 13.11.3 Barikell Concrete Power Trowels Sales, Revenue, Price and Gross Margin (2018-2023)
  - 13.11.4 Barikell Main Business Overview
  - 13.11.5 Barikell Latest Developments
- 13.12 Beton Tool Company
  - 13.12.1 Beton Tool Company Company Information
- 13.12.2 Beton Tool Company Concrete Power Trowels Product Portfolios and Specifications
- 13.12.3 Beton Tool Company Concrete Power Trowels Sales, Revenue, Price and Gross Margin (2018-2023)
  - 13.12.4 Beton Tool Company Main Business Overview
  - 13.12.5 Beton Tool Company Latest Developments
- 13.13 Shenhua
  - 13.13.1 Shenhua Company Information
  - 13.13.2 Shenhua Concrete Power Trowels Product Portfolios and Specifications
- 13.13.3 Shenhua Concrete Power Trowels Sales, Revenue, Price and Gross Margin (2018-2023)
  - 13.13.4 Shenhua Main Business Overview
  - 13.13.5 Shenhua Latest Developments
- 13.14 Masterpac
  - 13.14.1 Masterpac Company Information
  - 13.14.2 Masterpac Concrete Power Trowels Product Portfolios and Specifications
- 13.14.3 Masterpac Concrete Power Trowels Sales, Revenue, Price and Gross Margin (2018-2023)
  - 13.14.4 Masterpac Main Business Overview
  - 13.14.5 Masterpac Latest Developments
- 13.15 Roadway
  - 13.15.1 Roadway Company Information
  - 13.15.2 Roadway Concrete Power Trowels Product Portfolios and Specifications
- 13.15.3 Roadway Concrete Power Trowels Sales, Revenue, Price and Gross Margin (2018-2023)



- 13.15.4 Roadway Main Business Overview
- 13.15.5 Roadway Latest Developments
- 13.16 Wagman Metal Products
  - 13.16.1 Wagman Metal Products Company Information
- 13.16.2 Wagman Metal Products Concrete Power Trowels Product Portfolios and Specifications
- 13.16.3 Wagman Metal Products Concrete Power Trowels Sales, Revenue, Price and Gross Margin (2018-2023)
  - 13.16.4 Wagman Metal Products Main Business Overview
  - 13.16.5 Wagman Metal Products Latest Developments
- 13.17 Marshalltown
  - 13.17.1 Marshalltown Company Information
  - 13.17.2 Marshalltown Concrete Power Trowels Product Portfolios and Specifications
- 13.17.3 Marshalltown Concrete Power Trowels Sales, Revenue, Price and Gross Margin (2018-2023)
  - 13.17.4 Marshalltown Main Business Overview
  - 13.17.5 Marshalltown Latest Developments

#### 14 RESEARCH FINDINGS AND CONCLUSION



#### **List Of Tables**

#### LIST OF TABLES

- Table 1. Concrete Power Trowels Annual Sales CAGR by Geographic Region (2018, 2022 & 2029) & (\$ millions)
- Table 2. Concrete Power Trowels Annual Sales CAGR by Country/Region (2018, 2022 & 2029) & (\$ millions)
- Table 3. Major Players of Ride-on Power Trowels
- Table 4. Major Players of Walk-Behind Power Trowels
- Table 5. Global Concrete Power Trowels Sales by Type (2018-2023) & (K Units)
- Table 6. Global Concrete Power Trowels Sales Market Share by Type (2018-2023)
- Table 7. Global Concrete Power Trowels Revenue by Type (2018-2023) & (\$ million)
- Table 8. Global Concrete Power Trowels Revenue Market Share by Type (2018-2023)
- Table 9. Global Concrete Power Trowels Sale Price by Type (2018-2023) & (US\$/Unit)
- Table 10. Global Concrete Power Trowels Sales by Application (2018-2023) & (K Units)
- Table 11. Global Concrete Power Trowels Sales Market Share by Application (2018-2023)
- Table 12. Global Concrete Power Trowels Revenue by Application (2018-2023)
- Table 13. Global Concrete Power Trowels Revenue Market Share by Application (2018-2023)
- Table 14. Global Concrete Power Trowels Sale Price by Application (2018-2023) & (US\$/Unit)
- Table 15. Global Concrete Power Trowels Sales by Company (2018-2023) & (K Units)
- Table 16. Global Concrete Power Trowels Sales Market Share by Company (2018-2023)
- Table 17. Global Concrete Power Trowels Revenue by Company (2018-2023) (\$ Millions)
- Table 18. Global Concrete Power Trowels Revenue Market Share by Company (2018-2023)
- Table 19. Global Concrete Power Trowels Sale Price by Company (2018-2023) & (US\$/Unit)
- Table 20. Key Manufacturers Concrete Power Trowels Producing Area Distribution and Sales Area
- Table 21. Players Concrete Power Trowels Products Offered
- Table 22. Concrete Power Trowels Concentration Ratio (CR3, CR5 and CR10) & (2018-2023)
- Table 23. New Products and Potential Entrants
- Table 24. Mergers & Acquisitions, Expansion



- Table 25. Global Concrete Power Trowels Sales by Geographic Region (2018-2023) & (K Units)
- Table 26. Global Concrete Power Trowels Sales Market Share Geographic Region (2018-2023)
- Table 27. Global Concrete Power Trowels Revenue by Geographic Region (2018-2023) & (\$ millions)
- Table 28. Global Concrete Power Trowels Revenue Market Share by Geographic Region (2018-2023)
- Table 29. Global Concrete Power Trowels Sales by Country/Region (2018-2023) & (K Units)
- Table 30. Global Concrete Power Trowels Sales Market Share by Country/Region (2018-2023)
- Table 31. Global Concrete Power Trowels Revenue by Country/Region (2018-2023) & (\$ millions)
- Table 32. Global Concrete Power Trowels Revenue Market Share by Country/Region (2018-2023)
- Table 33. Americas Concrete Power Trowels Sales by Country (2018-2023) & (K Units)
- Table 34. Americas Concrete Power Trowels Sales Market Share by Country (2018-2023)
- Table 35. Americas Concrete Power Trowels Revenue by Country (2018-2023) & (\$ Millions)
- Table 36. Americas Concrete Power Trowels Revenue Market Share by Country (2018-2023)
- Table 37. Americas Concrete Power Trowels Sales by Type (2018-2023) & (K Units)
- Table 38. Americas Concrete Power Trowels Sales by Application (2018-2023) & (K Units)
- Table 39. APAC Concrete Power Trowels Sales by Region (2018-2023) & (K Units)
- Table 40. APAC Concrete Power Trowels Sales Market Share by Region (2018-2023)
- Table 41. APAC Concrete Power Trowels Revenue by Region (2018-2023) & (\$ Millions)
- Table 42. APAC Concrete Power Trowels Revenue Market Share by Region (2018-2023)
- Table 43. APAC Concrete Power Trowels Sales by Type (2018-2023) & (K Units)
- Table 44. APAC Concrete Power Trowels Sales by Application (2018-2023) & (K Units)
- Table 45. Europe Concrete Power Trowels Sales by Country (2018-2023) & (K Units)
- Table 46. Europe Concrete Power Trowels Sales Market Share by Country (2018-2023)
- Table 47. Europe Concrete Power Trowels Revenue by Country (2018-2023) & (\$ Millions)
- Table 48. Europe Concrete Power Trowels Revenue Market Share by Country



(2018-2023)

Table 49. Europe Concrete Power Trowels Sales by Type (2018-2023) & (K Units)

Table 50. Europe Concrete Power Trowels Sales by Application (2018-2023) & (K Units)

Table 51. Middle East & Africa Concrete Power Trowels Sales by Country (2018-2023) & (K Units)

Table 52. Middle East & Africa Concrete Power Trowels Sales Market Share by Country (2018-2023)

Table 53. Middle East & Africa Concrete Power Trowels Revenue by Country (2018-2023) & (\$ Millions)

Table 54. Middle East & Africa Concrete Power Trowels Revenue Market Share by Country (2018-2023)

Table 55. Middle East & Africa Concrete Power Trowels Sales by Type (2018-2023) & (K Units)

Table 56. Middle East & Africa Concrete Power Trowels Sales by Application (2018-2023) & (K Units)

Table 57. Key Market Drivers & Growth Opportunities of Concrete Power Trowels

Table 58. Key Market Challenges & Risks of Concrete Power Trowels

Table 59. Key Industry Trends of Concrete Power Trowels

Table 60. Concrete Power Trowels Raw Material

Table 61. Key Suppliers of Raw Materials

Table 62. Concrete Power Trowels Distributors List

Table 63. Concrete Power Trowels Customer List

Table 64. Global Concrete Power Trowels Sales Forecast by Region (2024-2029) & (K Units)

Table 65. Global Concrete Power Trowels Revenue Forecast by Region (2024-2029) & (\$ millions)

Table 66. Americas Concrete Power Trowels Sales Forecast by Country (2024-2029) & (K Units)

Table 67. Americas Concrete Power Trowels Revenue Forecast by Country (2024-2029) & (\$ millions)

Table 68. APAC Concrete Power Trowels Sales Forecast by Region (2024-2029) & (K Units)

Table 69. APAC Concrete Power Trowels Revenue Forecast by Region (2024-2029) & (\$ millions)

Table 70. Europe Concrete Power Trowels Sales Forecast by Country (2024-2029) & (K Units)

Table 71. Europe Concrete Power Trowels Revenue Forecast by Country (2024-2029) & (\$ millions)



Table 72. Middle East & Africa Concrete Power Trowels Sales Forecast by Country (2024-2029) & (K Units)

Table 73. Middle East & Africa Concrete Power Trowels Revenue Forecast by Country (2024-2029) & (\$ millions)

Table 74. Global Concrete Power Trowels Sales Forecast by Type (2024-2029) & (K Units)

Table 75. Global Concrete Power Trowels Revenue Forecast by Type (2024-2029) & (\$ Millions)

Table 76. Global Concrete Power Trowels Sales Forecast by Application (2024-2029) & (K Units)

Table 77. Global Concrete Power Trowels Revenue Forecast by Application (2024-2029) & (\$ Millions)

Table 78. Husqvarna Basic Information, Concrete Power Trowels Manufacturing Base, Sales Area and Its Competitors

Table 79. Husqvarna Concrete Power Trowels Product Portfolios and Specifications

Table 80. Husqvarna Concrete Power Trowels Sales (K Units), Revenue (\$ Million),

Price (US\$/Unit) and Gross Margin (2018-2023)

Table 81. Husqvarna Main Business

Table 82. Husqvarna Latest Developments

Table 83. Multiquip Basic Information, Concrete Power Trowels Manufacturing Base,

Sales Area and Its Competitors

Table 84. Multiquip Concrete Power Trowels Product Portfolios and Specifications

Table 85. Multiquip Concrete Power Trowels Sales (K Units), Revenue (\$ Million), Price (US\$/Unit) and Gross Margin (2018-2023)

Table 86. Multiquip Main Business

Table 87. Multiquip Latest Developments

Table 88. Allen Engineering Basic Information, Concrete Power Trowels Manufacturing Base, Sales Area and Its Competitors

Table 89. Allen Engineering Concrete Power Trowels Product Portfolios and Specifications

Table 90. Allen Engineering Concrete Power Trowels Sales (K Units), Revenue (\$ Million), Price (US\$/Unit) and Gross Margin (2018-2023)

Table 91. Allen Engineering Main Business

Table 92. Allen Engineering Latest Developments

Table 93. Atlas Copco Basic Information, Concrete Power Trowels Manufacturing Base, Sales Area and Its Competitors

Table 94. Atlas Copco Concrete Power Trowels Product Portfolios and Specifications

Table 95. Atlas Copco Concrete Power Trowels Sales (K Units), Revenue (\$ Million),

Price (US\$/Unit) and Gross Margin (2018-2023)



Table 96. Atlas Copco Main Business

Table 97. Atlas Copco Latest Developments

Table 98. Dragon Basic Information, Concrete Power Trowels Manufacturing Base,

Sales Area and Its Competitors

Table 99. Dragon Concrete Power Trowels Product Portfolios and Specifications

Table 100. Dragon Concrete Power Trowels Sales (K Units), Revenue (\$ Million), Price

(US\$/Unit) and Gross Margin (2018-2023)

Table 101. Dragon Main Business

Table 102. Dragon Latest Developments

Table 103. Parchem Construction Basic Information, Concrete Power Trowels

Manufacturing Base, Sales Area and Its Competitors

Table 104. Parchem Construction Concrete Power Trowels Product Portfolios and Specifications

Table 105. Parchem Construction Concrete Power Trowels Sales (K Units), Revenue (\$

Million), Price (US\$/Unit) and Gross Margin (2018-2023)

Table 106. Parchem Construction Main Business

Table 107. Parchem Construction Latest Developments

Table 108. Bartell Basic Information, Concrete Power Trowels Manufacturing Base,

Sales Area and Its Competitors

Table 109. Bartell Concrete Power Trowels Product Portfolios and Specifications

Table 110. Bartell Concrete Power Trowels Sales (K Units), Revenue (\$ Million), Price

(US\$/Unit) and Gross Margin (2018-2023)

Table 111. Bartell Main Business

Table 112. Bartell Latest Developments

Table 113. Dynamic Basic Information, Concrete Power Trowels Manufacturing Base,

Sales Area and Its Competitors

Table 114. Dynamic Concrete Power Trowels Product Portfolios and Specifications

Table 115. Dynamic Concrete Power Trowels Sales (K Units), Revenue (\$ Million),

Price (US\$/Unit) and Gross Margin (2018-2023)

Table 116. Dynamic Main Business

Table 117. Dynamic Latest Developments

Table 118. MBW Basic Information, Concrete Power Trowels Manufacturing Base,

Sales Area and Its Competitors

Table 119. MBW Concrete Power Trowels Product Portfolios and Specifications

Table 120. MBW Concrete Power Trowels Sales (K Units), Revenue (\$ Million), Price

(US\$/Unit) and Gross Margin (2018-2023)

Table 121. MBW Main Business

Table 122. MBW Latest Developments

Table 123. Mikasa Sangyo Basic Information, Concrete Power Trowels Manufacturing



Base, Sales Area and Its Competitors

Table 124. Mikasa Sangyo Concrete Power Trowels Product Portfolios and Specifications

Table 125. Mikasa Sangyo Concrete Power Trowels Sales (K Units), Revenue (\$

Million), Price (US\$/Unit) and Gross Margin (2018-2023)

Table 126. Mikasa Sangyo Main Business

Table 127. Mikasa Sangyo Latest Developments

Table 128. Barikell Basic Information, Concrete Power Trowels Manufacturing Base,

Sales Area and Its Competitors

Table 129. Barikell Concrete Power Trowels Product Portfolios and Specifications

Table 130. Barikell Concrete Power Trowels Sales (K Units), Revenue (\$ Million), Price (US\$/Unit) and Gross Margin (2018-2023)

Table 131. Barikell Main Business

Table 132. Barikell Latest Developments

Table 133. Beton Tool Company Basic Information, Concrete Power Trowels

Manufacturing Base, Sales Area and Its Competitors

Table 134. Beton Tool Company Concrete Power Trowels Product Portfolios and Specifications

Table 135. Beton Tool Company Concrete Power Trowels Sales (K Units), Revenue (\$ Million), Price (US\$/Unit) and Gross Margin (2018-2023)

Table 136. Beton Tool Company Main Business

Table 137. Beton Tool Company Latest Developments

Table 138. Shenhua Basic Information, Concrete Power Trowels Manufacturing Base,

Sales Area and Its Competitors

Table 139. Shenhua Concrete Power Trowels Product Portfolios and Specifications

Table 140. Shenhua Concrete Power Trowels Sales (K Units), Revenue (\$ Million),

Price (US\$/Unit) and Gross Margin (2018-2023)

Table 141. Shenhua Main Business

Table 142. Shenhua Latest Developments

Table 143. Masterpac Basic Information, Concrete Power Trowels Manufacturing Base,

Sales Area and Its Competitors

Table 144. Masterpac Concrete Power Trowels Product Portfolios and Specifications

Table 145. Masterpac Concrete Power Trowels Sales (K Units), Revenue (\$ Million),

Price (US\$/Unit) and Gross Margin (2018-2023)

Table 146. Masterpac Main Business

Table 147. Masterpac Latest Developments

Table 148. Roadway Basic Information, Concrete Power Trowels Manufacturing Base,

Sales Area and Its Competitors

Table 149. Roadway Concrete Power Trowels Product Portfolios and Specifications



Table 150. Roadway Concrete Power Trowels Sales (K Units), Revenue (\$ Million),

Price (US\$/Unit) and Gross Margin (2018-2023)

Table 151. Roadway Main Business

Table 152. Roadway Latest Developments

Table 153. Wagman Metal Products Basic Information, Concrete Power Trowels

Manufacturing Base, Sales Area and Its Competitors

Table 154. Wagman Metal Products Concrete Power Trowels Product Portfolios and

Specifications

Table 155. Wagman Metal Products Concrete Power Trowels Sales (K Units), Revenue

(\$ Million), Price (US\$/Unit) and Gross Margin (2018-2023)

Table 156. Wagman Metal Products Main Business

Table 157. Wagman Metal Products Latest Developments

Table 158. Marshalltown Basic Information, Concrete Power Trowels Manufacturing

Base, Sales Area and Its Competitors

Table 159. Marshalltown Concrete Power Trowels Product Portfolios and Specifications

Table 160. Marshalltown Concrete Power Trowels Sales (K Units), Revenue (\$ Million),

Price (US\$/Unit) and Gross Margin (2018-2023)

Table 161. Marshalltown Main Business

Table 162. Marshalltown Latest Developments



### **List Of Figures**

#### **LIST OF FIGURES**

- Figure 1. Picture of Concrete Power Trowels
- Figure 2. Concrete Power Trowels Report Years Considered
- Figure 3. Research Objectives
- Figure 4. Research Methodology
- Figure 5. Research Process and Data Source
- Figure 6. Global Concrete Power Trowels Sales Growth Rate 2018-2029 (K Units)
- Figure 7. Global Concrete Power Trowels Revenue Growth Rate 2018-2029 (\$ Millions)
- Figure 8. Concrete Power Trowels Sales by Region (2018, 2022 & 2029) & (\$ Millions)
- Figure 9. Product Picture of Ride-on Power Trowels
- Figure 10. Product Picture of Walk-Behind Power Trowels
- Figure 11. Global Concrete Power Trowels Sales Market Share by Type in 2022
- Figure 12. Global Concrete Power Trowels Revenue Market Share by Type (2018-2023)
- Figure 13. Concrete Power Trowels Consumed in Commercial Buildings
- Figure 14. Global Concrete Power Trowels Market: Commercial Buildings (2018-2023) & (K Units)
- Figure 15. Concrete Power Trowels Consumed in Industrial Buildings
- Figure 16. Global Concrete Power Trowels Market: Industrial Buildings (2018-2023) & (K Units)
- Figure 17. Concrete Power Trowels Consumed in Others
- Figure 18. Global Concrete Power Trowels Market: Others (2018-2023) & (K Units)
- Figure 19. Global Concrete Power Trowels Sales Market Share by Application (2022)
- Figure 20. Global Concrete Power Trowels Revenue Market Share by Application in 2022
- Figure 21. Concrete Power Trowels Sales Market by Company in 2022 (K Units)
- Figure 22. Global Concrete Power Trowels Sales Market Share by Company in 2022
- Figure 23. Concrete Power Trowels Revenue Market by Company in 2022 (\$ Million)
- Figure 24. Global Concrete Power Trowels Revenue Market Share by Company in 2022
- Figure 25. Global Concrete Power Trowels Sales Market Share by Geographic Region (2018-2023)
- Figure 26. Global Concrete Power Trowels Revenue Market Share by Geographic Region in 2022
- Figure 27. Americas Concrete Power Trowels Sales 2018-2023 (K Units)
- Figure 28. Americas Concrete Power Trowels Revenue 2018-2023 (\$ Millions)
- Figure 29. APAC Concrete Power Trowels Sales 2018-2023 (K Units)



- Figure 30. APAC Concrete Power Trowels Revenue 2018-2023 (\$ Millions)
- Figure 31. Europe Concrete Power Trowels Sales 2018-2023 (K Units)
- Figure 32. Europe Concrete Power Trowels Revenue 2018-2023 (\$ Millions)
- Figure 33. Middle East & Africa Concrete Power Trowels Sales 2018-2023 (K Units)
- Figure 34. Middle East & Africa Concrete Power Trowels Revenue 2018-2023 (\$ Millions)
- Figure 35. Americas Concrete Power Trowels Sales Market Share by Country in 2022
- Figure 36. Americas Concrete Power Trowels Revenue Market Share by Country in 2022
- Figure 37. Americas Concrete Power Trowels Sales Market Share by Type (2018-2023)
- Figure 38. Americas Concrete Power Trowels Sales Market Share by Application (2018-2023)
- Figure 39. United States Concrete Power Trowels Revenue Growth 2018-2023 (\$ Millions)
- Figure 40. Canada Concrete Power Trowels Revenue Growth 2018-2023 (\$ Millions)
- Figure 41. Mexico Concrete Power Trowels Revenue Growth 2018-2023 (\$ Millions)
- Figure 42. Brazil Concrete Power Trowels Revenue Growth 2018-2023 (\$ Millions)
- Figure 43. APAC Concrete Power Trowels Sales Market Share by Region in 2022
- Figure 44. APAC Concrete Power Trowels Revenue Market Share by Regions in 2022
- Figure 45. APAC Concrete Power Trowels Sales Market Share by Type (2018-2023)
- Figure 46. APAC Concrete Power Trowels Sales Market Share by Application (2018-2023)
- Figure 47. China Concrete Power Trowels Revenue Growth 2018-2023 (\$ Millions)
- Figure 48. Japan Concrete Power Trowels Revenue Growth 2018-2023 (\$ Millions)
- Figure 49. South Korea Concrete Power Trowels Revenue Growth 2018-2023 (\$ Millions)
- Figure 50. Southeast Asia Concrete Power Trowels Revenue Growth 2018-2023 (\$ Millions)
- Figure 51. India Concrete Power Trowels Revenue Growth 2018-2023 (\$ Millions)
- Figure 52. Australia Concrete Power Trowels Revenue Growth 2018-2023 (\$ Millions)
- Figure 53. China Taiwan Concrete Power Trowels Revenue Growth 2018-2023 (\$ Millions)
- Figure 54. Europe Concrete Power Trowels Sales Market Share by Country in 2022
- Figure 55. Europe Concrete Power Trowels Revenue Market Share by Country in 2022
- Figure 56. Europe Concrete Power Trowels Sales Market Share by Type (2018-2023)
- Figure 57. Europe Concrete Power Trowels Sales Market Share by Application (2018-2023)
- Figure 58. Germany Concrete Power Trowels Revenue Growth 2018-2023 (\$ Millions)
- Figure 59. France Concrete Power Trowels Revenue Growth 2018-2023 (\$ Millions)



- Figure 60. UK Concrete Power Trowels Revenue Growth 2018-2023 (\$ Millions)
- Figure 61. Italy Concrete Power Trowels Revenue Growth 2018-2023 (\$ Millions)
- Figure 62. Russia Concrete Power Trowels Revenue Growth 2018-2023 (\$ Millions)
- Figure 63. Middle East & Africa Concrete Power Trowels Sales Market Share by Country in 2022
- Figure 64. Middle East & Africa Concrete Power Trowels Revenue Market Share by Country in 2022
- Figure 65. Middle East & Africa Concrete Power Trowels Sales Market Share by Type (2018-2023)
- Figure 66. Middle East & Africa Concrete Power Trowels Sales Market Share by Application (2018-2023)
- Figure 67. Egypt Concrete Power Trowels Revenue Growth 2018-2023 (\$ Millions)
- Figure 68. South Africa Concrete Power Trowels Revenue Growth 2018-2023 (\$ Millions)
- Figure 69. Israel Concrete Power Trowels Revenue Growth 2018-2023 (\$ Millions)
- Figure 70. Turkey Concrete Power Trowels Revenue Growth 2018-2023 (\$ Millions)
- Figure 71. GCC Country Concrete Power Trowels Revenue Growth 2018-2023 (\$ Millions)
- Figure 72. Manufacturing Cost Structure Analysis of Concrete Power Trowels in 2022
- Figure 73. Manufacturing Process Analysis of Concrete Power Trowels
- Figure 74. Industry Chain Structure of Concrete Power Trowels
- Figure 75. Channels of Distribution
- Figure 76. Global Concrete Power Trowels Sales Market Forecast by Region (2024-2029)
- Figure 77. Global Concrete Power Trowels Revenue Market Share Forecast by Region (2024-2029)
- Figure 78. Global Concrete Power Trowels Sales Market Share Forecast by Type (2024-2029)
- Figure 79. Global Concrete Power Trowels Revenue Market Share Forecast by Type (2024-2029)
- Figure 80. Global Concrete Power Trowels Sales Market Share Forecast by Application (2024-2029)
- Figure 81. Global Concrete Power Trowels Revenue Market Share Forecast by Application (2024-2029)



#### I would like to order

Product name: Global Concrete Power Trowels Market Growth 2023-2029

Product link: <a href="https://marketpublishers.com/r/G7E3F5D0ADB2EN.html">https://marketpublishers.com/r/G7E3F5D0ADB2EN.html</a>

Price: US\$ 3,660.00 (Single User License / Electronic Delivery)

If you want to order Corporate License or Hard Copy, please, contact our Customer

Service:

info@marketpublishers.com

### **Payment**

To pay by Credit Card (Visa, MasterCard, American Express, PayPal), please, click button on product page <a href="https://marketpublishers.com/r/G7E3F5D0ADB2EN.html">https://marketpublishers.com/r/G7E3F5D0ADB2EN.html</a>