

# Global Concentrated Photovoltaic Market Growth (Status and Outlook) 2019-2024

https://marketpublishers.com/r/GE18ED89FF8EN.html

Date: March 2019

Pages: 131

Price: US\$ 3,660.00 (Single User License)

ID: GE18ED89FF8EN

#### **Abstracts**

The report requires updating with new data and is sent in 48 hours after order is placed.

Telemonitoring system is the system to measure vital signs remotely, and to manage escalation strategies based on pre-determined rules applied on the measured data.

According to this study, over the next five years the Telemonitoring System market will register a xx% CAGR in terms of revenue, the global market size will reach US\$ xx million by 2024, from US\$ xx million in 2019. In particular, this report presents the global revenue market share of key companies in Telemonitoring System business, shared in Chapter 3.

This report presents a comprehensive overview, market shares and growth opportunities of Telemonitoring System market by product type, application, key companies and key regions.

This study considers the Telemonitoring System value generated from the sales of the following segments:

Segmentation by product type: breakdown data from 2014 to 2019 in Section 2.3; and forecast to 2024 in section 10.7.

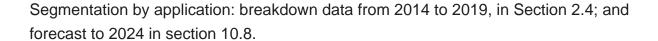
**COPD Telemonitoring System** 

Glucose Level Telemonitoring System

Cardiac & Monitoring Systems



#### Others



Home Care

Long-term Care Centers

Hospital Cares

This report also splits the market by region: Breakdown data in Chapter 4, 5, 6, 7 and 8.

#### Americas

**United States** 

Canada

Mexico

Brazil

**APAC** 

China

Japan

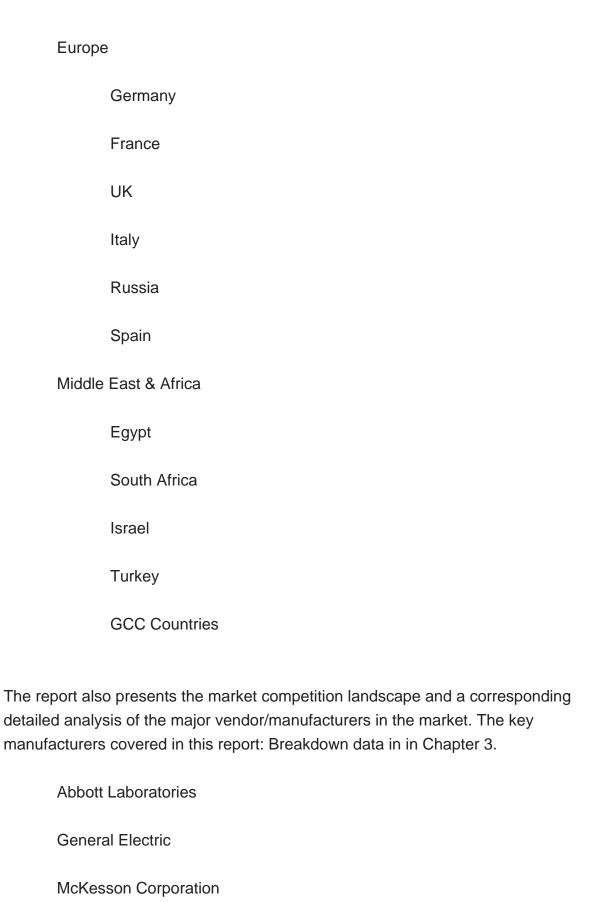
Korea

Southeast Asia

India

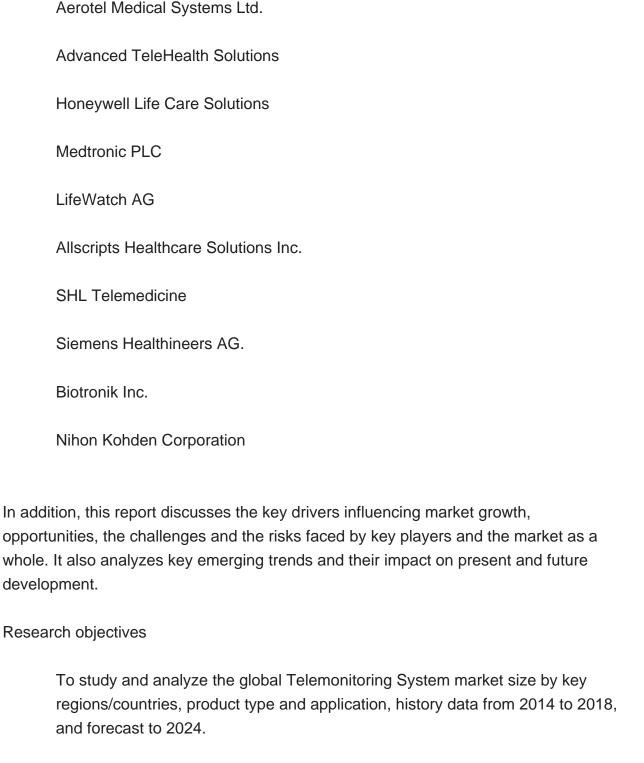
Australia





Koninklijke Philips N.V.





To understand the structure of Telemonitoring System market by identifying its

Focuses on the key global Telemonitoring System players, to define, describe and analyze the value, market share, market competition landscape, SWOT

Global Concentrated Photovoltaic Market Growth (Status and Outlook) 2019-2024

analysis and development plans in next few years.

various subsegments.



To analyze the Telemonitoring System with respect to individual growth trends, future prospects, and their contribution to the total market.

To share detailed information about the key factors influencing the growth of the market (growth potential, opportunities, drivers, industry-specific challenges and risks).

To project the size of Telemonitoring System submarkets, with respect to key regions (along with their respective key countries).

To analyze competitive developments such as expansions, agreements, new product launches and acquisitions in the market.

To strategically profile the key players and comprehensively analyze their growth strategies.



#### **Contents**

## 2019-2024 GLOBAL TELEMONITORING SYSTEM MARKET REPORT (STATUS AND OUTLOOK)

#### 1 SCOPE OF THE REPORT

- 1.1 Market Introduction
- 1.2 Research Objectives
- 1.3 Years Considered
- 1.4 Market Research Methodology
- 1.5 Economic Indicators
- 1.6 Currency Considered

#### **2 EXECUTIVE SUMMARY**

- 2.1 World Market Overview
  - 2.1.1 Global Telemonitoring System Market Size 2014-2024
  - 2.1.2 Telemonitoring System Market Size CAGR by Region
- 2.2 Telemonitoring System Segment by Type
  - 2.2.1 COPD Telemonitoring System
  - 2.2.2 Glucose Level Telemonitoring System
  - 2.2.3 Blood Pressure Telemonitoring System
  - 2.2.4 Cardiac & Monitoring Systems
  - 2.2.5 Others
- 2.3 Telemonitoring System Market Size by Type
  - 2.3.1 Global Telemonitoring System Market Size Market Share by Type (2014-2019)
  - 2.3.2 Global Telemonitoring System Market Size Growth Rate by Type (2014-2019)
- 2.4 Telemonitoring System Segment by Application
  - 2.4.1 Home Care
  - 2.4.2 Long-term Care Centers
  - 2.4.3 Hospital Cares
- 2.5 Telemonitoring System Market Size by Application
- 2.5.1 Global Telemonitoring System Market Size Market Share by Application (2014-2019)
- 2.5.2 Global Telemonitoring System Market Size Growth Rate by Application (2014-2019)

#### 3 GLOBAL TELEMONITORING SYSTEM BY PLAYERS



- 3.1 Global Telemonitoring System Market Size Market Share by Players
- 3.1.1 Global Telemonitoring System Market Size by Players (2017-2019)
- 3.1.2 Global Telemonitoring System Market Size Market Share by Players (2017-2019)
- 3.2 Global Telemonitoring System Key Players Head office and Products Offered
- 3.3 Market Concentration Rate Analysis
  - 3.3.1 Competition Landscape Analysis
  - 3.3.2 Concentration Ratio (CR3, CR5 and CR10) (2017-2019)
- 3.4 New Products and Potential Entrants
- 3.5 Mergers & Acquisitions, Expansion

#### **4 TELEMONITORING SYSTEM BY REGIONS**

- 4.1 Telemonitoring System Market Size by Regions
- 4.2 Americas Telemonitoring System Market Size Growth
- 4.3 APAC Telemonitoring System Market Size Growth
- 4.4 Europe Telemonitoring System Market Size Growth
- 4.5 Middle East & Africa Telemonitoring System Market Size Growth

#### **5 AMERICAS**

- 5.1 Americas Telemonitoring System Market Size by Countries
- 5.2 Americas Telemonitoring System Market Size by Type
- 5.3 Americas Telemonitoring System Market Size by Application
- 5.4 United States
- 5.5 Canada
- 5.6 Mexico
- 5.7 Key Economic Indicators of Few Americas Countries

#### 6 APAC

- 6.1 APAC Telemonitoring System Market Size by Countries
- 6.2 APAC Telemonitoring System Market Size by Type
- 6.3 APAC Telemonitoring System Market Size by Application
- 6.4 China
- 6.5 Japan
- 6.6 Korea
- 6.7 Southeast Asia
- 6.8 India



- 6.9 Australia
- 6.10 Key Economic Indicators of Few APAC Countries

#### **7 EUROPE**

- 7.1 Europe Telemonitoring System by Countries
- 7.2 Europe Telemonitoring System Market Size by Type
- 7.3 Europe Telemonitoring System Market Size by Application
- 7.4 Germany
- 7.5 France
- 7.6 UK
- 7.7 Italy
- 7.8 Russia
- 7.9 Spain
- 7.10 Key Economic Indicators of Few Europe Countries

#### **8 MIDDLE EAST & AFRICA**

- 8.1 Middle East & Africa Telemonitoring System by Countries
- 8.2 Middle East & Africa Telemonitoring System Market Size by Type
- 8.3 Middle East & Africa Telemonitoring System Market Size by Application
- 8.4 Egypt
- 8.5 South Africa
- 8.6 Israel
- 8.7 Turkey
- 8.8 GCC Countries

#### 9 MARKET DRIVERS, CHALLENGES AND TRENDS

- 9.1 Market Drivers and Impact
  - 9.1.1 Growing Demand from Key Regions
  - 9.1.2 Growing Demand from Key Applications and Potential Industries
- 9.2 Market Challenges and Impact
- 9.3 Market Trends

#### 10 GLOBAL TELEMONITORING SYSTEM MARKET FORECAST

- 10.1 Global Telemonitoring System Market Size Forecast (2019-2024)
- 10.2 Global Telemonitoring System Forecast by Regions



- 10.2.1 Global Telemonitoring System Forecast by Regions (2019-2024)
- 10.2.2 Americas Market Forecast
- 10.2.3 APAC Market Forecast
- 10.2.4 Europe Market Forecast
- 10.2.5 Middle East & Africa Market Forecast
- 10.3 Americas Forecast by Countries
  - 10.3.1 United States Market Forecast
  - 10.3.2 Canada Market Forecast
  - 10.3.3 Mexico Market Forecast
  - 10.3.4 Brazil Market Forecast
- 10.4 APAC Forecast by Countries
  - 10.4.1 China Market Forecast
  - 10.4.2 Japan Market Forecast
  - 10.4.3 Korea Market Forecast
  - 10.4.4 Southeast Asia Market Forecast
  - 10.4.5 India Market Forecast
- 10.4.6 Australia Market Forecast
- 10.5 Europe Forecast by Countries
  - 10.5.1 Germany Market Forecast
  - 10.5.2 France Market Forecast
  - 10.5.3 UK Market Forecast
  - 10.5.4 Italy Market Forecast
  - 10.5.5 Russia Market Forecast
  - 10.5.6 Spain Market Forecast
- 10.6 Middle East & Africa Forecast by Countries
  - 10.6.1 Egypt Market Forecast
  - 10.6.2 South Africa Market Forecast
  - 10.6.3 Israel Market Forecast
  - 10.6.4 Turkey Market Forecast
  - 10.6.5 GCC Countries Market Forecast
- 10.7 Global Telemonitoring System Forecast by Type
- 10.8 Global Telemonitoring System Forecast by Application

#### 11 KEY PLAYERS ANALYSIS

- 11.1 Abbott Laboratories
  - 11.1.1 Company Details
  - 11.1.2 Telemonitoring System Product Offered
  - 11.1.3 Abbott Laboratories Telemonitoring System Revenue, Gross Margin and Market



#### Share (2017-2019)

- 11.1.4 Main Business Overview
- 11.1.5 Abbott Laboratories News
- 11.2 General Electric
  - 11.2.1 Company Details
- 11.2.2 Telemonitoring System Product Offered
- 11.2.3 General Electric Telemonitoring System Revenue, Gross Margin and Market Share (2017-2019)
  - 11.2.4 Main Business Overview
  - 11.2.5 General Electric News
- 11.3 McKesson Corporation
  - 11.3.1 Company Details
  - 11.3.2 Telemonitoring System Product Offered
- 11.3.3 McKesson Corporation Telemonitoring System Revenue, Gross Margin and Market Share (2017-2019)
  - 11.3.4 Main Business Overview
  - 11.3.5 McKesson Corporation News
- 11.4 Koninklijke Philips N.V.
  - 11.4.1 Company Details
  - 11.4.2 Telemonitoring System Product Offered
- 11.4.3 Koninklijke Philips N.V. Telemonitoring System Revenue, Gross Margin and Market Share (2017-2019)
  - 11.4.4 Main Business Overview
  - 11.4.5 Koninklijke Philips N.V. News
- 11.5 Aerotel Medical Systems Ltd.
  - 11.5.1 Company Details
  - 11.5.2 Telemonitoring System Product Offered
- 11.5.3 Aerotel Medical Systems Ltd. Telemonitoring System Revenue, Gross Margin and Market Share (2017-2019)
  - 11.5.4 Main Business Overview
  - 11.5.5 Aerotel Medical Systems Ltd. News
- 11.6 Advanced TeleHealth Solutions
  - 11.6.1 Company Details
  - 11.6.2 Telemonitoring System Product Offered
- 11.6.3 Advanced TeleHealth Solutions Telemonitoring System Revenue, Gross Margin and Market Share (2017-2019)
  - 11.6.4 Main Business Overview
  - 11.6.5 Advanced TeleHealth Solutions News
- 11.7 Honeywell Life Care Solutions



- 11.7.1 Company Details
- 11.7.2 Telemonitoring System Product Offered
- 11.7.3 Honeywell Life Care Solutions Telemonitoring System Revenue, Gross Margin and Market Share (2017-2019)
  - 11.7.4 Main Business Overview
  - 11.7.5 Honeywell Life Care Solutions News
- 11.8 Medtronic PLC
  - 11.8.1 Company Details
  - 11.8.2 Telemonitoring System Product Offered
- 11.8.3 Medtronic PLC Telemonitoring System Revenue, Gross Margin and Market Share (2017-2019)
  - 11.8.4 Main Business Overview
  - 11.8.5 Medtronic PLC News
- 11.9 LifeWatch AG
  - 11.9.1 Company Details
  - 11.9.2 Telemonitoring System Product Offered
- 11.9.3 LifeWatch AG Telemonitoring System Revenue, Gross Margin and Market Share (2017-2019)
  - 11.9.4 Main Business Overview
  - 11.9.5 LifeWatch AG News
- 11.10 Allscripts Healthcare Solutions Inc.
  - 11.10.1 Company Details
  - 11.10.2 Telemonitoring System Product Offered
- 11.10.3 Allscripts Healthcare Solutions Inc. Telemonitoring System Revenue, Gross Margin and Market Share (2017-2019)
  - 11.10.4 Main Business Overview
  - 11.10.5 Allscripts Healthcare Solutions Inc. News
- 11.11 SHL Telemedicine
- 11.12 Siemens Healthineers AG.
- 11.13 Biotronik Inc.
- 11.14 Nihon Kohden Corporation

#### 12 RESEARCH FINDINGS AND CONCLUSION



#### **List Of Tables**

#### LIST OF TABLES AND FIGURES

Table Product Specifications of Telemonitoring System

Figure Telemonitoring System Report Years Considered

Figure Market Research Methodology

Figure Global Telemonitoring System Market Size Growth Rate 2014-2024 (\$ Millions)

Table Telemonitoring System Market Size CAGR by Region 2014-2024 (\$ Millions)

Table Major Players of COPD Telemonitoring System

Table Major Players of Glucose Level Telemonitoring System

Table Major Players of Blood Pressure Telemonitoring System

Table Major Players of Cardiac & Monitoring Systems

**Table Major Players of Others** 

Table Market Size by Type (2014-2019) (\$ Millions)

Table Global Telemonitoring System Market Size Market Share by Type (2014-2019)

Figure Global Telemonitoring System Market Size Market Share by Type (2014-2019)

Figure Global COPD Telemonitoring System Market Size Growth Rate

Figure Global Glucose Level Telemonitoring System Market Size Growth Rate

Figure Global Blood Pressure Telemonitoring System Market Size Growth Rate

Figure Global Cardiac & Monitoring Systems Market Size Growth Rate

Figure Global Others Market Size Growth Rate

Figure Telemonitoring System Consumed in Home Care

Figure Global Telemonitoring System Market: Home Care (2014-2019) (\$ Millions)

Figure Global Home Care YoY Growth (\$ Millions)

Figure Telemonitoring System Consumed in Long-term Care Centers

Figure Global Telemonitoring System Market: Long-term Care Centers (2014-2019) (\$ Millions)

Figure Global Long-term Care Centers YoY Growth (\$ Millions)

Figure Telemonitoring System Consumed in Hospital Cares

Figure Global Telemonitoring System Market: Hospital Cares (2014-2019) (\$ Millions)

Figure Global Hospital Cares YoY Growth (\$ Millions)

Table Global Telemonitoring System Market Size by Application (2014-2019) (\$ Millions)

Table Global Telemonitoring System Market Size Market Share by Application (2014-2019)

Figure Global Telemonitoring System Market Size Market Share by Application (2014-2019)

Figure Global Telemonitoring System Market Size in Home Care Growth Rate



Figure Global Telemonitoring System Market Size in Long-term Care Centers Growth Rate

Figure Global Telemonitoring System Market Size in Hospital Cares Growth Rate
Table Global Telemonitoring System Revenue by Players (2017-2019) (\$ Millions)
Table Global Telemonitoring System Revenue Market Share by Players (2017-2019)
Figure Global Telemonitoring System Revenue Market Share by Players in 2018
Table Global Telemonitoring System Key Players Head office and Products Offered
Table Telemonitoring System Concentration Ratio (CR3, CR5 and CR10) (2017-2019)
Table Global Telemonitoring System Market Size by Regions 2014-2019 (\$ Millions)
Table Global Telemonitoring System Market Size Market Share by Regions 2014-2019
Figure Global Telemonitoring System Market Size Market Share by Regions 2014-2019
Figure Americas Telemonitoring System Market Size 2014-2019 (\$ Millions)
Figure APAC Telemonitoring System Market Size 2014-2019 (\$ Millions)
Figure Europe Telemonitoring System Market Size 2014-2019 (\$ Millions)
Figure Middle East & Africa Telemonitoring System Market Size 2014-2019 (\$ Millions)
Table Americas Telemonitoring System Market Size by Countries (2014-2019) (\$ Millions)

Table Americas Telemonitoring System Market Size Market Share by Countries (2014-2019)

Figure Americas Telemonitoring System Market Size Market Share by Countries in 2018

Table Americas Telemonitoring System Market Size by Type (2014-2019) (\$ Millions) Table Americas Telemonitoring System Market Size Market Share by Type (2014-2019) Figure Americas Telemonitoring System Market Size Market Share by Type in 2018 Table Americas Telemonitoring System Market Size by Application (2014-2019) (\$ Millions)

Table Americas Telemonitoring System Market Size Market Share by Application (2014-2019)

Figure Americas Telemonitoring System Market Size Market Share by Application in 2018

Figure United States Telemonitoring System Market Size Growth 2014-2019 (\$ Millions)
Figure Canada Telemonitoring System Market Size Growth 2014-2019 (\$ Millions)
Figure Mexico Telemonitoring System Market Size Growth 2014-2019 (\$ Millions)
Table APAC Telemonitoring System Market Size by Countries (2014-2019) (\$ Millions)
Table APAC Telemonitoring System Market Size Market Share by Countries (2014-2019)

Figure APAC Telemonitoring System Market Size Market Share by Countries in 2018 Table APAC Telemonitoring System Market Size by Type (2014-2019) (\$ Millions) Table APAC Telemonitoring System Market Size Market Share by Type (2014-2019)



Figure APAC Telemonitoring System Market Size Market Share by Type in 2018
Table APAC Telemonitoring System Market Size by Application (2014-2019) (\$ Millions)
Table APAC Telemonitoring System Market Size Market Share by Application
(2014-2019)

Figure APAC Telemonitoring System Market Size Market Share by Application in 2018 Figure China Telemonitoring System Market Size Growth 2014-2019 (\$ Millions) Figure Japan Telemonitoring System Market Size Growth 2014-2019 (\$ Millions) Figure Korea Telemonitoring System Market Size Growth 2014-2019 (\$ Millions) Figure Southeast Asia Telemonitoring System Market Size Growth 2014-2019 (\$ Millions)

Figure India Telemonitoring System Market Size Growth 2014-2019 (\$ Millions)
Figure Australia Telemonitoring System Market Size Growth 2014-2019 (\$ Millions)
Table Europe Telemonitoring System Market Size by Countries (2014-2019) (\$ Millions)
Table Europe Telemonitoring System Market Size Market Share by Countries (2014-2019)

Figure Europe Telemonitoring System Market Size Market Share by Countries in 2018 Table Europe Telemonitoring System Market Size by Type (2014-2019) (\$ Millions) Table Europe Telemonitoring System Market Size Market Share by Type (2014-2019) Figure Europe Telemonitoring System Market Size Market Share by Type in 2018 Table Europe Telemonitoring System Market Size by Application (2014-2019) (\$ Millions)

Table Europe Telemonitoring System Market Size Market Share by Application (2014-2019)

Figure Europe Telemonitoring System Market Size Market Share by Application in 2018
Figure Germany Telemonitoring System Market Size Growth 2014-2019 (\$ Millions)
Figure France Telemonitoring System Market Size Growth 2014-2019 (\$ Millions)
Figure UK Telemonitoring System Market Size Growth 2014-2019 (\$ Millions)
Figure Italy Telemonitoring System Market Size Growth 2014-2019 (\$ Millions)
Figure Russia Telemonitoring System Market Size Growth 2014-2019 (\$ Millions)
Figure Spain Telemonitoring System Market Size Growth 2014-2019 (\$ Millions)
Table Middle East & Africa Telemonitoring System Market Size by Countries
(2014-2019) (\$ Millions)

Table Middle East & Africa Telemonitoring System Market Size Market Share by Countries (2014-2019)

Figure Middle East & Africa Telemonitoring System Market Size Market Share by Countries in 2018

Table Middle East & Africa Telemonitoring System Market Size by Type (2014-2019) (\$ Millions)

Table Middle East & Africa Telemonitoring System Market Size Market Share by Type



(2014-2019)

Figure Middle East & Africa Telemonitoring System Market Size Market Share by Type in 2018

Table Middle East & Africa Telemonitoring System Market Size by Application (2014-2019) (\$ Millions)

Table Middle East & Africa Telemonitoring System Market Size Market Share by Application (2014-2019)

Figure Middle East & Africa Telemonitoring System Market Size Market Share by Application in 2018

Figure Egypt Telemonitoring System Market Size Growth 2014-2019 (\$ Millions)

Figure South Africa Telemonitoring System Market Size Growth 2014-2019 (\$ Millions)

Figure Israel Telemonitoring System Market Size Growth 2014-2019 (\$ Millions)

Figure Turkey Telemonitoring System Market Size Growth 2014-2019 (\$ Millions)

Figure GCC Countries Telemonitoring System Market Size Growth 2014-2019 (\$ Millions)

Figure Global Telemonitoring System arket Size Forecast (2019-2024) (\$ Millions)

Table Global Telemonitoring System Market Size Forecast by Regions (2019-2024) (\$ Millions)

Table Global Telemonitoring System Market Size Market Share Forecast by Regions

Figure Americas Telemonitoring System Market Size 2019-2024 (\$ Millions)

Figure APAC Telemonitoring System Market Size 2019-2024 (\$ Millions)

Figure Europe Telemonitoring System Market Size 2019-2024 (\$ Millions)

Figure Middle East & Africa Telemonitoring System Market Size 2019-2024 (\$ Millions)

Figure United States Telemonitoring System Market Size 2019-2024 (\$ Millions)

Figure Canada Telemonitoring System Market Size 2019-2024 (\$ Millions)

Figure Mexico Telemonitoring System Market Size 2019-2024 (\$ Millions)

Figure Brazil Telemonitoring System Market Size 2019-2024 (\$ Millions)

Figure China Telemonitoring System Market Size 2019-2024 (\$ Millions)

Figure Japan Telemonitoring System Market Size 2019-2024 (\$ Millions)

Figure Korea Telemonitoring System Market Size 2019-2024 (\$ Millions)

Figure Southeast Asia Telemonitoring System Market Size 2019-2024 (\$ Millions)

Figure India Telemonitoring System Market Size 2019-2024 (\$ Millions)

Figure Australia Telemonitoring System Market Size 2019-2024 (\$ Millions)

Figure Germany Telemonitoring System Market Size 2019-2024 (\$ Millions)

Figure France Telemonitoring System Market Size 2019-2024 (\$ Millions)

Figure UK Telemonitoring System Market Size 2019-2024 (\$ Millions)

Figure Italy Telemonitoring System Market Size 2019-2024 (\$ Millions)

Figure Russia Telemonitoring System Market Size 2019-2024 (\$ Millions)

Figure Spain Telemonitoring System Market Size 2019-2024 (\$ Millions)



Figure Egypt Telemonitoring System Market Size 2019-2024 (\$ Millions)

Figure South Africa Telemonitoring System Market Size 2019-2024 (\$ Millions)

Figure Israel Telemonitoring System Market Size 2019-2024 (\$ Millions)

Figure Turkey Telemonitoring System Market Size 2019-2024 (\$ Millions)

Figure GCC Countries Telemonitoring System Market Size 2019-2024 (\$ Millions)

Table Global Telemonitoring System Market Size Forecast by Type (2019-2024) (\$ Millions)

Table Global Telemonitoring System Market Size Market Share Forecast by Type (2019-2024)

Table Global Telemonitoring System Market Size Forecast by Application (2019-2024) (\$ Millions)

Table Global Telemonitoring System Market Size Market Share Forecast by Application (2019-2024)

Table Abbott Laboratories Basic Information, Head Office, Major Market Areas and Its Competitors

Table Abbott Laboratories Telemonitoring System Revenue and Gross Margin (2017-2019)

Figure Abbott Laboratories Telemonitoring System Market Share (2017-2019)
Table General Electric Basic Information, Head Office, Major Market Areas and Its
Competitors

Table General Electric Telemonitoring System Revenue and Gross Margin (2017-2019) Figure General Electric Telemonitoring System Market Share (2017-2019)

Table McKesson Corporation Basic Information, Head Office, Major Market Areas and Its Competitors

Table McKesson Corporation Telemonitoring System Revenue and Gross Margin (2017-2019)

Figure McKesson Corporation Telemonitoring System Market Share (2017-2019) Table Koninklijke Philips N.V. Basic Information, Head Office, Major Market Areas and Its Competitors

Table Koninklijke Philips N.V. Telemonitoring System Revenue and Gross Margin (2017-2019)

Figure Koninklijke Philips N.V. Telemonitoring System Market Share (2017-2019)
Table Aerotel Medical Systems Ltd. Basic Information, Head Office, Major Market Areas and Its Competitors

Table Aerotel Medical Systems Ltd. Telemonitoring System Revenue and Gross Margin (2017-2019)

Figure Aerotel Medical Systems Ltd. Telemonitoring System Market Share (2017-2019) Table Advanced TeleHealth Solutions Basic Information, Head Office, Major Market Areas and Its Competitors



Table Advanced TeleHealth Solutions Telemonitoring System Revenue and Gross Margin (2017-2019)

Figure Advanced TeleHealth Solutions Telemonitoring System Market Share (2017-2019)

Table Honeywell Life Care Solutions Basic Information, Head Office, Major Market Areas and Its Competitors

Table Honeywell Life Care Solutions Telemonitoring System Revenue and Gross Margin (2017-2019)

Figure Honeywell Life Care Solutions Telemonitoring System Market Share (2017-2019) Table Medtronic PLC Basic Information, Head Office, Major Market Areas and Its Competitors

Table Medtronic PLC Telemonitoring System Revenue and Gross Margin (2017-2019) Figure Medtronic PLC Telemonitoring System Market Share (2017-2019)

Table LifeWatch AG Basic Information, Head Office, Major Market Areas and Its Competitors

Table LifeWatch AG Telemonitoring System Revenue and Gross Margin (2017-2019) Figure LifeWatch AG Telemonitoring System Market Share (2017-2019)

Table Allscripts Healthcare Solutions Inc. Basic Information, Head Office, Major Market Areas and Its Competitors

Table Allscripts Healthcare Solutions Inc. Telemonitoring System Revenue and Gross Margin (2017-2019)

Figure Allscripts Healthcare Solutions Inc. Telemonitoring System Market Share (2017-2019)

Table SHL Telemedicine Basic Information, Head Office, Major Market Areas and Its Competitors

Table Siemens Healthineers AG. Basic Information, Head Office, Major Market Areas and Its Competitors

Table Biotronik Inc. Basic Information, Head Office, Major Market Areas and Its Competitors

Table Nihon Kohden Corporation Basic Information, Head Office, Major Market Areas and Its Competitors



#### I would like to order

Product name: Global Concentrated Photovoltaic Market Growth (Status and Outlook) 2019-2024

Product link: https://marketpublishers.com/r/GE18ED89FF8EN.html

Price: US\$ 3,660.00 (Single User License / Electronic Delivery)

If you want to order Corporate License or Hard Copy, please, contact our Customer

Service:

info@marketpublishers.com

### **Payment**

To pay by Credit Card (Visa, MasterCard, American Express, PayPal), please, click button on product page <a href="https://marketpublishers.com/r/GE18ED89FF8EN.html">https://marketpublishers.com/r/GE18ED89FF8EN.html</a>

To pay by Wire Transfer, please, fill in your contact details in the form below:

First name:	
Last name:	
Email:	
Company:	
Address:	
City:	
Zip code:	
Country:	
Tel:	
Fax:	
Your message:	
	**All fields are required
	Custumer signature

Please, note that by ordering from marketpublishers.com you are agreeing to our Terms & Conditions at <a href="https://marketpublishers.com/docs/terms.html">https://marketpublishers.com/docs/terms.html</a>

To place an order via fax simply print this form, fill in the information below and fax the completed form to +44 20 7900 3970