

Global Compressor Condensing Unit Market Growth 2023-2029

https://marketpublishers.com/r/G7B6EA23F891EN.html

Date: October 2023

Pages: 106

Price: US\$ 3,660.00 (Single User License)

ID: G7B6EA23F891EN

Abstracts

The report requires updating with new data and is sent in 48 hours after order is placed.

According to our LPI (LP Information) latest study, the global Compressor Condensing Unit market size was valued at US\$ million in 2022. With growing demand in downstream market, the Compressor Condensing Unit is forecast to a readjusted size of US\$ million by 2029 with a CAGR of % during review period.

The research report highlights the growth potential of the global Compressor Condensing Unit market. Compressor Condensing Unit are expected to show stable growth in the future market. However, product differentiation, reducing costs, and supply chain optimization remain crucial for the widespread adoption of Compressor Condensing Unit. Market players need to invest in research and development, forge strategic partnerships, and align their offerings with evolving consumer preferences to capitalize on the immense opportunities presented by the Compressor Condensing Unit market.

Key Features:

The report on Compressor Condensing Unit market reflects various aspects and provide valuable insights into the industry.

Market Size and Growth: The research report provide an overview of the current size and growth of the Compressor Condensing Unit market. It may include historical data, market segmentation by Type (e.g., Water-cooled, Air-cooled), and regional breakdowns.



Market Drivers and Challenges: The report can identify and analyse the factors driving the growth of the Compressor Condensing Unit market, such as government regulations, environmental concerns, technological advancements, and changing consumer preferences. It can also highlight the challenges faced by the industry, including infrastructure limitations, range anxiety, and high upfront costs.

Competitive Landscape: The research report provides analysis of the competitive landscape within the Compressor Condensing Unit market. It includes profiles of key players, their market share, strategies, and product offerings. The report can also highlight emerging players and their potential impact on the market.

Technological Developments: The research report can delve into the latest technological developments in the Compressor Condensing Unit industry. This include advancements in Compressor Condensing Unit technology, Compressor Condensing Unit new entrants, Compressor Condensing Unit new investment, and other innovations that are shaping the future of Compressor Condensing Unit.

Downstream Procumbent Preference: The report can shed light on customer procumbent behaviour and adoption trends in the Compressor Condensing Unit market. It includes factors influencing customer 'purchasing decisions, preferences for Compressor Condensing Unit product.

Government Policies and Incentives: The research report analyse the impact of government policies and incentives on the Compressor Condensing Unit market. This may include an assessment of regulatory frameworks, subsidies, tax incentives, and other measures aimed at promoting Compressor Condensing Unit market. The report also evaluates the effectiveness of these policies in driving market growth.

Environmental Impact and Sustainability: The research report assess the environmental impact and sustainability aspects of the Compressor Condensing Unit market.

Market Forecasts and Future Outlook: Based on the analysis conducted, the research report provide market forecasts and outlook for the Compressor Condensing Unit industry. This includes projections of market size, growth rates, regional trends, and predictions on technological advancements and policy developments.

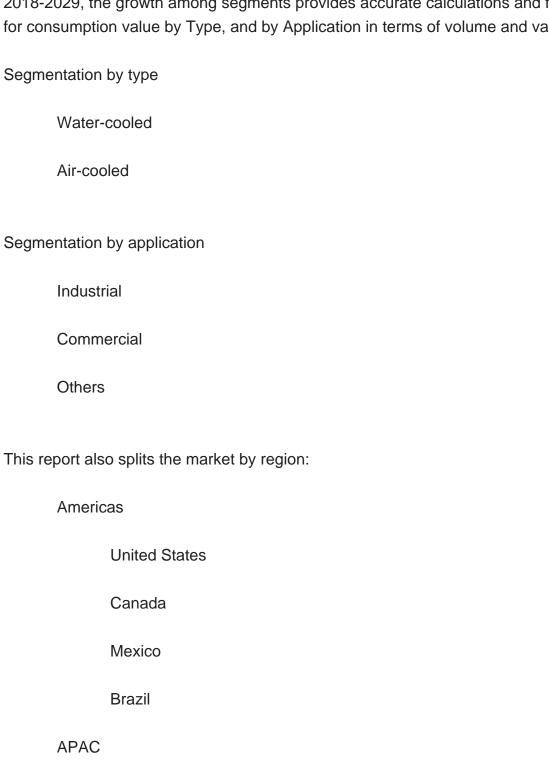
Recommendations and Opportunities: The report conclude with recommendations for industry stakeholders, policymakers, and investors. It highlights potential opportunities for market players to capitalize on emerging trends, overcome challenges, and



contribute to the growth and development of the Compressor Condensing Unit market.

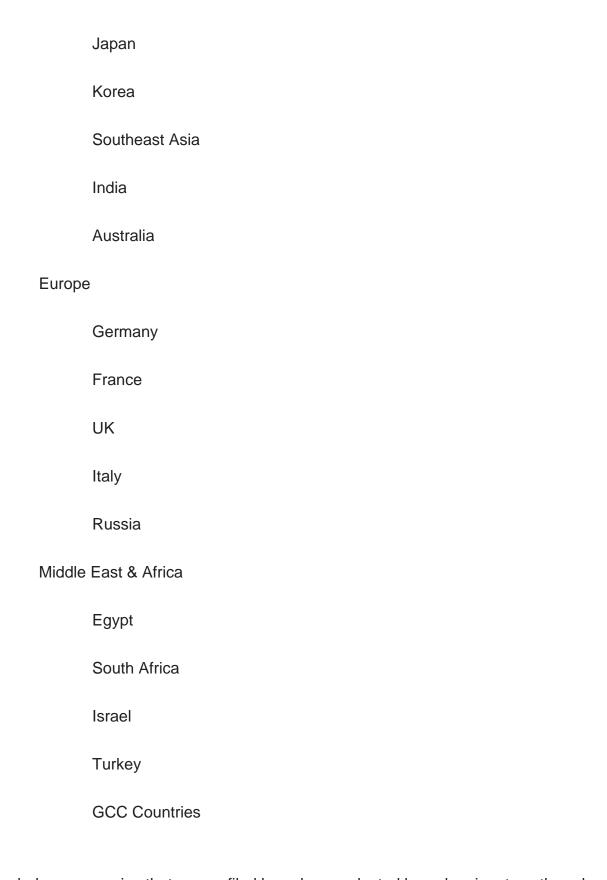
Market Segmentation:

Compressor Condensing Unit market is split by Type and by Application. For the period 2018-2029, the growth among segments provides accurate calculations and forecasts for consumption value by Type, and by Application in terms of volume and value.



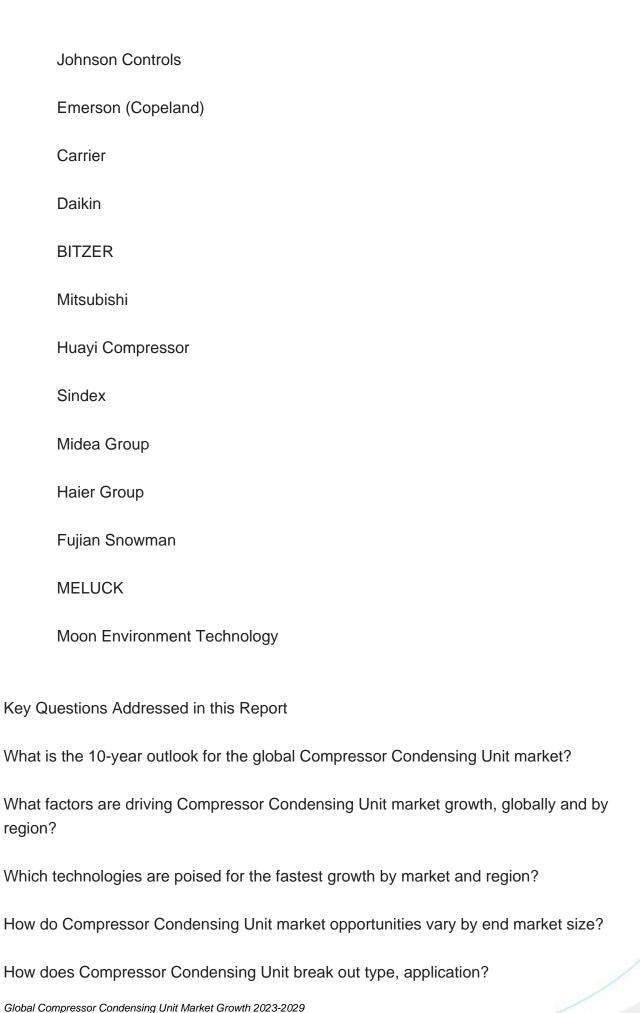
China





The below companies that are profiled have been selected based on inputs gathered from primary experts and analyzing the company's coverage, product portfolio, its market penetration.







Contents

1 SCOPE OF THE REPORT

- 1.1 Market Introduction
- 1.2 Years Considered
- 1.3 Research Objectives
- 1.4 Market Research Methodology
- 1.5 Research Process and Data Source
- 1.6 Economic Indicators
- 1.7 Currency Considered
- 1.8 Market Estimation Caveats

2 EXECUTIVE SUMMARY

- 2.1 World Market Overview
 - 2.1.1 Global Compressor Condensing Unit Annual Sales 2018-2029
- 2.1.2 World Current & Future Analysis for Compressor Condensing Unit by Geographic Region, 2018, 2022 & 2029
- 2.1.3 World Current & Future Analysis for Compressor Condensing Unit by Country/Region, 2018, 2022 & 2029
- 2.2 Compressor Condensing Unit Segment by Type
 - 2.2.1 Water-cooled
 - 2.2.2 Air-cooled
- 2.3 Compressor Condensing Unit Sales by Type
 - 2.3.1 Global Compressor Condensing Unit Sales Market Share by Type (2018-2023)
- 2.3.2 Global Compressor Condensing Unit Revenue and Market Share by Type (2018-2023)
- 2.3.3 Global Compressor Condensing Unit Sale Price by Type (2018-2023)
- 2.4 Compressor Condensing Unit Segment by Application
 - 2.4.1 Industrial
 - 2.4.2 Commercial
 - 2.4.3 Others
- 2.5 Compressor Condensing Unit Sales by Application
- 2.5.1 Global Compressor Condensing Unit Sale Market Share by Application (2018-2023)
- 2.5.2 Global Compressor Condensing Unit Revenue and Market Share by Application (2018-2023)
 - 2.5.3 Global Compressor Condensing Unit Sale Price by Application (2018-2023)



3 GLOBAL COMPRESSOR CONDENSING UNIT BY COMPANY

- 3.1 Global Compressor Condensing Unit Breakdown Data by Company
 - 3.1.1 Global Compressor Condensing Unit Annual Sales by Company (2018-2023)
- 3.1.2 Global Compressor Condensing Unit Sales Market Share by Company (2018-2023)
- 3.2 Global Compressor Condensing Unit Annual Revenue by Company (2018-2023)
 - 3.2.1 Global Compressor Condensing Unit Revenue by Company (2018-2023)
- 3.2.2 Global Compressor Condensing Unit Revenue Market Share by Company (2018-2023)
- 3.3 Global Compressor Condensing Unit Sale Price by Company
- 3.4 Key Manufacturers Compressor Condensing Unit Producing Area Distribution, Sales Area, Product Type
 - 3.4.1 Key Manufacturers Compressor Condensing Unit Product Location Distribution
- 3.4.2 Players Compressor Condensing Unit Products Offered
- 3.5 Market Concentration Rate Analysis
 - 3.5.1 Competition Landscape Analysis
 - 3.5.2 Concentration Ratio (CR3, CR5 and CR10) & (2018-2023)
- 3.6 New Products and Potential Entrants
- 3.7 Mergers & Acquisitions, Expansion

4 WORLD HISTORIC REVIEW FOR COMPRESSOR CONDENSING UNIT BY GEOGRAPHIC REGION

- 4.1 World Historic Compressor Condensing Unit Market Size by Geographic Region (2018-2023)
- 4.1.1 Global Compressor Condensing Unit Annual Sales by Geographic Region (2018-2023)
- 4.1.2 Global Compressor Condensing Unit Annual Revenue by Geographic Region (2018-2023)
- 4.2 World Historic Compressor Condensing Unit Market Size by Country/Region (2018-2023)
- 4.2.1 Global Compressor Condensing Unit Annual Sales by Country/Region (2018-2023)
- 4.2.2 Global Compressor Condensing Unit Annual Revenue by Country/Region (2018-2023)
- 4.3 Americas Compressor Condensing Unit Sales Growth
- 4.4 APAC Compressor Condensing Unit Sales Growth



- 4.5 Europe Compressor Condensing Unit Sales Growth
- 4.6 Middle East & Africa Compressor Condensing Unit Sales Growth

5 AMERICAS

- 5.1 Americas Compressor Condensing Unit Sales by Country
- 5.1.1 Americas Compressor Condensing Unit Sales by Country (2018-2023)
- 5.1.2 Americas Compressor Condensing Unit Revenue by Country (2018-2023)
- 5.2 Americas Compressor Condensing Unit Sales by Type
- 5.3 Americas Compressor Condensing Unit Sales by Application
- 5.4 United States
- 5.5 Canada
- 5.6 Mexico
- 5.7 Brazil

6 APAC

- 6.1 APAC Compressor Condensing Unit Sales by Region
 - 6.1.1 APAC Compressor Condensing Unit Sales by Region (2018-2023)
 - 6.1.2 APAC Compressor Condensing Unit Revenue by Region (2018-2023)
- 6.2 APAC Compressor Condensing Unit Sales by Type
- 6.3 APAC Compressor Condensing Unit Sales by Application
- 6.4 China
- 6.5 Japan
- 6.6 South Korea
- 6.7 Southeast Asia
- 6.8 India
- 6.9 Australia
- 6.10 China Taiwan

7 EUROPE

- 7.1 Europe Compressor Condensing Unit by Country
 - 7.1.1 Europe Compressor Condensing Unit Sales by Country (2018-2023)
 - 7.1.2 Europe Compressor Condensing Unit Revenue by Country (2018-2023)
- 7.2 Europe Compressor Condensing Unit Sales by Type
- 7.3 Europe Compressor Condensing Unit Sales by Application
- 7.4 Germany
- 7.5 France



- 7.6 UK
- 7.7 Italy
- 7.8 Russia

8 MIDDLE EAST & AFRICA

- 8.1 Middle East & Africa Compressor Condensing Unit by Country
- 8.1.1 Middle East & Africa Compressor Condensing Unit Sales by Country (2018-2023)
- 8.1.2 Middle East & Africa Compressor Condensing Unit Revenue by Country (2018-2023)
- 8.2 Middle East & Africa Compressor Condensing Unit Sales by Type
- 8.3 Middle East & Africa Compressor Condensing Unit Sales by Application
- 8.4 Egypt
- 8.5 South Africa
- 8.6 Israel
- 8.7 Turkey
- 8.8 GCC Countries

9 MARKET DRIVERS, CHALLENGES AND TRENDS

- 9.1 Market Drivers & Growth Opportunities
- 9.2 Market Challenges & Risks
- 9.3 Industry Trends

10 MANUFACTURING COST STRUCTURE ANALYSIS

- 10.1 Raw Material and Suppliers
- 10.2 Manufacturing Cost Structure Analysis of Compressor Condensing Unit
- 10.3 Manufacturing Process Analysis of Compressor Condensing Unit
- 10.4 Industry Chain Structure of Compressor Condensing Unit

11 MARKETING, DISTRIBUTORS AND CUSTOMER

- 11.1 Sales Channel
 - 11.1.1 Direct Channels
 - 11.1.2 Indirect Channels
- 11.2 Compressor Condensing Unit Distributors
- 11.3 Compressor Condensing Unit Customer



12 WORLD FORECAST REVIEW FOR COMPRESSOR CONDENSING UNIT BY GEOGRAPHIC REGION

- 12.1 Global Compressor Condensing Unit Market Size Forecast by Region
 - 12.1.1 Global Compressor Condensing Unit Forecast by Region (2024-2029)
- 12.1.2 Global Compressor Condensing Unit Annual Revenue Forecast by Region (2024-2029)
- 12.2 Americas Forecast by Country
- 12.3 APAC Forecast by Region
- 12.4 Europe Forecast by Country
- 12.5 Middle East & Africa Forecast by Country
- 12.6 Global Compressor Condensing Unit Forecast by Type
- 12.7 Global Compressor Condensing Unit Forecast by Application

13 KEY PLAYERS ANALYSIS

- 13.1 Johnson Controls
 - 13.1.1 Johnson Controls Company Information
- 13.1.2 Johnson Controls Compressor Condensing Unit Product Portfolios and Specifications
- 13.1.3 Johnson Controls Compressor Condensing Unit Sales, Revenue, Price and Gross Margin (2018-2023)
 - 13.1.4 Johnson Controls Main Business Overview
 - 13.1.5 Johnson Controls Latest Developments
- 13.2 Emerson (Copeland)
 - 13.2.1 Emerson (Copeland) Company Information
- 13.2.2 Emerson (Copeland) Compressor Condensing Unit Product Portfolios and Specifications
- 13.2.3 Emerson (Copeland) Compressor Condensing Unit Sales, Revenue, Price and Gross Margin (2018-2023)
 - 13.2.4 Emerson (Copeland) Main Business Overview
 - 13.2.5 Emerson (Copeland) Latest Developments
- 13.3 Carrier
 - 13.3.1 Carrier Company Information
 - 13.3.2 Carrier Compressor Condensing Unit Product Portfolios and Specifications
- 13.3.3 Carrier Compressor Condensing Unit Sales, Revenue, Price and Gross Margin (2018-2023)
 - 13.3.4 Carrier Main Business Overview



- 13.3.5 Carrier Latest Developments
- 13.4 Daikin
 - 13.4.1 Daikin Company Information
 - 13.4.2 Daikin Compressor Condensing Unit Product Portfolios and Specifications
- 13.4.3 Daikin Compressor Condensing Unit Sales, Revenue, Price and Gross Margin (2018-2023)
 - 13.4.4 Daikin Main Business Overview
 - 13.4.5 Daikin Latest Developments
- 13.5 BITZER
 - 13.5.1 BITZER Company Information
 - 13.5.2 BITZER Compressor Condensing Unit Product Portfolios and Specifications
- 13.5.3 BITZER Compressor Condensing Unit Sales, Revenue, Price and Gross Margin (2018-2023)
 - 13.5.4 BITZER Main Business Overview
- 13.5.5 BITZER Latest Developments
- 13.6 Mitsubishi
 - 13.6.1 Mitsubishi Company Information
 - 13.6.2 Mitsubishi Compressor Condensing Unit Product Portfolios and Specifications
- 13.6.3 Mitsubishi Compressor Condensing Unit Sales, Revenue, Price and Gross Margin (2018-2023)
 - 13.6.4 Mitsubishi Main Business Overview
 - 13.6.5 Mitsubishi Latest Developments
- 13.7 Huayi Compressor
 - 13.7.1 Huayi Compressor Company Information
- 13.7.2 Huayi Compressor Compressor Condensing Unit Product Portfolios and Specifications
- 13.7.3 Huayi Compressor Compressor Condensing Unit Sales, Revenue, Price and Gross Margin (2018-2023)
 - 13.7.4 Huayi Compressor Main Business Overview
 - 13.7.5 Huayi Compressor Latest Developments
- 13.8 Sindex
 - 13.8.1 Sindex Company Information
 - 13.8.2 Sindex Compressor Condensing Unit Product Portfolios and Specifications
- 13.8.3 Sindex Compressor Condensing Unit Sales, Revenue, Price and Gross Margin (2018-2023)
 - 13.8.4 Sindex Main Business Overview
 - 13.8.5 Sindex Latest Developments
- 13.9 Midea Group
- 13.9.1 Midea Group Company Information



- 13.9.2 Midea Group Compressor Condensing Unit Product Portfolios and Specifications
- 13.9.3 Midea Group Compressor Condensing Unit Sales, Revenue, Price and Gross Margin (2018-2023)
 - 13.9.4 Midea Group Main Business Overview
 - 13.9.5 Midea Group Latest Developments
- 13.10 Haier Group
 - 13.10.1 Haier Group Company Information
- 13.10.2 Haier Group Compressor Condensing Unit Product Portfolios and Specifications
- 13.10.3 Haier Group Compressor Condensing Unit Sales, Revenue, Price and Gross Margin (2018-2023)
 - 13.10.4 Haier Group Main Business Overview
 - 13.10.5 Haier Group Latest Developments
- 13.11 Fujian Snowman
 - 13.11.1 Fujian Snowman Company Information
- 13.11.2 Fujian Snowman Compressor Condensing Unit Product Portfolios and Specifications
- 13.11.3 Fujian Snowman Compressor Condensing Unit Sales, Revenue, Price and Gross Margin (2018-2023)
 - 13.11.4 Fujian Snowman Main Business Overview
 - 13.11.5 Fujian Snowman Latest Developments
- **13.12 MELUCK**
 - 13.12.1 MELUCK Company Information
 - 13.12.2 MELUCK Compressor Condensing Unit Product Portfolios and Specifications
- 13.12.3 MELUCK Compressor Condensing Unit Sales, Revenue, Price and Gross Margin (2018-2023)
 - 13.12.4 MELUCK Main Business Overview
 - 13.12.5 MELUCK Latest Developments
- 13.13 Moon Environment Technology
 - 13.13.1 Moon Environment Technology Company Information
- 13.13.2 Moon Environment Technology Compressor Condensing Unit Product Portfolios and Specifications
- 13.13.3 Moon Environment Technology Compressor Condensing Unit Sales,
- Revenue, Price and Gross Margin (2018-2023)
 - 13.13.4 Moon Environment Technology Main Business Overview
 - 13.13.5 Moon Environment Technology Latest Developments

14 RESEARCH FINDINGS AND CONCLUSION







List Of Tables

LIST OF TABLES

- Table 1. Compressor Condensing Unit Annual Sales CAGR by Geographic Region (2018, 2022 & 2029) & (\$ millions)
- Table 2. Compressor Condensing Unit Annual Sales CAGR by Country/Region (2018, 2022 & 2029) & (\$ millions)
- Table 3. Major Players of Water-cooled
- Table 4. Major Players of Air-cooled
- Table 5. Global Compressor Condensing Unit Sales by Type (2018-2023) & (Units)
- Table 6. Global Compressor Condensing Unit Sales Market Share by Type (2018-2023)
- Table 7. Global Compressor Condensing Unit Revenue by Type (2018-2023) & (\$ million)
- Table 8. Global Compressor Condensing Unit Revenue Market Share by Type (2018-2023)
- Table 9. Global Compressor Condensing Unit Sale Price by Type (2018-2023) & (US\$/Unit)
- Table 10. Global Compressor Condensing Unit Sales by Application (2018-2023) & (Units)
- Table 11. Global Compressor Condensing Unit Sales Market Share by Application (2018-2023)
- Table 12. Global Compressor Condensing Unit Revenue by Application (2018-2023)
- Table 13. Global Compressor Condensing Unit Revenue Market Share by Application (2018-2023)
- Table 14. Global Compressor Condensing Unit Sale Price by Application (2018-2023) & (US\$/Unit)
- Table 15. Global Compressor Condensing Unit Sales by Company (2018-2023) & (Units)
- Table 16. Global Compressor Condensing Unit Sales Market Share by Company (2018-2023)
- Table 17. Global Compressor Condensing Unit Revenue by Company (2018-2023) (\$ Millions)
- Table 18. Global Compressor Condensing Unit Revenue Market Share by Company (2018-2023)
- Table 19. Global Compressor Condensing Unit Sale Price by Company (2018-2023) & (US\$/Unit)
- Table 20. Key Manufacturers Compressor Condensing Unit Producing Area Distribution and Sales Area



- Table 21. Players Compressor Condensing Unit Products Offered
- Table 22. Compressor Condensing Unit Concentration Ratio (CR3, CR5 and CR10) & (2018-2023)
- Table 23. New Products and Potential Entrants
- Table 24. Mergers & Acquisitions, Expansion
- Table 25. Global Compressor Condensing Unit Sales by Geographic Region (2018-2023) & (Units)
- Table 26. Global Compressor Condensing Unit Sales Market Share Geographic Region (2018-2023)
- Table 27. Global Compressor Condensing Unit Revenue by Geographic Region (2018-2023) & (\$ millions)
- Table 28. Global Compressor Condensing Unit Revenue Market Share by Geographic Region (2018-2023)
- Table 29. Global Compressor Condensing Unit Sales by Country/Region (2018-2023) & (Units)
- Table 30. Global Compressor Condensing Unit Sales Market Share by Country/Region (2018-2023)
- Table 31. Global Compressor Condensing Unit Revenue by Country/Region (2018-2023) & (\$ millions)
- Table 32. Global Compressor Condensing Unit Revenue Market Share by Country/Region (2018-2023)
- Table 33. Americas Compressor Condensing Unit Sales by Country (2018-2023) & (Units)
- Table 34. Americas Compressor Condensing Unit Sales Market Share by Country (2018-2023)
- Table 35. Americas Compressor Condensing Unit Revenue by Country (2018-2023) & (\$ Millions)
- Table 36. Americas Compressor Condensing Unit Revenue Market Share by Country (2018-2023)
- Table 37. Americas Compressor Condensing Unit Sales by Type (2018-2023) & (Units)
- Table 38. Americas Compressor Condensing Unit Sales by Application (2018-2023) & (Units)
- Table 39. APAC Compressor Condensing Unit Sales by Region (2018-2023) & (Units)
- Table 40. APAC Compressor Condensing Unit Sales Market Share by Region (2018-2023)
- Table 41. APAC Compressor Condensing Unit Revenue by Region (2018-2023) & (\$ Millions)
- Table 42. APAC Compressor Condensing Unit Revenue Market Share by Region (2018-2023)



- Table 43. APAC Compressor Condensing Unit Sales by Type (2018-2023) & (Units)
- Table 44. APAC Compressor Condensing Unit Sales by Application (2018-2023) & (Units)
- Table 45. Europe Compressor Condensing Unit Sales by Country (2018-2023) & (Units)
- Table 46. Europe Compressor Condensing Unit Sales Market Share by Country (2018-2023)
- Table 47. Europe Compressor Condensing Unit Revenue by Country (2018-2023) & (\$ Millions)
- Table 48. Europe Compressor Condensing Unit Revenue Market Share by Country (2018-2023)
- Table 49. Europe Compressor Condensing Unit Sales by Type (2018-2023) & (Units)
- Table 50. Europe Compressor Condensing Unit Sales by Application (2018-2023) & (Units)
- Table 51. Middle East & Africa Compressor Condensing Unit Sales by Country (2018-2023) & (Units)
- Table 52. Middle East & Africa Compressor Condensing Unit Sales Market Share by Country (2018-2023)
- Table 53. Middle East & Africa Compressor Condensing Unit Revenue by Country (2018-2023) & (\$ Millions)
- Table 54. Middle East & Africa Compressor Condensing Unit Revenue Market Share by Country (2018-2023)
- Table 55. Middle East & Africa Compressor Condensing Unit Sales by Type (2018-2023) & (Units)
- Table 56. Middle East & Africa Compressor Condensing Unit Sales by Application (2018-2023) & (Units)
- Table 57. Key Market Drivers & Growth Opportunities of Compressor Condensing Unit
- Table 58. Key Market Challenges & Risks of Compressor Condensing Unit
- Table 59. Key Industry Trends of Compressor Condensing Unit
- Table 60. Compressor Condensing Unit Raw Material
- Table 61. Key Suppliers of Raw Materials
- Table 62. Compressor Condensing Unit Distributors List
- Table 63. Compressor Condensing Unit Customer List
- Table 64. Global Compressor Condensing Unit Sales Forecast by Region (2024-2029) & (Units)
- Table 65. Global Compressor Condensing Unit Revenue Forecast by Region (2024-2029) & (\$ millions)
- Table 66. Americas Compressor Condensing Unit Sales Forecast by Country (2024-2029) & (Units)
- Table 67. Americas Compressor Condensing Unit Revenue Forecast by Country



(2024-2029) & (\$ millions)

Table 68. APAC Compressor Condensing Unit Sales Forecast by Region (2024-2029) & (Units)

Table 69. APAC Compressor Condensing Unit Revenue Forecast by Region (2024-2029) & (\$ millions)

Table 70. Europe Compressor Condensing Unit Sales Forecast by Country (2024-2029) & (Units)

Table 71. Europe Compressor Condensing Unit Revenue Forecast by Country (2024-2029) & (\$ millions)

Table 72. Middle East & Africa Compressor Condensing Unit Sales Forecast by Country (2024-2029) & (Units)

Table 73. Middle East & Africa Compressor Condensing Unit Revenue Forecast by Country (2024-2029) & (\$ millions)

Table 74. Global Compressor Condensing Unit Sales Forecast by Type (2024-2029) & (Units)

Table 75. Global Compressor Condensing Unit Revenue Forecast by Type (2024-2029) & (\$ Millions)

Table 76. Global Compressor Condensing Unit Sales Forecast by Application (2024-2029) & (Units)

Table 77. Global Compressor Condensing Unit Revenue Forecast by Application (2024-2029) & (\$ Millions)

Table 78. Johnson Controls Basic Information, Compressor Condensing Unit Manufacturing Base, Sales Area and Its Competitors

Table 79. Johnson Controls Compressor Condensing Unit Product Portfolios and Specifications

Table 80. Johnson Controls Compressor Condensing Unit Sales (Units), Revenue (\$ Million), Price (US\$/Unit) and Gross Margin (2018-2023)

Table 81. Johnson Controls Main Business

Table 82. Johnson Controls Latest Developments

Table 83. Emerson (Copeland) Basic Information, Compressor Condensing Unit Manufacturing Base, Sales Area and Its Competitors

Table 84. Emerson (Copeland) Compressor Condensing Unit Product Portfolios and Specifications

Table 85. Emerson (Copeland) Compressor Condensing Unit Sales (Units), Revenue (\$ Million), Price (US\$/Unit) and Gross Margin (2018-2023)

Table 86. Emerson (Copeland) Main Business

Table 87. Emerson (Copeland) Latest Developments

Table 88. Carrier Basic Information, Compressor Condensing Unit Manufacturing Base, Sales Area and Its Competitors



Table 89. Carrier Compressor Condensing Unit Product Portfolios and Specifications

Table 90. Carrier Compressor Condensing Unit Sales (Units), Revenue (\$ Million), Price (US\$/Unit) and Gross Margin (2018-2023)

Table 91. Carrier Main Business

Table 92. Carrier Latest Developments

Table 93. Daikin Basic Information, Compressor Condensing Unit Manufacturing Base,

Sales Area and Its Competitors

Table 94. Daikin Compressor Condensing Unit Product Portfolios and Specifications

Table 95. Daikin Compressor Condensing Unit Sales (Units), Revenue (\$ Million), Price (US\$/Unit) and Gross Margin (2018-2023)

Table 96. Daikin Main Business

Table 97. Daikin Latest Developments

Table 98. BITZER Basic Information, Compressor Condensing Unit Manufacturing

Base, Sales Area and Its Competitors

Table 99. BITZER Compressor Condensing Unit Product Portfolios and Specifications

Table 100. BITZER Compressor Condensing Unit Sales (Units), Revenue (\$ Million),

Price (US\$/Unit) and Gross Margin (2018-2023)

Table 101. BITZER Main Business

Table 102. BITZER Latest Developments

Table 103. Mitsubishi Basic Information, Compressor Condensing Unit Manufacturing

Base, Sales Area and Its Competitors

Table 104. Mitsubishi Compressor Condensing Unit Product Portfolios and

Specifications

Table 105. Mitsubishi Compressor Condensing Unit Sales (Units), Revenue (\$ Million),

Price (US\$/Unit) and Gross Margin (2018-2023)

Table 106. Mitsubishi Main Business

Table 107. Mitsubishi Latest Developments

Table 108. Huayi Compressor Basic Information, Compressor Condensing Unit

Manufacturing Base, Sales Area and Its Competitors

Table 109. Huayi Compressor Compressor Condensing Unit Product Portfolios and Specifications

Table 110. Huayi Compressor Compressor Condensing Unit Sales (Units), Revenue (\$

Million), Price (US\$/Unit) and Gross Margin (2018-2023)

Table 111. Huayi Compressor Main Business

Table 112. Huayi Compressor Latest Developments

Table 113. Sindex Basic Information, Compressor Condensing Unit Manufacturing

Base, Sales Area and Its Competitors

Table 114. Sindex Compressor Condensing Unit Product Portfolios and Specifications

Table 115. Sindex Compressor Condensing Unit Sales (Units), Revenue (\$ Million),



Price (US\$/Unit) and Gross Margin (2018-2023)

Table 116. Sindex Main Business

Table 117. Sindex Latest Developments

Table 118. Midea Group Basic Information, Compressor Condensing Unit

Manufacturing Base, Sales Area and Its Competitors

Table 119. Midea Group Compressor Condensing Unit Product Portfolios and Specifications

Table 120. Midea Group Compressor Condensing Unit Sales (Units), Revenue (\$

Million), Price (US\$/Unit) and Gross Margin (2018-2023)

Table 121. Midea Group Main Business

Table 122. Midea Group Latest Developments

Table 123. Haier Group Basic Information, Compressor Condensing Unit Manufacturing

Base, Sales Area and Its Competitors

Table 124. Haier Group Compressor Condensing Unit Product Portfolios and Specifications

Table 125. Haier Group Compressor Condensing Unit Sales (Units), Revenue (\$

Million), Price (US\$/Unit) and Gross Margin (2018-2023)

Table 126. Haier Group Main Business

Table 127. Haier Group Latest Developments

Table 128. Fujian Snowman Basic Information, Compressor Condensing Unit

Manufacturing Base, Sales Area and Its Competitors

Table 129. Fujian Snowman Compressor Condensing Unit Product Portfolios and Specifications

Table 130. Fujian Snowman Compressor Condensing Unit Sales (Units), Revenue (\$

Million), Price (US\$/Unit) and Gross Margin (2018-2023)

Table 131. Fujian Snowman Main Business

Table 132. Fujian Snowman Latest Developments

Table 133. MELUCK Basic Information, Compressor Condensing Unit Manufacturing

Base, Sales Area and Its Competitors

Table 134. MELUCK Compressor Condensing Unit Product Portfolios and

Specifications

Table 135. MELUCK Compressor Condensing Unit Sales (Units), Revenue (\$ Million),

Price (US\$/Unit) and Gross Margin (2018-2023)

Table 136. MELUCK Main Business

Table 137. MELUCK Latest Developments

Table 138. Moon Environment Technology Basic Information, Compressor Condensing

Unit Manufacturing Base, Sales Area and Its Competitors

Table 139. Moon Environment Technology Compressor Condensing Unit Product

Portfolios and Specifications



Table 140. Moon Environment Technology Compressor Condensing Unit Sales (Units), Revenue (\$ Million), Price (US\$/Unit) and Gross Margin (2018-2023)

Table 141. Moon Environment Technology Main Business

Table 142. Moon Environment Technology Latest Developments



List Of Figures

LIST OF FIGURES

- Figure 1. Picture of Compressor Condensing Unit
- Figure 2. Compressor Condensing Unit Report Years Considered
- Figure 3. Research Objectives
- Figure 4. Research Methodology
- Figure 5. Research Process and Data Source
- Figure 6. Global Compressor Condensing Unit Sales Growth Rate 2018-2029 (Units)
- Figure 7. Global Compressor Condensing Unit Revenue Growth Rate 2018-2029 (\$ Millions)
- Figure 8. Compressor Condensing Unit Sales by Region (2018, 2022 & 2029) & (\$ Millions)
- Figure 9. Product Picture of Water-cooled
- Figure 10. Product Picture of Air-cooled
- Figure 11. Global Compressor Condensing Unit Sales Market Share by Type in 2022
- Figure 12. Global Compressor Condensing Unit Revenue Market Share by Type (2018-2023)
- Figure 13. Compressor Condensing Unit Consumed in Industrial
- Figure 14. Global Compressor Condensing Unit Market: Industrial (2018-2023) & (Units)
- Figure 15. Compressor Condensing Unit Consumed in Commercial
- Figure 16. Global Compressor Condensing Unit Market: Commercial (2018-2023) & (Units)
- Figure 17. Compressor Condensing Unit Consumed in Others
- Figure 18. Global Compressor Condensing Unit Market: Others (2018-2023) & (Units)
- Figure 19. Global Compressor Condensing Unit Sales Market Share by Application (2022)
- Figure 20. Global Compressor Condensing Unit Revenue Market Share by Application in 2022
- Figure 21. Compressor Condensing Unit Sales Market by Company in 2022 (Units)
- Figure 22. Global Compressor Condensing Unit Sales Market Share by Company in 2022
- Figure 23. Compressor Condensing Unit Revenue Market by Company in 2022 (\$ Million)
- Figure 24. Global Compressor Condensing Unit Revenue Market Share by Company in 2022
- Figure 25. Global Compressor Condensing Unit Sales Market Share by Geographic Region (2018-2023)



- Figure 26. Global Compressor Condensing Unit Revenue Market Share by Geographic Region in 2022
- Figure 27. Americas Compressor Condensing Unit Sales 2018-2023 (Units)
- Figure 28. Americas Compressor Condensing Unit Revenue 2018-2023 (\$ Millions)
- Figure 29. APAC Compressor Condensing Unit Sales 2018-2023 (Units)
- Figure 30. APAC Compressor Condensing Unit Revenue 2018-2023 (\$ Millions)
- Figure 31. Europe Compressor Condensing Unit Sales 2018-2023 (Units)
- Figure 32. Europe Compressor Condensing Unit Revenue 2018-2023 (\$ Millions)
- Figure 33. Middle East & Africa Compressor Condensing Unit Sales 2018-2023 (Units)
- Figure 34. Middle East & Africa Compressor Condensing Unit Revenue 2018-2023 (\$ Millions)
- Figure 35. Americas Compressor Condensing Unit Sales Market Share by Country in 2022
- Figure 36. Americas Compressor Condensing Unit Revenue Market Share by Country in 2022
- Figure 37. Americas Compressor Condensing Unit Sales Market Share by Type (2018-2023)
- Figure 38. Americas Compressor Condensing Unit Sales Market Share by Application (2018-2023)
- Figure 39. United States Compressor Condensing Unit Revenue Growth 2018-2023 (\$ Millions)
- Figure 40. Canada Compressor Condensing Unit Revenue Growth 2018-2023 (\$ Millions)
- Figure 41. Mexico Compressor Condensing Unit Revenue Growth 2018-2023 (\$ Millions)
- Figure 42. Brazil Compressor Condensing Unit Revenue Growth 2018-2023 (\$ Millions)
- Figure 43. APAC Compressor Condensing Unit Sales Market Share by Region in 2022
- Figure 44. APAC Compressor Condensing Unit Revenue Market Share by Regions in 2022
- Figure 45. APAC Compressor Condensing Unit Sales Market Share by Type (2018-2023)
- Figure 46. APAC Compressor Condensing Unit Sales Market Share by Application (2018-2023)
- Figure 47. China Compressor Condensing Unit Revenue Growth 2018-2023 (\$ Millions)
- Figure 48. Japan Compressor Condensing Unit Revenue Growth 2018-2023 (\$ Millions)
- Figure 49. South Korea Compressor Condensing Unit Revenue Growth 2018-2023 (\$ Millions)
- Figure 50. Southeast Asia Compressor Condensing Unit Revenue Growth 2018-2023 (\$ Millions)



- Figure 51. India Compressor Condensing Unit Revenue Growth 2018-2023 (\$ Millions)
- Figure 52. Australia Compressor Condensing Unit Revenue Growth 2018-2023 (\$ Millions)
- Figure 53. China Taiwan Compressor Condensing Unit Revenue Growth 2018-2023 (\$ Millions)
- Figure 54. Europe Compressor Condensing Unit Sales Market Share by Country in 2022
- Figure 55. Europe Compressor Condensing Unit Revenue Market Share by Country in 2022
- Figure 56. Europe Compressor Condensing Unit Sales Market Share by Type (2018-2023)
- Figure 57. Europe Compressor Condensing Unit Sales Market Share by Application (2018-2023)
- Figure 58. Germany Compressor Condensing Unit Revenue Growth 2018-2023 (\$ Millions)
- Figure 59. France Compressor Condensing Unit Revenue Growth 2018-2023 (\$ Millions)
- Figure 60. UK Compressor Condensing Unit Revenue Growth 2018-2023 (\$ Millions)
- Figure 61. Italy Compressor Condensing Unit Revenue Growth 2018-2023 (\$ Millions)
- Figure 62. Russia Compressor Condensing Unit Revenue Growth 2018-2023 (\$ Millions)
- Figure 63. Middle East & Africa Compressor Condensing Unit Sales Market Share by Country in 2022
- Figure 64. Middle East & Africa Compressor Condensing Unit Revenue Market Share by Country in 2022
- Figure 65. Middle East & Africa Compressor Condensing Unit Sales Market Share by Type (2018-2023)
- Figure 66. Middle East & Africa Compressor Condensing Unit Sales Market Share by Application (2018-2023)
- Figure 67. Egypt Compressor Condensing Unit Revenue Growth 2018-2023 (\$ Millions)
- Figure 68. South Africa Compressor Condensing Unit Revenue Growth 2018-2023 (\$ Millions)
- Figure 69. Israel Compressor Condensing Unit Revenue Growth 2018-2023 (\$ Millions)
- Figure 70. Turkey Compressor Condensing Unit Revenue Growth 2018-2023 (\$ Millions)
- Figure 71. GCC Country Compressor Condensing Unit Revenue Growth 2018-2023 (\$ Millions)
- Figure 72. Manufacturing Cost Structure Analysis of Compressor Condensing Unit in 2022



Figure 73. Manufacturing Process Analysis of Compressor Condensing Unit

Figure 74. Industry Chain Structure of Compressor Condensing Unit

Figure 75. Channels of Distribution

Figure 76. Global Compressor Condensing Unit Sales Market Forecast by Region (2024-2029)

Figure 77. Global Compressor Condensing Unit Revenue Market Share Forecast by Region (2024-2029)

Figure 78. Global Compressor Condensing Unit Sales Market Share Forecast by Type (2024-2029)

Figure 79. Global Compressor Condensing Unit Revenue Market Share Forecast by Type (2024-2029)

Figure 80. Global Compressor Condensing Unit Sales Market Share Forecast by Application (2024-2029)

Figure 81. Global Compressor Condensing Unit Revenue Market Share Forecast by Application (2024-2029)



I would like to order

Product name: Global Compressor Condensing Unit Market Growth 2023-2029

Product link: https://marketpublishers.com/r/G7B6EA23F891EN.html

Price: US\$ 3,660.00 (Single User License / Electronic Delivery)

If you want to order Corporate License or Hard Copy, please, contact our Customer

Service:

info@marketpublishers.com

Payment

To pay by Credit Card (Visa, MasterCard, American Express, PayPal), please, click button on product page https://marketpublishers.com/r/G7B6EA23F891EN.html

To pay by Wire Transfer, please, fill in your contact details in the form below:

First name:		
Last name:		
Email:		
Company:		
Address:		
City:		
Zip code:		
Country:		
Tel:		
Fax:		
Your message:		
	**All fields are required	
	Custumer signature	

& Conditions at https://marketpublishers.com/docs/terms.html

and fax the completed form to +44 20 7900 3970

To place an order via fax simply print this form, fill in the information below

Please, note that by ordering from marketpublishers.com you are agreeing to our Terms