

Global Compression Nebulizers Market Growth 2024-2030

https://marketpublishers.com/r/G66E5A633916EN.html

Date: June 2024

Pages: 117

Price: US\$ 3,660.00 (Single User License)

ID: G66E5A633916EN

Abstracts

The report requires updating with new data and is sent in 48 hours after order is placed.

According to our LPI (LP Information) latest study, the global Compression Nebulizers market size was valued at US\$ million in 2023. With growing demand in downstream market, the Compression Nebulizers is forecast to a readjusted size of US\$ million by 2030 with a CAGR of % during review period.

The research report highlights the growth potential of the global Compression Nebulizers market. Compression Nebulizers are expected to show stable growth in the future market. However, product differentiation, reducing costs, and supply chain optimization remain crucial for the widespread adoption of Compression Nebulizers. Market players need to invest in research and development, forge strategic partnerships, and align their offerings with evolving consumer preferences to capitalize on the immense opportunities presented by the Compression Nebulizers market.

Compression Nebulizers

Key Features:

The report on Compression Nebulizers market reflects various aspects and provide valuable insights into the industry.

Market Size and Growth: The research report provide an overview of the current size and growth of the Compression Nebulizers market. It may include historical data, market segmentation by Type (e.g., Over 5?m, Below 5?m), and regional breakdowns.



Market Drivers and Challenges: The report can identify and analyse the factors driving the growth of the Compression Nebulizers market, such as government regulations, environmental concerns, technological advancements, and changing consumer preferences. It can also highlight the challenges faced by the industry, including infrastructure limitations, range anxiety, and high upfront costs.

Competitive Landscape: The research report provides analysis of the competitive landscape within the Compression Nebulizers market. It includes profiles of key players, their market share, strategies, and product offerings. The report can also highlight emerging players and their potential impact on the market.

Technological Developments: The research report can delve into the latest technological developments in the Compression Nebulizers industry. This include advancements in Compression Nebulizers technology, Compression Nebulizers new entrants, Compression Nebulizers new investment, and other innovations that are shaping the future of Compression Nebulizers.

Downstream Procumbent Preference: The report can shed light on customer procumbent behaviour and adoption trends in the Compression Nebulizers market. It includes factors influencing customer 'purchasing decisions, preferences for Compression Nebulizers product.

Government Policies and Incentives: The research report analyse the impact of government policies and incentives on the Compression Nebulizers market. This may include an assessment of regulatory frameworks, subsidies, tax incentives, and other measures aimed at promoting Compression Nebulizers market. The report also evaluates the effectiveness of these policies in driving market growth.

Environmental Impact and Sustainability: The research report assess the environmental impact and sustainability aspects of the Compression Nebulizers market.

Market Forecasts and Future Outlook: Based on the analysis conducted, the research report provide market forecasts and outlook for the Compression Nebulizers industry. This includes projections of market size, growth rates, regional trends, and predictions on technological advancements and policy developments.

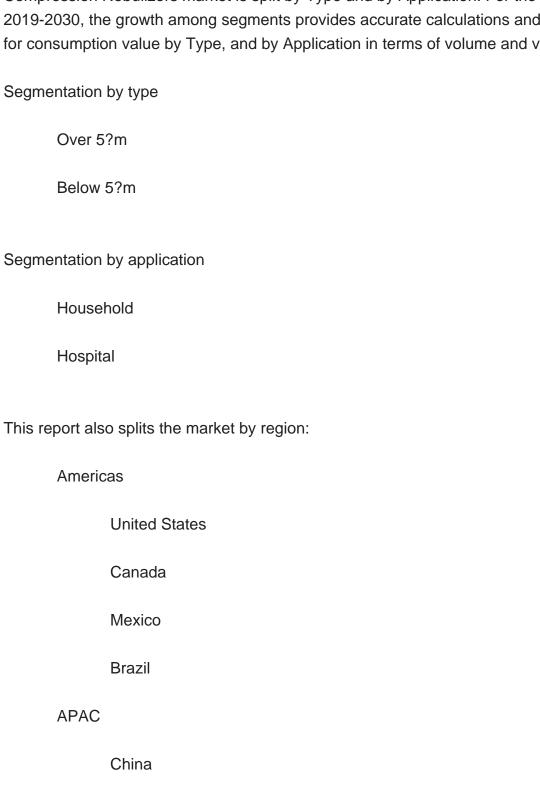
Recommendations and Opportunities: The report conclude with recommendations for industry stakeholders, policymakers, and investors. It highlights potential opportunities for market players to capitalize on emerging trends, overcome challenges, and



contribute to the growth and development of the Compression Nebulizers market.

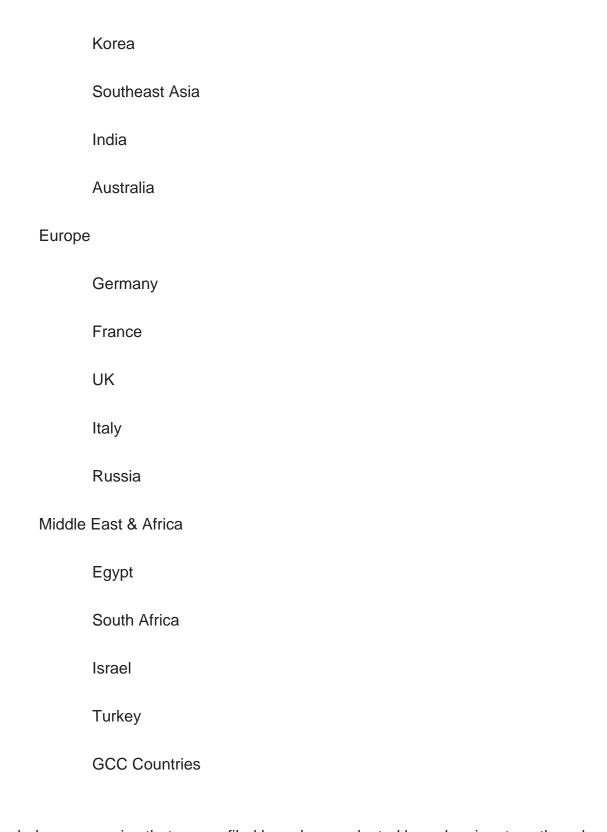
Market Segmentation:

Compression Nebulizers market is split by Type and by Application. For the period 2019-2030, the growth among segments provides accurate calculations and forecasts for consumption value by Type, and by Application in terms of volume and value.



Japan

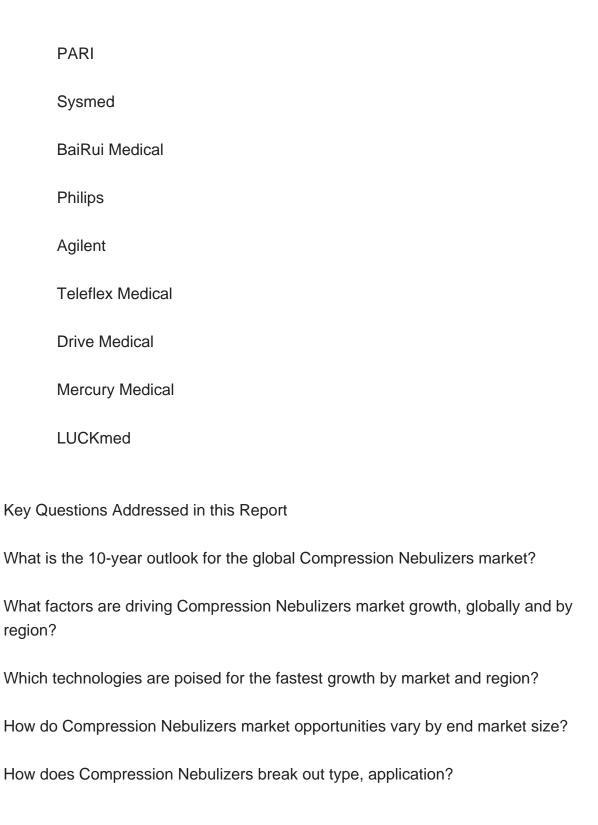




The below companies that are profiled have been selected based on inputs gathered from primary experts and analyzing the company's coverage, product portfolio, its market penetration.

Omron







Contents

1 SCOPE OF THE REPORT

- 1.1 Market Introduction
- 1.2 Years Considered
- 1.3 Research Objectives
- 1.4 Market Research Methodology
- 1.5 Research Process and Data Source
- 1.6 Economic Indicators
- 1.7 Currency Considered
- 1.8 Market Estimation Caveats

2 EXECUTIVE SUMMARY

- 2.1 World Market Overview
- 2.1.1 Global Compression Nebulizers Annual Sales 2019-2030
- 2.1.2 World Current & Future Analysis for Compression Nebulizers by Geographic Region, 2019, 2023 & 2030
- 2.1.3 World Current & Future Analysis for Compression Nebulizers by Country/Region, 2019, 2023 & 2030
- 2.2 Compression Nebulizers Segment by Type
 - 2.2.1 Over 5?m
 - 2.2.2 Below 5?m
- 2.3 Compression Nebulizers Sales by Type
 - 2.3.1 Global Compression Nebulizers Sales Market Share by Type (2019-2024)
- 2.3.2 Global Compression Nebulizers Revenue and Market Share by Type (2019-2024)
- 2.3.3 Global Compression Nebulizers Sale Price by Type (2019-2024)
- 2.4 Compression Nebulizers Segment by Application
 - 2.4.1 Household
 - 2.4.2 Hospital
- 2.5 Compression Nebulizers Sales by Application
- 2.5.1 Global Compression Nebulizers Sale Market Share by Application (2019-2024)
- 2.5.2 Global Compression Nebulizers Revenue and Market Share by Application (2019-2024)
 - 2.5.3 Global Compression Nebulizers Sale Price by Application (2019-2024)

3 GLOBAL COMPRESSION NEBULIZERS BY COMPANY



- 3.1 Global Compression Nebulizers Breakdown Data by Company
 - 3.1.1 Global Compression Nebulizers Annual Sales by Company (2019-2024)
 - 3.1.2 Global Compression Nebulizers Sales Market Share by Company (2019-2024)
- 3.2 Global Compression Nebulizers Annual Revenue by Company (2019-2024)
 - 3.2.1 Global Compression Nebulizers Revenue by Company (2019-2024)
- 3.2.2 Global Compression Nebulizers Revenue Market Share by Company (2019-2024)
- 3.3 Global Compression Nebulizers Sale Price by Company
- 3.4 Key Manufacturers Compression Nebulizers Producing Area Distribution, Sales Area, Product Type
 - 3.4.1 Key Manufacturers Compression Nebulizers Product Location Distribution
 - 3.4.2 Players Compression Nebulizers Products Offered
- 3.5 Market Concentration Rate Analysis
 - 3.5.1 Competition Landscape Analysis
 - 3.5.2 Concentration Ratio (CR3, CR5 and CR10) & (2019-2024)
- 3.6 New Products and Potential Entrants
- 3.7 Mergers & Acquisitions, Expansion

4 WORLD HISTORIC REVIEW FOR COMPRESSION NEBULIZERS BY GEOGRAPHIC REGION

- 4.1 World Historic Compression Nebulizers Market Size by Geographic Region (2019-2024)
- 4.1.1 Global Compression Nebulizers Annual Sales by Geographic Region (2019-2024)
- 4.1.2 Global Compression Nebulizers Annual Revenue by Geographic Region (2019-2024)
- 4.2 World Historic Compression Nebulizers Market Size by Country/Region (2019-2024)
- 4.2.1 Global Compression Nebulizers Annual Sales by Country/Region (2019-2024)
- 4.2.2 Global Compression Nebulizers Annual Revenue by Country/Region (2019-2024)
- 4.3 Americas Compression Nebulizers Sales Growth
- 4.4 APAC Compression Nebulizers Sales Growth
- 4.5 Europe Compression Nebulizers Sales Growth
- 4.6 Middle East & Africa Compression Nebulizers Sales Growth

5 AMERICAS



- 5.1 Americas Compression Nebulizers Sales by Country
 - 5.1.1 Americas Compression Nebulizers Sales by Country (2019-2024)
 - 5.1.2 Americas Compression Nebulizers Revenue by Country (2019-2024)
- 5.2 Americas Compression Nebulizers Sales by Type
- 5.3 Americas Compression Nebulizers Sales by Application
- 5.4 United States
- 5.5 Canada
- 5.6 Mexico
- 5.7 Brazil

6 APAC

- 6.1 APAC Compression Nebulizers Sales by Region
 - 6.1.1 APAC Compression Nebulizers Sales by Region (2019-2024)
 - 6.1.2 APAC Compression Nebulizers Revenue by Region (2019-2024)
- 6.2 APAC Compression Nebulizers Sales by Type
- 6.3 APAC Compression Nebulizers Sales by Application
- 6.4 China
- 6.5 Japan
- 6.6 South Korea
- 6.7 Southeast Asia
- 6.8 India
- 6.9 Australia
- 6.10 China Taiwan

7 EUROPE

- 7.1 Europe Compression Nebulizers by Country
- 7.1.1 Europe Compression Nebulizers Sales by Country (2019-2024)
- 7.1.2 Europe Compression Nebulizers Revenue by Country (2019-2024)
- 7.2 Europe Compression Nebulizers Sales by Type
- 7.3 Europe Compression Nebulizers Sales by Application
- 7.4 Germany
- 7.5 France
- 7.6 UK
- 7.7 Italy
- 7.8 Russia

8 MIDDLE EAST & AFRICA



- 8.1 Middle East & Africa Compression Nebulizers by Country
 - 8.1.1 Middle East & Africa Compression Nebulizers Sales by Country (2019-2024)
 - 8.1.2 Middle East & Africa Compression Nebulizers Revenue by Country (2019-2024)
- 8.2 Middle East & Africa Compression Nebulizers Sales by Type
- 8.3 Middle East & Africa Compression Nebulizers Sales by Application
- 8.4 Egypt
- 8.5 South Africa
- 8.6 Israel
- 8.7 Turkey
- 8.8 GCC Countries

9 MARKET DRIVERS, CHALLENGES AND TRENDS

- 9.1 Market Drivers & Growth Opportunities
- 9.2 Market Challenges & Risks
- 9.3 Industry Trends

10 MANUFACTURING COST STRUCTURE ANALYSIS

- 10.1 Raw Material and Suppliers
- 10.2 Manufacturing Cost Structure Analysis of Compression Nebulizers
- 10.3 Manufacturing Process Analysis of Compression Nebulizers
- 10.4 Industry Chain Structure of Compression Nebulizers

11 MARKETING, DISTRIBUTORS AND CUSTOMER

- 11.1 Sales Channel
 - 11.1.1 Direct Channels
 - 11.1.2 Indirect Channels
- 11.2 Compression Nebulizers Distributors
- 11.3 Compression Nebulizers Customer

12 WORLD FORECAST REVIEW FOR COMPRESSION NEBULIZERS BY GEOGRAPHIC REGION

- 12.1 Global Compression Nebulizers Market Size Forecast by Region
- 12.1.1 Global Compression Nebulizers Forecast by Region (2025-2030)
- 12.1.2 Global Compression Nebulizers Annual Revenue Forecast by Region



(2025-2030)

- 12.2 Americas Forecast by Country
- 12.3 APAC Forecast by Region
- 12.4 Europe Forecast by Country
- 12.5 Middle East & Africa Forecast by Country
- 12.6 Global Compression Nebulizers Forecast by Type
- 12.7 Global Compression Nebulizers Forecast by Application

13 KEY PLAYERS ANALYSIS

13.1 Omron

- 13.1.1 Omron Company Information
- 13.1.2 Omron Compression Nebulizers Product Portfolios and Specifications
- 13.1.3 Omron Compression Nebulizers Sales, Revenue, Price and Gross Margin (2019-2024)
 - 13.1.4 Omron Main Business Overview
 - 13.1.5 Omron Latest Developments

13.2 PARI

- 13.2.1 PARI Company Information
- 13.2.2 PARI Compression Nebulizers Product Portfolios and Specifications
- 13.2.3 PARI Compression Nebulizers Sales, Revenue, Price and Gross Margin (2019-2024)
 - 13.2.4 PARI Main Business Overview
 - 13.2.5 PARI Latest Developments
- 13.3 Sysmed
 - 13.3.1 Sysmed Company Information
 - 13.3.2 Sysmed Compression Nebulizers Product Portfolios and Specifications
- 13.3.3 Sysmed Compression Nebulizers Sales, Revenue, Price and Gross Margin (2019-2024)
 - 13.3.4 Sysmed Main Business Overview
 - 13.3.5 Sysmed Latest Developments
- 13.4 BaiRui Medical
 - 13.4.1 BaiRui Medical Company Information
 - 13.4.2 BaiRui Medical Compression Nebulizers Product Portfolios and Specifications
- 13.4.3 BaiRui Medical Compression Nebulizers Sales, Revenue, Price and Gross

Margin (2019-2024)

- 13.4.4 BaiRui Medical Main Business Overview
- 13.4.5 BaiRui Medical Latest Developments
- 13.5 Philips



- 13.5.1 Philips Company Information
- 13.5.2 Philips Compression Nebulizers Product Portfolios and Specifications
- 13.5.3 Philips Compression Nebulizers Sales, Revenue, Price and Gross Margin (2019-2024)
 - 13.5.4 Philips Main Business Overview
 - 13.5.5 Philips Latest Developments
- 13.6 Agilent
 - 13.6.1 Agilent Company Information
 - 13.6.2 Agilent Compression Nebulizers Product Portfolios and Specifications
- 13.6.3 Agilent Compression Nebulizers Sales, Revenue, Price and Gross Margin (2019-2024)
 - 13.6.4 Agilent Main Business Overview
 - 13.6.5 Agilent Latest Developments
- 13.7 Teleflex Medical
 - 13.7.1 Teleflex Medical Company Information
 - 13.7.2 Teleflex Medical Compression Nebulizers Product Portfolios and Specifications
- 13.7.3 Teleflex Medical Compression Nebulizers Sales, Revenue, Price and Gross Margin (2019-2024)
 - 13.7.4 Teleflex Medical Main Business Overview
 - 13.7.5 Teleflex Medical Latest Developments
- 13.8 Drive Medical
 - 13.8.1 Drive Medical Company Information
 - 13.8.2 Drive Medical Compression Nebulizers Product Portfolios and Specifications
- 13.8.3 Drive Medical Compression Nebulizers Sales, Revenue, Price and Gross Margin (2019-2024)
 - 13.8.4 Drive Medical Main Business Overview
 - 13.8.5 Drive Medical Latest Developments
- 13.9 Mercury Medical
 - 13.9.1 Mercury Medical Company Information
- 13.9.2 Mercury Medical Compression Nebulizers Product Portfolios and Specifications
- 13.9.3 Mercury Medical Compression Nebulizers Sales, Revenue, Price and Gross Margin (2019-2024)
 - 13.9.4 Mercury Medical Main Business Overview
 - 13.9.5 Mercury Medical Latest Developments
- 13.10 LUCKmed
 - 13.10.1 LUCKmed Company Information
 - 13.10.2 LUCKmed Compression Nebulizers Product Portfolios and Specifications
- 13.10.3 LUCKmed Compression Nebulizers Sales, Revenue, Price and Gross Margin (2019-2024)



13.10.4 LUCKmed Main Business Overview13.10.5 LUCKmed Latest Developments

14 RESEARCH FINDINGS AND CONCLUSION



List Of Tables

LIST OF TABLES

- Table 1. Compression Nebulizers Annual Sales CAGR by Geographic Region (2019, 2023 & 2030) & (\$ millions)
- Table 2. Compression Nebulizers Annual Sales CAGR by Country/Region (2019, 2023 & 2030) & (\$ millions)
- Table 3. Major Players of Over 5?m
- Table 4. Major Players of Below 5?m
- Table 5. Global Compression Nebulizers Sales by Type (2019-2024) & (K Units)
- Table 6. Global Compression Nebulizers Sales Market Share by Type (2019-2024)
- Table 7. Global Compression Nebulizers Revenue by Type (2019-2024) & (\$ million)
- Table 8. Global Compression Nebulizers Revenue Market Share by Type (2019-2024)
- Table 9. Global Compression Nebulizers Sale Price by Type (2019-2024) & (USD/Unit)
- Table 10. Global Compression Nebulizers Sales by Application (2019-2024) & (K Units)
- Table 11. Global Compression Nebulizers Sales Market Share by Application (2019-2024)
- Table 12. Global Compression Nebulizers Revenue by Application (2019-2024)
- Table 13. Global Compression Nebulizers Revenue Market Share by Application (2019-2024)
- Table 14. Global Compression Nebulizers Sale Price by Application (2019-2024) & (USD/Unit)
- Table 15. Global Compression Nebulizers Sales by Company (2019-2024) & (K Units)
- Table 16. Global Compression Nebulizers Sales Market Share by Company (2019-2024)
- Table 17. Global Compression Nebulizers Revenue by Company (2019-2024) (\$ Millions)
- Table 18. Global Compression Nebulizers Revenue Market Share by Company (2019-2024)
- Table 19. Global Compression Nebulizers Sale Price by Company (2019-2024) & (USD/Unit)
- Table 20. Key Manufacturers Compression Nebulizers Producing Area Distribution and Sales Area
- Table 21. Players Compression Nebulizers Products Offered
- Table 22. Compression Nebulizers Concentration Ratio (CR3, CR5 and CR10) & (2019-2024)
- Table 23. New Products and Potential Entrants
- Table 24. Mergers & Acquisitions, Expansion



- Table 25. Global Compression Nebulizers Sales by Geographic Region (2019-2024) & (K Units)
- Table 26. Global Compression Nebulizers Sales Market Share Geographic Region (2019-2024)
- Table 27. Global Compression Nebulizers Revenue by Geographic Region (2019-2024) & (\$ millions)
- Table 28. Global Compression Nebulizers Revenue Market Share by Geographic Region (2019-2024)
- Table 29. Global Compression Nebulizers Sales by Country/Region (2019-2024) & (K Units)
- Table 30. Global Compression Nebulizers Sales Market Share by Country/Region (2019-2024)
- Table 31. Global Compression Nebulizers Revenue by Country/Region (2019-2024) & (\$ millions)
- Table 32. Global Compression Nebulizers Revenue Market Share by Country/Region (2019-2024)
- Table 33. Americas Compression Nebulizers Sales by Country (2019-2024) & (K Units)
- Table 34. Americas Compression Nebulizers Sales Market Share by Country (2019-2024)
- Table 35. Americas Compression Nebulizers Revenue by Country (2019-2024) & (\$ Millions)
- Table 36. Americas Compression Nebulizers Revenue Market Share by Country (2019-2024)
- Table 37. Americas Compression Nebulizers Sales by Type (2019-2024) & (K Units)
- Table 38. Americas Compression Nebulizers Sales by Application (2019-2024) & (K Units)
- Table 39. APAC Compression Nebulizers Sales by Region (2019-2024) & (K Units)
- Table 40. APAC Compression Nebulizers Sales Market Share by Region (2019-2024)
- Table 41. APAC Compression Nebulizers Revenue by Region (2019-2024) & (\$ Millions)
- Table 42. APAC Compression Nebulizers Revenue Market Share by Region (2019-2024)
- Table 43. APAC Compression Nebulizers Sales by Type (2019-2024) & (K Units)
- Table 44. APAC Compression Nebulizers Sales by Application (2019-2024) & (K Units)
- Table 45. Europe Compression Nebulizers Sales by Country (2019-2024) & (K Units)
- Table 46. Europe Compression Nebulizers Sales Market Share by Country (2019-2024)
- Table 47. Europe Compression Nebulizers Revenue by Country (2019-2024) & (\$ Millions)
- Table 48. Europe Compression Nebulizers Revenue Market Share by Country



(2019-2024)

Table 49. Europe Compression Nebulizers Sales by Type (2019-2024) & (K Units)

Table 50. Europe Compression Nebulizers Sales by Application (2019-2024) & (K Units)

Table 51. Middle East & Africa Compression Nebulizers Sales by Country (2019-2024) & (K Units)

Table 52. Middle East & Africa Compression Nebulizers Sales Market Share by Country (2019-2024)

Table 53. Middle East & Africa Compression Nebulizers Revenue by Country (2019-2024) & (\$ Millions)

Table 54. Middle East & Africa Compression Nebulizers Revenue Market Share by Country (2019-2024)

Table 55. Middle East & Africa Compression Nebulizers Sales by Type (2019-2024) & (K Units)

Table 56. Middle East & Africa Compression Nebulizers Sales by Application (2019-2024) & (K Units)

Table 57. Key Market Drivers & Growth Opportunities of Compression Nebulizers

Table 58. Key Market Challenges & Risks of Compression Nebulizers

Table 59. Key Industry Trends of Compression Nebulizers

Table 60. Compression Nebulizers Raw Material

Table 61. Key Suppliers of Raw Materials

Table 62. Compression Nebulizers Distributors List

Table 63. Compression Nebulizers Customer List

Table 64. Global Compression Nebulizers Sales Forecast by Region (2025-2030) & (K Units)

Table 65. Global Compression Nebulizers Revenue Forecast by Region (2025-2030) & (\$ millions)

Table 66. Americas Compression Nebulizers Sales Forecast by Country (2025-2030) & (K Units)

Table 67. Americas Compression Nebulizers Revenue Forecast by Country (2025-2030) & (\$ millions)

Table 68. APAC Compression Nebulizers Sales Forecast by Region (2025-2030) & (K Units)

Table 69. APAC Compression Nebulizers Revenue Forecast by Region (2025-2030) & (\$ millions)

Table 70. Europe Compression Nebulizers Sales Forecast by Country (2025-2030) & (K Units)

Table 71. Europe Compression Nebulizers Revenue Forecast by Country (2025-2030) & (\$ millions)

Table 72. Middle East & Africa Compression Nebulizers Sales Forecast by Country



(2025-2030) & (K Units)

Table 73. Middle East & Africa Compression Nebulizers Revenue Forecast by Country (2025-2030) & (\$ millions)

Table 74. Global Compression Nebulizers Sales Forecast by Type (2025-2030) & (K Units)

Table 75. Global Compression Nebulizers Revenue Forecast by Type (2025-2030) & (\$ Millions)

Table 76. Global Compression Nebulizers Sales Forecast by Application (2025-2030) & (K Units)

Table 77. Global Compression Nebulizers Revenue Forecast by Application (2025-2030) & (\$ Millions)

Table 78. Omron Basic Information, Compression Nebulizers Manufacturing Base, Sales Area and Its Competitors

Table 79. Omron Compression Nebulizers Product Portfolios and Specifications

Table 80. Omron Compression Nebulizers Sales (K Units), Revenue (\$ Million), Price (USD/Unit) and Gross Margin (2019-2024)

Table 81. Omron Main Business

Table 82. Omron Latest Developments

Table 83. PARI Basic Information, Compression Nebulizers Manufacturing Base, Sales Area and Its Competitors

Table 84. PARI Compression Nebulizers Product Portfolios and Specifications

Table 85. PARI Compression Nebulizers Sales (K Units), Revenue (\$ Million), Price (USD/Unit) and Gross Margin (2019-2024)

Table 86. PARI Main Business

Table 87. PARI Latest Developments

Table 88. Sysmed Basic Information, Compression Nebulizers Manufacturing Base, Sales Area and Its Competitors

Table 89. Sysmed Compression Nebulizers Product Portfolios and Specifications

Table 90. Sysmed Compression Nebulizers Sales (K Units), Revenue (\$ Million), Price (USD/Unit) and Gross Margin (2019-2024)

Table 91. Sysmed Main Business

Table 92. Sysmed Latest Developments

Table 93. BaiRui Medical Basic Information, Compression Nebulizers Manufacturing Base, Sales Area and Its Competitors

Table 94. BaiRui Medical Compression Nebulizers Product Portfolios and Specifications

Table 95. BaiRui Medical Compression Nebulizers Sales (K Units), Revenue (\$ Million),

Price (USD/Unit) and Gross Margin (2019-2024)

Table 96. BaiRui Medical Main Business

Table 97. BaiRui Medical Latest Developments



Table 98. Philips Basic Information, Compression Nebulizers Manufacturing Base, Sales Area and Its Competitors

Table 99. Philips Compression Nebulizers Product Portfolios and Specifications

Table 100. Philips Compression Nebulizers Sales (K Units), Revenue (\$ Million), Price (USD/Unit) and Gross Margin (2019-2024)

Table 101. Philips Main Business

Table 102. Philips Latest Developments

Table 103. Agilent Basic Information, Compression Nebulizers Manufacturing Base,

Sales Area and Its Competitors

Table 104. Agilent Compression Nebulizers Product Portfolios and Specifications

Table 105. Agilent Compression Nebulizers Sales (K Units), Revenue (\$ Million), Price (USD/Unit) and Gross Margin (2019-2024)

Table 106. Agilent Main Business

Table 107. Agilent Latest Developments

Table 108. Teleflex Medical Basic Information, Compression Nebulizers Manufacturing

Base, Sales Area and Its Competitors

Table 109. Teleflex Medical Compression Nebulizers Product Portfolios and Specifications

Table 110. Teleflex Medical Compression Nebulizers Sales (K Units), Revenue (\$

Million), Price (USD/Unit) and Gross Margin (2019-2024)

Table 111. Teleflex Medical Main Business

Table 112. Teleflex Medical Latest Developments

Table 113. Drive Medical Basic Information, Compression Nebulizers Manufacturing

Base, Sales Area and Its Competitors

Table 114. Drive Medical Compression Nebulizers Product Portfolios and Specifications

Table 115. Drive Medical Compression Nebulizers Sales (K Units), Revenue (\$ Million),

Price (USD/Unit) and Gross Margin (2019-2024)

Table 116. Drive Medical Main Business

Table 117. Drive Medical Latest Developments

Table 118. Mercury Medical Basic Information, Compression Nebulizers Manufacturing

Base, Sales Area and Its Competitors

Table 119. Mercury Medical Compression Nebulizers Product Portfolios and Specifications

Table 120. Mercury Medical Compression Nebulizers Sales (K Units), Revenue (\$

Million), Price (USD/Unit) and Gross Margin (2019-2024)

Table 121. Mercury Medical Main Business

Table 122. Mercury Medical Latest Developments

Table 123. LUCKmed Basic Information, Compression Nebulizers Manufacturing Base,

Sales Area and Its Competitors



Table 124. LUCKmed Compression Nebulizers Product Portfolios and Specifications

Table 125. LUCKmed Compression Nebulizers Sales (K Units), Revenue (\$ Million),

Price (USD/Unit) and Gross Margin (2019-2024)

Table 126. LUCKmed Main Business

Table 127. LUCKmed Latest Developments



List Of Figures

LIST OF FIGURES

- Figure 1. Picture of Compression Nebulizers
- Figure 2. Compression Nebulizers Report Years Considered
- Figure 3. Research Objectives
- Figure 4. Research Methodology
- Figure 5. Research Process and Data Source
- Figure 6. Global Compression Nebulizers Sales Growth Rate 2019-2030 (K Units)
- Figure 7. Global Compression Nebulizers Revenue Growth Rate 2019-2030 (\$ Millions)
- Figure 8. Compression Nebulizers Sales by Region (2019, 2023 & 2030) & (\$ Millions)
- Figure 9. Product Picture of Over 5?m
- Figure 10. Product Picture of Below 5?m
- Figure 11. Global Compression Nebulizers Sales Market Share by Type in 2023
- Figure 12. Global Compression Nebulizers Revenue Market Share by Type (2019-2024)
- Figure 13. Compression Nebulizers Consumed in Household
- Figure 14. Global Compression Nebulizers Market: Household (2019-2024) & (K Units)
- Figure 15. Compression Nebulizers Consumed in Hospital
- Figure 16. Global Compression Nebulizers Market: Hospital (2019-2024) & (K Units)
- Figure 17. Global Compression Nebulizers Sales Market Share by Application (2023)
- Figure 18. Global Compression Nebulizers Revenue Market Share by Application in 2023
- Figure 19. Compression Nebulizers Sales Market by Company in 2023 (K Units)
- Figure 20. Global Compression Nebulizers Sales Market Share by Company in 2023
- Figure 21. Compression Nebulizers Revenue Market by Company in 2023 (\$ Million)
- Figure 22. Global Compression Nebulizers Revenue Market Share by Company in 2023
- Figure 23. Global Compression Nebulizers Sales Market Share by Geographic Region (2019-2024)
- Figure 24. Global Compression Nebulizers Revenue Market Share by Geographic Region in 2023
- Figure 25. Americas Compression Nebulizers Sales 2019-2024 (K Units)
- Figure 26. Americas Compression Nebulizers Revenue 2019-2024 (\$ Millions)
- Figure 27. APAC Compression Nebulizers Sales 2019-2024 (K Units)
- Figure 28. APAC Compression Nebulizers Revenue 2019-2024 (\$ Millions)
- Figure 29. Europe Compression Nebulizers Sales 2019-2024 (K Units)
- Figure 30. Europe Compression Nebulizers Revenue 2019-2024 (\$ Millions)
- Figure 31. Middle East & Africa Compression Nebulizers Sales 2019-2024 (K Units)
- Figure 32. Middle East & Africa Compression Nebulizers Revenue 2019-2024 (\$



Millions)

- Figure 33. Americas Compression Nebulizers Sales Market Share by Country in 2023
- Figure 34. Americas Compression Nebulizers Revenue Market Share by Country in 2023
- Figure 35. Americas Compression Nebulizers Sales Market Share by Type (2019-2024)
- Figure 36. Americas Compression Nebulizers Sales Market Share by Application (2019-2024)
- Figure 37. United States Compression Nebulizers Revenue Growth 2019-2024 (\$ Millions)
- Figure 38. Canada Compression Nebulizers Revenue Growth 2019-2024 (\$ Millions)
- Figure 39. Mexico Compression Nebulizers Revenue Growth 2019-2024 (\$ Millions)
- Figure 40. Brazil Compression Nebulizers Revenue Growth 2019-2024 (\$ Millions)
- Figure 41. APAC Compression Nebulizers Sales Market Share by Region in 2023
- Figure 42. APAC Compression Nebulizers Revenue Market Share by Regions in 2023
- Figure 43. APAC Compression Nebulizers Sales Market Share by Type (2019-2024)
- Figure 44. APAC Compression Nebulizers Sales Market Share by Application (2019-2024)
- Figure 45. China Compression Nebulizers Revenue Growth 2019-2024 (\$ Millions)
- Figure 46. Japan Compression Nebulizers Revenue Growth 2019-2024 (\$ Millions)
- Figure 47. South Korea Compression Nebulizers Revenue Growth 2019-2024 (\$ Millions)
- Figure 48. Southeast Asia Compression Nebulizers Revenue Growth 2019-2024 (\$ Millions)
- Figure 49. India Compression Nebulizers Revenue Growth 2019-2024 (\$ Millions)
- Figure 50. Australia Compression Nebulizers Revenue Growth 2019-2024 (\$ Millions)
- Figure 51. China Taiwan Compression Nebulizers Revenue Growth 2019-2024 (\$ Millions)
- Figure 52. Europe Compression Nebulizers Sales Market Share by Country in 2023
- Figure 53. Europe Compression Nebulizers Revenue Market Share by Country in 2023
- Figure 54. Europe Compression Nebulizers Sales Market Share by Type (2019-2024)
- Figure 55. Europe Compression Nebulizers Sales Market Share by Application (2019-2024)
- Figure 56. Germany Compression Nebulizers Revenue Growth 2019-2024 (\$ Millions)
- Figure 57. France Compression Nebulizers Revenue Growth 2019-2024 (\$ Millions)
- Figure 58. UK Compression Nebulizers Revenue Growth 2019-2024 (\$ Millions)
- Figure 59. Italy Compression Nebulizers Revenue Growth 2019-2024 (\$ Millions)
- Figure 60. Russia Compression Nebulizers Revenue Growth 2019-2024 (\$ Millions)
- Figure 61. Middle East & Africa Compression Nebulizers Sales Market Share by Country in 2023



Figure 62. Middle East & Africa Compression Nebulizers Revenue Market Share by Country in 2023

Figure 63. Middle East & Africa Compression Nebulizers Sales Market Share by Type (2019-2024)

Figure 64. Middle East & Africa Compression Nebulizers Sales Market Share by Application (2019-2024)

Figure 65. Egypt Compression Nebulizers Revenue Growth 2019-2024 (\$ Millions)

Figure 66. South Africa Compression Nebulizers Revenue Growth 2019-2024 (\$ Millions)

Figure 67. Israel Compression Nebulizers Revenue Growth 2019-2024 (\$ Millions)

Figure 68. Turkey Compression Nebulizers Revenue Growth 2019-2024 (\$ Millions)

Figure 69. GCC Country Compression Nebulizers Revenue Growth 2019-2024 (\$ Millions)

Figure 70. Manufacturing Cost Structure Analysis of Compression Nebulizers in 2023

Figure 71. Manufacturing Process Analysis of Compression Nebulizers

Figure 72. Industry Chain Structure of Compression Nebulizers

Figure 73. Channels of Distribution

Figure 74. Global Compression Nebulizers Sales Market Forecast by Region (2025-2030)

Figure 75. Global Compression Nebulizers Revenue Market Share Forecast by Region (2025-2030)

Figure 76. Global Compression Nebulizers Sales Market Share Forecast by Type (2025-2030)

Figure 77. Global Compression Nebulizers Revenue Market Share Forecast by Type (2025-2030)

Figure 78. Global Compression Nebulizers Sales Market Share Forecast by Application (2025-2030)

Figure 79. Global Compression Nebulizers Revenue Market Share Forecast by Application (2025-2030)



I would like to order

Product name: Global Compression Nebulizers Market Growth 2024-2030

Product link: https://marketpublishers.com/r/G66E5A633916EN.html

Price: US\$ 3,660.00 (Single User License / Electronic Delivery)

If you want to order Corporate License or Hard Copy, please, contact our Customer

Service:

info@marketpublishers.com

Payment

To pay by Credit Card (Visa, MasterCard, American Express, PayPal), please, click button on product page https://marketpublishers.com/r/G66E5A633916EN.html

To pay by Wire Transfer, please, fill in your contact details in the form below:

First name:		
Last name:		
Email:		
Company:		
Address:		
City:		
Zip code:		
Country:		
Tel:		
Fax:		
Your message:		
	**All fields are required	
	Custumer signature	

Please, note that by ordering from marketpublishers.com you are agreeing to our Terms & Conditions at https://marketpublishers.com/docs/terms.html

To place an order via fax simply print this form, fill in the information below and fax the completed form to +44 20 7900 3970