

Global Commercial Vending Machine Market Growth 2024-2030

https://marketpublishers.com/r/G748FF2E73BDEN.html

Date: June 2024

Pages: 162

Price: US\$ 3,660.00 (Single User License)

ID: G748FF2E73BDEN

Abstracts

The report requires updating with new data and is sent in 48 hours after order is placed.

According to our LPI (LP Information) latest study, the global Commercial Vending Machine market size was valued at US\$ 14880 million in 2023. With growing demand in downstream market, the Commercial Vending Machine is forecast to a readjusted size of US\$ 18570 million by 2030 with a CAGR of 3.2% during review period.

The research report highlights the growth potential of the global Commercial Vending Machine market. Commercial Vending Machine are expected to show stable growth in the future market. However, product differentiation, reducing costs, and supply chain optimization remain crucial for the widespread adoption of Commercial Vending Machine. Market players need to invest in research and development, forge strategic partnerships, and align their offerings with evolving consumer preferences to capitalize on the immense opportunities presented by the Commercial Vending Machine market.

A commercial vending machine is an automated machine typically found in public spaces or commercial establishments that dispenses a variety of products or services in exchange for payment. These machines are designed to provide convenient and self-service access to a wide range of items, such as snacks, beverages, cigarettes, personal care products, electronics, tickets, and more.

Overall, the commercial vending machine market is expected to witness continued growth in the coming years, driven by factors such as the rising preference for self-service solutions, increasing automation in retail, and advancements in payment and communication technologies.



Key Features:

The report on Commercial Vending Machine market reflects various aspects and provide valuable insights into the industry.

Market Size and Growth: The research report provide an overview of the current size and growth of the Commercial Vending Machine market. It may include historical data, market segmentation by Type (e.g., Food, Cigarette), and regional breakdowns.

Market Drivers and Challenges: The report can identify and analyse the factors driving the growth of the Commercial Vending Machine market, such as government regulations, environmental concerns, technological advancements, and changing consumer preferences. It can also highlight the challenges faced by the industry, including infrastructure limitations, range anxiety, and high upfront costs.

Competitive Landscape: The research report provides analysis of the competitive landscape within the Commercial Vending Machine market. It includes profiles of key players, their market share, strategies, and product offerings. The report can also highlight emerging players and their potential impact on the market.

Technological Developments: The research report can delve into the latest technological developments in the Commercial Vending Machine industry. This include advancements in Commercial Vending Machine technology, Commercial Vending Machine new entrants, Commercial Vending Machine new investment, and other innovations that are shaping the future of Commercial Vending Machine.

Downstream Procumbent Preference: The report can shed light on customer procumbent behaviour and adoption trends in the Commercial Vending Machine market. It includes factors influencing customer ' purchasing decisions, preferences for Commercial Vending Machine product.

Government Policies and Incentives: The research report analyse the impact of government policies and incentives on the Commercial Vending Machine market. This may include an assessment of regulatory frameworks, subsidies, tax incentives, and other measures aimed at promoting Commercial Vending Machine market. The report also evaluates the effectiveness of these policies in driving market growth.

Environmental Impact and Sustainability: The research report assess the environmental impact and sustainability aspects of the Commercial Vending Machine market.

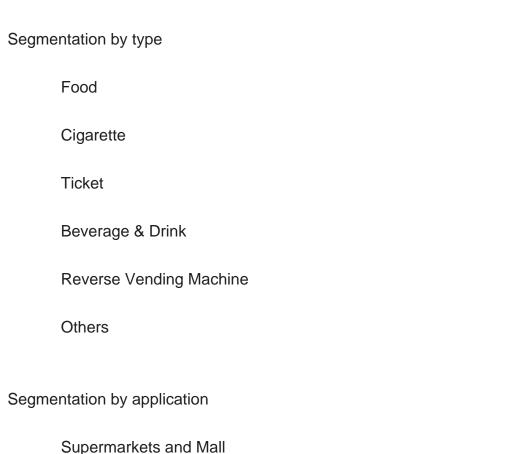


Market Forecasts and Future Outlook: Based on the analysis conducted, the research report provide market forecasts and outlook for the Commercial Vending Machine industry. This includes projections of market size, growth rates, regional trends, and predictions on technological advancements and policy developments.

Recommendations and Opportunities: The report conclude with recommendations for industry stakeholders, policymakers, and investors. It highlights potential opportunities for market players to capitalize on emerging trends, overcome challenges, and contribute to the growth and development of the Commercial Vending Machine market.

Market Segmentation:

Commercial Vending Machine market is split by Type and by Application. For the period 2019-2030, the growth among segments provides accurate calculations and forecasts for consumption value by Type, and by Application in terms of volume and value.



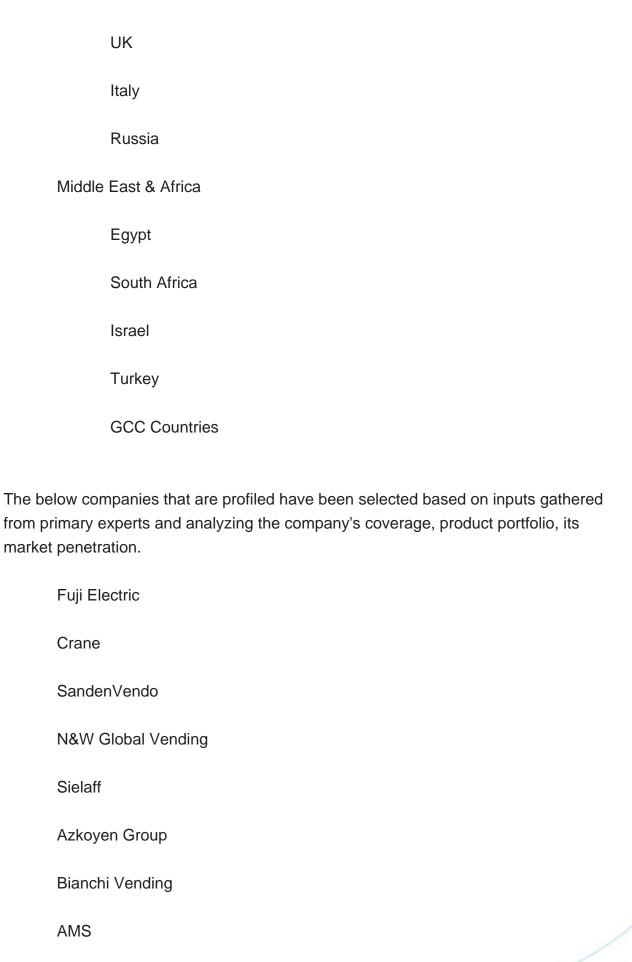
Trasportation

Office Building

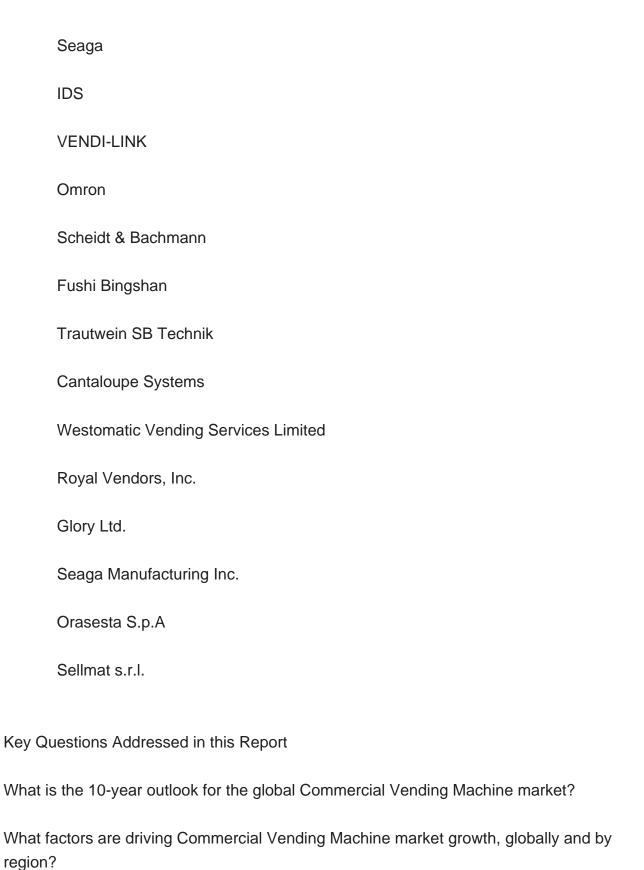


School and University	
Utilities	
Others	
This report also splits the market by region:	
Americas	
	United States
	Canada
	Mexico
	Brazil
APAC	
	China
	Japan
	Korea
	Southeast Asia
	India
	Australia
Europe	
	Germany
	France









Global Commercial Vending Machine Market Growth 2024-2030

Which technologies are poised for the fastest growth by market and region?



How do Commercial Vending Machine market opportunities vary by end market size?

How does Commercial Vending Machine break out type, application?



Contents

1 SCOPE OF THE REPORT

- 1.1 Market Introduction
- 1.2 Years Considered
- 1.3 Research Objectives
- 1.4 Market Research Methodology
- 1.5 Research Process and Data Source
- 1.6 Economic Indicators
- 1.7 Currency Considered
- 1.8 Market Estimation Caveats

2 EXECUTIVE SUMMARY

- 2.1 World Market Overview
- 2.1.1 Global Commercial Vending Machine Annual Sales 2019-2030
- 2.1.2 World Current & Future Analysis for Commercial Vending Machine by Geographic Region, 2019, 2023 & 2030
- 2.1.3 World Current & Future Analysis for Commercial Vending Machine by Country/Region, 2019, 2023 & 2030
- 2.2 Commercial Vending Machine Segment by Type
 - 2.2.1 Food
 - 2.2.2 Cigarette
 - 2.2.3 Ticket
 - 2.2.4 Beverage & Drink
 - 2.2.5 Reverse Vending Machine
 - 2.2.6 Others
- 2.3 Commercial Vending Machine Sales by Type
 - 2.3.1 Global Commercial Vending Machine Sales Market Share by Type (2019-2024)
- 2.3.2 Global Commercial Vending Machine Revenue and Market Share by Type (2019-2024)
 - 2.3.3 Global Commercial Vending Machine Sale Price by Type (2019-2024)
- 2.4 Commercial Vending Machine Segment by Application
 - 2.4.1 Supermarkets and Mall
 - 2.4.2 Trasportation
 - 2.4.3 Office Building
 - 2.4.4 School and University
 - 2.4.5 Utilities



- 2.4.6 Others
- 2.5 Commercial Vending Machine Sales by Application
- 2.5.1 Global Commercial Vending Machine Sale Market Share by Application (2019-2024)
- 2.5.2 Global Commercial Vending Machine Revenue and Market Share by Application (2019-2024)
 - 2.5.3 Global Commercial Vending Machine Sale Price by Application (2019-2024)

3 GLOBAL COMMERCIAL VENDING MACHINE BY COMPANY

- 3.1 Global Commercial Vending Machine Breakdown Data by Company
- 3.1.1 Global Commercial Vending Machine Annual Sales by Company (2019-2024)
- 3.1.2 Global Commercial Vending Machine Sales Market Share by Company (2019-2024)
- 3.2 Global Commercial Vending Machine Annual Revenue by Company (2019-2024)
- 3.2.1 Global Commercial Vending Machine Revenue by Company (2019-2024)
- 3.2.2 Global Commercial Vending Machine Revenue Market Share by Company (2019-2024)
- 3.3 Global Commercial Vending Machine Sale Price by Company
- 3.4 Key Manufacturers Commercial Vending Machine Producing Area Distribution, Sales Area, Product Type
 - 3.4.1 Key Manufacturers Commercial Vending Machine Product Location Distribution
 - 3.4.2 Players Commercial Vending Machine Products Offered
- 3.5 Market Concentration Rate Analysis
 - 3.5.1 Competition Landscape Analysis
 - 3.5.2 Concentration Ratio (CR3, CR5 and CR10) & (2019-2024)
- 3.6 New Products and Potential Entrants
- 3.7 Mergers & Acquisitions, Expansion

4 WORLD HISTORIC REVIEW FOR COMMERCIAL VENDING MACHINE BY GEOGRAPHIC REGION

- 4.1 World Historic Commercial Vending Machine Market Size by Geographic Region (2019-2024)
- 4.1.1 Global Commercial Vending Machine Annual Sales by Geographic Region (2019-2024)
- 4.1.2 Global Commercial Vending Machine Annual Revenue by Geographic Region (2019-2024)
- 4.2 World Historic Commercial Vending Machine Market Size by Country/Region



(2019-2024)

- 4.2.1 Global Commercial Vending Machine Annual Sales by Country/Region (2019-2024)
- 4.2.2 Global Commercial Vending Machine Annual Revenue by Country/Region (2019-2024)
- 4.3 Americas Commercial Vending Machine Sales Growth
- 4.4 APAC Commercial Vending Machine Sales Growth
- 4.5 Europe Commercial Vending Machine Sales Growth
- 4.6 Middle East & Africa Commercial Vending Machine Sales Growth

5 AMERICAS

- 5.1 Americas Commercial Vending Machine Sales by Country
- 5.1.1 Americas Commercial Vending Machine Sales by Country (2019-2024)
- 5.1.2 Americas Commercial Vending Machine Revenue by Country (2019-2024)
- 5.2 Americas Commercial Vending Machine Sales by Type
- 5.3 Americas Commercial Vending Machine Sales by Application
- 5.4 United States
- 5.5 Canada
- 5.6 Mexico
- 5.7 Brazil

6 APAC

- 6.1 APAC Commercial Vending Machine Sales by Region
 - 6.1.1 APAC Commercial Vending Machine Sales by Region (2019-2024)
 - 6.1.2 APAC Commercial Vending Machine Revenue by Region (2019-2024)
- 6.2 APAC Commercial Vending Machine Sales by Type
- 6.3 APAC Commercial Vending Machine Sales by Application
- 6.4 China
- 6.5 Japan
- 6.6 South Korea
- 6.7 Southeast Asia
- 6.8 India
- 6.9 Australia
- 6.10 China Taiwan

7 EUROPE



- 7.1 Europe Commercial Vending Machine by Country
 - 7.1.1 Europe Commercial Vending Machine Sales by Country (2019-2024)
 - 7.1.2 Europe Commercial Vending Machine Revenue by Country (2019-2024)
- 7.2 Europe Commercial Vending Machine Sales by Type
- 7.3 Europe Commercial Vending Machine Sales by Application
- 7.4 Germany
- 7.5 France
- 7.6 UK
- 7.7 Italy
- 7.8 Russia

8 MIDDLE EAST & AFRICA

- 8.1 Middle East & Africa Commercial Vending Machine by Country
- 8.1.1 Middle East & Africa Commercial Vending Machine Sales by Country (2019-2024)
- 8.1.2 Middle East & Africa Commercial Vending Machine Revenue by Country (2019-2024)
- 8.2 Middle East & Africa Commercial Vending Machine Sales by Type
- 8.3 Middle East & Africa Commercial Vending Machine Sales by Application
- 8.4 Egypt
- 8.5 South Africa
- 8.6 Israel
- 8.7 Turkey
- 8.8 GCC Countries

9 MARKET DRIVERS, CHALLENGES AND TRENDS

- 9.1 Market Drivers & Growth Opportunities
- 9.2 Market Challenges & Risks
- 9.3 Industry Trends

10 MANUFACTURING COST STRUCTURE ANALYSIS

- 10.1 Raw Material and Suppliers
- 10.2 Manufacturing Cost Structure Analysis of Commercial Vending Machine
- 10.3 Manufacturing Process Analysis of Commercial Vending Machine
- 10.4 Industry Chain Structure of Commercial Vending Machine



11 MARKETING, DISTRIBUTORS AND CUSTOMER

- 11.1 Sales Channel
 - 11.1.1 Direct Channels
 - 11.1.2 Indirect Channels
- 11.2 Commercial Vending Machine Distributors
- 11.3 Commercial Vending Machine Customer

12 WORLD FORECAST REVIEW FOR COMMERCIAL VENDING MACHINE BY GEOGRAPHIC REGION

- 12.1 Global Commercial Vending Machine Market Size Forecast by Region
 - 12.1.1 Global Commercial Vending Machine Forecast by Region (2025-2030)
- 12.1.2 Global Commercial Vending Machine Annual Revenue Forecast by Region (2025-2030)
- 12.2 Americas Forecast by Country
- 12.3 APAC Forecast by Region
- 12.4 Europe Forecast by Country
- 12.5 Middle East & Africa Forecast by Country
- 12.6 Global Commercial Vending Machine Forecast by Type
- 12.7 Global Commercial Vending Machine Forecast by Application

13 KEY PLAYERS ANALYSIS

- 13.1 Fuji Electric
 - 13.1.1 Fuji Electric Company Information
 - 13.1.2 Fuji Electric Commercial Vending Machine Product Portfolios and Specifications
- 13.1.3 Fuji Electric Commercial Vending Machine Sales, Revenue, Price and Gross Margin (2019-2024)
 - 13.1.4 Fuji Electric Main Business Overview
 - 13.1.5 Fuji Electric Latest Developments
- 13.2 Crane
 - 13.2.1 Crane Company Information
 - 13.2.2 Crane Commercial Vending Machine Product Portfolios and Specifications
- 13.2.3 Crane Commercial Vending Machine Sales, Revenue, Price and Gross Margin (2019-2024)
 - 13.2.4 Crane Main Business Overview
 - 13.2.5 Crane Latest Developments
- 13.3 SandenVendo



- 13.3.1 SandenVendo Company Information
- 13.3.2 SandenVendo Commercial Vending Machine Product Portfolios and Specifications
- 13.3.3 SandenVendo Commercial Vending Machine Sales, Revenue, Price and Gross Margin (2019-2024)
 - 13.3.4 SandenVendo Main Business Overview
 - 13.3.5 SandenVendo Latest Developments
- 13.4 N&W Global Vending
 - 13.4.1 N&W Global Vending Company Information
- 13.4.2 N&W Global Vending Commercial Vending Machine Product Portfolios and Specifications
- 13.4.3 N&W Global Vending Commercial Vending Machine Sales, Revenue, Price and Gross Margin (2019-2024)
 - 13.4.4 N&W Global Vending Main Business Overview
 - 13.4.5 N&W Global Vending Latest Developments
- 13.5 Sielaff
 - 13.5.1 Sielaff Company Information
 - 13.5.2 Sielaff Commercial Vending Machine Product Portfolios and Specifications
- 13.5.3 Sielaff Commercial Vending Machine Sales, Revenue, Price and Gross Margin (2019-2024)
 - 13.5.4 Sielaff Main Business Overview
 - 13.5.5 Sielaff Latest Developments
- 13.6 Azkoyen Group
 - 13.6.1 Azkoyen Group Company Information
- 13.6.2 Azkoyen Group Commercial Vending Machine Product Portfolios and Specifications
- 13.6.3 Azkoyen Group Commercial Vending Machine Sales, Revenue, Price and Gross Margin (2019-2024)
 - 13.6.4 Azkoyen Group Main Business Overview
 - 13.6.5 Azkoyen Group Latest Developments
- 13.7 Bianchi Vending
 - 13.7.1 Bianchi Vending Company Information
- 13.7.2 Bianchi Vending Commercial Vending Machine Product Portfolios and Specifications
- 13.7.3 Bianchi Vending Commercial Vending Machine Sales, Revenue, Price and Gross Margin (2019-2024)
 - 13.7.4 Bianchi Vending Main Business Overview
 - 13.7.5 Bianchi Vending Latest Developments
- 13.8 AMS



- 13.8.1 AMS Company Information
- 13.8.2 AMS Commercial Vending Machine Product Portfolios and Specifications
- 13.8.3 AMS Commercial Vending Machine Sales, Revenue, Price and Gross Margin (2019-2024)
 - 13.8.4 AMS Main Business Overview
 - 13.8.5 AMS Latest Developments
- 13.9 Seaga
- 13.9.1 Seaga Company Information
- 13.9.2 Seaga Commercial Vending Machine Product Portfolios and Specifications
- 13.9.3 Seaga Commercial Vending Machine Sales, Revenue, Price and Gross Margin (2019-2024)
 - 13.9.4 Seaga Main Business Overview
 - 13.9.5 Seaga Latest Developments
- 13.10 IDS
 - 13.10.1 IDS Company Information
 - 13.10.2 IDS Commercial Vending Machine Product Portfolios and Specifications
- 13.10.3 IDS Commercial Vending Machine Sales, Revenue, Price and Gross Margin (2019-2024)
 - 13.10.4 IDS Main Business Overview
 - 13.10.5 IDS Latest Developments
- 13.11 VENDI-LINK
 - 13.11.1 VENDI-LINK Company Information
- 13.11.2 VENDI-LINK Commercial Vending Machine Product Portfolios and Specifications
- 13.11.3 VENDI-LINK Commercial Vending Machine Sales, Revenue, Price and Gross Margin (2019-2024)
 - 13.11.4 VENDI-LINK Main Business Overview
 - 13.11.5 VENDI-LINK Latest Developments
- 13.12 Omron
 - 13.12.1 Omron Company Information
 - 13.12.2 Omron Commercial Vending Machine Product Portfolios and Specifications
- 13.12.3 Omron Commercial Vending Machine Sales, Revenue, Price and Gross Margin (2019-2024)
 - 13.12.4 Omron Main Business Overview
 - 13.12.5 Omron Latest Developments
- 13.13 Scheidt & Bachmann
 - 13.13.1 Scheidt & Bachmann Company Information
- 13.13.2 Scheidt & Bachmann Commercial Vending Machine Product Portfolios and Specifications



- 13.13.3 Scheidt & Bachmann Commercial Vending Machine Sales, Revenue, Price and Gross Margin (2019-2024)
 - 13.13.4 Scheidt & Bachmann Main Business Overview
 - 13.13.5 Scheidt & Bachmann Latest Developments
- 13.14 Fushi Bingshan
 - 13.14.1 Fushi Bingshan Company Information
- 13.14.2 Fushi Bingshan Commercial Vending Machine Product Portfolios and Specifications
- 13.14.3 Fushi Bingshan Commercial Vending Machine Sales, Revenue, Price and Gross Margin (2019-2024)
 - 13.14.4 Fushi Bingshan Main Business Overview
 - 13.14.5 Fushi Bingshan Latest Developments
- 13.15 Trautwein SB Technik
 - 13.15.1 Trautwein SB Technik Company Information
- 13.15.2 Trautwein SB Technik Commercial Vending Machine Product Portfolios and Specifications
- 13.15.3 Trautwein SB Technik Commercial Vending Machine Sales, Revenue, Price and Gross Margin (2019-2024)
 - 13.15.4 Trautwein SB Technik Main Business Overview
 - 13.15.5 Trautwein SB Technik Latest Developments
- 13.16 Cantaloupe Systems
 - 13.16.1 Cantaloupe Systems Company Information
- 13.16.2 Cantaloupe Systems Commercial Vending Machine Product Portfolios and Specifications
- 13.16.3 Cantaloupe Systems Commercial Vending Machine Sales, Revenue, Price and Gross Margin (2019-2024)
 - 13.16.4 Cantaloupe Systems Main Business Overview
 - 13.16.5 Cantaloupe Systems Latest Developments
- 13.17 Westomatic Vending Services Limited
 - 13.17.1 Westomatic Vending Services Limited Company Information
- 13.17.2 Westomatic Vending Services Limited Commercial Vending Machine Product Portfolios and Specifications
- 13.17.3 Westomatic Vending Services Limited Commercial Vending Machine Sales, Revenue, Price and Gross Margin (2019-2024)
 - 13.17.4 Westomatic Vending Services Limited Main Business Overview
 - 13.17.5 Westomatic Vending Services Limited Latest Developments
- 13.18 Royal Vendors, Inc.
 - 13.18.1 Royal Vendors, Inc. Company Information
 - 13.18.2 Royal Vendors, Inc. Commercial Vending Machine Product Portfolios and



Specifications

- 13.18.3 Royal Vendors, Inc. Commercial Vending Machine Sales, Revenue, Price and Gross Margin (2019-2024)
 - 13.18.4 Royal Vendors, Inc. Main Business Overview
 - 13.18.5 Royal Vendors, Inc. Latest Developments
- 13.19 Glory Ltd.
 - 13.19.1 Glory Ltd. Company Information
 - 13.19.2 Glory Ltd. Commercial Vending Machine Product Portfolios and Specifications
- 13.19.3 Glory Ltd. Commercial Vending Machine Sales, Revenue, Price and Gross Margin (2019-2024)
 - 13.19.4 Glory Ltd. Main Business Overview
 - 13.19.5 Glory Ltd. Latest Developments
- 13.20 Seaga Manufacturing Inc.
 - 13.20.1 Seaga Manufacturing Inc. Company Information
- 13.20.2 Seaga Manufacturing Inc. Commercial Vending Machine Product Portfolios and Specifications
- 13.20.3 Seaga Manufacturing Inc. Commercial Vending Machine Sales, Revenue, Price and Gross Margin (2019-2024)
 - 13.20.4 Seaga Manufacturing Inc. Main Business Overview
 - 13.20.5 Seaga Manufacturing Inc. Latest Developments
- 13.21 Orașesta S.p.A
- 13.21.1 Orasesta S.p.A Company Information
- 13.21.2 Orasesta S.p.A Commercial Vending Machine Product Portfolios and Specifications
- 13.21.3 Orasesta S.p.A Commercial Vending Machine Sales, Revenue, Price and Gross Margin (2019-2024)
 - 13.21.4 Orasesta S.p.A Main Business Overview
 - 13.21.5 Orasesta S.p.A Latest Developments
- 13.22 Sellmat s.r.l.
 - 13.22.1 Sellmat s.r.l. Company Information
- 13.22.2 Sellmat s.r.l. Commercial Vending Machine Product Portfolios and

Specifications

- 13.22.3 Sellmat s.r.l. Commercial Vending Machine Sales, Revenue, Price and Gross Margin (2019-2024)
 - 13.22.4 Sellmat s.r.l. Main Business Overview
 - 13.22.5 Sellmat s.r.l. Latest Developments

14 RESEARCH FINDINGS AND CONCLUSION







List Of Tables

LIST OF TABLES

- Table 1. Commercial Vending Machine Annual Sales CAGR by Geographic Region (2019, 2023 & 2030) & (\$ millions)
- Table 2. Commercial Vending Machine Annual Sales CAGR by Country/Region (2019, 2023 & 2030) & (\$ millions)
- Table 3. Major Players of Food
- Table 4. Major Players of Cigarette
- Table 5. Major Players of Ticket
- Table 6. Major Players of Beverage & Drink
- Table 7. Major Players of Reverse Vending Machine
- Table 8. Major Players of Others
- Table 9. Global Commercial Vending Machine Sales by Type (2019-2024) & (K Units)
- Table 10. Global Commercial Vending Machine Sales Market Share by Type (2019-2024)
- Table 11. Global Commercial Vending Machine Revenue by Type (2019-2024) & (\$ million)
- Table 12. Global Commercial Vending Machine Revenue Market Share by Type (2019-2024)
- Table 13. Global Commercial Vending Machine Sale Price by Type (2019-2024) & (US\$/Unit)
- Table 14. Global Commercial Vending Machine Sales by Application (2019-2024) & (K Units)
- Table 15. Global Commercial Vending Machine Sales Market Share by Application (2019-2024)
- Table 16. Global Commercial Vending Machine Revenue by Application (2019-2024)
- Table 17. Global Commercial Vending Machine Revenue Market Share by Application (2019-2024)
- Table 18. Global Commercial Vending Machine Sale Price by Application (2019-2024) & (US\$/Unit)
- Table 19. Global Commercial Vending Machine Sales by Company (2019-2024) & (K Units)
- Table 20. Global Commercial Vending Machine Sales Market Share by Company (2019-2024)
- Table 21. Global Commercial Vending Machine Revenue by Company (2019-2024) (\$ Millions)
- Table 22. Global Commercial Vending Machine Revenue Market Share by Company



(2019-2024)

Table 23. Global Commercial Vending Machine Sale Price by Company (2019-2024) & (US\$/Unit)

Table 24. Key Manufacturers Commercial Vending Machine Producing Area Distribution and Sales Area

Table 25. Players Commercial Vending Machine Products Offered

Table 26. Commercial Vending Machine Concentration Ratio (CR3, CR5 and CR10) & (2019-2024)

Table 27. New Products and Potential Entrants

Table 28. Mergers & Acquisitions, Expansion

Table 29. Global Commercial Vending Machine Sales by Geographic Region (2019-2024) & (K Units)

Table 30. Global Commercial Vending Machine Sales Market Share Geographic Region (2019-2024)

Table 31. Global Commercial Vending Machine Revenue by Geographic Region (2019-2024) & (\$ millions)

Table 32. Global Commercial Vending Machine Revenue Market Share by Geographic Region (2019-2024)

Table 33. Global Commercial Vending Machine Sales by Country/Region (2019-2024) & (K Units)

Table 34. Global Commercial Vending Machine Sales Market Share by Country/Region (2019-2024)

Table 35. Global Commercial Vending Machine Revenue by Country/Region (2019-2024) & (\$ millions)

Table 36. Global Commercial Vending Machine Revenue Market Share by Country/Region (2019-2024)

Table 37. Americas Commercial Vending Machine Sales by Country (2019-2024) & (K Units)

Table 38. Americas Commercial Vending Machine Sales Market Share by Country (2019-2024)

Table 39. Americas Commercial Vending Machine Revenue by Country (2019-2024) & (\$ Millions)

Table 40. Americas Commercial Vending Machine Revenue Market Share by Country (2019-2024)

Table 41. Americas Commercial Vending Machine Sales by Type (2019-2024) & (K Units)

Table 42. Americas Commercial Vending Machine Sales by Application (2019-2024) & (K Units)

Table 43. APAC Commercial Vending Machine Sales by Region (2019-2024) & (K



Units)

- Table 44. APAC Commercial Vending Machine Sales Market Share by Region (2019-2024)
- Table 45. APAC Commercial Vending Machine Revenue by Region (2019-2024) & (\$ Millions)
- Table 46. APAC Commercial Vending Machine Revenue Market Share by Region (2019-2024)
- Table 47. APAC Commercial Vending Machine Sales by Type (2019-2024) & (K Units)
- Table 48. APAC Commercial Vending Machine Sales by Application (2019-2024) & (K Units)
- Table 49. Europe Commercial Vending Machine Sales by Country (2019-2024) & (K Units)
- Table 50. Europe Commercial Vending Machine Sales Market Share by Country (2019-2024)
- Table 51. Europe Commercial Vending Machine Revenue by Country (2019-2024) & (\$ Millions)
- Table 52. Europe Commercial Vending Machine Revenue Market Share by Country (2019-2024)
- Table 53. Europe Commercial Vending Machine Sales by Type (2019-2024) & (K Units)
- Table 54. Europe Commercial Vending Machine Sales by Application (2019-2024) & (K Units)
- Table 55. Middle East & Africa Commercial Vending Machine Sales by Country (2019-2024) & (K Units)
- Table 56. Middle East & Africa Commercial Vending Machine Sales Market Share by Country (2019-2024)
- Table 57. Middle East & Africa Commercial Vending Machine Revenue by Country (2019-2024) & (\$ Millions)
- Table 58. Middle East & Africa Commercial Vending Machine Revenue Market Share by Country (2019-2024)
- Table 59. Middle East & Africa Commercial Vending Machine Sales by Type (2019-2024) & (K Units)
- Table 60. Middle East & Africa Commercial Vending Machine Sales by Application (2019-2024) & (K Units)
- Table 61. Key Market Drivers & Growth Opportunities of Commercial Vending Machine
- Table 62. Key Market Challenges & Risks of Commercial Vending Machine
- Table 63. Key Industry Trends of Commercial Vending Machine
- Table 64. Commercial Vending Machine Raw Material
- Table 65. Key Suppliers of Raw Materials
- Table 66. Commercial Vending Machine Distributors List



Table 67. Commercial Vending Machine Customer List

Table 68. Global Commercial Vending Machine Sales Forecast by Region (2025-2030) & (K Units)

Table 69. Global Commercial Vending Machine Revenue Forecast by Region (2025-2030) & (\$ millions)

Table 70. Americas Commercial Vending Machine Sales Forecast by Country (2025-2030) & (K Units)

Table 71. Americas Commercial Vending Machine Revenue Forecast by Country (2025-2030) & (\$ millions)

Table 72. APAC Commercial Vending Machine Sales Forecast by Region (2025-2030) & (K Units)

Table 73. APAC Commercial Vending Machine Revenue Forecast by Region (2025-2030) & (\$ millions)

Table 74. Europe Commercial Vending Machine Sales Forecast by Country (2025-2030) & (K Units)

Table 75. Europe Commercial Vending Machine Revenue Forecast by Country (2025-2030) & (\$ millions)

Table 76. Middle East & Africa Commercial Vending Machine Sales Forecast by Country (2025-2030) & (K Units)

Table 77. Middle East & Africa Commercial Vending Machine Revenue Forecast by Country (2025-2030) & (\$ millions)

Table 78. Global Commercial Vending Machine Sales Forecast by Type (2025-2030) & (K Units)

Table 79. Global Commercial Vending Machine Revenue Forecast by Type (2025-2030) & (\$ Millions)

Table 80. Global Commercial Vending Machine Sales Forecast by Application (2025-2030) & (K Units)

Table 81. Global Commercial Vending Machine Revenue Forecast by Application (2025-2030) & (\$ Millions)

Table 82. Fuji Electric Basic Information, Commercial Vending Machine Manufacturing Base, Sales Area and Its Competitors

Table 83. Fuji Electric Commercial Vending Machine Product Portfolios and Specifications

Table 84. Fuji Electric Commercial Vending Machine Sales (K Units), Revenue (\$ Million), Price (US\$/Unit) and Gross Margin (2019-2024)

Table 85. Fuji Electric Main Business

Table 86. Fuji Electric Latest Developments

Table 87. Crane Basic Information, Commercial Vending Machine Manufacturing Base, Sales Area and Its Competitors



Table 88. Crane Commercial Vending Machine Product Portfolios and Specifications

Table 89. Crane Commercial Vending Machine Sales (K Units), Revenue (\$ Million),

Price (US\$/Unit) and Gross Margin (2019-2024)

Table 90. Crane Main Business

Table 91. Crane Latest Developments

Table 92. SandenVendo Basic Information, Commercial Vending Machine

Manufacturing Base, Sales Area and Its Competitors

Table 93. SandenVendo Commercial Vending Machine Product Portfolios and Specifications

Table 94. Sanden Vendo Commercial Vending Machine Sales (K Units), Revenue (\$

Million), Price (US\$/Unit) and Gross Margin (2019-2024)

Table 95. SandenVendo Main Business

Table 96. SandenVendo Latest Developments

Table 97. N&W Global Vending Basic Information, Commercial Vending Machine

Manufacturing Base, Sales Area and Its Competitors

Table 98. N&W Global Vending Commercial Vending Machine Product Portfolios and Specifications

Table 99. N&W Global Vending Commercial Vending Machine Sales (K Units),

Revenue (\$ Million), Price (US\$/Unit) and Gross Margin (2019-2024)

Table 100. N&W Global Vending Main Business

Table 101. N&W Global Vending Latest Developments

Table 102. Sielaff Basic Information, Commercial Vending Machine Manufacturing

Base, Sales Area and Its Competitors

Table 103. Sielaff Commercial Vending Machine Product Portfolios and Specifications

Table 104. Sielaff Commercial Vending Machine Sales (K Units), Revenue (\$ Million),

Price (US\$/Unit) and Gross Margin (2019-2024)

Table 105. Sielaff Main Business

Table 106. Sielaff Latest Developments

Table 107. Azkoyen Group Basic Information, Commercial Vending Machine

Manufacturing Base, Sales Area and Its Competitors

Table 108. Azkoyen Group Commercial Vending Machine Product Portfolios and Specifications

Table 109. Azkoyen Group Commercial Vending Machine Sales (K Units), Revenue (\$

Million), Price (US\$/Unit) and Gross Margin (2019-2024)

Table 110. Azkoyen Group Main Business

Table 111. Azkoyen Group Latest Developments

Table 112. Bianchi Vending Basic Information, Commercial Vending Machine

Manufacturing Base, Sales Area and Its Competitors

Table 113. Bianchi Vending Commercial Vending Machine Product Portfolios and



Specifications

Table 114. Bianchi Vending Commercial Vending Machine Sales (K Units), Revenue (\$ Million), Price (US\$/Unit) and Gross Margin (2019-2024)

Table 115. Bianchi Vending Main Business

Table 116. Bianchi Vending Latest Developments

Table 117. AMS Basic Information, Commercial Vending Machine Manufacturing Base,

Sales Area and Its Competitors

Table 118. AMS Commercial Vending Machine Product Portfolios and Specifications

Table 119. AMS Commercial Vending Machine Sales (K Units), Revenue (\$ Million),

Price (US\$/Unit) and Gross Margin (2019-2024)

Table 120. AMS Main Business

Table 121. AMS Latest Developments

Table 122. Seaga Basic Information, Commercial Vending Machine Manufacturing

Base, Sales Area and Its Competitors

Table 123. Seaga Commercial Vending Machine Product Portfolios and Specifications

Table 124. Seaga Commercial Vending Machine Sales (K Units), Revenue (\$ Million),

Price (US\$/Unit) and Gross Margin (2019-2024)

Table 125. Seaga Main Business

Table 126. Seaga Latest Developments

Table 127. IDS Basic Information, Commercial Vending Machine Manufacturing Base,

Sales Area and Its Competitors

Table 128. IDS Commercial Vending Machine Product Portfolios and Specifications

Table 129. IDS Commercial Vending Machine Sales (K Units), Revenue (\$ Million),

Price (US\$/Unit) and Gross Margin (2019-2024)

Table 130. IDS Main Business

Table 131. IDS Latest Developments

Table 132. VENDI-LINK Basic Information, Commercial Vending Machine

Manufacturing Base, Sales Area and Its Competitors

Table 133. VENDI-LINK Commercial Vending Machine Product Portfolios and Specifications

Table 134. VENDI-LINK Commercial Vending Machine Sales (K Units), Revenue (\$

Million), Price (US\$/Unit) and Gross Margin (2019-2024)

Table 135. VENDI-LINK Main Business

Table 136. VENDI-LINK Latest Developments

Table 137. Omron Basic Information, Commercial Vending Machine Manufacturing

Base, Sales Area and Its Competitors

Table 138. Omron Commercial Vending Machine Product Portfolios and Specifications

Table 139. Omron Commercial Vending Machine Sales (K Units), Revenue (\$ Million),

Price (US\$/Unit) and Gross Margin (2019-2024)



Table 140. Omron Main Business

Table 141. Omron Latest Developments

Table 142. Scheidt & Bachmann Basic Information, Commercial Vending Machine

Manufacturing Base, Sales Area and Its Competitors

Table 143. Scheidt & Bachmann Commercial Vending Machine Product Portfolios and Specifications

Table 144. Scheidt & Bachmann Commercial Vending Machine Sales (K Units),

Revenue (\$ Million), Price (US\$/Unit) and Gross Margin (2019-2024)

Table 145. Scheidt & Bachmann Main Business

Table 146. Scheidt & Bachmann Latest Developments

Table 147. Fushi Bingshan Basic Information, Commercial Vending Machine

Manufacturing Base, Sales Area and Its Competitors

Table 148. Fushi Bingshan Commercial Vending Machine Product Portfolios and Specifications

Table 149. Fushi Bingshan Commercial Vending Machine Sales (K Units), Revenue (\$ Million), Price (US\$/Unit) and Gross Margin (2019-2024)

Table 150. Fushi Bingshan Main Business

Table 151. Fushi Bingshan Latest Developments

Table 152. Trautwein SB Technik Basic Information, Commercial Vending Machine Manufacturing Base, Sales Area and Its Competitors

Table 153. Trautwein SB Technik Commercial Vending Machine Product Portfolios and Specifications

Table 154. Trautwein SB Technik Commercial Vending Machine Sales (K Units),

Revenue (\$ Million), Price (US\$/Unit) and Gross Margin (2019-2024)

Table 155. Trautwein SB Technik Main Business

Table 156. Trautwein SB Technik Latest Developments

Table 157. Cantaloupe Systems Basic Information, Commercial Vending Machine

Manufacturing Base, Sales Area and Its Competitors

Table 158. Cantaloupe Systems Commercial Vending Machine Product Portfolios and Specifications

Table 159. Cantaloupe Systems Commercial Vending Machine Sales (K Units),

Revenue (\$ Million), Price (US\$/Unit) and Gross Margin (2019-2024)

Table 160. Cantaloupe Systems Main Business

Table 161. Cantaloupe Systems Latest Developments

Table 162. Westomatic Vending Services Limited Basic Information, Commercial

Vending Machine Manufacturing Base, Sales Area and Its Competitors

Table 163. Westomatic Vending Services Limited Commercial Vending Machine

Product Portfolios and Specifications

Table 164. Westomatic Vending Services Limited Commercial Vending Machine Sales



(K Units), Revenue (\$ Million), Price (US\$/Unit) and Gross Margin (2019-2024)

Table 165. Westomatic Vending Services Limited Main Business

Table 166. Westomatic Vending Services Limited Latest Developments

Table 167. Royal Vendors, Inc. Basic Information, Commercial Vending Machine

Manufacturing Base, Sales Area and Its Competitors

Table 168. Royal Vendors, Inc. Commercial Vending Machine Product Portfolios and Specifications

Table 169. Royal Vendors, Inc. Commercial Vending Machine Sales (K Units), Revenue (\$ Million), Price (US\$/Unit) and Gross Margin (2019-2024)

Table 170. Royal Vendors, Inc. Main Business

Table 171. Royal Vendors, Inc. Latest Developments

Table 172. Glory Ltd. Basic Information, Commercial Vending Machine Manufacturing

Base, Sales Area and Its Competitors

Table 173. Glory Ltd. Commercial Vending Machine Product Portfolios and Specifications

Table 174. Glory Ltd. Commercial Vending Machine Sales (K Units), Revenue (\$

Million), Price (US\$/Unit) and Gross Margin (2019-2024)

Table 175. Glory Ltd. Main Business

Table 176. Glory Ltd. Latest Developments

Table 177. Seaga Manufacturing Inc. Basic Information, Commercial Vending Machine Manufacturing Base, Sales Area and Its Competitors

Table 178. Seaga Manufacturing Inc. Commercial Vending Machine Product Portfolios and Specifications

Table 179. Seaga Manufacturing Inc. Commercial Vending Machine Sales (K Units),

Revenue (\$ Million), Price (US\$/Unit) and Gross Margin (2019-2024)

Table 180. Seaga Manufacturing Inc. Main Business

Table 181. Seaga Manufacturing Inc. Latest Developments

Table 182. Orasesta S.p.A Basic Information, Commercial Vending Machine

Manufacturing Base, Sales Area and Its Competitors

Table 183. Orasesta S.p.A Commercial Vending Machine Product Portfolios and Specifications

Table 184. Orasesta S.p.A Commercial Vending Machine Sales (K Units), Revenue (\$ Million), Price (US\$/Unit) and Gross Margin (2019-2024)

Table 185. Orasesta S.p.A Main Business

Table 186. Orasesta S.p.A Latest Developments

Table 187. Sellmat s.r.l. Basic Information, Commercial Vending Machine

Manufacturing Base, Sales Area and Its Competitors

Table 188. Sellmat s.r.l. Commercial Vending Machine Product Portfolios and Specifications



Table 189. Sellmat s.r.l. Commercial Vending Machine Sales (K Units), Revenue (\$ Million), Price (US\$/Unit) and Gross Margin (2019-2024)

Table 190. Sellmat s.r.l. Main Business

Table 191. Sellmat s.r.l. Latest Developments



List Of Figures

LIST OF FIGURES

- Figure 1. Picture of Commercial Vending Machine
- Figure 2. Commercial Vending Machine Report Years Considered
- Figure 3. Research Objectives
- Figure 4. Research Methodology
- Figure 5. Research Process and Data Source
- Figure 6. Global Commercial Vending Machine Sales Growth Rate 2019-2030 (K Units)
- Figure 7. Global Commercial Vending Machine Revenue Growth Rate 2019-2030 (\$ Millions)
- Figure 8. Commercial Vending Machine Sales by Region (2019, 2023 & 2030) & (\$ Millions)
- Figure 9. Product Picture of Food
- Figure 10. Product Picture of Cigarette
- Figure 11. Product Picture of Ticket
- Figure 12. Product Picture of Beverage & Drink
- Figure 13. Product Picture of Reverse Vending Machine
- Figure 14. Product Picture of Others
- Figure 15. Global Commercial Vending Machine Sales Market Share by Type in 2023
- Figure 16. Global Commercial Vending Machine Revenue Market Share by Type (2019-2024)
- Figure 17. Commercial Vending Machine Consumed in Supermarkets and Mall
- Figure 18. Global Commercial Vending Machine Market: Supermarkets and Mall (2019-2024) & (K Units)
- Figure 19. Commercial Vending Machine Consumed in Trasportation
- Figure 20. Global Commercial Vending Machine Market: Trasportation (2019-2024) & (K Units)
- Figure 21. Commercial Vending Machine Consumed in Office Building
- Figure 22. Global Commercial Vending Machine Market: Office Building (2019-2024) & (K Units)
- Figure 23. Commercial Vending Machine Consumed in School and University
- Figure 24. Global Commercial Vending Machine Market: School and University (2019-2024) & (K Units)
- Figure 25. Commercial Vending Machine Consumed in Utilities
- Figure 26. Global Commercial Vending Machine Market: Utilities (2019-2024) & (K Units)
- Figure 27. Commercial Vending Machine Consumed in Others



- Figure 28. Global Commercial Vending Machine Market: Others (2019-2024) & (K Units)
- Figure 29. Global Commercial Vending Machine Sales Market Share by Application (2023)
- Figure 30. Global Commercial Vending Machine Revenue Market Share by Application in 2023
- Figure 31. Commercial Vending Machine Sales Market by Company in 2023 (K Units)
- Figure 32. Global Commercial Vending Machine Sales Market Share by Company in 2023
- Figure 33. Commercial Vending Machine Revenue Market by Company in 2023 (\$ Million)
- Figure 34. Global Commercial Vending Machine Revenue Market Share by Company in 2023
- Figure 35. Global Commercial Vending Machine Sales Market Share by Geographic Region (2019-2024)
- Figure 36. Global Commercial Vending Machine Revenue Market Share by Geographic Region in 2023
- Figure 37. Americas Commercial Vending Machine Sales 2019-2024 (K Units)
- Figure 38. Americas Commercial Vending Machine Revenue 2019-2024 (\$ Millions)
- Figure 39. APAC Commercial Vending Machine Sales 2019-2024 (K Units)
- Figure 40. APAC Commercial Vending Machine Revenue 2019-2024 (\$ Millions)
- Figure 41. Europe Commercial Vending Machine Sales 2019-2024 (K Units)
- Figure 42. Europe Commercial Vending Machine Revenue 2019-2024 (\$ Millions)
- Figure 43. Middle East & Africa Commercial Vending Machine Sales 2019-2024 (K Units)
- Figure 44. Middle East & Africa Commercial Vending Machine Revenue 2019-2024 (\$ Millions)
- Figure 45. Americas Commercial Vending Machine Sales Market Share by Country in 2023
- Figure 46. Americas Commercial Vending Machine Revenue Market Share by Country in 2023
- Figure 47. Americas Commercial Vending Machine Sales Market Share by Type (2019-2024)
- Figure 48. Americas Commercial Vending Machine Sales Market Share by Application (2019-2024)
- Figure 49. United States Commercial Vending Machine Revenue Growth 2019-2024 (\$ Millions)
- Figure 50. Canada Commercial Vending Machine Revenue Growth 2019-2024 (\$ Millions)



- Figure 51. Mexico Commercial Vending Machine Revenue Growth 2019-2024 (\$ Millions)
- Figure 52. Brazil Commercial Vending Machine Revenue Growth 2019-2024 (\$ Millions)
- Figure 53. APAC Commercial Vending Machine Sales Market Share by Region in 2023
- Figure 54. APAC Commercial Vending Machine Revenue Market Share by Regions in 2023
- Figure 55. APAC Commercial Vending Machine Sales Market Share by Type (2019-2024)
- Figure 56. APAC Commercial Vending Machine Sales Market Share by Application (2019-2024)
- Figure 57. China Commercial Vending Machine Revenue Growth 2019-2024 (\$ Millions)
- Figure 58. Japan Commercial Vending Machine Revenue Growth 2019-2024 (\$ Millions)
- Figure 59. South Korea Commercial Vending Machine Revenue Growth 2019-2024 (\$ Millions)
- Figure 60. Southeast Asia Commercial Vending Machine Revenue Growth 2019-2024 (\$ Millions)
- Figure 61. India Commercial Vending Machine Revenue Growth 2019-2024 (\$ Millions)
- Figure 62. Australia Commercial Vending Machine Revenue Growth 2019-2024 (\$ Millions)
- Figure 63. China Taiwan Commercial Vending Machine Revenue Growth 2019-2024 (\$ Millions)
- Figure 64. Europe Commercial Vending Machine Sales Market Share by Country in 2023
- Figure 65. Europe Commercial Vending Machine Revenue Market Share by Country in 2023
- Figure 66. Europe Commercial Vending Machine Sales Market Share by Type (2019-2024)
- Figure 67. Europe Commercial Vending Machine Sales Market Share by Application (2019-2024)
- Figure 68. Germany Commercial Vending Machine Revenue Growth 2019-2024 (\$ Millions)
- Figure 69. France Commercial Vending Machine Revenue Growth 2019-2024 (\$ Millions)
- Figure 70. UK Commercial Vending Machine Revenue Growth 2019-2024 (\$ Millions)
- Figure 71. Italy Commercial Vending Machine Revenue Growth 2019-2024 (\$ Millions)
- Figure 72. Russia Commercial Vending Machine Revenue Growth 2019-2024 (\$ Millions)
- Figure 73. Middle East & Africa Commercial Vending Machine Sales Market Share by



Country in 2023

Figure 74. Middle East & Africa Commercial Vending Machine Revenue Market Share by Country in 2023

Figure 75. Middle East & Africa Commercial Vending Machine Sales Market Share by Type (2019-2024)

Figure 76. Middle East & Africa Commercial Vending Machine Sales Market Share by Application (2019-2024)

Figure 77. Egypt Commercial Vending Machine Revenue Growth 2019-2024 (\$ Millions)

Figure 78. South Africa Commercial Vending Machine Revenue Growth 2019-2024 (\$ Millions)

Figure 79. Israel Commercial Vending Machine Revenue Growth 2019-2024 (\$ Millions)

Figure 80. Turkey Commercial Vending Machine Revenue Growth 2019-2024 (\$ Millions)

Figure 81. GCC Country Commercial Vending Machine Revenue Growth 2019-2024 (\$ Millions)

Figure 82. Manufacturing Cost Structure Analysis of Commercial Vending Machine in 2023

Figure 83. Manufacturing Process Analysis of Commercial Vending Machine

Figure 84. Industry Chain Structure of Commercial Vending Machine

Figure 85. Channels of Distribution

Figure 86. Global Commercial Vending Machine Sales Market Forecast by Region (2025-2030)

Figure 87. Global Commercial Vending Machine Revenue Market Share Forecast by Region (2025-2030)

Figure 88. Global Commercial Vending Machine Sales Market Share Forecast by Type (2025-2030)

Figure 89. Global Commercial Vending Machine Revenue Market Share Forecast by Type (2025-2030)

Figure 90. Global Commercial Vending Machine Sales Market Share Forecast by Application (2025-2030)

Figure 91. Global Commercial Vending Machine Revenue Market Share Forecast by Application (2025-2030)



I would like to order

Product name: Global Commercial Vending Machine Market Growth 2024-2030

Product link: https://marketpublishers.com/r/G748FF2E73BDEN.html

Price: US\$ 3,660.00 (Single User License / Electronic Delivery)

If you want to order Corporate License or Hard Copy, please, contact our Customer

Service:

info@marketpublishers.com

Payment

To pay by Credit Card (Visa, MasterCard, American Express, PayPal), please, click button on product page https://marketpublishers.com/r/G748FF2E73BDEN.html

To pay by Wire Transfer, please, fill in your contact details in the form below:

First name:	
Last name:	
Email:	
Company:	
Address:	
City:	
Zip code:	
Country:	
Tel:	
Fax:	
Your message:	
	**All fields are required
	Custumer signature

Please, note that by ordering from marketpublishers.com you are agreeing to our Terms & Conditions at https://marketpublishers.com/docs/terms.html

To place an order via fax simply print this form, fill in the information below and fax the completed form to +44 20 7900 3970