

Global Commercial Underground Pipes Insulation Market Growth 2023-2029

https://marketpublishers.com/r/G73EBAA0B25AEN.html

Date: March 2023

Pages: 102

Price: US\$ 3,660.00 (Single User License)

ID: G73EBAA0B25AEN

Abstracts

The report requires updating with new data and is sent in 48 hours after order is placed.

LPI (LP Information)' newest research report, the "Commercial Underground Pipes Insulation Industry Forecast" looks at past sales and reviews total world Commercial Underground Pipes Insulation sales in 2022, providing a comprehensive analysis by region and market sector of projected Commercial Underground Pipes Insulation sales for 2023 through 2029. With Commercial Underground Pipes Insulation sales broken down by region, market sector and sub-sector, this report provides a detailed analysis in US\$ millions of the world Commercial Underground Pipes Insulation industry.

This Insight Report provides a comprehensive analysis of the global Commercial Underground Pipes Insulation landscape and highlights key trends related to product segmentation, company formation, revenue, and market share, latest development, and M&A activity. This report also analyzes the strategies of leading global companies with a focus on Commercial Underground Pipes Insulation portfolios and capabilities, market entry strategies, market positions, and geographic footprints, to better understand these firms' unique position in an accelerating global Commercial Underground Pipes Insulation market.

This Insight Report evaluates the key market trends, drivers, and affecting factors shaping the global outlook for Commercial Underground Pipes Insulation and breaks down the forecast by type, by application, geography, and market size to highlight emerging pockets of opportunity. With a transparent methodology based on hundreds of bottom-up qualitative and quantitative market inputs, this study forecast offers a highly nuanced view of the current state and future trajectory in the global Commercial Underground Pipes Insulation.



The global Commercial Underground Pipes Insulation market size is projected to grow from US\$ million in 2022 to US\$ million in 2029; it is expected to grow at a CAGR of % from 2023 to 2029.

United States market for Commercial Underground Pipes Insulation is estimated to increase from US\$ million in 2022 to US\$ million by 2029, at a CAGR of % from 2023 through 2029.

China market for Commercial Underground Pipes Insulation is estimated to increase from US\$ million in 2022 to US\$ million by 2029, at a CAGR of % from 2023 through 2029.

Europe market for Commercial Underground Pipes Insulation is estimated to increase from US\$ million in 2022 to US\$ million by 2029, at a CAGR of % from 2023 through 2029.

Global key Commercial Underground Pipes Insulation players cover Owens Corning, Johns Manville, Knauf Insulation, Armacell, K-flex, Rockwool, Aeroflex USA, Inc, Kingspan and Wincell, etc. In terms of revenue, the global two largest companies occupied for a share nearly % in 2022.

This report presents a comprehensive overview, market shares, and growth opportunities of Commercial Underground Pipes Insulation market by product type, application, key manufacturers and key regions and countries.

Market Segmentation:

Segmentation by type

Mineral Wool

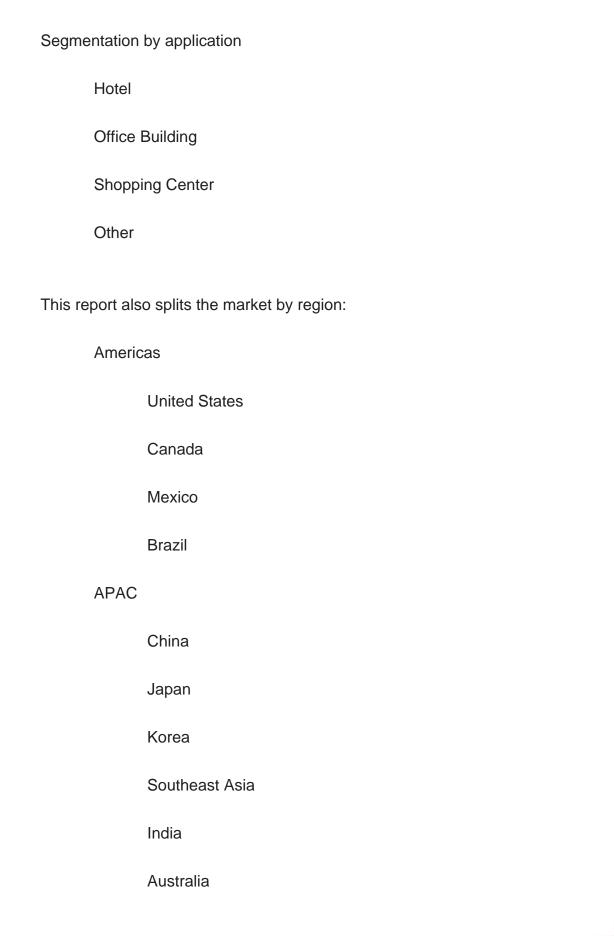
Fiberglass

Polyurethane

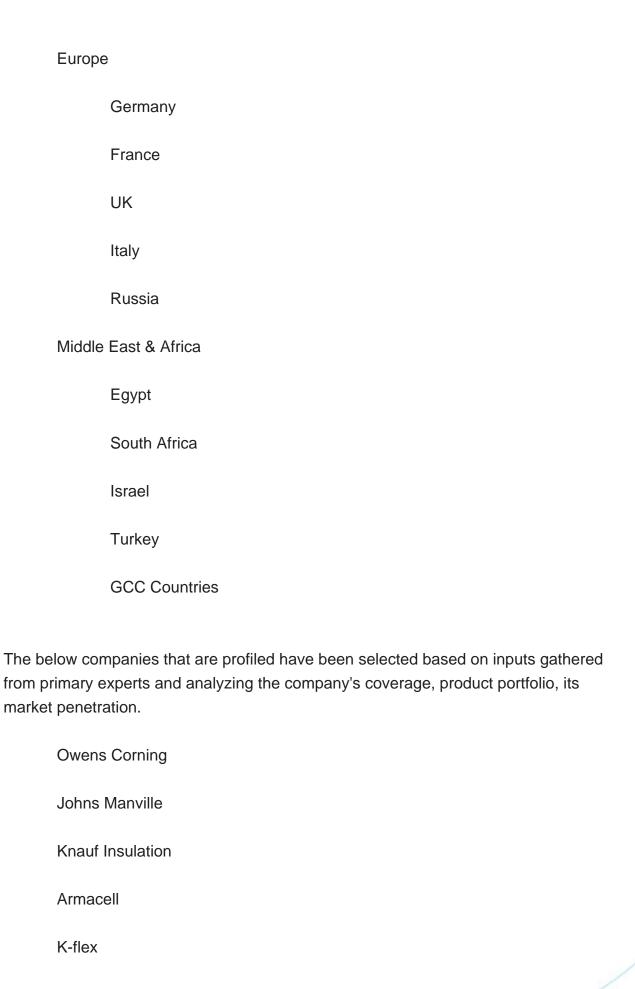
Elastomeric Rubber

Others

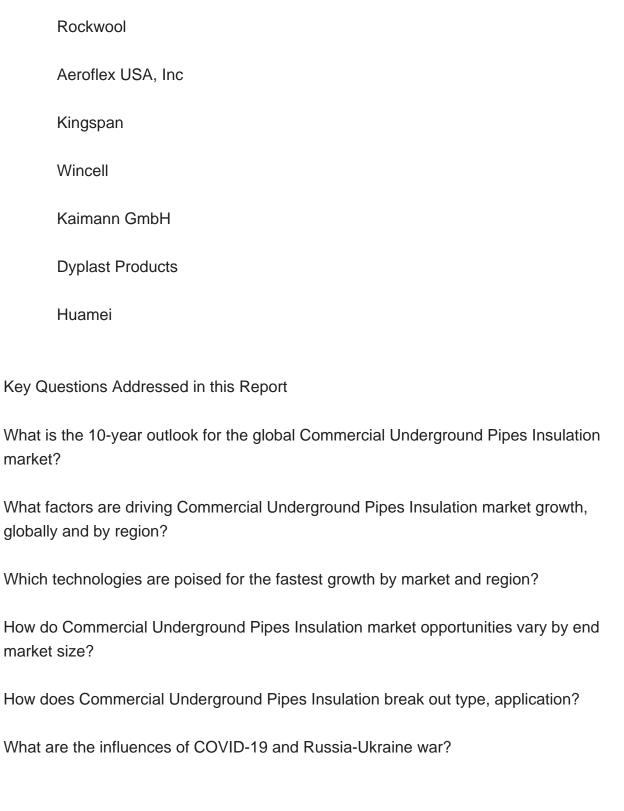














Contents

1 SCOPE OF THE REPORT

- 1.1 Market Introduction
- 1.2 Years Considered
- 1.3 Research Objectives
- 1.4 Market Research Methodology
- 1.5 Research Process and Data Source
- 1.6 Economic Indicators
- 1.7 Currency Considered
- 1.8 Market Estimation Caveats

2 EXECUTIVE SUMMARY

- 2.1 World Market Overview
 - 2.1.1 Global Commercial Underground Pipes Insulation Annual Sales 2018-2029
- 2.1.2 World Current & Future Analysis for Commercial Underground Pipes Insulation by Geographic Region, 2018, 2022 & 2029
- 2.1.3 World Current & Future Analysis for Commercial Underground Pipes Insulation by Country/Region, 2018, 2022 & 2029
- 2.2 Commercial Underground Pipes Insulation Segment by Type
 - 2.2.1 Mineral Wool
 - 2.2.2 Fiberglass
 - 2.2.3 Polyurethane
 - 2.2.4 Elastomeric Rubber
 - 2.2.5 Others
- 2.3 Commercial Underground Pipes Insulation Sales by Type
- 2.3.1 Global Commercial Underground Pipes Insulation Sales Market Share by Type (2018-2023)
- 2.3.2 Global Commercial Underground Pipes Insulation Revenue and Market Share by Type (2018-2023)
- 2.3.3 Global Commercial Underground Pipes Insulation Sale Price by Type (2018-2023)
- 2.4 Commercial Underground Pipes Insulation Segment by Application
 - 2.4.1 Hotel
 - 2.4.2 Office Building
 - 2.4.3 Shopping Center
 - 2.4.4 Other



- 2.5 Commercial Underground Pipes Insulation Sales by Application
- 2.5.1 Global Commercial Underground Pipes Insulation Sale Market Share by Application (2018-2023)
- 2.5.2 Global Commercial Underground Pipes Insulation Revenue and Market Share by Application (2018-2023)
- 2.5.3 Global Commercial Underground Pipes Insulation Sale Price by Application (2018-2023)

3 GLOBAL COMMERCIAL UNDERGROUND PIPES INSULATION BY COMPANY

- 3.1 Global Commercial Underground Pipes Insulation Breakdown Data by Company
- 3.1.1 Global Commercial Underground Pipes Insulation Annual Sales by Company (2018-2023)
- 3.1.2 Global Commercial Underground Pipes Insulation Sales Market Share by Company (2018-2023)
- 3.2 Global Commercial Underground Pipes Insulation Annual Revenue by Company (2018-2023)
- 3.2.1 Global Commercial Underground Pipes Insulation Revenue by Company (2018-2023)
- 3.2.2 Global Commercial Underground Pipes Insulation Revenue Market Share by Company (2018-2023)
- 3.3 Global Commercial Underground Pipes Insulation Sale Price by Company
- 3.4 Key Manufacturers Commercial Underground Pipes Insulation Producing Area Distribution, Sales Area, Product Type
- 3.4.1 Key Manufacturers Commercial Underground Pipes Insulation Product Location Distribution
- 3.4.2 Players Commercial Underground Pipes Insulation Products Offered
- 3.5 Market Concentration Rate Analysis
 - 3.5.1 Competition Landscape Analysis
 - 3.5.2 Concentration Ratio (CR3, CR5 and CR10) & (2018-2023)
- 3.6 New Products and Potential Entrants
- 3.7 Mergers & Acquisitions, Expansion

4 WORLD HISTORIC REVIEW FOR COMMERCIAL UNDERGROUND PIPES INSULATION BY GEOGRAPHIC REGION

- 4.1 World Historic Commercial Underground Pipes Insulation Market Size by Geographic Region (2018-2023)
 - 4.1.1 Global Commercial Underground Pipes Insulation Annual Sales by Geographic



Region (2018-2023)

- 4.1.2 Global Commercial Underground Pipes Insulation Annual Revenue by Geographic Region (2018-2023)
- 4.2 World Historic Commercial Underground Pipes Insulation Market Size by Country/Region (2018-2023)
- 4.2.1 Global Commercial Underground Pipes Insulation Annual Sales by Country/Region (2018-2023)
- 4.2.2 Global Commercial Underground Pipes Insulation Annual Revenue by Country/Region (2018-2023)
- 4.3 Americas Commercial Underground Pipes Insulation Sales Growth
- 4.4 APAC Commercial Underground Pipes Insulation Sales Growth
- 4.5 Europe Commercial Underground Pipes Insulation Sales Growth
- 4.6 Middle East & Africa Commercial Underground Pipes Insulation Sales Growth

5 AMERICAS

- 5.1 Americas Commercial Underground Pipes Insulation Sales by Country
- 5.1.1 Americas Commercial Underground Pipes Insulation Sales by Country (2018-2023)
- 5.1.2 Americas Commercial Underground Pipes Insulation Revenue by Country (2018-2023)
- 5.2 Americas Commercial Underground Pipes Insulation Sales by Type
- 5.3 Americas Commercial Underground Pipes Insulation Sales by Application
- 5.4 United States
- 5.5 Canada
- 5.6 Mexico
- 5.7 Brazil

6 APAC

- 6.1 APAC Commercial Underground Pipes Insulation Sales by Region
- 6.1.1 APAC Commercial Underground Pipes Insulation Sales by Region (2018-2023)
- 6.1.2 APAC Commercial Underground Pipes Insulation Revenue by Region (2018-2023)
- 6.2 APAC Commercial Underground Pipes Insulation Sales by Type
- 6.3 APAC Commercial Underground Pipes Insulation Sales by Application
- 6.4 China
- 6.5 Japan
- 6.6 South Korea



- 6.7 Southeast Asia
- 6.8 India
- 6.9 Australia
- 6.10 China Taiwan

7 EUROPE

- 7.1 Europe Commercial Underground Pipes Insulation by Country
 - 7.1.1 Europe Commercial Underground Pipes Insulation Sales by Country (2018-2023)
- 7.1.2 Europe Commercial Underground Pipes Insulation Revenue by Country (2018-2023)
- 7.2 Europe Commercial Underground Pipes Insulation Sales by Type
- 7.3 Europe Commercial Underground Pipes Insulation Sales by Application
- 7.4 Germany
- 7.5 France
- 7.6 UK
- 7.7 Italy
- 7.8 Russia

8 MIDDLE EAST & AFRICA

- 8.1 Middle East & Africa Commercial Underground Pipes Insulation by Country
- 8.1.1 Middle East & Africa Commercial Underground Pipes Insulation Sales by Country (2018-2023)
- 8.1.2 Middle East & Africa Commercial Underground Pipes Insulation Revenue by Country (2018-2023)
- 8.2 Middle East & Africa Commercial Underground Pipes Insulation Sales by Type
- 8.3 Middle East & Africa Commercial Underground Pipes Insulation Sales by Application
- 8.4 Egypt
- 8.5 South Africa
- 8.6 Israel
- 8.7 Turkey
- 8.8 GCC Countries

9 MARKET DRIVERS, CHALLENGES AND TRENDS

- 9.1 Market Drivers & Growth Opportunities
- 9.2 Market Challenges & Risks



9.3 Industry Trends

10 MANUFACTURING COST STRUCTURE ANALYSIS

- 10.1 Raw Material and Suppliers
- 10.2 Manufacturing Cost Structure Analysis of Commercial Underground Pipes Insulation
- 10.3 Manufacturing Process Analysis of Commercial Underground Pipes Insulation
- 10.4 Industry Chain Structure of Commercial Underground Pipes Insulation

11 MARKETING, DISTRIBUTORS AND CUSTOMER

- 11.1 Sales Channel
 - 11.1.1 Direct Channels
 - 11.1.2 Indirect Channels
- 11.2 Commercial Underground Pipes Insulation Distributors
- 11.3 Commercial Underground Pipes Insulation Customer

12 WORLD FORECAST REVIEW FOR COMMERCIAL UNDERGROUND PIPES INSULATION BY GEOGRAPHIC REGION

- 12.1 Global Commercial Underground Pipes Insulation Market Size Forecast by Region 12.1.1 Global Commercial Underground Pipes Insulation Forecast by Region (2024-2029)
- 12.1.2 Global Commercial Underground Pipes Insulation Annual Revenue Forecast by Region (2024-2029)
- 12.2 Americas Forecast by Country
- 12.3 APAC Forecast by Region
- 12.4 Europe Forecast by Country
- 12.5 Middle East & Africa Forecast by Country
- 12.6 Global Commercial Underground Pipes Insulation Forecast by Type
- 12.7 Global Commercial Underground Pipes Insulation Forecast by Application

13 KEY PLAYERS ANALYSIS

- 13.1 Owens Corning
 - 13.1.1 Owens Corning Company Information
- 13.1.2 Owens Corning Commercial Underground Pipes Insulation Product Portfolios and Specifications



- 13.1.3 Owens Corning Commercial Underground Pipes Insulation Sales, Revenue, Price and Gross Margin (2018-2023)
 - 13.1.4 Owens Corning Main Business Overview
 - 13.1.5 Owens Corning Latest Developments
- 13.2 Johns Manville
- 13.2.1 Johns Manville Company Information
- 13.2.2 Johns Manville Commercial Underground Pipes Insulation Product Portfolios and Specifications
- 13.2.3 Johns Manville Commercial Underground Pipes Insulation Sales, Revenue, Price and Gross Margin (2018-2023)
 - 13.2.4 Johns Manville Main Business Overview
 - 13.2.5 Johns Manville Latest Developments
- 13.3 Knauf Insulation
 - 13.3.1 Knauf Insulation Company Information
- 13.3.2 Knauf Insulation Commercial Underground Pipes Insulation Product Portfolios and Specifications
- 13.3.3 Knauf Insulation Commercial Underground Pipes Insulation Sales, Revenue, Price and Gross Margin (2018-2023)
 - 13.3.4 Knauf Insulation Main Business Overview
 - 13.3.5 Knauf Insulation Latest Developments
- 13.4 Armacell
 - 13.4.1 Armacell Company Information
- 13.4.2 Armacell Commercial Underground Pipes Insulation Product Portfolios and Specifications
- 13.4.3 Armacell Commercial Underground Pipes Insulation Sales, Revenue, Price and Gross Margin (2018-2023)
 - 13.4.4 Armacell Main Business Overview
 - 13.4.5 Armacell Latest Developments
- 13.5 K-flex
 - 13.5.1 K-flex Company Information
- 13.5.2 K-flex Commercial Underground Pipes Insulation Product Portfolios and Specifications
- 13.5.3 K-flex Commercial Underground Pipes Insulation Sales, Revenue, Price and Gross Margin (2018-2023)
 - 13.5.4 K-flex Main Business Overview
 - 13.5.5 K-flex Latest Developments
- 13.6 Rockwool
 - 13.6.1 Rockwool Company Information
 - 13.6.2 Rockwool Commercial Underground Pipes Insulation Product Portfolios and



Specifications

- 13.6.3 Rockwool Commercial Underground Pipes Insulation Sales, Revenue, Price and Gross Margin (2018-2023)
 - 13.6.4 Rockwool Main Business Overview
 - 13.6.5 Rockwool Latest Developments
- 13.7 Aeroflex USA, Inc
 - 13.7.1 Aeroflex USA, Inc Company Information
- 13.7.2 Aeroflex USA, Inc Commercial Underground Pipes Insulation Product Portfolios and Specifications
- 13.7.3 Aeroflex USA, Inc Commercial Underground Pipes Insulation Sales, Revenue, Price and Gross Margin (2018-2023)
 - 13.7.4 Aeroflex USA, Inc Main Business Overview
 - 13.7.5 Aeroflex USA, Inc Latest Developments
- 13.8 Kingspan
 - 13.8.1 Kingspan Company Information
- 13.8.2 Kingspan Commercial Underground Pipes Insulation Product Portfolios and Specifications
- 13.8.3 Kingspan Commercial Underground Pipes Insulation Sales, Revenue, Price and Gross Margin (2018-2023)
 - 13.8.4 Kingspan Main Business Overview
 - 13.8.5 Kingspan Latest Developments
- 13.9 Wincell
 - 13.9.1 Wincell Company Information
- 13.9.2 Wincell Commercial Underground Pipes Insulation Product Portfolios and Specifications
- 13.9.3 Wincell Commercial Underground Pipes Insulation Sales, Revenue, Price and Gross Margin (2018-2023)
 - 13.9.4 Wincell Main Business Overview
 - 13.9.5 Wincell Latest Developments
- 13.10 Kaimann GmbH
 - 13.10.1 Kaimann GmbH Company Information
- 13.10.2 Kaimann GmbH Commercial Underground Pipes Insulation Product Portfolios and Specifications
- 13.10.3 Kaimann GmbH Commercial Underground Pipes Insulation Sales, Revenue, Price and Gross Margin (2018-2023)
 - 13.10.4 Kaimann GmbH Main Business Overview
 - 13.10.5 Kaimann GmbH Latest Developments
- 13.11 Dyplast Products
- 13.11.1 Dyplast Products Company Information



- 13.11.2 Dyplast Products Commercial Underground Pipes Insulation Product Portfolios and Specifications
- 13.11.3 Dyplast Products Commercial Underground Pipes Insulation Sales, Revenue, Price and Gross Margin (2018-2023)
 - 13.11.4 Dyplast Products Main Business Overview
 - 13.11.5 Dyplast Products Latest Developments
- 13.12 Huamei
 - 13.12.1 Huamei Company Information
- 13.12.2 Huamei Commercial Underground Pipes Insulation Product Portfolios and Specifications
- 13.12.3 Huamei Commercial Underground Pipes Insulation Sales, Revenue, Price and Gross Margin (2018-2023)
 - 13.12.4 Huamei Main Business Overview
 - 13.12.5 Huamei Latest Developments

14 RESEARCH FINDINGS AND CONCLUSION



List Of Tables

LIST OF TABLES

Table 1. Commercial Underground Pipes Insulation Annual Sales CAGR by Geographic Region (2018, 2022 & 2029) & (\$ millions)

Table 2. Commercial Underground Pipes Insulation Annual Sales CAGR by

Country/Region (2018, 2022 & 2029) & (\$ millions)

Table 3. Major Players of Mineral Wool

Table 4. Major Players of Fiberglass

Table 5. Major Players of Polyurethane

Table 6. Major Players of Elastomeric Rubber

Table 7. Major Players of Others

Table 8. Global Commercial Underground Pipes Insulation Sales by Type (2018-2023) & (Kiloton)

Table 9. Global Commercial Underground Pipes Insulation Sales Market Share by Type (2018-2023)

Table 10. Global Commercial Underground Pipes Insulation Revenue by Type (2018-2023) & (\$ million)

Table 11. Global Commercial Underground Pipes Insulation Revenue Market Share by Type (2018-2023)

Table 12. Global Commercial Underground Pipes Insulation Sale Price by Type (2018-2023) & (US\$/Ton)

Table 13. Global Commercial Underground Pipes Insulation Sales by Application (2018-2023) & (Kiloton)

Table 14. Global Commercial Underground Pipes Insulation Sales Market Share by Application (2018-2023)

Table 15. Global Commercial Underground Pipes Insulation Revenue by Application (2018-2023)

Table 16. Global Commercial Underground Pipes Insulation Revenue Market Share by Application (2018-2023)

Table 17. Global Commercial Underground Pipes Insulation Sale Price by Application (2018-2023) & (US\$/Ton)

Table 18. Global Commercial Underground Pipes Insulation Sales by Company (2018-2023) & (Kiloton)

Table 19. Global Commercial Underground Pipes Insulation Sales Market Share by Company (2018-2023)

Table 20. Global Commercial Underground Pipes Insulation Revenue by Company (2018-2023) (\$ Millions)



- Table 21. Global Commercial Underground Pipes Insulation Revenue Market Share by Company (2018-2023)
- Table 22. Global Commercial Underground Pipes Insulation Sale Price by Company (2018-2023) & (US\$/Ton)
- Table 23. Key Manufacturers Commercial Underground Pipes Insulation Producing Area Distribution and Sales Area
- Table 24. Players Commercial Underground Pipes Insulation Products Offered
- Table 25. Commercial Underground Pipes Insulation Concentration Ratio (CR3, CR5 and CR10) & (2018-2023)
- Table 26. New Products and Potential Entrants
- Table 27. Mergers & Acquisitions, Expansion
- Table 28. Global Commercial Underground Pipes Insulation Sales by Geographic Region (2018-2023) & (Kiloton)
- Table 29. Global Commercial Underground Pipes Insulation Sales Market Share Geographic Region (2018-2023)
- Table 30. Global Commercial Underground Pipes Insulation Revenue by Geographic Region (2018-2023) & (\$ millions)
- Table 31. Global Commercial Underground Pipes Insulation Revenue Market Share by Geographic Region (2018-2023)
- Table 32. Global Commercial Underground Pipes Insulation Sales by Country/Region (2018-2023) & (Kiloton)
- Table 33. Global Commercial Underground Pipes Insulation Sales Market Share by Country/Region (2018-2023)
- Table 34. Global Commercial Underground Pipes Insulation Revenue by Country/Region (2018-2023) & (\$ millions)
- Table 35. Global Commercial Underground Pipes Insulation Revenue Market Share by Country/Region (2018-2023)
- Table 36. Americas Commercial Underground Pipes Insulation Sales by Country (2018-2023) & (Kiloton)
- Table 37. Americas Commercial Underground Pipes Insulation Sales Market Share by Country (2018-2023)
- Table 38. Americas Commercial Underground Pipes Insulation Revenue by Country (2018-2023) & (\$ Millions)
- Table 39. Americas Commercial Underground Pipes Insulation Revenue Market Share by Country (2018-2023)
- Table 40. Americas Commercial Underground Pipes Insulation Sales by Type (2018-2023) & (Kiloton)
- Table 41. Americas Commercial Underground Pipes Insulation Sales by Application (2018-2023) & (Kiloton)



- Table 42. APAC Commercial Underground Pipes Insulation Sales by Region (2018-2023) & (Kiloton)
- Table 43. APAC Commercial Underground Pipes Insulation Sales Market Share by Region (2018-2023)
- Table 44. APAC Commercial Underground Pipes Insulation Revenue by Region (2018-2023) & (\$ Millions)
- Table 45. APAC Commercial Underground Pipes Insulation Revenue Market Share by Region (2018-2023)
- Table 46. APAC Commercial Underground Pipes Insulation Sales by Type (2018-2023) & (Kiloton)
- Table 47. APAC Commercial Underground Pipes Insulation Sales by Application (2018-2023) & (Kiloton)
- Table 48. Europe Commercial Underground Pipes Insulation Sales by Country (2018-2023) & (Kiloton)
- Table 49. Europe Commercial Underground Pipes Insulation Sales Market Share by Country (2018-2023)
- Table 50. Europe Commercial Underground Pipes Insulation Revenue by Country (2018-2023) & (\$ Millions)
- Table 51. Europe Commercial Underground Pipes Insulation Revenue Market Share by Country (2018-2023)
- Table 52. Europe Commercial Underground Pipes Insulation Sales by Type (2018-2023) & (Kiloton)
- Table 53. Europe Commercial Underground Pipes Insulation Sales by Application (2018-2023) & (Kiloton)
- Table 54. Middle East & Africa Commercial Underground Pipes Insulation Sales by Country (2018-2023) & (Kiloton)
- Table 55. Middle East & Africa Commercial Underground Pipes Insulation Sales Market Share by Country (2018-2023)
- Table 56. Middle East & Africa Commercial Underground Pipes Insulation Revenue by Country (2018-2023) & (\$ Millions)
- Table 57. Middle East & Africa Commercial Underground Pipes Insulation Revenue Market Share by Country (2018-2023)
- Table 58. Middle East & Africa Commercial Underground Pipes Insulation Sales by Type (2018-2023) & (Kiloton)
- Table 59. Middle East & Africa Commercial Underground Pipes Insulation Sales by Application (2018-2023) & (Kiloton)
- Table 60. Key Market Drivers & Growth Opportunities of Commercial Underground Pipes Insulation
- Table 61. Key Market Challenges & Risks of Commercial Underground Pipes Insulation



- Table 62. Key Industry Trends of Commercial Underground Pipes Insulation
- Table 63. Commercial Underground Pipes Insulation Raw Material
- Table 64. Key Suppliers of Raw Materials
- Table 65. Commercial Underground Pipes Insulation Distributors List
- Table 66. Commercial Underground Pipes Insulation Customer List
- Table 67. Global Commercial Underground Pipes Insulation Sales Forecast by Region (2024-2029) & (Kiloton)
- Table 68. Global Commercial Underground Pipes Insulation Revenue Forecast by Region (2024-2029) & (\$ millions)
- Table 69. Americas Commercial Underground Pipes Insulation Sales Forecast by Country (2024-2029) & (Kiloton)
- Table 70. Americas Commercial Underground Pipes Insulation Revenue Forecast by Country (2024-2029) & (\$ millions)
- Table 71. APAC Commercial Underground Pipes Insulation Sales Forecast by Region (2024-2029) & (Kiloton)
- Table 72. APAC Commercial Underground Pipes Insulation Revenue Forecast by Region (2024-2029) & (\$ millions)
- Table 73. Europe Commercial Underground Pipes Insulation Sales Forecast by Country (2024-2029) & (Kiloton)
- Table 74. Europe Commercial Underground Pipes Insulation Revenue Forecast by Country (2024-2029) & (\$ millions)
- Table 75. Middle East & Africa Commercial Underground Pipes Insulation Sales Forecast by Country (2024-2029) & (Kiloton)
- Table 76. Middle East & Africa Commercial Underground Pipes Insulation Revenue Forecast by Country (2024-2029) & (\$ millions)
- Table 77. Global Commercial Underground Pipes Insulation Sales Forecast by Type (2024-2029) & (Kiloton)
- Table 78. Global Commercial Underground Pipes Insulation Revenue Forecast by Type (2024-2029) & (\$ Millions)
- Table 79. Global Commercial Underground Pipes Insulation Sales Forecast by Application (2024-2029) & (Kiloton)
- Table 80. Global Commercial Underground Pipes Insulation Revenue Forecast by Application (2024-2029) & (\$ Millions)
- Table 81. Owens Corning Basic Information, Commercial Underground Pipes Insulation Manufacturing Base, Sales Area and Its Competitors
- Table 82. Owens Corning Commercial Underground Pipes Insulation Product Portfolios and Specifications
- Table 83. Owens Corning Commercial Underground Pipes Insulation Sales (Kiloton), Revenue (\$ Million), Price (US\$/Ton) and Gross Margin (2018-2023)



Table 84. Owens Corning Main Business

Table 85. Owens Corning Latest Developments

Table 86. Johns Manville Basic Information, Commercial Underground Pipes Insulation Manufacturing Base, Sales Area and Its Competitors

Table 87. Johns Manville Commercial Underground Pipes Insulation Product Portfolios and Specifications

Table 88. Johns Manville Commercial Underground Pipes Insulation Sales (Kiloton),

Revenue (\$ Million), Price (US\$/Ton) and Gross Margin (2018-2023)

Table 89. Johns Manville Main Business

Table 90. Johns Manville Latest Developments

Table 91. Knauf Insulation Basic Information, Commercial Underground Pipes Insulation Manufacturing Base, Sales Area and Its Competitors

Table 92. Knauf Insulation Commercial Underground Pipes Insulation Product Portfolios and Specifications

Table 93. Knauf Insulation Commercial Underground Pipes Insulation Sales (Kiloton),

Revenue (\$ Million), Price (US\$/Ton) and Gross Margin (2018-2023)

Table 94. Knauf Insulation Main Business

Table 95. Knauf Insulation Latest Developments

Table 96. Armacell Basic Information, Commercial Underground Pipes Insulation Manufacturing Base, Sales Area and Its Competitors

Table 97. Armacell Commercial Underground Pipes Insulation Product Portfolios and Specifications

Table 98. Armacell Commercial Underground Pipes Insulation Sales (Kiloton), Revenue (\$ Million), Price (US\$/Ton) and Gross Margin (2018-2023)

Table 99. Armacell Main Business

Table 100. Armacell Latest Developments

Table 101. K-flex Basic Information, Commercial Underground Pipes Insulation Manufacturing Base, Sales Area and Its Competitors

Table 102. K-flex Commercial Underground Pipes Insulation Product Portfolios and Specifications

Table 103. K-flex Commercial Underground Pipes Insulation Sales (Kiloton), Revenue (\$ Million), Price (US\$/Ton) and Gross Margin (2018-2023)

Table 104. K-flex Main Business

Table 105. K-flex Latest Developments

Table 106. Rockwool Basic Information, Commercial Underground Pipes Insulation Manufacturing Base, Sales Area and Its Competitors

Table 107. Rockwool Commercial Underground Pipes Insulation Product Portfolios and Specifications

Table 108. Rockwool Commercial Underground Pipes Insulation Sales (Kiloton),



Revenue (\$ Million), Price (US\$/Ton) and Gross Margin (2018-2023)

Table 109. Rockwool Main Business

Table 110. Rockwool Latest Developments

Table 111. Aeroflex USA, Inc Basic Information, Commercial Underground Pipes Insulation Manufacturing Base, Sales Area and Its Competitors

Table 112. Aeroflex USA, Inc Commercial Underground Pipes Insulation Product Portfolios and Specifications

Table 113. Aeroflex USA, Inc Commercial Underground Pipes Insulation Sales (Kiloton), Revenue (\$ Million), Price (US\$/Ton) and Gross Margin (2018-2023)

Table 114. Aeroflex USA, Inc Main Business

Table 115. Aeroflex USA, Inc Latest Developments

Table 116. Kingspan Basic Information, Commercial Underground Pipes Insulation Manufacturing Base, Sales Area and Its Competitors

Table 117. Kingspan Commercial Underground Pipes Insulation Product Portfolios and Specifications

Table 118. Kingspan Commercial Underground Pipes Insulation Sales (Kiloton),

Revenue (\$ Million), Price (US\$/Ton) and Gross Margin (2018-2023)

Table 119. Kingspan Main Business

Table 120. Kingspan Latest Developments

Table 121. Wincell Basic Information, Commercial Underground Pipes Insulation Manufacturing Base, Sales Area and Its Competitors

Table 122. Wincell Commercial Underground Pipes Insulation Product Portfolios and Specifications

Table 123. Wincell Commercial Underground Pipes Insulation Sales (Kiloton), Revenue (\$ Million), Price (US\$/Ton) and Gross Margin (2018-2023)

Table 124. Wincell Main Business

Table 125. Wincell Latest Developments

Table 126. Kaimann GmbH Basic Information, Commercial Underground Pipes Insulation Manufacturing Base, Sales Area and Its Competitors

Table 127. Kaimann GmbH Commercial Underground Pipes Insulation Product Portfolios and Specifications

Table 128. Kaimann GmbH Commercial Underground Pipes Insulation Sales (Kiloton),

Revenue (\$ Million), Price (US\$/Ton) and Gross Margin (2018-2023)

Table 129. Kaimann GmbH Main Business

Table 130. Kaimann GmbH Latest Developments

Table 131. Dyplast Products Basic Information, Commercial Underground Pipes Insulation Manufacturing Base, Sales Area and Its Competitors

Table 132. Dyplast Products Commercial Underground Pipes Insulation Product Portfolios and Specifications



Table 133. Dyplast Products Commercial Underground Pipes Insulation Sales (Kiloton),

Revenue (\$ Million), Price (US\$/Ton) and Gross Margin (2018-2023)

Table 134. Dyplast Products Main Business

Table 135. Dyplast Products Latest Developments

Table 136. Huamei Basic Information, Commercial Underground Pipes Insulation

Manufacturing Base, Sales Area and Its Competitors

Table 137. Huamei Commercial Underground Pipes Insulation Product Portfolios and

Specifications

Table 138. Huamei Commercial Underground Pipes Insulation Sales (Kiloton), Revenue

(\$ Million), Price (US\$/Ton) and Gross Margin (2018-2023)

Table 139. Huamei Main Business

Table 140. Huamei Latest Developments



List Of Figures

LIST OF FIGURES

- Figure 1. Picture of Commercial Underground Pipes Insulation
- Figure 2. Commercial Underground Pipes Insulation Report Years Considered
- Figure 3. Research Objectives
- Figure 4. Research Methodology
- Figure 5. Research Process and Data Source
- Figure 6. Global Commercial Underground Pipes Insulation Sales Growth Rate 2018-2029 (Kiloton)
- Figure 7. Global Commercial Underground Pipes Insulation Revenue Growth Rate 2018-2029 (\$ Millions)
- Figure 8. Commercial Underground Pipes Insulation Sales by Region (2018, 2022 & 2029) & (\$ Millions)
- Figure 9. Product Picture of Mineral Wool
- Figure 10. Product Picture of Fiberglass
- Figure 11. Product Picture of Polyurethane
- Figure 12. Product Picture of Elastomeric Rubber
- Figure 13. Product Picture of Others
- Figure 14. Global Commercial Underground Pipes Insulation Sales Market Share by Type in 2022
- Figure 15. Global Commercial Underground Pipes Insulation Revenue Market Share by Type (2018-2023)
- Figure 16. Commercial Underground Pipes Insulation Consumed in Hotel
- Figure 17. Global Commercial Underground Pipes Insulation Market: Hotel (2018-2023) & (Kiloton)
- Figure 18. Commercial Underground Pipes Insulation Consumed in Office Building
- Figure 19. Global Commercial Underground Pipes Insulation Market: Office Building (2018-2023) & (Kiloton)
- Figure 20. Commercial Underground Pipes Insulation Consumed in Shopping Center
- Figure 21. Global Commercial Underground Pipes Insulation Market: Shopping Center (2018-2023) & (Kiloton)
- Figure 22. Commercial Underground Pipes Insulation Consumed in Other
- Figure 23. Global Commercial Underground Pipes Insulation Market: Other (2018-2023) & (Kiloton)
- Figure 24. Global Commercial Underground Pipes Insulation Sales Market Share by Application (2022)
- Figure 25. Global Commercial Underground Pipes Insulation Revenue Market Share by



Application in 2022

Figure 26. Commercial Underground Pipes Insulation Sales Market by Company in 2022 (Kiloton)

Figure 27. Global Commercial Underground Pipes Insulation Sales Market Share by Company in 2022

Figure 28. Commercial Underground Pipes Insulation Revenue Market by Company in 2022 (\$ Million)

Figure 29. Global Commercial Underground Pipes Insulation Revenue Market Share by Company in 2022

Figure 30. Global Commercial Underground Pipes Insulation Sales Market Share by Geographic Region (2018-2023)

Figure 31. Global Commercial Underground Pipes Insulation Revenue Market Share by Geographic Region in 2022

Figure 32. Americas Commercial Underground Pipes Insulation Sales 2018-2023 (Kiloton)

Figure 33. Americas Commercial Underground Pipes Insulation Revenue 2018-2023 (\$ Millions)

Figure 34. APAC Commercial Underground Pipes Insulation Sales 2018-2023 (Kiloton)

Figure 35. APAC Commercial Underground Pipes Insulation Revenue 2018-2023 (\$ Millions)

Figure 36. Europe Commercial Underground Pipes Insulation Sales 2018-2023 (Kiloton)

Figure 37. Europe Commercial Underground Pipes Insulation Revenue 2018-2023 (\$ Millions)

Figure 38. Middle East & Africa Commercial Underground Pipes Insulation Sales 2018-2023 (Kiloton)

Figure 39. Middle East & Africa Commercial Underground Pipes Insulation Revenue 2018-2023 (\$ Millions)

Figure 40. Americas Commercial Underground Pipes Insulation Sales Market Share by Country in 2022

Figure 41. Americas Commercial Underground Pipes Insulation Revenue Market Share by Country in 2022

Figure 42. Americas Commercial Underground Pipes Insulation Sales Market Share by Type (2018-2023)

Figure 43. Americas Commercial Underground Pipes Insulation Sales Market Share by Application (2018-2023)

Figure 44. United States Commercial Underground Pipes Insulation Revenue Growth 2018-2023 (\$ Millions)

Figure 45. Canada Commercial Underground Pipes Insulation Revenue Growth 2018-2023 (\$ Millions)



Figure 46. Mexico Commercial Underground Pipes Insulation Revenue Growth 2018-2023 (\$ Millions)

Figure 47. Brazil Commercial Underground Pipes Insulation Revenue Growth 2018-2023 (\$ Millions)

Figure 48. APAC Commercial Underground Pipes Insulation Sales Market Share by Region in 2022

Figure 49. APAC Commercial Underground Pipes Insulation Revenue Market Share by Regions in 2022

Figure 50. APAC Commercial Underground Pipes Insulation Sales Market Share by Type (2018-2023)

Figure 51. APAC Commercial Underground Pipes Insulation Sales Market Share by Application (2018-2023)

Figure 52. China Commercial Underground Pipes Insulation Revenue Growth 2018-2023 (\$ Millions)

Figure 53. Japan Commercial Underground Pipes Insulation Revenue Growth 2018-2023 (\$ Millions)

Figure 54. South Korea Commercial Underground Pipes Insulation Revenue Growth 2018-2023 (\$ Millions)

Figure 55. Southeast Asia Commercial Underground Pipes Insulation Revenue Growth 2018-2023 (\$ Millions)

Figure 56. India Commercial Underground Pipes Insulation Revenue Growth 2018-2023 (\$ Millions)

Figure 57. Australia Commercial Underground Pipes Insulation Revenue Growth 2018-2023 (\$ Millions)

Figure 58. China Taiwan Commercial Underground Pipes Insulation Revenue Growth 2018-2023 (\$ Millions)

Figure 59. Europe Commercial Underground Pipes Insulation Sales Market Share by Country in 2022

Figure 60. Europe Commercial Underground Pipes Insulation Revenue Market Share by Country in 2022

Figure 61. Europe Commercial Underground Pipes Insulation Sales Market Share by Type (2018-2023)

Figure 62. Europe Commercial Underground Pipes Insulation Sales Market Share by Application (2018-2023)

Figure 63. Germany Commercial Underground Pipes Insulation Revenue Growth 2018-2023 (\$ Millions)

Figure 64. France Commercial Underground Pipes Insulation Revenue Growth 2018-2023 (\$ Millions)

Figure 65. UK Commercial Underground Pipes Insulation Revenue Growth 2018-2023



(\$ Millions)

Figure 66. Italy Commercial Underground Pipes Insulation Revenue Growth 2018-2023 (\$ Millions)

Figure 67. Russia Commercial Underground Pipes Insulation Revenue Growth 2018-2023 (\$ Millions)

Figure 68. Middle East & Africa Commercial Underground Pipes Insulation Sales Market Share by Country in 2022

Figure 69. Middle East & Africa Commercial Underground Pipes Insulation Revenue Market Share by Country in 2022

Figure 70. Middle East & Africa Commercial Underground Pipes Insulation Sales Market Share by Type (2018-2023)

Figure 71. Middle East & Africa Commercial Underground Pipes Insulation Sales Market Share by Application (2018-2023)

Figure 72. Egypt Commercial Underground Pipes Insulation Revenue Growth 2018-2023 (\$ Millions)

Figure 73. South Africa Commercial Underground Pipes Insulation Revenue Growth 2018-2023 (\$ Millions)

Figure 74. Israel Commercial Underground Pipes Insulation Revenue Growth 2018-2023 (\$ Millions)

Figure 75. Turkey Commercial Underground Pipes Insulation Revenue Growth 2018-2023 (\$ Millions)

Figure 76. GCC Country Commercial Underground Pipes Insulation Revenue Growth 2018-2023 (\$ Millions)

Figure 77. Manufacturing Cost Structure Analysis of Commercial Underground Pipes Insulation in 2022

Figure 78. Manufacturing Process Analysis of Commercial Underground Pipes Insulation

Figure 79. Industry Chain Structure of Commercial Underground Pipes Insulation

Figure 80. Channels of Distribution

Figure 81. Global Commercial Underground Pipes Insulation Sales Market Forecast by Region (2024-2029)

Figure 82. Global Commercial Underground Pipes Insulation Revenue Market Share Forecast by Region (2024-2029)

Figure 83. Global Commercial Underground Pipes Insulation Sales Market Share Forecast by Type (2024-2029)

Figure 84. Global Commercial Underground Pipes Insulation Revenue Market Share Forecast by Type (2024-2029)

Figure 85. Global Commercial Underground Pipes Insulation Sales Market Share Forecast by Application (2024-2029)



Figure 86. Global Commercial Underground Pipes Insulation Revenue Market Share Forecast by Application (2024-2029)



I would like to order

Product name: Global Commercial Underground Pipes Insulation Market Growth 2023-2029

Product link: https://marketpublishers.com/r/G73EBAA0B25AEN.html

Price: US\$ 3,660.00 (Single User License / Electronic Delivery)

If you want to order Corporate License or Hard Copy, please, contact our Customer

Service:

info@marketpublishers.com

Payment

To pay by Credit Card (Visa, MasterCard, American Express, PayPal), please, click button on product page https://marketpublishers.com/r/G73EBAA0B25AEN.html

To pay by Wire Transfer, please, fill in your contact details in the form below:

| First name: | |
|---------------|---------------------------|
| Last name: | |
| Email: | |
| Company: | |
| Address: | |
| City: | |
| Zip code: | |
| Country: | |
| Tel: | |
| Fax: | |
| Your message: | |
| | |
| | |
| | |
| | **All fields are required |
| | Custumer signature |
| | |
| | |

Please, note that by ordering from marketpublishers.com you are agreeing to our Terms & Conditions at https://marketpublishers.com/docs/terms.html

To place an order via fax simply print this form, fill in the information below and fax the completed form to +44 20 7900 3970