

Global Commercial Stack Tumble Dryers Market Growth 2024-2030

https://marketpublishers.com/r/G850FA6ED51EEN.html

Date: April 2024

Pages: 137

Price: US\$ 3,660.00 (Single User License)

ID: G850FA6ED51EEN

Abstracts

The report requires updating with new data and is sent in 48 hours after order is placed.

Commercial stack tumble dryers are a type of commercial laundry equipment specifically designed to dry a large volume of laundry efficiently and effectively. They feature a stacked configuration, where a dryer is placed on top of a washer, maximizing the use of vertical space and saving valuable floor space.

Commercial stack tumble dryers typically have a larger capacity compared to household dryers, allowing them to handle the high-demand laundry requirements of industries such as laundromats, hotels, hospitals, and multi-housing units. They are built to be durable and withstand the heavy use and rigorous demands of commercial settings.

The global Commercial Stack Tumble Dryers market size is projected to grow from US\$ million in 2023 to US\$ million in 2030; it is expected to grow at a CAGR of % from 2024 to 2030.

LP Information, Inc. (LPI) 'newest research report, the "Commercial Stack Tumble Dryers Industry Forecast" looks at past sales and reviews total world Commercial Stack Tumble Dryers sales in 2023, providing a comprehensive analysis by region and market sector of projected Commercial Stack Tumble Dryers sales for 2024 through 2030. With Commercial Stack Tumble Dryers sales broken down by region, market sector and subsector, this report provides a detailed analysis in US\$ millions of the world Commercial Stack Tumble Dryers industry.

This Insight Report provides a comprehensive analysis of the global Commercial Stack Tumble Dryers landscape and highlights key trends related to product segmentation,



company formation, revenue, and market share, latest development, and M&A activity. This report also analyzes the strategies of leading global companies with a focus on Commercial Stack Tumble Dryers portfolios and capabilities, market entry strategies, market positions, and geographic footprints, to better understand these firms' unique position in an accelerating global Commercial Stack Tumble Dryers market.

This Insight Report evaluates the key market trends, drivers, and affecting factors shaping the global outlook for Commercial Stack Tumble Dryers and breaks down the forecast by Type, by Application, geography, and market size to highlight emerging pockets of opportunity. With a transparent methodology based on hundreds of bottom-up qualitative and quantitative market inputs, this study forecast offers a highly nuanced view of the current state and future trajectory in the global Commercial Stack Tumble Dryers.

United States market for Commercial Stack Tumble Dryers is estimated to increase from US\$ million in 2023 to US\$ million by 2030, at a CAGR of % from 2024 through 2030.

China market for Commercial Stack Tumble Dryers is estimated to increase from US\$ million in 2023 to US\$ million by 2030, at a CAGR of % from 2024 through 2030.

Europe market for Commercial Stack Tumble Dryers is estimated to increase from US\$ million in 2023 to US\$ million by 2030, at a CAGR of % from 2024 through 2030.

Global key Commercial Stack Tumble Dryers players cover Speed Queen, Dexter Laundry, Maytag Commercial, Electrolux Professional and Continental Girbau, etc. In terms of revenue, the global two largest companies occupied for a share nearly % in 2023.

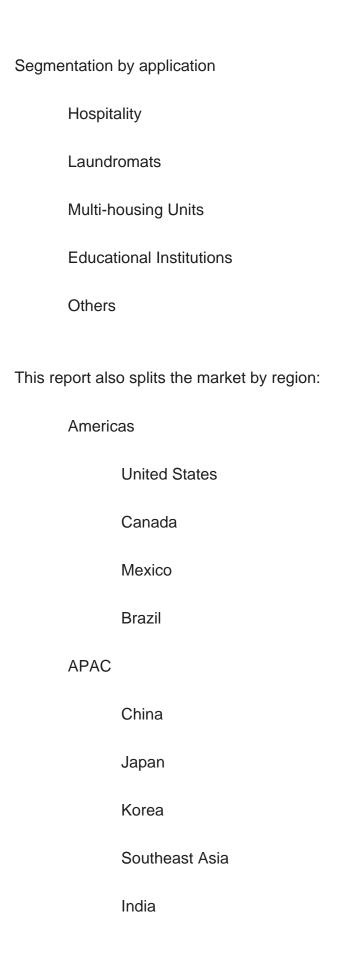
This report presents a comprehensive overview, market shares, and growth opportunities of Commercial Stack Tumble Dryers market by product type, application, key manufacturers and key regions and countries.

Segmentation by type

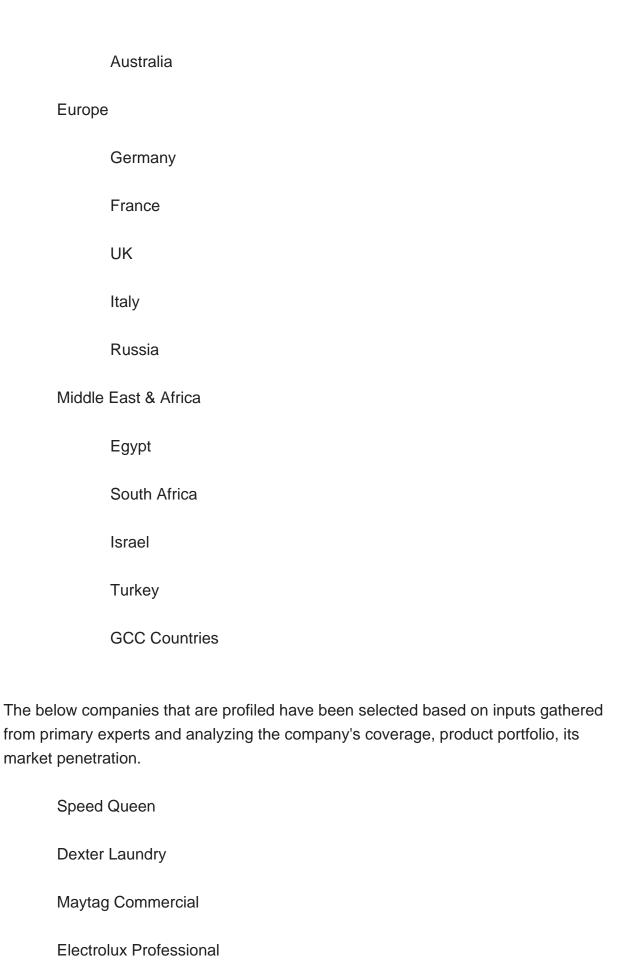
Electric

Gas-Powered

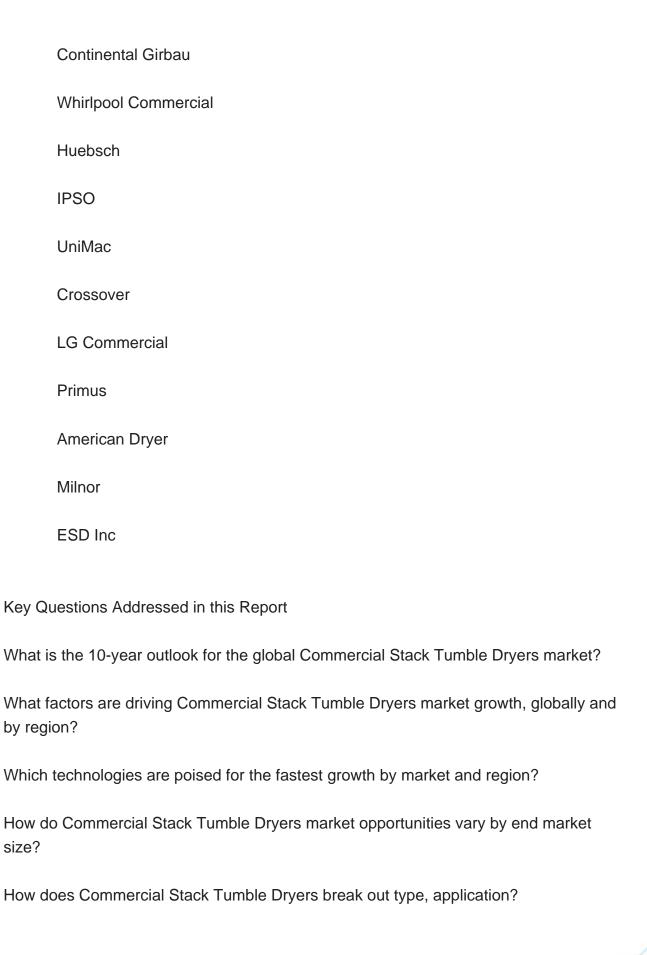














Contents

1 SCOPE OF THE REPORT

- 1.1 Market Introduction
- 1.2 Years Considered
- 1.3 Research Objectives
- 1.4 Market Research Methodology
- 1.5 Research Process and Data Source
- 1.6 Economic Indicators
- 1.7 Currency Considered
- 1.8 Market Estimation Caveats

2 EXECUTIVE SUMMARY

- 2.1 World Market Overview
 - 2.1.1 Global Commercial Stack Tumble Dryers Annual Sales 2019-2030
- 2.1.2 World Current & Future Analysis for Commercial Stack Tumble Dryers by Geographic Region, 2019, 2023 & 2030
- 2.1.3 World Current & Future Analysis for Commercial Stack Tumble Dryers by Country/Region, 2019, 2023 & 2030
- 2.2 Commercial Stack Tumble Dryers Segment by Type
 - 2.2.1 Electric
 - 2.2.2 Gas-Powered
- 2.3 Commercial Stack Tumble Dryers Sales by Type
- 2.3.1 Global Commercial Stack Tumble Dryers Sales Market Share by Type (2019-2024)
- 2.3.2 Global Commercial Stack Tumble Dryers Revenue and Market Share by Type (2019-2024)
 - 2.3.3 Global Commercial Stack Tumble Dryers Sale Price by Type (2019-2024)
- 2.4 Commercial Stack Tumble Dryers Segment by Application
 - 2.4.1 Hospitality
 - 2.4.2 Laundromats
 - 2.4.3 Multi-housing Units
 - 2.4.4 Educational Institutions
 - 2.4.5 Others
- 2.5 Commercial Stack Tumble Dryers Sales by Application
- 2.5.1 Global Commercial Stack Tumble Dryers Sale Market Share by Application (2019-2024)



- 2.5.2 Global Commercial Stack Tumble Dryers Revenue and Market Share by Application (2019-2024)
 - 2.5.3 Global Commercial Stack Tumble Dryers Sale Price by Application (2019-2024)

3 GLOBAL COMMERCIAL STACK TUMBLE DRYERS BY COMPANY

- 3.1 Global Commercial Stack Tumble Dryers Breakdown Data by Company
 - 3.1.1 Global Commercial Stack Tumble Dryers Annual Sales by Company (2019-2024)
- 3.1.2 Global Commercial Stack Tumble Dryers Sales Market Share by Company (2019-2024)
- 3.2 Global Commercial Stack Tumble Dryers Annual Revenue by Company (2019-2024)
 - 3.2.1 Global Commercial Stack Tumble Dryers Revenue by Company (2019-2024)
- 3.2.2 Global Commercial Stack Tumble Dryers Revenue Market Share by Company (2019-2024)
- 3.3 Global Commercial Stack Tumble Dryers Sale Price by Company
- 3.4 Key Manufacturers Commercial Stack Tumble Dryers Producing Area Distribution, Sales Area, Product Type
- 3.4.1 Key Manufacturers Commercial Stack Tumble Dryers Product Location Distribution
- 3.4.2 Players Commercial Stack Tumble Dryers Products Offered
- 3.5 Market Concentration Rate Analysis
 - 3.5.1 Competition Landscape Analysis
- 3.5.2 Concentration Ratio (CR3, CR5 and CR10) & (2019-2024)
- 3.6 New Products and Potential Entrants
- 3.7 Mergers & Acquisitions, Expansion

4 WORLD HISTORIC REVIEW FOR COMMERCIAL STACK TUMBLE DRYERS BY GEOGRAPHIC REGION

- 4.1 World Historic Commercial Stack Tumble Dryers Market Size by Geographic Region (2019-2024)
- 4.1.1 Global Commercial Stack Tumble Dryers Annual Sales by Geographic Region (2019-2024)
- 4.1.2 Global Commercial Stack Tumble Dryers Annual Revenue by Geographic Region (2019-2024)
- 4.2 World Historic Commercial Stack Tumble Dryers Market Size by Country/Region (2019-2024)
- 4.2.1 Global Commercial Stack Tumble Dryers Annual Sales by Country/Region



(2019-2024)

- 4.2.2 Global Commercial Stack Tumble Dryers Annual Revenue by Country/Region (2019-2024)
- 4.3 Americas Commercial Stack Tumble Dryers Sales Growth
- 4.4 APAC Commercial Stack Tumble Dryers Sales Growth
- 4.5 Europe Commercial Stack Tumble Dryers Sales Growth
- 4.6 Middle East & Africa Commercial Stack Tumble Dryers Sales Growth

5 AMERICAS

- 5.1 Americas Commercial Stack Tumble Dryers Sales by Country
- 5.1.1 Americas Commercial Stack Tumble Dryers Sales by Country (2019-2024)
- 5.1.2 Americas Commercial Stack Tumble Dryers Revenue by Country (2019-2024)
- 5.2 Americas Commercial Stack Tumble Dryers Sales by Type
- 5.3 Americas Commercial Stack Tumble Dryers Sales by Application
- 5.4 United States
- 5.5 Canada
- 5.6 Mexico
- 5.7 Brazil

6 APAC

- 6.1 APAC Commercial Stack Tumble Dryers Sales by Region
- 6.1.1 APAC Commercial Stack Tumble Dryers Sales by Region (2019-2024)
- 6.1.2 APAC Commercial Stack Tumble Dryers Revenue by Region (2019-2024)
- 6.2 APAC Commercial Stack Tumble Dryers Sales by Type
- 6.3 APAC Commercial Stack Tumble Dryers Sales by Application
- 6.4 China
- 6.5 Japan
- 6.6 South Korea
- 6.7 Southeast Asia
- 6.8 India
- 6.9 Australia
- 6.10 China Taiwan

7 EUROPE

- 7.1 Europe Commercial Stack Tumble Dryers by Country
 - 7.1.1 Europe Commercial Stack Tumble Dryers Sales by Country (2019-2024)



- 7.1.2 Europe Commercial Stack Tumble Dryers Revenue by Country (2019-2024)
- 7.2 Europe Commercial Stack Tumble Dryers Sales by Type
- 7.3 Europe Commercial Stack Tumble Dryers Sales by Application
- 7.4 Germany
- 7.5 France
- 7.6 UK
- 7.7 Italy
- 7.8 Russia

8 MIDDLE EAST & AFRICA

- 8.1 Middle East & Africa Commercial Stack Tumble Dryers by Country
- 8.1.1 Middle East & Africa Commercial Stack Tumble Dryers Sales by Country (2019-2024)
- 8.1.2 Middle East & Africa Commercial Stack Tumble Dryers Revenue by Country (2019-2024)
- 8.2 Middle East & Africa Commercial Stack Tumble Dryers Sales by Type
- 8.3 Middle East & Africa Commercial Stack Tumble Dryers Sales by Application
- 8.4 Egypt
- 8.5 South Africa
- 8.6 Israel
- 8.7 Turkey
- 8.8 GCC Countries

9 MARKET DRIVERS, CHALLENGES AND TRENDS

- 9.1 Market Drivers & Growth Opportunities
- 9.2 Market Challenges & Risks
- 9.3 Industry Trends

10 MANUFACTURING COST STRUCTURE ANALYSIS

- 10.1 Raw Material and Suppliers
- 10.2 Manufacturing Cost Structure Analysis of Commercial Stack Tumble Dryers
- 10.3 Manufacturing Process Analysis of Commercial Stack Tumble Dryers
- 10.4 Industry Chain Structure of Commercial Stack Tumble Dryers

11 MARKETING, DISTRIBUTORS AND CUSTOMER



- 11.1 Sales Channel
 - 11.1.1 Direct Channels
 - 11.1.2 Indirect Channels
- 11.2 Commercial Stack Tumble Dryers Distributors
- 11.3 Commercial Stack Tumble Dryers Customer

12 WORLD FORECAST REVIEW FOR COMMERCIAL STACK TUMBLE DRYERS BY GEOGRAPHIC REGION

- 12.1 Global Commercial Stack Tumble Dryers Market Size Forecast by Region
 - 12.1.1 Global Commercial Stack Tumble Dryers Forecast by Region (2025-2030)
- 12.1.2 Global Commercial Stack Tumble Dryers Annual Revenue Forecast by Region (2025-2030)
- 12.2 Americas Forecast by Country
- 12.3 APAC Forecast by Region
- 12.4 Europe Forecast by Country
- 12.5 Middle East & Africa Forecast by Country
- 12.6 Global Commercial Stack Tumble Dryers Forecast by Type
- 12.7 Global Commercial Stack Tumble Dryers Forecast by Application

13 KEY PLAYERS ANALYSIS

- 13.1 Speed Queen
 - 13.1.1 Speed Queen Company Information
- 13.1.2 Speed Queen Commercial Stack Tumble Dryers Product Portfolios and Specifications
- 13.1.3 Speed Queen Commercial Stack Tumble Dryers Sales, Revenue, Price and Gross Margin (2019-2024)
 - 13.1.4 Speed Queen Main Business Overview
 - 13.1.5 Speed Queen Latest Developments
- 13.2 Dexter Laundry
 - 13.2.1 Dexter Laundry Company Information
- 13.2.2 Dexter Laundry Commercial Stack Tumble Dryers Product Portfolios and Specifications
- 13.2.3 Dexter Laundry Commercial Stack Tumble Dryers Sales, Revenue, Price and Gross Margin (2019-2024)
 - 13.2.4 Dexter Laundry Main Business Overview
 - 13.2.5 Dexter Laundry Latest Developments
- 13.3 Maytag Commercial



- 13.3.1 Maytag Commercial Company Information
- 13.3.2 Maytag Commercial Commercial Stack Tumble Dryers Product Portfolios and Specifications
- 13.3.3 Maytag Commercial Commercial Stack Tumble Dryers Sales, Revenue, Price and Gross Margin (2019-2024)
 - 13.3.4 Maytag Commercial Main Business Overview
 - 13.3.5 Maytag Commercial Latest Developments
- 13.4 Electrolux Professional
 - 13.4.1 Electrolux Professional Company Information
- 13.4.2 Electrolux Professional Commercial Stack Tumble Dryers Product Portfolios and Specifications
- 13.4.3 Electrolux Professional Commercial Stack Tumble Dryers Sales, Revenue, Price and Gross Margin (2019-2024)
 - 13.4.4 Electrolux Professional Main Business Overview
 - 13.4.5 Electrolux Professional Latest Developments
- 13.5 Continental Girbau
 - 13.5.1 Continental Girbau Company Information
- 13.5.2 Continental Girbau Commercial Stack Tumble Dryers Product Portfolios and Specifications
- 13.5.3 Continental Girbau Commercial Stack Tumble Dryers Sales, Revenue, Price and Gross Margin (2019-2024)
 - 13.5.4 Continental Girbau Main Business Overview
 - 13.5.5 Continental Girbau Latest Developments
- 13.6 Whirlpool Commercial
 - 13.6.1 Whirlpool Commercial Company Information
- 13.6.2 Whirlpool Commercial Stack Tumble Dryers Product Portfolios and Specifications
- 13.6.3 Whirlpool Commercial Commercial Stack Tumble Dryers Sales, Revenue, Price and Gross Margin (2019-2024)
 - 13.6.4 Whirlpool Commercial Main Business Overview
 - 13.6.5 Whirlpool Commercial Latest Developments
- 13.7 Huebsch
 - 13.7.1 Huebsch Company Information
- 13.7.2 Huebsch Commercial Stack Tumble Dryers Product Portfolios and Specifications
- 13.7.3 Huebsch Commercial Stack Tumble Dryers Sales, Revenue, Price and Gross Margin (2019-2024)
 - 13.7.4 Huebsch Main Business Overview
 - 13.7.5 Huebsch Latest Developments



- 13.8 IPSO
 - 13.8.1 IPSO Company Information
 - 13.8.2 IPSO Commercial Stack Tumble Dryers Product Portfolios and Specifications
- 13.8.3 IPSO Commercial Stack Tumble Dryers Sales, Revenue, Price and Gross Margin (2019-2024)
 - 13.8.4 IPSO Main Business Overview
 - 13.8.5 IPSO Latest Developments
- 13.9 UniMac
 - 13.9.1 UniMac Company Information
 - 13.9.2 UniMac Commercial Stack Tumble Dryers Product Portfolios and Specifications
- 13.9.3 UniMac Commercial Stack Tumble Dryers Sales, Revenue, Price and Gross Margin (2019-2024)
 - 13.9.4 UniMac Main Business Overview
 - 13.9.5 UniMac Latest Developments
- 13.10 Crossover
 - 13.10.1 Crossover Company Information
- 13.10.2 Crossover Commercial Stack Tumble Dryers Product Portfolios and Specifications
- 13.10.3 Crossover Commercial Stack Tumble Dryers Sales, Revenue, Price and Gross Margin (2019-2024)
 - 13.10.4 Crossover Main Business Overview
 - 13.10.5 Crossover Latest Developments
- 13.11 LG Commercial
 - 13.11.1 LG Commercial Company Information
- 13.11.2 LG Commercial Commercial Stack Tumble Dryers Product Portfolios and Specifications
- 13.11.3 LG Commercial Commercial Stack Tumble Dryers Sales, Revenue, Price and Gross Margin (2019-2024)
 - 13.11.4 LG Commercial Main Business Overview
 - 13.11.5 LG Commercial Latest Developments
- 13.12 Primus
 - 13.12.1 Primus Company Information
- 13.12.2 Primus Commercial Stack Tumble Dryers Product Portfolios and Specifications
- 13.12.3 Primus Commercial Stack Tumble Dryers Sales, Revenue, Price and Gross Margin (2019-2024)
 - 13.12.4 Primus Main Business Overview
 - 13.12.5 Primus Latest Developments
- 13.13 American Dryer



- 13.13.1 American Dryer Company Information
- 13.13.2 American Dryer Commercial Stack Tumble Dryers Product Portfolios and Specifications
- 13.13.3 American Dryer Commercial Stack Tumble Dryers Sales, Revenue, Price and Gross Margin (2019-2024)
 - 13.13.4 American Dryer Main Business Overview
 - 13.13.5 American Dryer Latest Developments
- 13.14 Milnor
 - 13.14.1 Milnor Company Information
 - 13.14.2 Milnor Commercial Stack Tumble Dryers Product Portfolios and Specifications
- 13.14.3 Milnor Commercial Stack Tumble Dryers Sales, Revenue, Price and Gross Margin (2019-2024)
 - 13.14.4 Milnor Main Business Overview
 - 13.14.5 Milnor Latest Developments
- 13.15 ESD Inc
 - 13.15.1 ESD Inc Company Information
- 13.15.2 ESD Inc Commercial Stack Tumble Dryers Product Portfolios and Specifications
- 13.15.3 ESD Inc Commercial Stack Tumble Dryers Sales, Revenue, Price and Gross Margin (2019-2024)
 - 13.15.4 ESD Inc Main Business Overview
 - 13.15.5 ESD Inc Latest Developments

14 RESEARCH FINDINGS AND CONCLUSION



List Of Tables

LIST OF TABLES

- Table 1. Commercial Stack Tumble Dryers Annual Sales CAGR by Geographic Region (2019, 2023 & 2030) & (\$ millions)
- Table 2. Commercial Stack Tumble Dryers Annual Sales CAGR by Country/Region (2019, 2023 & 2030) & (\$ millions)
- Table 3. Major Players of Electric
- Table 4. Major Players of Gas-Powered
- Table 5. Global Commercial Stack Tumble Dryers Sales by Type (2019-2024) & (K Units)
- Table 6. Global Commercial Stack Tumble Dryers Sales Market Share by Type (2019-2024)
- Table 7. Global Commercial Stack Tumble Dryers Revenue by Type (2019-2024) & (\$ million)
- Table 8. Global Commercial Stack Tumble Dryers Revenue Market Share by Type (2019-2024)
- Table 9. Global Commercial Stack Tumble Dryers Sale Price by Type (2019-2024) & (US\$/Unit)
- Table 10. Global Commercial Stack Tumble Dryers Sales by Application (2019-2024) & (K Units)
- Table 11. Global Commercial Stack Tumble Dryers Sales Market Share by Application (2019-2024)
- Table 12. Global Commercial Stack Tumble Dryers Revenue by Application (2019-2024)
- Table 13. Global Commercial Stack Tumble Dryers Revenue Market Share by Application (2019-2024)
- Table 14. Global Commercial Stack Tumble Dryers Sale Price by Application (2019-2024) & (US\$/Unit)
- Table 15. Global Commercial Stack Tumble Dryers Sales by Company (2019-2024) & (K Units)
- Table 16. Global Commercial Stack Tumble Dryers Sales Market Share by Company (2019-2024)
- Table 17. Global Commercial Stack Tumble Dryers Revenue by Company (2019-2024) (\$ Millions)
- Table 18. Global Commercial Stack Tumble Dryers Revenue Market Share by Company (2019-2024)
- Table 19. Global Commercial Stack Tumble Dryers Sale Price by Company



(2019-2024) & (US\$/Unit)

Table 20. Key Manufacturers Commercial Stack Tumble Dryers Producing Area Distribution and Sales Area

Table 21. Players Commercial Stack Tumble Dryers Products Offered

Table 22. Commercial Stack Tumble Dryers Concentration Ratio (CR3, CR5 and CR10) & (2019-2024)

Table 23. New Products and Potential Entrants

Table 24. Mergers & Acquisitions, Expansion

Table 25. Global Commercial Stack Tumble Dryers Sales by Geographic Region (2019-2024) & (K Units)

Table 26. Global Commercial Stack Tumble Dryers Sales Market Share Geographic Region (2019-2024)

Table 27. Global Commercial Stack Tumble Dryers Revenue by Geographic Region (2019-2024) & (\$ millions)

Table 28. Global Commercial Stack Tumble Dryers Revenue Market Share by Geographic Region (2019-2024)

Table 29. Global Commercial Stack Tumble Dryers Sales by Country/Region (2019-2024) & (K Units)

Table 30. Global Commercial Stack Tumble Dryers Sales Market Share by Country/Region (2019-2024)

Table 31. Global Commercial Stack Tumble Dryers Revenue by Country/Region (2019-2024) & (\$ millions)

Table 32. Global Commercial Stack Tumble Dryers Revenue Market Share by Country/Region (2019-2024)

Table 33. Americas Commercial Stack Tumble Dryers Sales by Country (2019-2024) & (K Units)

Table 34. Americas Commercial Stack Tumble Dryers Sales Market Share by Country (2019-2024)

Table 35. Americas Commercial Stack Tumble Dryers Revenue by Country (2019-2024) & (\$ Millions)

Table 36. Americas Commercial Stack Tumble Dryers Revenue Market Share by Country (2019-2024)

Table 37. Americas Commercial Stack Tumble Dryers Sales by Type (2019-2024) & (K Units)

Table 38. Americas Commercial Stack Tumble Dryers Sales by Application (2019-2024) & (K Units)

Table 39. APAC Commercial Stack Tumble Dryers Sales by Region (2019-2024) & (K Units)

Table 40. APAC Commercial Stack Tumble Dryers Sales Market Share by Region



(2019-2024)

Table 41. APAC Commercial Stack Tumble Dryers Revenue by Region (2019-2024) & (\$ Millions)

Table 42. APAC Commercial Stack Tumble Dryers Revenue Market Share by Region (2019-2024)

Table 43. APAC Commercial Stack Tumble Dryers Sales by Type (2019-2024) & (K Units)

Table 44. APAC Commercial Stack Tumble Dryers Sales by Application (2019-2024) & (K Units)

Table 45. Europe Commercial Stack Tumble Dryers Sales by Country (2019-2024) & (K Units)

Table 46. Europe Commercial Stack Tumble Dryers Sales Market Share by Country (2019-2024)

Table 47. Europe Commercial Stack Tumble Dryers Revenue by Country (2019-2024) & (\$ Millions)

Table 48. Europe Commercial Stack Tumble Dryers Revenue Market Share by Country (2019-2024)

Table 49. Europe Commercial Stack Tumble Dryers Sales by Type (2019-2024) & (K Units)

Table 50. Europe Commercial Stack Tumble Dryers Sales by Application (2019-2024) & (K Units)

Table 51. Middle East & Africa Commercial Stack Tumble Dryers Sales by Country (2019-2024) & (K Units)

Table 52. Middle East & Africa Commercial Stack Tumble Dryers Sales Market Share by Country (2019-2024)

Table 53. Middle East & Africa Commercial Stack Tumble Dryers Revenue by Country (2019-2024) & (\$ Millions)

Table 54. Middle East & Africa Commercial Stack Tumble Dryers Revenue Market Share by Country (2019-2024)

Table 55. Middle East & Africa Commercial Stack Tumble Dryers Sales by Type (2019-2024) & (K Units)

Table 56. Middle East & Africa Commercial Stack Tumble Dryers Sales by Application (2019-2024) & (K Units)

Table 57. Key Market Drivers & Growth Opportunities of Commercial Stack Tumble Dryers

Table 58. Key Market Challenges & Risks of Commercial Stack Tumble Dryers

Table 59. Key Industry Trends of Commercial Stack Tumble Dryers

Table 60. Commercial Stack Tumble Dryers Raw Material

Table 61. Key Suppliers of Raw Materials



- Table 62. Commercial Stack Tumble Dryers Distributors List
- Table 63. Commercial Stack Tumble Dryers Customer List
- Table 64. Global Commercial Stack Tumble Dryers Sales Forecast by Region (2025-2030) & (K Units)
- Table 65. Global Commercial Stack Tumble Dryers Revenue Forecast by Region (2025-2030) & (\$ millions)
- Table 66. Americas Commercial Stack Tumble Dryers Sales Forecast by Country (2025-2030) & (K Units)
- Table 67. Americas Commercial Stack Tumble Dryers Revenue Forecast by Country (2025-2030) & (\$ millions)
- Table 68. APAC Commercial Stack Tumble Dryers Sales Forecast by Region (2025-2030) & (K Units)
- Table 69. APAC Commercial Stack Tumble Dryers Revenue Forecast by Region (2025-2030) & (\$ millions)
- Table 70. Europe Commercial Stack Tumble Dryers Sales Forecast by Country (2025-2030) & (K Units)
- Table 71. Europe Commercial Stack Tumble Dryers Revenue Forecast by Country (2025-2030) & (\$ millions)
- Table 72. Middle East & Africa Commercial Stack Tumble Dryers Sales Forecast by Country (2025-2030) & (K Units)
- Table 73. Middle East & Africa Commercial Stack Tumble Dryers Revenue Forecast by Country (2025-2030) & (\$ millions)
- Table 74. Global Commercial Stack Tumble Dryers Sales Forecast by Type (2025-2030) & (K Units)
- Table 75. Global Commercial Stack Tumble Dryers Revenue Forecast by Type (2025-2030) & (\$ Millions)
- Table 76. Global Commercial Stack Tumble Dryers Sales Forecast by Application (2025-2030) & (K Units)
- Table 77. Global Commercial Stack Tumble Dryers Revenue Forecast by Application (2025-2030) & (\$ Millions)
- Table 78. Speed Queen Basic Information, Commercial Stack Tumble Dryers Manufacturing Base, Sales Area and Its Competitors
- Table 79. Speed Queen Commercial Stack Tumble Dryers Product Portfolios and Specifications
- Table 80. Speed Queen Commercial Stack Tumble Dryers Sales (K Units), Revenue (\$ Million), Price (US\$/Unit) and Gross Margin (2019-2024)
- Table 81. Speed Queen Main Business
- Table 82. Speed Queen Latest Developments
- Table 83. Dexter Laundry Basic Information, Commercial Stack Tumble Dryers



Manufacturing Base, Sales Area and Its Competitors

Table 84. Dexter Laundry Commercial Stack Tumble Dryers Product Portfolios and Specifications

Table 85. Dexter Laundry Commercial Stack Tumble Dryers Sales (K Units), Revenue (\$ Million), Price (US\$/Unit) and Gross Margin (2019-2024)

Table 86. Dexter Laundry Main Business

Table 87. Dexter Laundry Latest Developments

Table 88. Maytag Commercial Basic Information, Commercial Stack Tumble Dryers Manufacturing Base, Sales Area and Its Competitors

Table 89. Maytag Commercial Commercial Stack Tumble Dryers Product Portfolios and Specifications

Table 90. Maytag Commercial Commercial Stack Tumble Dryers Sales (K Units),

Revenue (\$ Million), Price (US\$/Unit) and Gross Margin (2019-2024)

Table 91. Maytag Commercial Main Business

Table 92. Maytag Commercial Latest Developments

Table 93. Electrolux Professional Basic Information, Commercial Stack Tumble Dryers Manufacturing Base, Sales Area and Its Competitors

Table 94. Electrolux Professional Commercial Stack Tumble Dryers Product Portfolios and Specifications

Table 95. Electrolux Professional Commercial Stack Tumble Dryers Sales (K Units),

Revenue (\$ Million), Price (US\$/Unit) and Gross Margin (2019-2024)

Table 96. Electrolux Professional Main Business

Table 97. Electrolux Professional Latest Developments

Table 98. Continental Girbau Basic Information, Commercial Stack Tumble Dryers Manufacturing Base, Sales Area and Its Competitors

Table 99. Continental Girbau Commercial Stack Tumble Dryers Product Portfolios and Specifications

Table 100. Continental Girbau Commercial Stack Tumble Dryers Sales (K Units),

Revenue (\$ Million), Price (US\$/Unit) and Gross Margin (2019-2024)

Table 101. Continental Girbau Main Business

Table 102. Continental Girbau Latest Developments

Table 103. Whirlpool Commercial Basic Information, Commercial Stack Tumble Dryers Manufacturing Base, Sales Area and Its Competitors

Table 104. Whirlpool Commercial Commercial Stack Tumble Dryers Product Portfolios and Specifications

Table 105. Whirlpool Commercial Commercial Stack Tumble Dryers Sales (K Units),

Revenue (\$ Million), Price (US\$/Unit) and Gross Margin (2019-2024)

Table 106. Whirlpool Commercial Main Business

Table 107. Whirlpool Commercial Latest Developments



Table 108. Huebsch Basic Information, Commercial Stack Tumble Dryers

Manufacturing Base, Sales Area and Its Competitors

Table 109. Huebsch Commercial Stack Tumble Dryers Product Portfolios and Specifications

Table 110. Huebsch Commercial Stack Tumble Dryers Sales (K Units), Revenue (\$

Million), Price (US\$/Unit) and Gross Margin (2019-2024)

Table 111. Huebsch Main Business

Table 112. Huebsch Latest Developments

Table 113. IPSO Basic Information, Commercial Stack Tumble Dryers Manufacturing

Base, Sales Area and Its Competitors

Table 114. IPSO Commercial Stack Tumble Dryers Product Portfolios and

Specifications

Table 115. IPSO Commercial Stack Tumble Dryers Sales (K Units), Revenue (\$

Million), Price (US\$/Unit) and Gross Margin (2019-2024)

Table 116. IPSO Main Business

Table 117. IPSO Latest Developments

Table 118. UniMac Basic Information, Commercial Stack Tumble Dryers Manufacturing

Base, Sales Area and Its Competitors

Table 119. UniMac Commercial Stack Tumble Dryers Product Portfolios and

Specifications

Table 120. UniMac Commercial Stack Tumble Dryers Sales (K Units), Revenue (\$

Million), Price (US\$/Unit) and Gross Margin (2019-2024)

Table 121. UniMac Main Business

Table 122. UniMac Latest Developments

Table 123. Crossover Basic Information, Commercial Stack Tumble Dryers

Manufacturing Base, Sales Area and Its Competitors

Table 124. Crossover Commercial Stack Tumble Dryers Product Portfolios and

Specifications

Table 125. Crossover Commercial Stack Tumble Dryers Sales (K Units), Revenue (\$

Million), Price (US\$/Unit) and Gross Margin (2019-2024)

Table 126. Crossover Main Business

Table 127. Crossover Latest Developments

Table 128. LG Commercial Basic Information, Commercial Stack Tumble Dryers

Manufacturing Base, Sales Area and Its Competitors

Table 129. LG Commercial Commercial Stack Tumble Dryers Product Portfolios and

Specifications

Table 130. LG Commercial Commercial Stack Tumble Dryers Sales (K Units), Revenue

(\$ Million), Price (US\$/Unit) and Gross Margin (2019-2024)

Table 131. LG Commercial Main Business



Table 132. LG Commercial Latest Developments

Table 133. Primus Basic Information, Commercial Stack Tumble Dryers Manufacturing

Base, Sales Area and Its Competitors

Table 134. Primus Commercial Stack Tumble Dryers Product Portfolios and Specifications

Table 135. Primus Commercial Stack Tumble Dryers Sales (K Units), Revenue (\$

Million), Price (US\$/Unit) and Gross Margin (2019-2024)

Table 136. Primus Main Business

Table 137. Primus Latest Developments

Table 138. American Dryer Basic Information, Commercial Stack Tumble Dryers

Manufacturing Base, Sales Area and Its Competitors

Table 139. American Dryer Commercial Stack Tumble Dryers Product Portfolios and Specifications

Table 140. American Dryer Commercial Stack Tumble Dryers Sales (K Units), Revenue

(\$ Million), Price (US\$/Unit) and Gross Margin (2019-2024)

Table 141. American Dryer Main Business

Table 142. American Dryer Latest Developments

Table 143. Milnor Basic Information, Commercial Stack Tumble Dryers Manufacturing

Base, Sales Area and Its Competitors

Table 144. Milnor Commercial Stack Tumble Dryers Product Portfolios and

Specifications

Table 145. Milnor Commercial Stack Tumble Dryers Sales (K Units), Revenue (\$

Million), Price (US\$/Unit) and Gross Margin (2019-2024)

Table 146. Milnor Main Business

Table 147. Milnor Latest Developments

Table 148. ESD Inc Basic Information, Commercial Stack Tumble Dryers Manufacturing

Base, Sales Area and Its Competitors

Table 149. ESD Inc Commercial Stack Tumble Dryers Product Portfolios and

Specifications

Table 150. ESD Inc Commercial Stack Tumble Dryers Sales (K Units), Revenue (\$

Million), Price (US\$/Unit) and Gross Margin (2019-2024)

Table 151. ESD Inc Main Business

Table 152. ESD Inc Latest Developments



List Of Figures

LIST OF FIGURES

- Figure 1. Picture of Commercial Stack Tumble Dryers
- Figure 2. Commercial Stack Tumble Dryers Report Years Considered
- Figure 3. Research Objectives
- Figure 4. Research Methodology
- Figure 5. Research Process and Data Source
- Figure 6. Global Commercial Stack Tumble Dryers Sales Growth Rate 2019-2030 (K Units)
- Figure 7. Global Commercial Stack Tumble Dryers Revenue Growth Rate 2019-2030 (\$ Millions)
- Figure 8. Commercial Stack Tumble Dryers Sales by Region (2019, 2023 & 2030) & (\$ Millions)
- Figure 9. Product Picture of Electric
- Figure 10. Product Picture of Gas-Powered
- Figure 11. Global Commercial Stack Tumble Dryers Sales Market Share by Type in 2023
- Figure 12. Global Commercial Stack Tumble Dryers Revenue Market Share by Type (2019-2024)
- Figure 13. Commercial Stack Tumble Dryers Consumed in Hospitality
- Figure 14. Global Commercial Stack Tumble Dryers Market: Hospitality (2019-2024) & (K Units)
- Figure 15. Commercial Stack Tumble Dryers Consumed in Laundromats
- Figure 16. Global Commercial Stack Tumble Dryers Market: Laundromats (2019-2024) & (K Units)
- Figure 17. Commercial Stack Tumble Dryers Consumed in Multi-housing Units
- Figure 18. Global Commercial Stack Tumble Dryers Market: Multi-housing Units (2019-2024) & (K Units)
- Figure 19. Commercial Stack Tumble Dryers Consumed in Educational Institutions
- Figure 20. Global Commercial Stack Tumble Dryers Market: Educational Institutions (2019-2024) & (K Units)
- Figure 21. Commercial Stack Tumble Dryers Consumed in Others
- Figure 22. Global Commercial Stack Tumble Dryers Market: Others (2019-2024) & (K Units)
- Figure 23. Global Commercial Stack Tumble Dryers Sales Market Share by Application (2023)
- Figure 24. Global Commercial Stack Tumble Dryers Revenue Market Share by



Application in 2023

Figure 25. Commercial Stack Tumble Dryers Sales Market by Company in 2023 (K Units)

Figure 26. Global Commercial Stack Tumble Dryers Sales Market Share by Company in 2023

Figure 27. Commercial Stack Tumble Dryers Revenue Market by Company in 2023 (\$ Million)

Figure 28. Global Commercial Stack Tumble Dryers Revenue Market Share by Company in 2023

Figure 29. Global Commercial Stack Tumble Dryers Sales Market Share by Geographic Region (2019-2024)

Figure 30. Global Commercial Stack Tumble Dryers Revenue Market Share by Geographic Region in 2023

Figure 31. Americas Commercial Stack Tumble Dryers Sales 2019-2024 (K Units)

Figure 32. Americas Commercial Stack Tumble Dryers Revenue 2019-2024 (\$ Millions)

Figure 33. APAC Commercial Stack Tumble Dryers Sales 2019-2024 (K Units)

Figure 34. APAC Commercial Stack Tumble Dryers Revenue 2019-2024 (\$ Millions)

Figure 35. Europe Commercial Stack Tumble Dryers Sales 2019-2024 (K Units)

Figure 36. Europe Commercial Stack Tumble Dryers Revenue 2019-2024 (\$ Millions)

Figure 37. Middle East & Africa Commercial Stack Tumble Dryers Sales 2019-2024 (K Units)

Figure 38. Middle East & Africa Commercial Stack Tumble Dryers Revenue 2019-2024 (\$ Millions)

Figure 39. Americas Commercial Stack Tumble Dryers Sales Market Share by Country in 2023

Figure 40. Americas Commercial Stack Tumble Dryers Revenue Market Share by Country in 2023

Figure 41. Americas Commercial Stack Tumble Dryers Sales Market Share by Type (2019-2024)

Figure 42. Americas Commercial Stack Tumble Dryers Sales Market Share by Application (2019-2024)

Figure 43. United States Commercial Stack Tumble Dryers Revenue Growth 2019-2024 (\$ Millions)

Figure 44. Canada Commercial Stack Tumble Dryers Revenue Growth 2019-2024 (\$ Millions)

Figure 45. Mexico Commercial Stack Tumble Dryers Revenue Growth 2019-2024 (\$ Millions)

Figure 46. Brazil Commercial Stack Tumble Dryers Revenue Growth 2019-2024 (\$ Millions)



- Figure 47. APAC Commercial Stack Tumble Dryers Sales Market Share by Region in 2023
- Figure 48. APAC Commercial Stack Tumble Dryers Revenue Market Share by Regions in 2023
- Figure 49. APAC Commercial Stack Tumble Dryers Sales Market Share by Type (2019-2024)
- Figure 50. APAC Commercial Stack Tumble Dryers Sales Market Share by Application (2019-2024)
- Figure 51. China Commercial Stack Tumble Dryers Revenue Growth 2019-2024 (\$ Millions)
- Figure 52. Japan Commercial Stack Tumble Dryers Revenue Growth 2019-2024 (\$ Millions)
- Figure 53. South Korea Commercial Stack Tumble Dryers Revenue Growth 2019-2024 (\$ Millions)
- Figure 54. Southeast Asia Commercial Stack Tumble Dryers Revenue Growth 2019-2024 (\$ Millions)
- Figure 55. India Commercial Stack Tumble Dryers Revenue Growth 2019-2024 (\$ Millions)
- Figure 56. Australia Commercial Stack Tumble Dryers Revenue Growth 2019-2024 (\$ Millions)
- Figure 57. China Taiwan Commercial Stack Tumble Dryers Revenue Growth 2019-2024 (\$ Millions)
- Figure 58. Europe Commercial Stack Tumble Dryers Sales Market Share by Country in 2023
- Figure 59. Europe Commercial Stack Tumble Dryers Revenue Market Share by Country in 2023
- Figure 60. Europe Commercial Stack Tumble Dryers Sales Market Share by Type (2019-2024)
- Figure 61. Europe Commercial Stack Tumble Dryers Sales Market Share by Application (2019-2024)
- Figure 62. Germany Commercial Stack Tumble Dryers Revenue Growth 2019-2024 (\$ Millions)
- Figure 63. France Commercial Stack Tumble Dryers Revenue Growth 2019-2024 (\$ Millions)
- Figure 64. UK Commercial Stack Tumble Dryers Revenue Growth 2019-2024 (\$ Millions)
- Figure 65. Italy Commercial Stack Tumble Dryers Revenue Growth 2019-2024 (\$ Millions)
- Figure 66. Russia Commercial Stack Tumble Dryers Revenue Growth 2019-2024 (\$



Millions)

Figure 67. Middle East & Africa Commercial Stack Tumble Dryers Sales Market Share by Country in 2023

Figure 68. Middle East & Africa Commercial Stack Tumble Dryers Revenue Market Share by Country in 2023

Figure 69. Middle East & Africa Commercial Stack Tumble Dryers Sales Market Share by Type (2019-2024)

Figure 70. Middle East & Africa Commercial Stack Tumble Dryers Sales Market Share by Application (2019-2024)

Figure 71. Egypt Commercial Stack Tumble Dryers Revenue Growth 2019-2024 (\$ Millions)

Figure 72. South Africa Commercial Stack Tumble Dryers Revenue Growth 2019-2024 (\$ Millions)

Figure 73. Israel Commercial Stack Tumble Dryers Revenue Growth 2019-2024 (\$ Millions)

Figure 74. Turkey Commercial Stack Tumble Dryers Revenue Growth 2019-2024 (\$ Millions)

Figure 75. GCC Country Commercial Stack Tumble Dryers Revenue Growth 2019-2024 (\$ Millions)

Figure 76. Manufacturing Cost Structure Analysis of Commercial Stack Tumble Dryers in 2023

Figure 77. Manufacturing Process Analysis of Commercial Stack Tumble Dryers

Figure 78. Industry Chain Structure of Commercial Stack Tumble Dryers

Figure 79. Channels of Distribution

Figure 80. Global Commercial Stack Tumble Dryers Sales Market Forecast by Region (2025-2030)

Figure 81. Global Commercial Stack Tumble Dryers Revenue Market Share Forecast by Region (2025-2030)

Figure 82. Global Commercial Stack Tumble Dryers Sales Market Share Forecast by Type (2025-2030)

Figure 83. Global Commercial Stack Tumble Dryers Revenue Market Share Forecast by Type (2025-2030)

Figure 84. Global Commercial Stack Tumble Dryers Sales Market Share Forecast by Application (2025-2030)

Figure 85. Global Commercial Stack Tumble Dryers Revenue Market Share Forecast by Application (2025-2030)



I would like to order

Product name: Global Commercial Stack Tumble Dryers Market Growth 2024-2030

Product link: https://marketpublishers.com/r/G850FA6ED51EEN.html

Price: US\$ 3,660.00 (Single User License / Electronic Delivery)

If you want to order Corporate License or Hard Copy, please, contact our Customer

Service:

info@marketpublishers.com

Payment

To pay by Credit Card (Visa, MasterCard, American Express, PayPal), please, click button on product page https://marketpublishers.com/r/G850FA6ED51EEN.html

To pay by Wire Transfer, please, fill in your contact details in the form below:

First name:	
Last name:	
Email:	
Company:	
Address:	
City:	
Zip code:	
Country:	
Tel:	
Fax:	
Your message:	
	**All fields are required
	Custumer signature

Please, note that by ordering from marketpublishers.com you are agreeing to our Terms & Conditions at https://marketpublishers.com/docs/terms.html

To place an order via fax simply print this form, fill in the information below and fax the completed form to +44 20 7900 3970