

Global Commercial Smoothie Blender Market Growth 2023-2029

https://marketpublishers.com/r/G66E62B52859EN.html

Date: August 2023

Pages: 120

Price: US\$ 3,660.00 (Single User License)

ID: G66E62B52859EN

Abstracts

The report requires updating with new data and is sent in 48 hours after order is placed.

According to our (LP Info Research) latest study, the global Commercial Smoothie Blender market size was valued at US\$ million in 2022. With growing demand in downstream market and recovery from influence of COVID-19 and the Russia-Ukraine War, the Commercial Smoothie Blender is forecast to a readjusted size of US\$ million by 2029 with a CAGR of % during review period.

The research report highlights the growth potential of the global Commercial Smoothie Blender market. With recovery from influence of COVID-19 and the Russia-Ukraine War, Commercial Smoothie Blender are expected to show stable growth in the future market. However, product differentiation, reducing costs, and supply chain optimization remain crucial for the widespread adoption of Commercial Smoothie Blender. Market players need to invest in research and development, forge strategic partnerships, and align their offerings with evolving consumer preferences to capitalize on the immense opportunities presented by the Commercial Smoothie Blender market.

Key Features:

The report on Commercial Smoothie Blender market reflects various aspects and provide valuable insights into the industry.

Market Size and Growth: The research report provide an overview of the current size and growth of the Commercial Smoothie Blender market. It may include historical data, market segmentation by Type (e.g., Less than 1L, 1L to 2L), and regional breakdowns.



Market Drivers and Challenges: The report can identify and analyse the factors driving the growth of the Commercial Smoothie Blender market, such as government regulations, environmental concerns, technological advancements, and changing consumer preferences. It can also highlight the challenges faced by the industry, including infrastructure limitations, range anxiety, and high upfront costs.

Competitive Landscape: The research report provides analysis of the competitive landscape within the Commercial Smoothie Blender market. It includes profiles of key players, their market share, strategies, and product offerings. The report can also highlight emerging players and their potential impact on the market.

Technological Developments: The research report can delve into the latest technological developments in the Commercial Smoothie Blender industry. This include advancements in Commercial Smoothie Blender technology, Commercial Smoothie Blender new entrants, Commercial Smoothie Blender new investment, and other innovations that are shaping the future of Commercial Smoothie Blender.

Downstream Procumbent Preference: The report can shed light on customer procumbent behaviour and adoption trends in the Commercial Smoothie Blender market. It includes factors influencing customer ' purchasing decisions, preferences for Commercial Smoothie Blender product.

Government Policies and Incentives: The research report analyse the impact of government policies and incentives on the Commercial Smoothie Blender market. This may include an assessment of regulatory frameworks, subsidies, tax incentives, and other measures aimed at promoting Commercial Smoothie Blender market. The report also evaluates the effectiveness of these policies in driving market growth.

Environmental Impact and Sustainability: The research report assess the environmental impact and sustainability aspects of the Commercial Smoothie Blender market.

Market Forecasts and Future Outlook: Based on the analysis conducted, the research report provide market forecasts and outlook for the Commercial Smoothie Blender industry. This includes projections of market size, growth rates, regional trends, and predictions on technological advancements and policy developments.

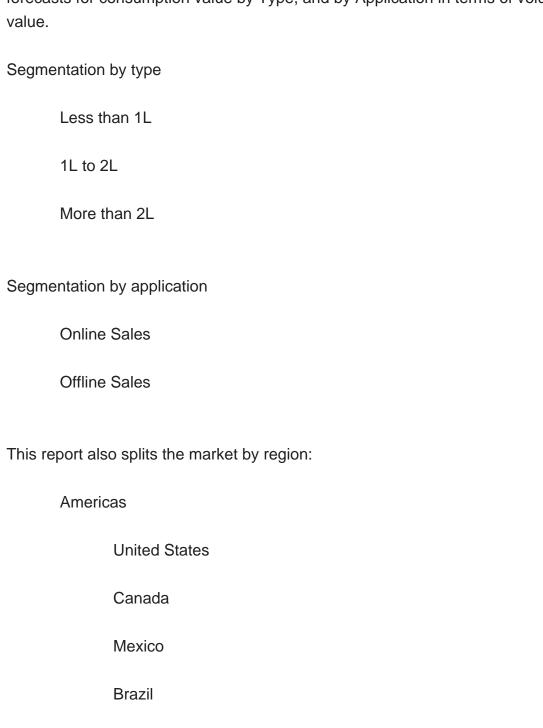
Recommendations and Opportunities: The report conclude with recommendations for industry stakeholders, policymakers, and investors. It highlights potential opportunities for market players to capitalize on emerging trends, overcome challenges, and



contribute to the growth and development of the Commercial Smoothie Blender market.

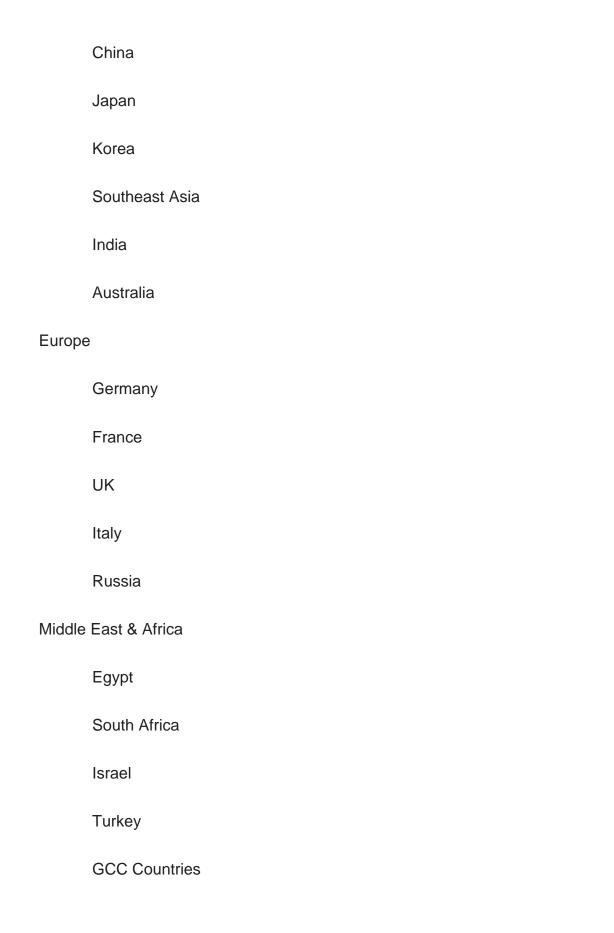
Market Segmentation:

Commercial Smoothie Blender market is split by Type and by Application. For the period 2018-2029, the growth among segments provides accurate calculations and forecasts for consumption value by Type, and by Application in terms of volume and value



APAC



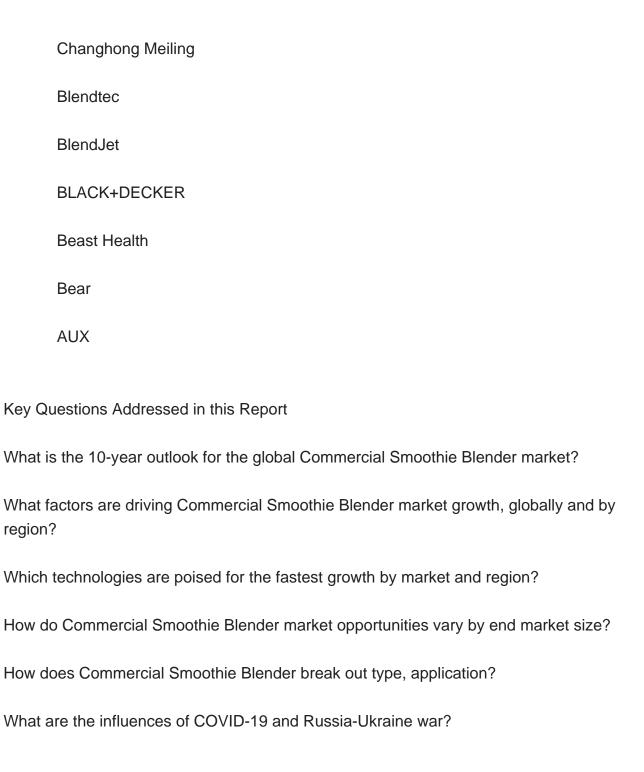


The below companies that are profiled have been selected based on inputs gathered from primary experts and analyzing the company's coverage, product portfolio, its



market	t penetration.	
	Zwilling	
	Xiaomi	
	Vitamix	
	VAVSEA	
	Panasonic	
	Oster	
	NutriBullet	
	Ninja	
	Midea	
	Mainstays	
	Magic Bullet	
	La Reveuse	
	KitchenAid	
	Joyoung	
	JahyShow	
	Hurom	
	Homgeek	
	Hamilton Beach	
	GE	







Contents

1 SCOPE OF THE REPORT

- 1.1 Market Introduction
- 1.2 Years Considered
- 1.3 Research Objectives
- 1.4 Market Research Methodology
- 1.5 Research Process and Data Source
- 1.6 Economic Indicators
- 1.7 Currency Considered
- 1.8 Market Estimation Caveats

2 EXECUTIVE SUMMARY

- 2.1 World Market Overview
 - 2.1.1 Global Commercial Smoothie Blender Annual Sales 2018-2029
- 2.1.2 World Current & Future Analysis for Commercial Smoothie Blender by Geographic Region, 2018, 2022 & 2029
- 2.1.3 World Current & Future Analysis for Commercial Smoothie Blender by Country/Region, 2018, 2022 & 2029
- 2.2 Commercial Smoothie Blender Segment by Type
 - 2.2.1 Less than 1L
 - 2.2.2 1L to 2L
 - 2.2.3 More than 2L
- 2.3 Commercial Smoothie Blender Sales by Type
- 2.3.1 Global Commercial Smoothie Blender Sales Market Share by Type (2018-2023)
- 2.3.2 Global Commercial Smoothie Blender Revenue and Market Share by Type (2018-2023)
 - 2.3.3 Global Commercial Smoothie Blender Sale Price by Type (2018-2023)
- 2.4 Commercial Smoothie Blender Segment by Application
 - 2.4.1 Online Sales
 - 2.4.2 Offline Sales
- 2.5 Commercial Smoothie Blender Sales by Application
- 2.5.1 Global Commercial Smoothie Blender Sale Market Share by Application (2018-2023)
- 2.5.2 Global Commercial Smoothie Blender Revenue and Market Share by Application (2018-2023)
- 2.5.3 Global Commercial Smoothie Blender Sale Price by Application (2018-2023)



3 GLOBAL COMMERCIAL SMOOTHIE BLENDER BY COMPANY

- 3.1 Global Commercial Smoothie Blender Breakdown Data by Company
 - 3.1.1 Global Commercial Smoothie Blender Annual Sales by Company (2018-2023)
- 3.1.2 Global Commercial Smoothie Blender Sales Market Share by Company (2018-2023)
- 3.2 Global Commercial Smoothie Blender Annual Revenue by Company (2018-2023)
 - 3.2.1 Global Commercial Smoothie Blender Revenue by Company (2018-2023)
- 3.2.2 Global Commercial Smoothie Blender Revenue Market Share by Company (2018-2023)
- 3.3 Global Commercial Smoothie Blender Sale Price by Company
- 3.4 Key Manufacturers Commercial Smoothie Blender Producing Area Distribution, Sales Area, Product Type
 - 3.4.1 Key Manufacturers Commercial Smoothie Blender Product Location Distribution
 - 3.4.2 Players Commercial Smoothie Blender Products Offered
- 3.5 Market Concentration Rate Analysis
 - 3.5.1 Competition Landscape Analysis
 - 3.5.2 Concentration Ratio (CR3, CR5 and CR10) & (2018-2023)
- 3.6 New Products and Potential Entrants
- 3.7 Mergers & Acquisitions, Expansion

4 WORLD HISTORIC REVIEW FOR COMMERCIAL SMOOTHIE BLENDER BY GEOGRAPHIC REGION

- 4.1 World Historic Commercial Smoothie Blender Market Size by Geographic Region (2018-2023)
- 4.1.1 Global Commercial Smoothie Blender Annual Sales by Geographic Region (2018-2023)
- 4.1.2 Global Commercial Smoothie Blender Annual Revenue by Geographic Region (2018-2023)
- 4.2 World Historic Commercial Smoothie Blender Market Size by Country/Region (2018-2023)
- 4.2.1 Global Commercial Smoothie Blender Annual Sales by Country/Region (2018-2023)
- 4.2.2 Global Commercial Smoothie Blender Annual Revenue by Country/Region (2018-2023)
- 4.3 Americas Commercial Smoothie Blender Sales Growth
- 4.4 APAC Commercial Smoothie Blender Sales Growth



- 4.5 Europe Commercial Smoothie Blender Sales Growth
- 4.6 Middle East & Africa Commercial Smoothie Blender Sales Growth

5 AMERICAS

- 5.1 Americas Commercial Smoothie Blender Sales by Country
- 5.1.1 Americas Commercial Smoothie Blender Sales by Country (2018-2023)
- 5.1.2 Americas Commercial Smoothie Blender Revenue by Country (2018-2023)
- 5.2 Americas Commercial Smoothie Blender Sales by Type
- 5.3 Americas Commercial Smoothie Blender Sales by Application
- 5.4 United States
- 5.5 Canada
- 5.6 Mexico
- 5.7 Brazil

6 APAC

- 6.1 APAC Commercial Smoothie Blender Sales by Region
 - 6.1.1 APAC Commercial Smoothie Blender Sales by Region (2018-2023)
 - 6.1.2 APAC Commercial Smoothie Blender Revenue by Region (2018-2023)
- 6.2 APAC Commercial Smoothie Blender Sales by Type
- 6.3 APAC Commercial Smoothie Blender Sales by Application
- 6.4 China
- 6.5 Japan
- 6.6 South Korea
- 6.7 Southeast Asia
- 6.8 India
- 6.9 Australia
- 6.10 China Taiwan

7 EUROPE

- 7.1 Europe Commercial Smoothie Blender by Country
 - 7.1.1 Europe Commercial Smoothie Blender Sales by Country (2018-2023)
 - 7.1.2 Europe Commercial Smoothie Blender Revenue by Country (2018-2023)
- 7.2 Europe Commercial Smoothie Blender Sales by Type
- 7.3 Europe Commercial Smoothie Blender Sales by Application
- 7.4 Germany
- 7.5 France



- 7.6 UK
- 7.7 Italy
- 7.8 Russia

8 MIDDLE EAST & AFRICA

- 8.1 Middle East & Africa Commercial Smoothie Blender by Country
- 8.1.1 Middle East & Africa Commercial Smoothie Blender Sales by Country (2018-2023)
- 8.1.2 Middle East & Africa Commercial Smoothie Blender Revenue by Country (2018-2023)
- 8.2 Middle East & Africa Commercial Smoothie Blender Sales by Type
- 8.3 Middle East & Africa Commercial Smoothie Blender Sales by Application
- 8.4 Egypt
- 8.5 South Africa
- 8.6 Israel
- 8.7 Turkey
- 8.8 GCC Countries

9 MARKET DRIVERS, CHALLENGES AND TRENDS

- 9.1 Market Drivers & Growth Opportunities
- 9.2 Market Challenges & Risks
- 9.3 Industry Trends

10 MANUFACTURING COST STRUCTURE ANALYSIS

- 10.1 Raw Material and Suppliers
- 10.2 Manufacturing Cost Structure Analysis of Commercial Smoothie Blender
- 10.3 Manufacturing Process Analysis of Commercial Smoothie Blender
- 10.4 Industry Chain Structure of Commercial Smoothie Blender

11 MARKETING, DISTRIBUTORS AND CUSTOMER

- 11.1 Sales Channel
 - 11.1.1 Direct Channels
 - 11.1.2 Indirect Channels
- 11.2 Commercial Smoothie Blender Distributors
- 11.3 Commercial Smoothie Blender Customer



12 WORLD FORECAST REVIEW FOR COMMERCIAL SMOOTHIE BLENDER BY GEOGRAPHIC REGION

- 12.1 Global Commercial Smoothie Blender Market Size Forecast by Region
 - 12.1.1 Global Commercial Smoothie Blender Forecast by Region (2024-2029)
- 12.1.2 Global Commercial Smoothie Blender Annual Revenue Forecast by Region (2024-2029)
- 12.2 Americas Forecast by Country
- 12.3 APAC Forecast by Region
- 12.4 Europe Forecast by Country
- 12.5 Middle East & Africa Forecast by Country
- 12.6 Global Commercial Smoothie Blender Forecast by Type
- 12.7 Global Commercial Smoothie Blender Forecast by Application

13 KEY PLAYERS ANALYSIS

- 13.1 Zwilling
 - 13.1.1 Zwilling Company Information
 - 13.1.2 Zwilling Commercial Smoothie Blender Product Portfolios and Specifications
- 13.1.3 Zwilling Commercial Smoothie Blender Sales, Revenue, Price and Gross
- Margin (2018-2023)
 - 13.1.4 Zwilling Main Business Overview
 - 13.1.5 Zwilling Latest Developments
- 13.2 Xiaomi
 - 13.2.1 Xiaomi Company Information
 - 13.2.2 Xiaomi Commercial Smoothie Blender Product Portfolios and Specifications
- 13.2.3 Xiaomi Commercial Smoothie Blender Sales, Revenue, Price and Gross Margin (2018-2023)
 - 13.2.4 Xiaomi Main Business Overview
 - 13.2.5 Xiaomi Latest Developments
- 13.3 Vitamix
 - 13.3.1 Vitamix Company Information
 - 13.3.2 Vitamix Commercial Smoothie Blender Product Portfolios and Specifications
 - 13.3.3 Vitamix Commercial Smoothie Blender Sales, Revenue, Price and Gross

Margin (2018-2023)

- 13.3.4 Vitamix Main Business Overview
- 13.3.5 Vitamix Latest Developments
- 13.4 VAVSEA



- 13.4.1 VAVSEA Company Information
- 13.4.2 VAVSEA Commercial Smoothie Blender Product Portfolios and Specifications
- 13.4.3 VAVSEA Commercial Smoothie Blender Sales, Revenue, Price and Gross Margin (2018-2023)
 - 13.4.4 VAVSEA Main Business Overview
 - 13.4.5 VAVSEA Latest Developments
- 13.5 Panasonic
 - 13.5.1 Panasonic Company Information
 - 13.5.2 Panasonic Commercial Smoothie Blender Product Portfolios and Specifications
- 13.5.3 Panasonic Commercial Smoothie Blender Sales, Revenue, Price and Gross Margin (2018-2023)
 - 13.5.4 Panasonic Main Business Overview
 - 13.5.5 Panasonic Latest Developments
- 13.6 Oster
 - 13.6.1 Oster Company Information
 - 13.6.2 Oster Commercial Smoothie Blender Product Portfolios and Specifications
- 13.6.3 Oster Commercial Smoothie Blender Sales, Revenue, Price and Gross Margin (2018-2023)
 - 13.6.4 Oster Main Business Overview
 - 13.6.5 Oster Latest Developments
- 13.7 NutriBullet
 - 13.7.1 NutriBullet Company Information
- 13.7.2 NutriBullet Commercial Smoothie Blender Product Portfolios and Specifications
- 13.7.3 NutriBullet Commercial Smoothie Blender Sales, Revenue, Price and Gross Margin (2018-2023)
 - 13.7.4 NutriBullet Main Business Overview
 - 13.7.5 NutriBullet Latest Developments
- 13.8 Ninja
 - 13.8.1 Ninja Company Information
 - 13.8.2 Ninja Commercial Smoothie Blender Product Portfolios and Specifications
- 13.8.3 Ninja Commercial Smoothie Blender Sales, Revenue, Price and Gross Margin (2018-2023)
 - 13.8.4 Ninja Main Business Overview
 - 13.8.5 Ninja Latest Developments
- 13.9 Midea
 - 13.9.1 Midea Company Information
 - 13.9.2 Midea Commercial Smoothie Blender Product Portfolios and Specifications
- 13.9.3 Midea Commercial Smoothie Blender Sales, Revenue, Price and Gross Margin (2018-2023)



- 13.9.4 Midea Main Business Overview
- 13.9.5 Midea Latest Developments
- 13.10 Mainstays
 - 13.10.1 Mainstays Company Information
- 13.10.2 Mainstays Commercial Smoothie Blender Product Portfolios and Specifications
- 13.10.3 Mainstays Commercial Smoothie Blender Sales, Revenue, Price and Gross Margin (2018-2023)
 - 13.10.4 Mainstays Main Business Overview
 - 13.10.5 Mainstays Latest Developments
- 13.11 Magic Bullet
 - 13.11.1 Magic Bullet Company Information
- 13.11.2 Magic Bullet Commercial Smoothie Blender Product Portfolios and Specifications
- 13.11.3 Magic Bullet Commercial Smoothie Blender Sales, Revenue, Price and Gross Margin (2018-2023)
 - 13.11.4 Magic Bullet Main Business Overview
 - 13.11.5 Magic Bullet Latest Developments
- 13.12 La Reveuse
 - 13.12.1 La Reveuse Company Information
- 13.12.2 La Reveuse Commercial Smoothie Blender Product Portfolios and Specifications
- 13.12.3 La Reveuse Commercial Smoothie Blender Sales, Revenue, Price and Gross Margin (2018-2023)
 - 13.12.4 La Reveuse Main Business Overview
 - 13.12.5 La Reveuse Latest Developments
- 13.13 KitchenAid
- 13.13.1 KitchenAid Company Information
- 13.13.2 KitchenAid Commercial Smoothie Blender Product Portfolios and

Specifications

- 13.13.3 KitchenAid Commercial Smoothie Blender Sales, Revenue, Price and Gross Margin (2018-2023)
 - 13.13.4 KitchenAid Main Business Overview
 - 13.13.5 KitchenAid Latest Developments
- 13.14 Joyoung
 - 13.14.1 Joyoung Company Information
 - 13.14.2 Joyoung Commercial Smoothie Blender Product Portfolios and Specifications
- 13.14.3 Joyoung Commercial Smoothie Blender Sales, Revenue, Price and Gross Margin (2018-2023)



- 13.14.4 Joyoung Main Business Overview
- 13.14.5 Joyoung Latest Developments
- 13.15 JahyShow
 - 13.15.1 JahyShow Company Information
- 13.15.2 JahyShow Commercial Smoothie Blender Product Portfolios and

Specifications

- 13.15.3 JahyShow Commercial Smoothie Blender Sales, Revenue, Price and Gross Margin (2018-2023)
 - 13.15.4 JahyShow Main Business Overview
 - 13.15.5 JahyShow Latest Developments
- 13.16 Hurom
 - 13.16.1 Hurom Company Information
- 13.16.2 Hurom Commercial Smoothie Blender Product Portfolios and Specifications
- 13.16.3 Hurom Commercial Smoothie Blender Sales, Revenue, Price and Gross
- Margin (2018-2023)
 - 13.16.4 Hurom Main Business Overview
 - 13.16.5 Hurom Latest Developments
- 13.17 Homgeek
 - 13.17.1 Homgeek Company Information
 - 13.17.2 Homgeek Commercial Smoothie Blender Product Portfolios and Specifications
- 13.17.3 Homgeek Commercial Smoothie Blender Sales, Revenue, Price and Gross Margin (2018-2023)
 - 13.17.4 Homgeek Main Business Overview
 - 13.17.5 Homgeek Latest Developments
- 13.18 Hamilton Beach
 - 13.18.1 Hamilton Beach Company Information
- 13.18.2 Hamilton Beach Commercial Smoothie Blender Product Portfolios and Specifications
- 13.18.3 Hamilton Beach Commercial Smoothie Blender Sales, Revenue, Price and Gross Margin (2018-2023)
 - 13.18.4 Hamilton Beach Main Business Overview
 - 13.18.5 Hamilton Beach Latest Developments
- 13.19 GE
 - 13.19.1 GE Company Information
 - 13.19.2 GE Commercial Smoothie Blender Product Portfolios and Specifications
- 13.19.3 GE Commercial Smoothie Blender Sales, Revenue, Price and Gross Margin (2018-2023)
 - 13.19.4 GE Main Business Overview
 - 13.19.5 GE Latest Developments



- 13.20 Changhong Meiling
 - 13.20.1 Changhong Meiling Company Information
- 13.20.2 Changhong Meiling Commercial Smoothie Blender Product Portfolios and Specifications
- 13.20.3 Changhong Meiling Commercial Smoothie Blender Sales, Revenue, Price and Gross Margin (2018-2023)
 - 13.20.4 Changhong Meiling Main Business Overview
 - 13.20.5 Changhong Meiling Latest Developments
- 13.21 Blendtec
 - 13.21.1 Blendtec Company Information
 - 13.21.2 Blendtec Commercial Smoothie Blender Product Portfolios and Specifications
- 13.21.3 Blendtec Commercial Smoothie Blender Sales, Revenue, Price and Gross Margin (2018-2023)
 - 13.21.4 Blendtec Main Business Overview
 - 13.21.5 Blendtec Latest Developments
- 13.22 BlendJet
 - 13.22.1 BlendJet Company Information
 - 13.22.2 BlendJet Commercial Smoothie Blender Product Portfolios and Specifications
- 13.22.3 BlendJet Commercial Smoothie Blender Sales, Revenue, Price and Gross Margin (2018-2023)
 - 13.22.4 BlendJet Main Business Overview
 - 13.22.5 BlendJet Latest Developments
- 13.23 BLACK+DECKER
 - 13.23.1 BLACK+DECKER Company Information
- 13.23.2 BLACK+DECKER Commercial Smoothie Blender Product Portfolios and Specifications
- 13.23.3 BLACK+DECKER Commercial Smoothie Blender Sales, Revenue, Price and Gross Margin (2018-2023)
 - 13.23.4 BLACK+DECKER Main Business Overview
 - 13.23.5 BLACK+DECKER Latest Developments
- 13.24 Beast Health
 - 13.24.1 Beast Health Company Information
- 13.24.2 Beast Health Commercial Smoothie Blender Product Portfolios and Specifications
- 13.24.3 Beast Health Commercial Smoothie Blender Sales, Revenue, Price and Gross Margin (2018-2023)
 - 13.24.4 Beast Health Main Business Overview
 - 13.24.5 Beast Health Latest Developments
- 13.25 Bear



- 13.25.1 Bear Company Information
- 13.25.2 Bear Commercial Smoothie Blender Product Portfolios and Specifications
- 13.25.3 Bear Commercial Smoothie Blender Sales, Revenue, Price and Gross Margin (2018-2023)
 - 13.25.4 Bear Main Business Overview
 - 13.25.5 Bear Latest Developments
- 13.26 AUX
 - 13.26.1 AUX Company Information
 - 13.26.2 AUX Commercial Smoothie Blender Product Portfolios and Specifications
- 13.26.3 AUX Commercial Smoothie Blender Sales, Revenue, Price and Gross Margin (2018-2023)
 - 13.26.4 AUX Main Business Overview
 - 13.26.5 AUX Latest Developments

14 RESEARCH FINDINGS AND CONCLUSION



List Of Tables

LIST OF TABLES

- Table 1. Commercial Smoothie Blender Annual Sales CAGR by Geographic Region (2018, 2022 & 2029) & (\$ millions)
- Table 2. Commercial Smoothie Blender Annual Sales CAGR by Country/Region (2018, 2022 & 2029) & (\$ millions)
- Table 3. Major Players of Less than 1L
- Table 4. Major Players of 1L to 2L
- Table 5. Major Players of More than 2L
- Table 6. Global Commercial Smoothie Blender Sales by Type (2018-2023) & (K Units)
- Table 7. Global Commercial Smoothie Blender Sales Market Share by Type (2018-2023)
- Table 8. Global Commercial Smoothie Blender Revenue by Type (2018-2023) & (\$ million)
- Table 9. Global Commercial Smoothie Blender Revenue Market Share by Type (2018-2023)
- Table 10. Global Commercial Smoothie Blender Sale Price by Type (2018-2023) & (US\$/Unit)
- Table 11. Global Commercial Smoothie Blender Sales by Application (2018-2023) & (K Units)
- Table 12. Global Commercial Smoothie Blender Sales Market Share by Application (2018-2023)
- Table 13. Global Commercial Smoothie Blender Revenue by Application (2018-2023)
- Table 14. Global Commercial Smoothie Blender Revenue Market Share by Application (2018-2023)
- Table 15. Global Commercial Smoothie Blender Sale Price by Application (2018-2023) & (US\$/Unit)
- Table 16. Global Commercial Smoothie Blender Sales by Company (2018-2023) & (K Units)
- Table 17. Global Commercial Smoothie Blender Sales Market Share by Company (2018-2023)
- Table 18. Global Commercial Smoothie Blender Revenue by Company (2018-2023) (\$ Millions)
- Table 19. Global Commercial Smoothie Blender Revenue Market Share by Company (2018-2023)
- Table 20. Global Commercial Smoothie Blender Sale Price by Company (2018-2023) & (US\$/Unit)



- Table 21. Key Manufacturers Commercial Smoothie Blender Producing Area Distribution and Sales Area
- Table 22. Players Commercial Smoothie Blender Products Offered
- Table 23. Commercial Smoothie Blender Concentration Ratio (CR3, CR5 and CR10) & (2018-2023)
- Table 24. New Products and Potential Entrants
- Table 25. Mergers & Acquisitions, Expansion
- Table 26. Global Commercial Smoothie Blender Sales by Geographic Region (2018-2023) & (K Units)
- Table 27. Global Commercial Smoothie Blender Sales Market Share Geographic Region (2018-2023)
- Table 28. Global Commercial Smoothie Blender Revenue by Geographic Region (2018-2023) & (\$ millions)
- Table 29. Global Commercial Smoothie Blender Revenue Market Share by Geographic Region (2018-2023)
- Table 30. Global Commercial Smoothie Blender Sales by Country/Region (2018-2023) & (K Units)
- Table 31. Global Commercial Smoothie Blender Sales Market Share by Country/Region (2018-2023)
- Table 32. Global Commercial Smoothie Blender Revenue by Country/Region (2018-2023) & (\$ millions)
- Table 33. Global Commercial Smoothie Blender Revenue Market Share by Country/Region (2018-2023)
- Table 34. Americas Commercial Smoothie Blender Sales by Country (2018-2023) & (K Units)
- Table 35. Americas Commercial Smoothie Blender Sales Market Share by Country (2018-2023)
- Table 36. Americas Commercial Smoothie Blender Revenue by Country (2018-2023) & (\$ Millions)
- Table 37. Americas Commercial Smoothie Blender Revenue Market Share by Country (2018-2023)
- Table 38. Americas Commercial Smoothie Blender Sales by Type (2018-2023) & (K Units)
- Table 39. Americas Commercial Smoothie Blender Sales by Application (2018-2023) & (K Units)
- Table 40. APAC Commercial Smoothie Blender Sales by Region (2018-2023) & (K Units)
- Table 41. APAC Commercial Smoothie Blender Sales Market Share by Region (2018-2023)



- Table 42. APAC Commercial Smoothie Blender Revenue by Region (2018-2023) & (\$ Millions)
- Table 43. APAC Commercial Smoothie Blender Revenue Market Share by Region (2018-2023)
- Table 44. APAC Commercial Smoothie Blender Sales by Type (2018-2023) & (K Units)
- Table 45. APAC Commercial Smoothie Blender Sales by Application (2018-2023) & (K Units)
- Table 46. Europe Commercial Smoothie Blender Sales by Country (2018-2023) & (K Units)
- Table 47. Europe Commercial Smoothie Blender Sales Market Share by Country (2018-2023)
- Table 48. Europe Commercial Smoothie Blender Revenue by Country (2018-2023) & (\$ Millions)
- Table 49. Europe Commercial Smoothie Blender Revenue Market Share by Country (2018-2023)
- Table 50. Europe Commercial Smoothie Blender Sales by Type (2018-2023) & (K Units)
- Table 51. Europe Commercial Smoothie Blender Sales by Application (2018-2023) & (K Units)
- Table 52. Middle East & Africa Commercial Smoothie Blender Sales by Country (2018-2023) & (K Units)
- Table 53. Middle East & Africa Commercial Smoothie Blender Sales Market Share by Country (2018-2023)
- Table 54. Middle East & Africa Commercial Smoothie Blender Revenue by Country (2018-2023) & (\$ Millions)
- Table 55. Middle East & Africa Commercial Smoothie Blender Revenue Market Share by Country (2018-2023)
- Table 56. Middle East & Africa Commercial Smoothie Blender Sales by Type (2018-2023) & (K Units)
- Table 57. Middle East & Africa Commercial Smoothie Blender Sales by Application (2018-2023) & (K Units)
- Table 58. Key Market Drivers & Growth Opportunities of Commercial Smoothie Blender
- Table 59. Key Market Challenges & Risks of Commercial Smoothie Blender
- Table 60. Key Industry Trends of Commercial Smoothie Blender
- Table 61. Commercial Smoothie Blender Raw Material
- Table 62. Key Suppliers of Raw Materials
- Table 63. Commercial Smoothie Blender Distributors List
- Table 64. Commercial Smoothie Blender Customer List
- Table 65. Global Commercial Smoothie Blender Sales Forecast by Region (2024-2029) & (K Units)



Table 66. Global Commercial Smoothie Blender Revenue Forecast by Region (2024-2029) & (\$ millions)

Table 67. Americas Commercial Smoothie Blender Sales Forecast by Country (2024-2029) & (K Units)

Table 68. Americas Commercial Smoothie Blender Revenue Forecast by Country (2024-2029) & (\$ millions)

Table 69. APAC Commercial Smoothie Blender Sales Forecast by Region (2024-2029) & (K Units)

Table 70. APAC Commercial Smoothie Blender Revenue Forecast by Region (2024-2029) & (\$ millions)

Table 71. Europe Commercial Smoothie Blender Sales Forecast by Country (2024-2029) & (K Units)

Table 72. Europe Commercial Smoothie Blender Revenue Forecast by Country (2024-2029) & (\$ millions)

Table 73. Middle East & Africa Commercial Smoothie Blender Sales Forecast by Country (2024-2029) & (K Units)

Table 74. Middle East & Africa Commercial Smoothie Blender Revenue Forecast by Country (2024-2029) & (\$ millions)

Table 75. Global Commercial Smoothie Blender Sales Forecast by Type (2024-2029) & (K Units)

Table 76. Global Commercial Smoothie Blender Revenue Forecast by Type (2024-2029) & (\$ Millions)

Table 77. Global Commercial Smoothie Blender Sales Forecast by Application (2024-2029) & (K Units)

Table 78. Global Commercial Smoothie Blender Revenue Forecast by Application (2024-2029) & (\$ Millions)

Table 79. Zwilling Basic Information, Commercial Smoothie Blender Manufacturing Base, Sales Area and Its Competitors

Table 80. Zwilling Commercial Smoothie Blender Product Portfolios and Specifications

Table 81. Zwilling Commercial Smoothie Blender Sales (K Units), Revenue (\$ Million),

Price (US\$/Unit) and Gross Margin (2018-2023)

Table 82. Zwilling Main Business

Table 83. Zwilling Latest Developments

Table 84. Xiaomi Basic Information, Commercial Smoothie Blender Manufacturing Base, Sales Area and Its Competitors

Table 85. Xiaomi Commercial Smoothie Blender Product Portfolios and Specifications

Table 86. Xiaomi Commercial Smoothie Blender Sales (K Units), Revenue (\$ Million),

Price (US\$/Unit) and Gross Margin (2018-2023)

Table 87. Xiaomi Main Business



Table 88. Xiaomi Latest Developments

Table 89. Vitamix Basic Information, Commercial Smoothie Blender Manufacturing

Base, Sales Area and Its Competitors

Table 90. Vitamix Commercial Smoothie Blender Product Portfolios and Specifications

Table 91. Vitamix Commercial Smoothie Blender Sales (K Units), Revenue (\$ Million),

Price (US\$/Unit) and Gross Margin (2018-2023)

Table 92. Vitamix Main Business

Table 93. Vitamix Latest Developments

Table 94. VAVSEA Basic Information, Commercial Smoothie Blender Manufacturing

Base, Sales Area and Its Competitors

Table 95. VAVSEA Commercial Smoothie Blender Product Portfolios and Specifications

Table 96. VAVSEA Commercial Smoothie Blender Sales (K Units), Revenue (\$ Million),

Price (US\$/Unit) and Gross Margin (2018-2023)

Table 97. VAVSEA Main Business

Table 98. VAVSEA Latest Developments

Table 99. Panasonic Basic Information, Commercial Smoothie Blender Manufacturing

Base, Sales Area and Its Competitors

Table 100. Panasonic Commercial Smoothie Blender Product Portfolios and

Specifications

Table 101. Panasonic Commercial Smoothie Blender Sales (K Units), Revenue (\$

Million), Price (US\$/Unit) and Gross Margin (2018-2023)

Table 102. Panasonic Main Business

Table 103. Panasonic Latest Developments

Table 104. Oster Basic Information, Commercial Smoothie Blender Manufacturing

Base, Sales Area and Its Competitors

Table 105. Oster Commercial Smoothie Blender Product Portfolios and Specifications

Table 106. Oster Commercial Smoothie Blender Sales (K Units), Revenue (\$ Million),

Price (US\$/Unit) and Gross Margin (2018-2023)

Table 107. Oster Main Business

Table 108. Oster Latest Developments

Table 109. NutriBullet Basic Information, Commercial Smoothie Blender Manufacturing

Base, Sales Area and Its Competitors

Table 110. NutriBullet Commercial Smoothie Blender Product Portfolios and

Specifications

Table 111. NutriBullet Commercial Smoothie Blender Sales (K Units), Revenue (\$

Million), Price (US\$/Unit) and Gross Margin (2018-2023)

Table 112. NutriBullet Main Business

Table 113. NutriBullet Latest Developments

Table 114. Ninja Basic Information, Commercial Smoothie Blender Manufacturing Base,



Sales Area and Its Competitors

Table 115. Ninja Commercial Smoothie Blender Product Portfolios and Specifications

Table 116. Ninja Commercial Smoothie Blender Sales (K Units), Revenue (\$ Million),

Price (US\$/Unit) and Gross Margin (2018-2023)

Table 117. Ninja Main Business

Table 118. Ninja Latest Developments

Table 119. Midea Basic Information, Commercial Smoothie Blender Manufacturing

Base, Sales Area and Its Competitors

Table 120. Midea Commercial Smoothie Blender Product Portfolios and Specifications

Table 121. Midea Commercial Smoothie Blender Sales (K Units), Revenue (\$ Million),

Price (US\$/Unit) and Gross Margin (2018-2023)

Table 122. Midea Main Business

Table 123. Midea Latest Developments

Table 124. Mainstays Basic Information, Commercial Smoothie Blender Manufacturing

Base, Sales Area and Its Competitors

Table 125. Mainstays Commercial Smoothie Blender Product Portfolios and

Specifications

Table 126. Mainstays Commercial Smoothie Blender Sales (K Units), Revenue (\$

Million), Price (US\$/Unit) and Gross Margin (2018-2023)

Table 127. Mainstays Main Business

Table 128. Mainstays Latest Developments

Table 129. Magic Bullet Basic Information, Commercial Smoothie Blender

Manufacturing Base, Sales Area and Its Competitors

Table 130. Magic Bullet Commercial Smoothie Blender Product Portfolios and

Specifications

Table 131. Magic Bullet Commercial Smoothie Blender Sales (K Units), Revenue (\$

Million), Price (US\$/Unit) and Gross Margin (2018-2023)

Table 132. Magic Bullet Main Business

Table 133. Magic Bullet Latest Developments

Table 134. La Reveuse Basic Information, Commercial Smoothie Blender

Manufacturing Base, Sales Area and Its Competitors

Table 135. La Reveuse Commercial Smoothie Blender Product Portfolios and

Specifications

Table 136. La Reveuse Commercial Smoothie Blender Sales (K Units), Revenue (\$

Million), Price (US\$/Unit) and Gross Margin (2018-2023)

Table 137. La Reveuse Main Business

Table 138. La Reveuse Latest Developments

Table 139. KitchenAid Basic Information, Commercial Smoothie Blender Manufacturing

Base, Sales Area and Its Competitors



Table 140. KitchenAid Commercial Smoothie Blender Product Portfolios and Specifications

Table 141. KitchenAid Commercial Smoothie Blender Sales (K Units), Revenue (\$

Million), Price (US\$/Unit) and Gross Margin (2018-2023)

Table 142. KitchenAid Main Business

Table 143. KitchenAid Latest Developments

Table 144. Joyoung Basic Information, Commercial Smoothie Blender Manufacturing

Base, Sales Area and Its Competitors

Table 145. Joyoung Commercial Smoothie Blender Product Portfolios and Specifications

Table 146. Joyoung Commercial Smoothie Blender Sales (K Units), Revenue (\$

Million), Price (US\$/Unit) and Gross Margin (2018-2023)

Table 147. Joyoung Main Business

Table 148. Joyoung Latest Developments

Table 149. JahyShow Basic Information, Commercial Smoothie Blender Manufacturing

Base, Sales Area and Its Competitors

Table 150. JahyShow Commercial Smoothie Blender Product Portfolios and Specifications

Table 151. JahyShow Commercial Smoothie Blender Sales (K Units), Revenue (\$

Million), Price (US\$/Unit) and Gross Margin (2018-2023)

Table 152. JahyShow Main Business

Table 153. JahyShow Latest Developments

Table 154. Hurom Basic Information, Commercial Smoothie Blender Manufacturing

Base, Sales Area and Its Competitors

Table 155. Hurom Commercial Smoothie Blender Product Portfolios and Specifications

Table 156. Hurom Commercial Smoothie Blender Sales (K Units), Revenue (\$ Million),

Price (US\$/Unit) and Gross Margin (2018-2023)

Table 157. Hurom Main Business

Table 158. Hurom Latest Developments

Table 159. Homgeek Basic Information, Commercial Smoothie Blender Manufacturing

Base, Sales Area and Its Competitors

Table 160. Homgeek Commercial Smoothie Blender Product Portfolios and

Specifications

Table 161. Homgeek Commercial Smoothie Blender Sales (K Units), Revenue (\$

Million), Price (US\$/Unit) and Gross Margin (2018-2023)

Table 162. Homgeek Main Business

Table 163. Homgeek Latest Developments

Table 164. Hamilton Beach Basic Information, Commercial Smoothie Blender

Manufacturing Base, Sales Area and Its Competitors



Table 165. Hamilton Beach Commercial Smoothie Blender Product Portfolios and Specifications

Table 166. Hamilton Beach Commercial Smoothie Blender Sales (K Units), Revenue (\$ Million), Price (US\$/Unit) and Gross Margin (2018-2023)

Table 167. Hamilton Beach Main Business

Table 168. Hamilton Beach Latest Developments

Table 169. GE Basic Information, Commercial Smoothie Blender Manufacturing Base,

Sales Area and Its Competitors

Table 170. GE Commercial Smoothie Blender Product Portfolios and Specifications

Table 171. GE Commercial Smoothie Blender Sales (K Units), Revenue (\$ Million),

Price (US\$/Unit) and Gross Margin (2018-2023)

Table 172. GE Main Business

Table 173. GE Latest Developments

Table 174. Changhong Meiling Basic Information, Commercial Smoothie Blender Manufacturing Base, Sales Area and Its Competitors

Table 175. Changhong Meiling Commercial Smoothie Blender Product Portfolios and Specifications

Table 176. Changhong Meiling Commercial Smoothie Blender Sales (K Units), Revenue (\$ Million), Price (US\$/Unit) and Gross Margin (2018-2023)

Table 177. Changhong Meiling Main Business

Table 178. Changhong Meiling Latest Developments

Table 179. Blendtec Basic Information, Commercial Smoothie Blender Manufacturing Base, Sales Area and Its Competitors

Table 180. Blendtec Commercial Smoothie Blender Product Portfolios and Specifications

Table 181. Blendtec Commercial Smoothie Blender Sales (K Units), Revenue (\$

Million), Price (US\$/Unit) and Gross Margin (2018-2023)

Table 182. Blendtec Main Business

Table 183. Blendtec Latest Developments

Table 184. BlendJet Basic Information, Commercial Smoothie Blender Manufacturing

Base, Sales Area and Its Competitors

Table 185. BlendJet Commercial Smoothie Blender Product Portfolios and Specifications

Table 186. BlendJet Commercial Smoothie Blender Sales (K Units), Revenue (\$

Million), Price (US\$/Unit) and Gross Margin (2018-2023)

Table 187. BlendJet Main Business

Table 188. BlendJet Latest Developments

Table 189. BLACK+DECKER Basic Information, Commercial Smoothie Blender

Manufacturing Base, Sales Area and Its Competitors



Table 190. BLACK+DECKER Commercial Smoothie Blender Product Portfolios and Specifications

Table 191. BLACK+DECKER Commercial Smoothie Blender Sales (K Units), Revenue

(\$ Million), Price (US\$/Unit) and Gross Margin (2018-2023)

Table 192. BLACK+DECKER Main Business

Table 193. BLACK+DECKER Latest Developments

Table 194. Beast Health Basic Information, Commercial Smoothie Blender

Manufacturing Base, Sales Area and Its Competitors

Table 195. Beast Health Commercial Smoothie Blender Product Portfolios and Specifications

Table 196. Beast Health Commercial Smoothie Blender Sales (K Units), Revenue (\$ Million), Price (US\$/Unit) and Gross Margin (2018-2023)

Table 197. Beast Health Main Business

Table 198. Beast Health Latest Developments

Table 199. Bear Basic Information, Commercial Smoothie Blender Manufacturing Base,

Sales Area and Its Competitors

Table 200. Bear Commercial Smoothie Blender Product Portfolios and Specifications

Table 201. Bear Commercial Smoothie Blender Sales (K Units), Revenue (\$ Million),

Price (US\$/Unit) and Gross Margin (2018-2023)

Table 202. Bear Main Business

Table 203. Bear Latest Developments

Table 204. AUX Basic Information, Commercial Smoothie Blender Manufacturing Base,

Sales Area and Its Competitors

Table 205. AUX Commercial Smoothie Blender Product Portfolios and Specifications

Table 206. AUX Commercial Smoothie Blender Sales (K Units), Revenue (\$ Million),

Price (US\$/Unit) and Gross Margin (2018-2023)

Table 207. AUX Main Business

Table 208. AUX Latest Developments



List Of Figures

LIST OF FIGURES

- Figure 1. Picture of Commercial Smoothie Blender
- Figure 2. Commercial Smoothie Blender Report Years Considered
- Figure 3. Research Objectives
- Figure 4. Research Methodology
- Figure 5. Research Process and Data Source
- Figure 6. Global Commercial Smoothie Blender Sales Growth Rate 2018-2029 (K Units)
- Figure 7. Global Commercial Smoothie Blender Revenue Growth Rate 2018-2029 (\$ Millions)
- Figure 8. Commercial Smoothie Blender Sales by Region (2018, 2022 & 2029) & (\$ Millions)
- Figure 9. Product Picture of Less than 1L
- Figure 10. Product Picture of 1L to 2L
- Figure 11. Product Picture of More than 2L
- Figure 12. Global Commercial Smoothie Blender Sales Market Share by Type in 2022
- Figure 13. Global Commercial Smoothie Blender Revenue Market Share by Type (2018-2023)
- Figure 14. Commercial Smoothie Blender Consumed in Online Sales
- Figure 15. Global Commercial Smoothie Blender Market: Online Sales (2018-2023) & (K Units)
- Figure 16. Commercial Smoothie Blender Consumed in Offline Sales
- Figure 17. Global Commercial Smoothie Blender Market: Offline Sales (2018-2023) & (K Units)
- Figure 18. Global Commercial Smoothie Blender Sales Market Share by Application (2022)
- Figure 19. Global Commercial Smoothie Blender Revenue Market Share by Application in 2022
- Figure 20. Commercial Smoothie Blender Sales Market by Company in 2022 (K Units)
- Figure 21. Global Commercial Smoothie Blender Sales Market Share by Company in 2022
- Figure 22. Commercial Smoothie Blender Revenue Market by Company in 2022 (\$ Million)
- Figure 23. Global Commercial Smoothie Blender Revenue Market Share by Company in 2022
- Figure 24. Global Commercial Smoothie Blender Sales Market Share by Geographic Region (2018-2023)



- Figure 25. Global Commercial Smoothie Blender Revenue Market Share by Geographic Region in 2022
- Figure 26. Americas Commercial Smoothie Blender Sales 2018-2023 (K Units)
- Figure 27. Americas Commercial Smoothie Blender Revenue 2018-2023 (\$ Millions)
- Figure 28. APAC Commercial Smoothie Blender Sales 2018-2023 (K Units)
- Figure 29. APAC Commercial Smoothie Blender Revenue 2018-2023 (\$ Millions)
- Figure 30. Europe Commercial Smoothie Blender Sales 2018-2023 (K Units)
- Figure 31. Europe Commercial Smoothie Blender Revenue 2018-2023 (\$ Millions)
- Figure 32. Middle East & Africa Commercial Smoothie Blender Sales 2018-2023 (K Units)
- Figure 33. Middle East & Africa Commercial Smoothie Blender Revenue 2018-2023 (\$ Millions)
- Figure 34. Americas Commercial Smoothie Blender Sales Market Share by Country in 2022
- Figure 35. Americas Commercial Smoothie Blender Revenue Market Share by Country in 2022
- Figure 36. Americas Commercial Smoothie Blender Sales Market Share by Type (2018-2023)
- Figure 37. Americas Commercial Smoothie Blender Sales Market Share by Application (2018-2023)
- Figure 38. United States Commercial Smoothie Blender Revenue Growth 2018-2023 (\$ Millions)
- Figure 39. Canada Commercial Smoothie Blender Revenue Growth 2018-2023 (\$ Millions)
- Figure 40. Mexico Commercial Smoothie Blender Revenue Growth 2018-2023 (\$ Millions)
- Figure 41. Brazil Commercial Smoothie Blender Revenue Growth 2018-2023 (\$ Millions)
- Figure 42. APAC Commercial Smoothie Blender Sales Market Share by Region in 2022
- Figure 43. APAC Commercial Smoothie Blender Revenue Market Share by Regions in 2022
- Figure 44. APAC Commercial Smoothie Blender Sales Market Share by Type (2018-2023)
- Figure 45. APAC Commercial Smoothie Blender Sales Market Share by Application (2018-2023)
- Figure 46. China Commercial Smoothie Blender Revenue Growth 2018-2023 (\$ Millions)
- Figure 47. Japan Commercial Smoothie Blender Revenue Growth 2018-2023 (\$ Millions)



- Figure 48. South Korea Commercial Smoothie Blender Revenue Growth 2018-2023 (\$ Millions)
- Figure 49. Southeast Asia Commercial Smoothie Blender Revenue Growth 2018-2023 (\$ Millions)
- Figure 50. India Commercial Smoothie Blender Revenue Growth 2018-2023 (\$ Millions)
- Figure 51. Australia Commercial Smoothie Blender Revenue Growth 2018-2023 (\$ Millions)
- Figure 52. China Taiwan Commercial Smoothie Blender Revenue Growth 2018-2023 (\$ Millions)
- Figure 53. Europe Commercial Smoothie Blender Sales Market Share by Country in 2022
- Figure 54. Europe Commercial Smoothie Blender Revenue Market Share by Country in 2022
- Figure 55. Europe Commercial Smoothie Blender Sales Market Share by Type (2018-2023)
- Figure 56. Europe Commercial Smoothie Blender Sales Market Share by Application (2018-2023)
- Figure 57. Germany Commercial Smoothie Blender Revenue Growth 2018-2023 (\$ Millions)
- Figure 58. France Commercial Smoothie Blender Revenue Growth 2018-2023 (\$ Millions)
- Figure 59. UK Commercial Smoothie Blender Revenue Growth 2018-2023 (\$ Millions)
- Figure 60. Italy Commercial Smoothie Blender Revenue Growth 2018-2023 (\$ Millions)
- Figure 61. Russia Commercial Smoothie Blender Revenue Growth 2018-2023 (\$ Millions)
- Figure 62. Middle East & Africa Commercial Smoothie Blender Sales Market Share by Country in 2022
- Figure 63. Middle East & Africa Commercial Smoothie Blender Revenue Market Share by Country in 2022
- Figure 64. Middle East & Africa Commercial Smoothie Blender Sales Market Share by Type (2018-2023)
- Figure 65. Middle East & Africa Commercial Smoothie Blender Sales Market Share by Application (2018-2023)
- Figure 66. Egypt Commercial Smoothie Blender Revenue Growth 2018-2023 (\$ Millions)
- Figure 67. South Africa Commercial Smoothie Blender Revenue Growth 2018-2023 (\$ Millions)
- Figure 68. Israel Commercial Smoothie Blender Revenue Growth 2018-2023 (\$ Millions)



Figure 69. Turkey Commercial Smoothie Blender Revenue Growth 2018-2023 (\$ Millions)

Figure 70. GCC Country Commercial Smoothie Blender Revenue Growth 2018-2023 (\$ Millions)

Figure 71. Manufacturing Cost Structure Analysis of Commercial Smoothie Blender in 2022

Figure 72. Manufacturing Process Analysis of Commercial Smoothie Blender

Figure 73. Industry Chain Structure of Commercial Smoothie Blender

Figure 74. Channels of Distribution

Figure 75. Global Commercial Smoothie Blender Sales Market Forecast by Region (2024-2029)

Figure 76. Global Commercial Smoothie Blender Revenue Market Share Forecast by Region (2024-2029)

Figure 77. Global Commercial Smoothie Blender Sales Market Share Forecast by Type (2024-2029)

Figure 78. Global Commercial Smoothie Blender Revenue Market Share Forecast by Type (2024-2029)

Figure 79. Global Commercial Smoothie Blender Sales Market Share Forecast by Application (2024-2029)

Figure 80. Global Commercial Smoothie Blender Revenue Market Share Forecast by Application (2024-2029)



I would like to order

Product name: Global Commercial Smoothie Blender Market Growth 2023-2029

Product link: https://marketpublishers.com/r/G66E62B52859EN.html

Price: US\$ 3,660.00 (Single User License / Electronic Delivery)

If you want to order Corporate License or Hard Copy, please, contact our Customer

Service:

info@marketpublishers.com

Payment

To pay by Credit Card (Visa, MasterCard, American Express, PayPal), please, click button on product page https://marketpublishers.com/r/G66E62B52859EN.html

To pay by Wire Transfer, please, fill in your contact details in the form below:

First name:	
Last name:	
Email:	
Company:	
Address:	
City:	
Zip code:	
Country:	
Tel:	
Fax:	
Your message:	
	**All fields are required
	Custumer signature

Please, note that by ordering from marketpublishers.com you are agreeing to our Terms & Conditions at https://marketpublishers.com/docs/terms.html

To place an order via fax simply print this form, fill in the information below and fax the completed form to +44 20 7900 3970