

# Global Commercial Fitness Equipment Belt Drive Market Growth 2024-2030

https://marketpublishers.com/r/GA67BCAA6450EN.html

Date: November 2024

Pages: 109

Price: US\$ 3,660.00 (Single User License)

ID: GA67BCAA6450EN

# **Abstracts**

The report requires updating with new data and is sent in 48 hours after order is placed.

A belt drive in commercial fitness equipment refers to the use of a belt, typically made of durable rubber or similar materials, to transmit power between components of the equipment, such as from the flywheel to the pedals or motor to the running belt. Belt drives are commonly found in various types of fitness machines, including treadmills, stationary bikes, elliptical trainers, and rowers.

The global Commercial Fitness Equipment Belt Drive market size is projected to grow from US\$ million in 2024 to US\$ million in 2030; it is expected to grow at a CAGR of %from 2024 to 2030.

LP Information, Inc. (LPI) 'newest research report, the "Commercial Fitness Equipment Belt Drive Industry Forecast" looks at past sales and reviews total world Commercial Fitness Equipment Belt Drive sales in 2023, providing a comprehensive analysis by region and market sector of projected Commercial Fitness Equipment Belt Drive sales for 2024 through 2030. With Commercial Fitness Equipment Belt Drive sales broken down by region, market sector and sub-sector, this report provides a detailed analysis in US\$ millions of the world Commercial Fitness Equipment Belt Drive industry.

This Insight Report provides a comprehensive analysis of the global Commercial Fitness Equipment Belt Drive landscape and highlights key trends related to product segmentation, company formation, revenue, and market share, latest development, and M&A activity. This report also analyzes the strategies of leading global companies with a focus on Commercial Fitness Equipment Belt Drive portfolios and capabilities, market entry strategies, market positions, and geographic footprints, to better understand these



firms' unique position in an accelerating global Commercial Fitness Equipment Belt Drive market.

This Insight Report evaluates the key market trends, drivers, and affecting factors shaping the global outlook for Commercial Fitness Equipment Belt Drive and breaks down the forecast by Type, by Application, geography, and market size to highlight emerging pockets of opportunity. With a transparent methodology based on hundreds of bottom-up qualitative and quantitative market inputs, this study forecast offers a highly nuanced view of the current state and future trajectory in the global Commercial Fitness Equipment Belt Drive.

United States market for Commercial Fitness Equipment Belt Drive is estimated to increase from US\$ million in 2023 to US\$ million by 2030, at a CAGR of % from 2024 through 2030.

China market for Commercial Fitness Equipment Belt Drive is estimated to increase from US\$ million in 2023 to US\$ million by 2030, at a CAGR of % from 2024 through 2030.

Europe market for Commercial Fitness Equipment Belt Drive is estimated to increase from US\$ million in 2023 to US\$ million by 2030, at a CAGR of % from 2024 through 2030.

Global key Commercial Fitness Equipment Belt Drive players cover ContiTech AG, Gates, Ammega Group (Megadyne and Ammeraal), Forbo Movement Systems, Yongli Belting, etc. In terms of revenue, the global two largest companies occupied for a share nearly

% in 2023.

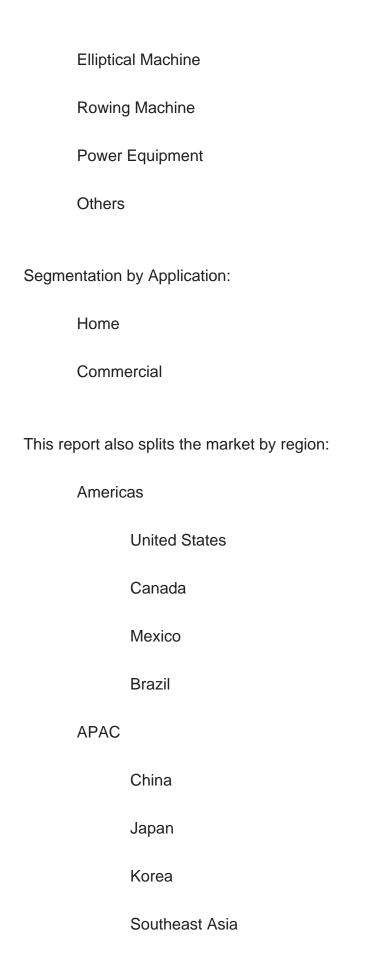
This report presents a comprehensive overview, market shares, and growth opportunities of Commercial Fitness Equipment Belt Drive market by product type, application, key manufacturers and key regions and countries.

Segmentation by Type:

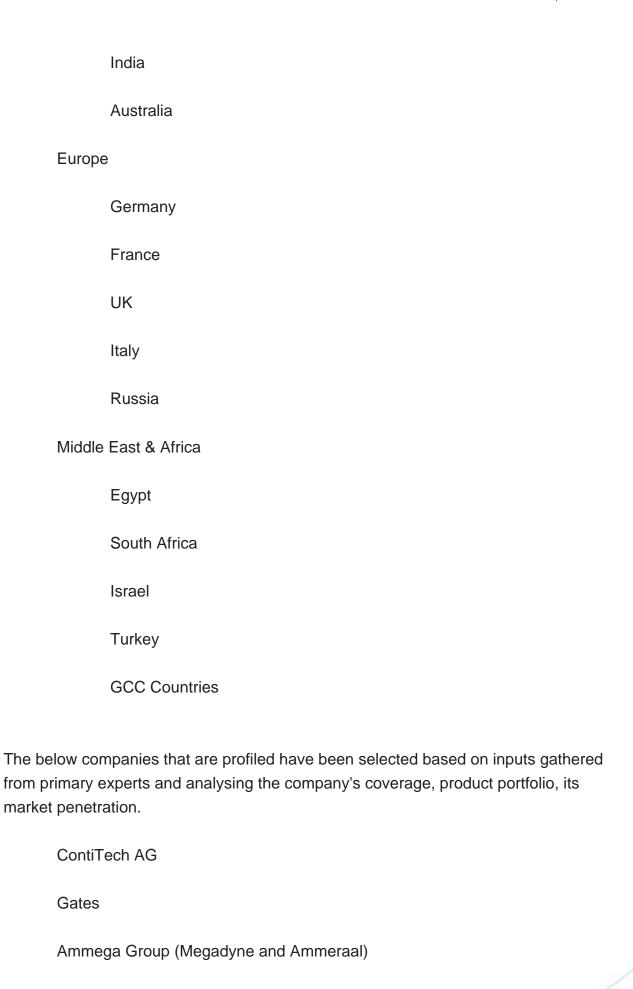
Treadmill

**Exercise Bike** 

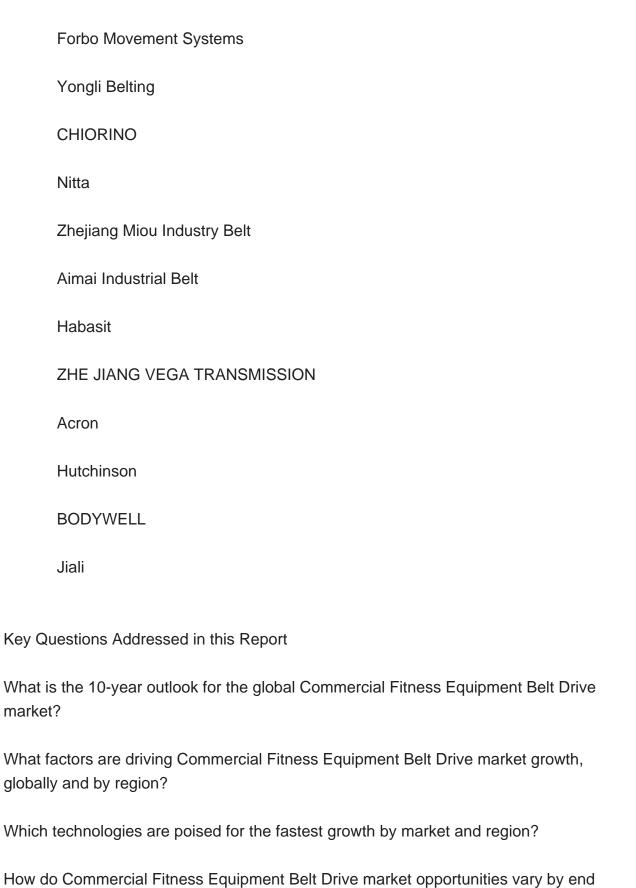












How does Commercial Fitness Equipment Belt Drive break out by Type, by Application?

market size?



# **Contents**

#### 1 SCOPE OF THE REPORT

- 1.1 Market Introduction
- 1.2 Years Considered
- 1.3 Research Objectives
- 1.4 Market Research Methodology
- 1.5 Research Process and Data Source
- 1.6 Economic Indicators
- 1.7 Currency Considered
- 1.8 Market Estimation Caveats

#### **2 EXECUTIVE SUMMARY**

- 2.1 World Market Overview
  - 2.1.1 Global Commercial Fitness Equipment Belt Drive Annual Sales 2019-2030
- 2.1.2 World Current & Future Analysis for Commercial Fitness Equipment Belt Drive by Geographic Region, 2019, 2023 & 2030
- 2.1.3 World Current & Future Analysis for Commercial Fitness Equipment Belt Drive by Country/Region, 2019, 2023 & 2030
- 2.2 Commercial Fitness Equipment Belt Drive Segment by Type
  - 2.2.1 Treadmill
  - 2.2.2 Exercise Bike
  - 2.2.3 Elliptical Machine
  - 2.2.4 Rowing Machine
  - 2.2.5 Power Equipment
  - 2.2.6 Others
- 2.3 Commercial Fitness Equipment Belt Drive Sales by Type
- 2.3.1 Global Commercial Fitness Equipment Belt Drive Sales Market Share by Type (2019-2024)
- 2.3.2 Global Commercial Fitness Equipment Belt Drive Revenue and Market Share by Type (2019-2024)
- 2.3.3 Global Commercial Fitness Equipment Belt Drive Sale Price by Type (2019-2024)
- 2.4 Commercial Fitness Equipment Belt Drive Segment by Application
  - 2.4.1 Home
  - 2.4.2 Commercial
- 2.5 Commercial Fitness Equipment Belt Drive Sales by Application



- 2.5.1 Global Commercial Fitness Equipment Belt Drive Sale Market Share by Application (2019-2024)
- 2.5.2 Global Commercial Fitness Equipment Belt Drive Revenue and Market Share by Application (2019-2024)
- 2.5.3 Global Commercial Fitness Equipment Belt Drive Sale Price by Application (2019-2024)

#### **3 GLOBAL BY COMPANY**

- 3.1 Global Commercial Fitness Equipment Belt Drive Breakdown Data by Company
- 3.1.1 Global Commercial Fitness Equipment Belt Drive Annual Sales by Company (2019-2024)
- 3.1.2 Global Commercial Fitness Equipment Belt Drive Sales Market Share by Company (2019-2024)
- 3.2 Global Commercial Fitness Equipment Belt Drive Annual Revenue by Company (2019-2024)
- 3.2.1 Global Commercial Fitness Equipment Belt Drive Revenue by Company (2019-2024)
- 3.2.2 Global Commercial Fitness Equipment Belt Drive Revenue Market Share by Company (2019-2024)
- 3.3 Global Commercial Fitness Equipment Belt Drive Sale Price by Company
- 3.4 Key Manufacturers Commercial Fitness Equipment Belt Drive Producing Area Distribution, Sales Area, Product Type
- 3.4.1 Key Manufacturers Commercial Fitness Equipment Belt Drive Product Location Distribution
- 3.4.2 Players Commercial Fitness Equipment Belt Drive Products Offered
- 3.5 Market Concentration Rate Analysis
  - 3.5.1 Competition Landscape Analysis
  - 3.5.2 Concentration Ratio (CR3, CR5 and CR10) & (2019-2024)
- 3.6 New Products and Potential Entrants
- 3.7 Market M&A Activity & Strategy

# 4 WORLD HISTORIC REVIEW FOR COMMERCIAL FITNESS EQUIPMENT BELT DRIVE BY GEOGRAPHIC REGION

- 4.1 World Historic Commercial Fitness Equipment Belt Drive Market Size by Geographic Region (2019-2024)
- 4.1.1 Global Commercial Fitness Equipment Belt Drive Annual Sales by Geographic Region (2019-2024)



- 4.1.2 Global Commercial Fitness Equipment Belt Drive Annual Revenue by Geographic Region (2019-2024)
- 4.2 World Historic Commercial Fitness Equipment Belt Drive Market Size by Country/Region (2019-2024)
- 4.2.1 Global Commercial Fitness Equipment Belt Drive Annual Sales by Country/Region (2019-2024)
- 4.2.2 Global Commercial Fitness Equipment Belt Drive Annual Revenue by Country/Region (2019-2024)
- 4.3 Americas Commercial Fitness Equipment Belt Drive Sales Growth
- 4.4 APAC Commercial Fitness Equipment Belt Drive Sales Growth
- 4.5 Europe Commercial Fitness Equipment Belt Drive Sales Growth
- 4.6 Middle East & Africa Commercial Fitness Equipment Belt Drive Sales Growth

#### **5 AMERICAS**

- 5.1 Americas Commercial Fitness Equipment Belt Drive Sales by Country
- 5.1.1 Americas Commercial Fitness Equipment Belt Drive Sales by Country (2019-2024)
- 5.1.2 Americas Commercial Fitness Equipment Belt Drive Revenue by Country (2019-2024)
- 5.2 Americas Commercial Fitness Equipment Belt Drive Sales by Type (2019-2024)
- 5.3 Americas Commercial Fitness Equipment Belt Drive Sales by Application (2019-2024)
- 5.4 United States
- 5.5 Canada
- 5.6 Mexico
- 5.7 Brazil

#### 6 APAC

- 6.1 APAC Commercial Fitness Equipment Belt Drive Sales by Region
  - 6.1.1 APAC Commercial Fitness Equipment Belt Drive Sales by Region (2019-2024)
- 6.1.2 APAC Commercial Fitness Equipment Belt Drive Revenue by Region (2019-2024)
- 6.2 APAC Commercial Fitness Equipment Belt Drive Sales by Type (2019-2024)
- 6.3 APAC Commercial Fitness Equipment Belt Drive Sales by Application (2019-2024)
- 6.4 China
- 6.5 Japan
- 6.6 South Korea



- 6.7 Southeast Asia
- 6.8 India
- 6.9 Australia
- 6.10 China Taiwan

#### **7 EUROPE**

- 7.1 Europe Commercial Fitness Equipment Belt Drive by Country
  - 7.1.1 Europe Commercial Fitness Equipment Belt Drive Sales by Country (2019-2024)
- 7.1.2 Europe Commercial Fitness Equipment Belt Drive Revenue by Country (2019-2024)
- 7.2 Europe Commercial Fitness Equipment Belt Drive Sales by Type (2019-2024)
- 7.3 Europe Commercial Fitness Equipment Belt Drive Sales by Application (2019-2024)
- 7.4 Germany
- 7.5 France
- 7.6 UK
- 7.7 Italy
- 7.8 Russia

#### **8 MIDDLE EAST & AFRICA**

- 8.1 Middle East & Africa Commercial Fitness Equipment Belt Drive by Country
- 8.1.1 Middle East & Africa Commercial Fitness Equipment Belt Drive Sales by Country (2019-2024)
- 8.1.2 Middle East & Africa Commercial Fitness Equipment Belt Drive Revenue by Country (2019-2024)
- 8.2 Middle East & Africa Commercial Fitness Equipment Belt Drive Sales by Type (2019-2024)
- 8.3 Middle East & Africa Commercial Fitness Equipment Belt Drive Sales by Application (2019-2024)
- 8.4 Egypt
- 8.5 South Africa
- 8.6 Israel
- 8.7 Turkey
- 8.8 GCC Countries

# 9 MARKET DRIVERS, CHALLENGES AND TRENDS

9.1 Market Drivers & Growth Opportunities



- 9.2 Market Challenges & Risks
- 9.3 Industry Trends

#### 10 MANUFACTURING COST STRUCTURE ANALYSIS

- 10.1 Raw Material and Suppliers
- 10.2 Manufacturing Cost Structure Analysis of Commercial Fitness Equipment Belt Drive
- 10.3 Manufacturing Process Analysis of Commercial Fitness Equipment Belt Drive
- 10.4 Industry Chain Structure of Commercial Fitness Equipment Belt Drive

# 11 MARKETING, DISTRIBUTORS AND CUSTOMER

- 11.1 Sales Channel
  - 11.1.1 Direct Channels
  - 11.1.2 Indirect Channels
- 11.2 Commercial Fitness Equipment Belt Drive Distributors
- 11.3 Commercial Fitness Equipment Belt Drive Customer

# 12 WORLD FORECAST REVIEW FOR COMMERCIAL FITNESS EQUIPMENT BELT DRIVE BY GEOGRAPHIC REGION

- 12.1 Global Commercial Fitness Equipment Belt Drive Market Size Forecast by Region 12.1.1 Global Commercial Fitness Equipment Belt Drive Forecast by Region (2025-2030)
- 12.1.2 Global Commercial Fitness Equipment Belt Drive Annual Revenue Forecast by Region (2025-2030)
- 12.2 Americas Forecast by Country (2025-2030)
- 12.3 APAC Forecast by Region (2025-2030)
- 12.4 Europe Forecast by Country (2025-2030)
- 12.5 Middle East & Africa Forecast by Country (2025-2030)
- 12.6 Global Commercial Fitness Equipment Belt Drive Forecast by Type (2025-2030)
- 12.7 Global Commercial Fitness Equipment Belt Drive Forecast by Application (2025-2030)

#### 13 KEY PLAYERS ANALYSIS

- 13.1 ContiTech AG
  - 13.1.1 ContiTech AG Company Information



- 13.1.2 ContiTech AG Commercial Fitness Equipment Belt Drive Product Portfolios and Specifications
- 13.1.3 ContiTech AG Commercial Fitness Equipment Belt Drive Sales, Revenue, Price and Gross Margin (2019-2024)
  - 13.1.4 ContiTech AG Main Business Overview
  - 13.1.5 ContiTech AG Latest Developments
- 13.2 Gates
- 13.2.1 Gates Company Information
- 13.2.2 Gates Commercial Fitness Equipment Belt Drive Product Portfolios and Specifications
- 13.2.3 Gates Commercial Fitness Equipment Belt Drive Sales, Revenue, Price and Gross Margin (2019-2024)
  - 13.2.4 Gates Main Business Overview
  - 13.2.5 Gates Latest Developments
- 13.3 Ammega Group (Megadyne and Ammeraal)
- 13.3.1 Ammega Group (Megadyne and Ammeraal) Company Information
- 13.3.2 Ammega Group (Megadyne and Ammeraal) Commercial Fitness Equipment Belt Drive Product Portfolios and Specifications
- 13.3.3 Ammega Group (Megadyne and Ammeraal) Commercial Fitness Equipment Belt Drive Sales, Revenue, Price and Gross Margin (2019-2024)
  - 13.3.4 Ammega Group (Megadyne and Ammeraal) Main Business Overview
  - 13.3.5 Ammega Group (Megadyne and Ammeraal) Latest Developments
- 13.4 Forbo Movement Systems
  - 13.4.1 Forbo Movement Systems Company Information
- 13.4.2 Forbo Movement Systems Commercial Fitness Equipment Belt Drive Product Portfolios and Specifications
- 13.4.3 Forbo Movement Systems Commercial Fitness Equipment Belt Drive Sales, Revenue, Price and Gross Margin (2019-2024)
  - 13.4.4 Forbo Movement Systems Main Business Overview
  - 13.4.5 Forbo Movement Systems Latest Developments
- 13.5 Yongli Belting
  - 13.5.1 Yongli Belting Company Information
- 13.5.2 Yongli Belting Commercial Fitness Equipment Belt Drive Product Portfolios and Specifications
- 13.5.3 Yongli Belting Commercial Fitness Equipment Belt Drive Sales, Revenue, Price and Gross Margin (2019-2024)
  - 13.5.4 Yongli Belting Main Business Overview
  - 13.5.5 Yongli Belting Latest Developments
- 13.6 CHIORINO



- 13.6.1 CHIORINO Company Information
- 13.6.2 CHIORINO Commercial Fitness Equipment Belt Drive Product Portfolios and Specifications
- 13.6.3 CHIORINO Commercial Fitness Equipment Belt Drive Sales, Revenue, Price and Gross Margin (2019-2024)
  - 13.6.4 CHIORINO Main Business Overview
  - 13.6.5 CHIORINO Latest Developments
- 13.7 Nitta
  - 13.7.1 Nitta Company Information
- 13.7.2 Nitta Commercial Fitness Equipment Belt Drive Product Portfolios and Specifications
- 13.7.3 Nitta Commercial Fitness Equipment Belt Drive Sales, Revenue, Price and Gross Margin (2019-2024)
  - 13.7.4 Nitta Main Business Overview
  - 13.7.5 Nitta Latest Developments
- 13.8 Zhejiang Miou Industry Belt
  - 13.8.1 Zhejiang Miou Industry Belt Company Information
- 13.8.2 Zhejiang Miou Industry Belt Commercial Fitness Equipment Belt Drive Product Portfolios and Specifications
- 13.8.3 Zhejiang Miou Industry Belt Commercial Fitness Equipment Belt Drive Sales, Revenue, Price and Gross Margin (2019-2024)
  - 13.8.4 Zhejiang Miou Industry Belt Main Business Overview
  - 13.8.5 Zhejiang Miou Industry Belt Latest Developments
- 13.9 Aimai Industrial Belt
  - 13.9.1 Aimai Industrial Belt Company Information
- 13.9.2 Aimai Industrial Belt Commercial Fitness Equipment Belt Drive Product Portfolios and Specifications
- 13.9.3 Aimai Industrial Belt Commercial Fitness Equipment Belt Drive Sales, Revenue, Price and Gross Margin (2019-2024)
  - 13.9.4 Aimai Industrial Belt Main Business Overview
  - 13.9.5 Aimai Industrial Belt Latest Developments
- 13.10 Habasit
  - 13.10.1 Habasit Company Information
- 13.10.2 Habasit Commercial Fitness Equipment Belt Drive Product Portfolios and Specifications
- 13.10.3 Habasit Commercial Fitness Equipment Belt Drive Sales, Revenue, Price and Gross Margin (2019-2024)
  - 13.10.4 Habasit Main Business Overview
  - 13.10.5 Habasit Latest Developments



- 13.11 ZHE JIANG VEGA TRANSMISSION
  - 13.11.1 ZHE JIANG VEGA TRANSMISSION Company Information
- 13.11.2 ZHE JIANG VEGA TRANSMISSION Commercial Fitness Equipment Belt Drive Product Portfolios and Specifications
- 13.11.3 ZHE JIANG VEGA TRANSMISSION Commercial Fitness Equipment Belt Drive Sales, Revenue, Price and Gross Margin (2019-2024)
  - 13.11.4 ZHE JIANG VEGA TRANSMISSION Main Business Overview
  - 13.11.5 ZHE JIANG VEGA TRANSMISSION Latest Developments
- 13.12 Acron
  - 13.12.1 Acron Company Information
- 13.12.2 Acron Commercial Fitness Equipment Belt Drive Product Portfolios and Specifications
- 13.12.3 Acron Commercial Fitness Equipment Belt Drive Sales, Revenue, Price and Gross Margin (2019-2024)
  - 13.12.4 Acron Main Business Overview
  - 13.12.5 Acron Latest Developments
- 13.13 Hutchinson
  - 13.13.1 Hutchinson Company Information
- 13.13.2 Hutchinson Commercial Fitness Equipment Belt Drive Product Portfolios and Specifications
- 13.13.3 Hutchinson Commercial Fitness Equipment Belt Drive Sales, Revenue, Price and Gross Margin (2019-2024)
  - 13.13.4 Hutchinson Main Business Overview
  - 13.13.5 Hutchinson Latest Developments
- 13.14 BODYWELL
  - 13.14.1 BODYWELL Company Information
- 13.14.2 BODYWELL Commercial Fitness Equipment Belt Drive Product Portfolios and Specifications
- 13.14.3 BODYWELL Commercial Fitness Equipment Belt Drive Sales, Revenue, Price and Gross Margin (2019-2024)
  - 13.14.4 BODYWELL Main Business Overview
  - 13.14.5 BODYWELL Latest Developments
- 13.15 Jiali
  - 13.15.1 Jiali Company Information
- 13.15.2 Jiali Commercial Fitness Equipment Belt Drive Product Portfolios and Specifications
- 13.15.3 Jiali Commercial Fitness Equipment Belt Drive Sales, Revenue, Price and Gross Margin (2019-2024)
  - 13.15.4 Jiali Main Business Overview



### 13.15.5 Jiali Latest Developments

#### 14 RESEARCH FINDINGS AND CONCLUSION

#### LIST OFTABLES

Table 1. CommercialFitness Equipment Belt Drive Annual Sales CAGR by Geographic Region (2019, 2023 & 2030) & (\$ millions)

Table 2. CommercialFitness Equipment Belt Drive Annual Sales CAGR by

Country/Region (2019, 2023 & 2030) & (\$ millions)

Table 3. Major Players of Treadmill

Table 4. Major Players of Exercise Bike

Table 5. Major Players of Elliptical Machine

Table 6. Major Players of Rowing Machine

Table 7. Major Players of Power Equipment

Table 8. Major Players of Others

Table 9. Global CommercialFitness Equipment Belt Drive Sales byType (2019-2024) & (K Units)

Table 10. Global CommercialFitness Equipment Belt Drive Sales Market Share byType (2019-2024)

Table 11. Global CommercialFitness Equipment Belt Drive Revenue byType (2019-2024) & (\$ million)

Table 12. Global CommercialFitness Equipment Belt Drive Revenue Market Share byType (2019-2024)

Table 13. Global CommercialFitness Equipment Belt Drive Sale Price byType (2019-2024) & (US\$/Unit)

Table 14. Global CommercialFitness Equipment Belt Drive Sale by Application (2019-2024) & (K Units)

Table 15. Global CommercialFitness Equipment Belt Drive Sale Market Share by Application (2019-2024)

Table 16. Global CommercialFitness Equipment Belt Drive Revenue by Application (2019-2024) & (\$ million)

Table 17. Global CommercialFitness Equipment Belt Drive Revenue Market Share by Application (2019-2024)

Table 18. Global CommercialFitness Equipment Belt Drive Sale Price by Application (2019-2024) & (US\$/Unit)

Table 19. Global CommercialFitness Equipment Belt Drive Sales by Company (2019-2024) & (K Units)



- Table 20. Global CommercialFitness Equipment Belt Drive Sales Market Share by Company (2019-2024)
- Table 21. Global CommercialFitness Equipment Belt Drive Revenue by Company (2019-2024) & (\$ millions)
- Table 22. Global CommercialFitness Equipment Belt Drive Revenue Market Share by Company (2019-2024)
- Table 23. Global CommercialFitness Equipment Belt Drive Sale Price by Company (2019-2024) & (US\$/Unit)
- Table 24. Key Manufacturers CommercialFitness Equipment Belt Drive Producing Area Distribution and Sales Area
- Table 25. Players CommercialFitness Equipment Belt Drive Products Offered
- Table 26. CommercialFitness Equipment Belt Drive Concentration Ratio (CR3, CR5 and CR10) & (2019-2024)
- Table 27. New Products and Potential Entrants
- Table 28. Market M&A Activity & Strategy
- Table 29. Global CommercialFitness Equipment Belt Drive Sales by Geographic Region (2019-2024) & (K Units)
- Table 30. Global CommercialFitness Equipment Belt Drive Sales Market Share Geographic Region (2019-2024)
- Table 31. Global CommercialFitness Equipment Belt Drive Revenue by Geographic Region (2019-2024) & (\$ millions)
- Table 32. Global CommercialFitness Equipment Belt Drive Revenue Market Share by Geographic Region (2019-2024)
- Table 33. Global CommercialFitness Equipment Belt Drive Sales by Country/Region (2019-2024) & (K Units)
- Table 34. Global CommercialFitness Equipment Belt Drive Sales Market Share by Country/Region (2019-2024)
- Table 35. Global CommercialFitness Equipment Belt Drive Revenue by Country/Region (2019-2024) & (\$ millions)
- Table 36. Global CommercialFitness Equipment Belt Drive Revenue Market Share by Country/Region (2019-2024)
- Table 37. Americas CommercialFitness Equipment Belt Drive Sales by Country (2019-2024) & (K Units)
- Table 38. Americas CommercialFitness Equipment Belt Drive Sales Market Share by Country (2019-2024)
- Table 39. Americas CommercialFitness Equipment Belt Drive Revenue by Country (2019-2024) & (\$ millions)
- Table 40. Americas CommercialFitness Equipment Belt Drive Sales byType (2019-2024) & (K Units)



Table 41. Americas CommercialFitness Equipment Belt Drive Sales by Application (2019-2024) & (K Units)

Table 42. APAC CommercialFitness Equipment Belt Drive Sales by Region (2019-2024) & (K Units)

Table 43. APAC CommercialFitness Equipment Belt Drive Sales Market Share by Region (2019-2024)

Table 44. APAC CommercialFitness Equipment Belt Drive Revenue by Region (2019-2024) & (\$ millions)

Table 45. APAC CommercialFitness Equipment Belt Drive Sales byType (2019-2024) & (K Units)

Table 46. APAC CommercialFitness Equipment Belt Drive Sales by Application (2019-2024) & (K Units)

Table 47. Europe CommercialFitness Equipment Belt Drive Sales by Country (2019-2024) & (K Units)

Table 48. Europe CommercialFitness Equipment Belt Drive Revenue by Country (2019-2024) & (\$ millions)

Table 49. Europe CommercialFitness Equipment Belt Drive Sales byType (2019-2024) & (K Units)

Table 50. Europe CommercialFitness Equipment Belt Drive Sales by Application (2019-2024) & (K Units)

Table 51. Middle East & Africa CommercialFitness Equipment Belt Drive Sales by Country (2019-2024) & (K Units)

Table 52. Middle East & Africa CommercialFitness Equipment Belt Drive Revenue Market Share by Country (2019-2024)

Table 53. Middle East & Africa CommercialFitness Equipment Belt Drive Sales byType (2019-2024) & (K Units)

Table 54. Middle East & Africa CommercialFitness Equipment Belt Drive Sales by Application (2019-2024) & (K Units)

Table 55. Key Market Drivers & Growth Opportunities of CommercialFitness Equipment Belt Drive

Table 56. Key Market Challenges & Risks of CommercialFitness Equipment Belt Drive

Table 57. Key IndustryTrends of CommercialFitness Equipment Belt Drive

Table 58. CommercialFitness Equipment Belt Drive Raw Material

Table 59. Key Suppliers of Raw Materials

Table 60. CommercialFitness Equipment Belt Drive Distributors List

Table 61. CommercialFitness Equipment Belt Drive Customer List

Table 62. Global CommercialFitness Equipment Belt Drive SalesForecast by Region (2025-2030) & (K Units)

Table 63. Global CommercialFitness Equipment Belt Drive RevenueForecast by Region



(2025-2030) & (\$ millions)

Table 64. Americas CommercialFitness Equipment Belt Drive SalesForecast by Country (2025-2030) & (K Units)

Table 65. Americas CommercialFitness Equipment Belt Drive Annual RevenueForecast by Country (2025-2030) & (\$ millions)

Table 66. APAC CommercialFitness Equipment Belt Drive SalesForecast by Region (2025-2030) & (K Units)

Table 67. APAC CommercialFitness Equipment Belt Drive Annual RevenueForecast by Region (2025-2030) & (\$ millions)

Table 68. Europe CommercialFitness Equipment Belt Drive SalesForecast by Country (2025-2030) & (K Units)

Table 69. Europe CommercialFitness Equipment Belt Drive RevenueForecast by Country (2025-2030) & (\$ millions)

Table 70. Middle East & Africa CommercialFitness Equipment Belt Drive SalesForecast by Country (2025-2030) & (K Units)

Table 71. Middle East & Africa CommercialFitness Equipment Belt Drive RevenueForecast by Country (2025-2030) & (\$ millions)

Table 72. Global CommercialFitness Equipment Belt Drive SalesForecast byType (2025-2030) & (K Units)

Table 73. Global CommercialFitness Equipment Belt Drive RevenueForecast byType (2025-2030) & (\$ millions)

Table 74. Global CommercialFitness Equipment Belt Drive SalesForecast by Application (2025-2030) & (K Units)

Table 75. Global CommercialFitness Equipment Belt Drive RevenueForecast by Application (2025-2030) & (\$ millions)

Table 76. ContiTech AG Basic Information, CommercialFitness Equipment Belt Drive Manufacturing Base, Sales Area and Its Competitors

Table 77. ContiTech AG CommercialFitness Equipment Belt Drive Product Portfolios and Specifications

Table 78. ContiTech AG CommercialFitness Equipment Belt Drive Sales (K Units),

Revenue (\$ Million), Price (US\$/Unit) and Gross Margin (2019-2024)

Table 79. ContiTech AG Main Business

Table 80. ContiTech AG Latest Developments

Table 81. Gates Basic Information, CommercialFitness Equipment Belt Drive Manufacturing Base, Sales Area and Its Competitors

Table 82. Gates CommercialFitness Equipment Belt Drive Product Portfolios and Specifications

Table 83. Gates CommercialFitness Equipment Belt Drive Sales (K Units), Revenue (\$ Million), Price (US\$/Unit) and Gross Margin (2019-2024)



Table 84. Gates Main Business

Table 85. Gates Latest Developments

Table 86. Ammega Group (Megadyne and Ammeraal) Basic Information,

CommercialFitness Equipment Belt Drive Manufacturing Base, Sales Area and Its Competitors

Table 87. Ammega Group (Megadyne and Ammeraal) CommercialFitness Equipment Belt Drive Product Portfolios and Specifications

Table 88. Ammega Group (Megadyne and Ammeraal) CommercialFitness Equipment Belt Drive Sales (K Units), Revenue (\$ Million), Price (US\$/Unit) and Gross Margin (2019-2024)

Table 89. Ammega Group (Megadyne and Ammeraal) Main Business

Table 90. Ammega Group (Megadyne and Ammeraal) Latest Developments

Table 91.Forbo Movement Systems Basic Information, CommercialFitness Equipment Belt Drive Manufacturing Base, Sales Area and Its Competitors

Table 92.Forbo Movement Systems CommercialFitness Equipment Belt Drive Product Portfolios and Specifications

Table 93.Forbo Movement Systems CommercialFitness Equipment Belt Drive Sales (K Units), Revenue (\$ Million), Price (US\$/Unit) and Gross Margin (2019-2024)

Table 94. Forbo Movement Systems Main Business

Table 95. Forbo Movement Systems Latest Developments

Table 96. Yongli Belting Basic Information, CommercialFitness Equipment Belt Drive Manufacturing Base, Sales Area and Its Competitors

Table 97. Yongli Belting CommercialFitness Equipment Belt Drive Product Portfolios and Specifications

Table 98. Yongli Belting CommercialFitness Equipment Belt Drive Sales (K Units),

Revenue (\$ Million), Price (US\$/Unit) and Gross Margin (2019-2024)

Table 99. Yongli Belting Main Business

Table 100. Yongli Belting Latest Developments

Table 101. CHIORINO Basic Information, CommercialFitness Equipment Belt Drive Manufacturing Base, Sales Area and Its Competitors

Table 102. CHIORINO CommercialFitness Equipment Belt Drive Product Portfolios and Specifications

Table 103. CHIORINO CommercialFitness Equipment Belt Drive Sales (K Units),

Revenue (\$ Million), Price (US\$/Unit) and Gross Margin (2019-2024)

Table 104. CHIORINO Main Business

Table 105. CHIORINO Latest Developments

Table 106. Nitta Basic Information, CommercialFitness Equipment Belt Drive

Manufacturing Base, Sales Area and Its Competitors

Table 107. Nitta CommercialFitness Equipment Belt Drive Product Portfolios and



## Specifications

Table 108. Nitta CommercialFitness Equipment Belt Drive Sales (K Units), Revenue (\$ Million), Price (US\$/Unit) and Gross Margin (2019-2024)

Table 109. Nitta Main Business

Table 110. Nitta Latest Developments

Table 111. Zhejiang Miou Industry Belt Basic Information, CommercialFitness

Equipment Belt Drive Manufacturing Base, Sales Area and Its Competitors

Table 112. Zhejiang Miou Industry Belt CommercialFitness Equipment Belt Drive Product Portfolios and Specifications

Table 113. Zhejiang Miou Industry Belt CommercialFitness Equipment Belt Drive Sales (K Units), Revenue (\$ Million), Price (US\$/Unit) and Gross Margin (2019-2024)

Table 114. Zhejiang Miou Industry Belt Main Business

Table 115. Zhejiang Miou Industry Belt Latest Developments

Table 116. Aimai Industrial Belt Basic Information, CommercialFitness Equipment Belt Drive Manufacturing Base, Sales Area and Its Competitors

Table 117. Aimai Industrial Belt CommercialFitness Equipment Belt Drive Product Portfolios and Specifications

Table 118. Aimai Industrial Belt CommercialFitness Equipment Belt Drive Sales (K Units), Revenue (\$ Million), Price (US\$/Unit) and Gross Margin (2019-2024)

Table 119. Aimai Industrial Belt Main Business

Table 120. Aimai Industrial Belt Latest Developments

Table 121. Habasit Basic Information, CommercialFitness Equipment Belt Drive Manufacturing Base, Sales Area and Its Competitors

Table 122. Habasit CommercialFitness Equipment Belt Drive Product Portfolios and Specifications

Table 123. Habasit CommercialFitness Equipment Belt Drive Sales (K Units), Revenue (\$ Million), Price (US\$/Unit) and Gross Margin (2019-2024)

Table 124. Habasit Main Business

Table 125. Habasit Latest Developments

Table 126. ZHE JIANG VEGATRANSMISSION Basic Information, CommercialFitness

Equipment Belt Drive Manufacturing Base, Sales Area and Its Competitors

Table 127. ZHE JIANG VEGATRANSMISSION CommercialFitness Equipment Belt Drive Product Portfolios and Specifications

Table 128. ZHE JIANG VEGATRANSMISSION CommercialFitness Equipment Belt Drive Sales (K Units), Revenue (\$ Million), Price (US\$/Unit) and Gross Margin (2019-2024)

Table 129. ZHE JIANG VEGATRANSMISSION Main Business

Table 130. ZHE JIANG VEGATRANSMISSION Latest Developments

Table 131. Acron Basic Information, CommercialFitness Equipment Belt Drive



Manufacturing Base, Sales Area and Its Competitors

Table 132. Acron CommercialFitness Equipment Belt Drive Product Portfolios and Specifications

Table 133. Acron CommercialFitness Equipment Belt Drive Sales (K Units), Revenue (\$ Million), Price (US\$/Unit) and Gross Margin (2019-2024)

Table 134. Acron Main Business

Table 135. Acron Latest Developments

Table 136. Hutchinson Basic Information, CommercialFitness Equipment Belt Drive Manufacturing Base, Sales Area and Its Competitors

Table 137. Hutchinson CommercialFitness Equipment Belt Drive Product Portfolios and Specifications

Table 138. Hutchinson CommercialFitness Equipment Belt Drive Sales (K Units),

Revenue (\$ Million), Price (US\$/Unit) and Gross Margin (2019-2024)

Table 139. Hutchinson Main Business

Table 140. Hutchinson Latest Developments

Table 141. BODYWELL Basic Information, CommercialFitness Equipment Belt Drive Manufacturing Base, Sales Area and Its Competitors

Table 142. BODYWELL CommercialFitness Equipment Belt Drive Product Portfolios and Specifications

Table 143. BODYWELL CommercialFitness Equipment Belt Drive Sales (K Units),

Revenue (\$ Million), Price (US\$/Unit) and Gross Margin (2019-2024)

Table 144. BODYWELL Main Business

Table 145. BODYWELL Latest Developments

Table 146. Jiali Basic Information, CommercialFitness Equipment Belt Drive

Manufacturing Base, Sales Area and Its Competitors

Table 147. Jiali CommercialFitness Equipment Belt Drive Product Portfolios and Specifications

Table 148. Jiali CommercialFitness Equipment Belt Drive Sales (K Units), Revenue (\$ Million), Price (US\$/Unit) and Gross Margin (2019-2024)

Table 149. Jiali Main Business

Table 150. Jiali Latest Developments

#### **LIST OFFIGURES**

Figure 1. Picture of CommercialFitness Equipment Belt Drive

Figure 2. CommercialFitness Equipment Belt Drive Report Years Considered

Figure 3. Research Objectives



- Figure 4. Research Methodology
- Figure 5. Research Process and Data Source
- Figure 6. Global CommercialFitness Equipment Belt Drive Sales Growth Rate 2019-2030 (K Units)
- Figure 7. Global CommercialFitness Equipment Belt Drive Revenue Growth Rate 2019-2030 (\$ millions)
- Figure 8. CommercialFitness Equipment Belt Drive Sales by Geographic Region (2019, 2023 & 2030) & (\$ millions)
- Figure 9. CommercialFitness Equipment Belt Drive Sales Market Share by Country/Region (2023)
- Figure 10. CommercialFitness Equipment Belt Drive Sales Market Share by Country/Region (2019, 2023 & 2030)
- Figure 11. Product Picture of Treadmill
- Figure 12. Product Picture of Exercise Bike
- Figure 13. Product Picture of Elliptical Machine
- Figure 14. Product Picture of Rowing Machine
- Figure 15. Product Picture of Power Equipment
- Figure 16. Product Picture of Others
- Figure 17. Global CommercialFitness Equipment Belt Drive Sales Market Share byType in 2023
- Figure 18. Global CommercialFitness Equipment Belt Drive Revenue Market Share byType (2019-2024)
- Figure 19. CommercialFitness Equipment Belt Drive Consumed in Home
- Figure 20. Global CommercialFitness Equipment Belt Drive Market: Home (2019-2024) & (K Units)
- Figure 21. CommercialFitness Equipment Belt Drive Consumed in Commercial
- Figure 22. Global CommercialFitness Equipment Belt Drive Market: Commercial (2019-2024) & (K Units)
- Figure 23. Global CommercialFitness Equipment Belt Drive Sale Market Share by Application (2023)
- Figure 24. Global CommercialFitness Equipment Belt Drive Revenue Market Share by Application in 2023
- Figure 25. CommercialFitness Equipment Belt Drive Sales by Company in 2023 (K Units)
- Figure 26. Global CommercialFitness Equipment Belt Drive Sales Market Share by Company in 2023
- Figure 27. CommercialFitness Equipment Belt Drive Revenue by Company in 2023 (\$ millions)
- Figure 28. Global CommercialFitness Equipment Belt Drive Revenue Market Share by



Company in 2023

Figure 29. Global CommercialFitness Equipment Belt Drive Sales Market Share by Geographic Region (2019-2024)

Figure 30. Global CommercialFitness Equipment Belt Drive Revenue Market Share by Geographic Region in 2023

Figure 31. Americas CommercialFitness Equipment Belt Drive Sales 2019-2024 (K Units)

Figure 32. Americas CommercialFitness Equipment Belt Drive Revenue 2019-2024 (\$ millions)

Figure 33. APAC CommercialFitness Equipment Belt Drive Sales 2019-2024 (K Units)

Figure 34. APAC CommercialFitness Equipment Belt Drive Revenue 2019-2024 (\$ millions)

Figure 35. Europe CommercialFitness Equipment Belt Drive Sales 2019-2024 (K Units)

Figure 36. Europe CommercialFitness Equipment Belt Drive Revenue 2019-2024 (\$ millions)

Figure 37. Middle East & Africa CommercialFitness Equipment Belt Drive Sales 2019-2024 (K Units)

Figure 38. Middle East & Africa CommercialFitness Equipment Belt Drive Revenue 2019-2024 (\$ millions)

Figure 39. Americas CommercialFitness Equipment Belt Drive Sales Market Share by Country in 2023

Figure 40. Americas CommercialFitness Equipment Belt Drive Revenue Market Share by Country (2019-2024)

Figure 41. Americas CommercialFitness Equipment Belt Drive Sales Market Share byType (2019-2024)

Figure 42. Americas CommercialFitness Equipment Belt Drive Sales Market Share by Application (2019-2024)

Figure 43. United States CommercialFitness Equipment Belt Drive Revenue Growth 2019-2024 (\$ millions)

Figure 44. Canada CommercialFitness Equipment Belt Drive Revenue Growth 2019-2024 (\$ millions)

Figure 45. Mexico CommercialFitness Equipment Belt Drive Revenue Growth 2019-2024 (\$ millions)

Figure 46. Brazil CommercialFitness Equipment Belt Drive Revenue Growth 2019-2024 (\$ millions)

Figure 47. APAC CommercialFitness Equipment Belt Drive Sales Market Share by Region in 2023

Figure 48. APAC CommercialFitness Equipment Belt Drive Revenue Market Share by Region (2019-2024)



Figure 49. APAC CommercialFitness Equipment Belt Drive Sales Market Share byType (2019-2024)

Figure 50. APAC CommercialFitness Equipment Belt Drive Sales Market Share by Application (2019-2024)

Figure 51. China CommercialFitness Equipment Belt Drive Revenue Growth 2019-2024 (\$ millions)

Figure 52. Japan CommercialFitness Equipment Belt Drive Revenue Growth 2019-2024 (\$ millions)

Figure 53. South Korea CommercialFitness Equipment Belt Drive Revenue Growth 2019-2024 (\$ millions)

Figure 54. Southeast Asia CommercialFitness Equipment Belt Drive Revenue Growth 2019-2024 (\$ millions)

Figure 55. India CommercialFitness Equipment Belt Drive Revenue Growth 2019-2024 (\$ millions)

Figure 56. Australia CommercialFitness Equipment Belt Drive Revenue Growth 2019-2024 (\$ millions)

Figure 57. ChinaTaiwan CommercialFitness Equipment Belt Drive Revenue Growth 2019-2024 (\$ millions)

Figure 58. Europe CommercialFitness Equipment Belt Drive Sales Market Share by Country in 2023

Figure 59. Europe CommercialFitness Equipment Belt Drive Revenue Market Share by Country (2019-2024)

Figure 60. Europe CommercialFitness Equipment Belt Drive Sales Market Share byType (2019-2024)

Figure 61. Europe CommercialFitness Equipment Belt Drive Sales Market Share by Application (2019-2024)

Figure 62. Germany CommercialFitness Equipment Belt Drive Revenue Growth 2019-2024 (\$ millions)

Figure 63.France CommercialFitness Equipment Belt Drive Revenue Growth 2019-2024 (\$ millions)

Figure 64. UK CommercialFitness Equipment Belt Drive Revenue Growth 2019-2024 (\$ millions)

Figure 65. Italy CommercialFitness Equipment Belt Drive Revenue Growth 2019-2024 (\$ millions)

Figure 66. Russia CommercialFitness Equipment Belt Drive Revenue Growth 2019-2024 (\$ millions)

Figure 67. Middle East & Africa CommercialFitness Equipment Belt Drive Sales Market Share by Country (2019-2024)

Figure 68. Middle East & Africa CommercialFitness Equipment Belt Drive Sales Market



Share byType (2019-2024)

Figure 69. Middle East & Africa CommercialFitness Equipment Belt Drive Sales Market Share by Application (2019-2024)

Figure 70. Egypt CommercialFitness Equipment Belt Drive Revenue Growth 2019-2024 (\$ millions)

Figure 71. South Africa CommercialFitness Equipment Belt Drive Revenue Growth 2019-2024 (\$ millions)

Figure 72. Israel CommercialFitness Equipment Belt Drive Revenue Growth 2019-2024 (\$ millions)

Figure 73.Turkey CommercialFitness Equipment Belt Drive Revenue Growth 2019-2024 (\$ millions)

Figure 74. GCC Countries CommercialFitness Equipment Belt Drive Revenue Growth 2019-2024 (\$ millions)

Figure 75. Manufacturing Cost Structure Analysis of CommercialFitness Equipment Belt Drive in 2023

Figure 76. Manufacturing Process Analysis of CommercialFitness Equipment Belt Drive

Figure 77. Industry Chain Structure of CommercialFitness Equipment Belt Drive

Figure 78. Channels of Distribution

Figure 79. Global CommercialFitness Equipment Belt Drive Sales MarketForecast by Region (2025-2030)

Figure 80. Global CommercialFitness Equipment Belt Drive Revenue Market ShareForecast by Region (2025-2030)

Figure 81. Global CommercialFitness Equipment Belt Drive Sales Market ShareForecast byType (2025-2030)

Figure 82. Global CommercialFitness Equipment Belt Drive Revenue Market ShareForecast byType (2025-2030)

Figure 83. Global CommercialFitness Equipment Belt Drive Sales Market ShareForecast by Application (2025-2030)

Figure 84. Global CommercialFitness Equipment Belt Drive Revenue Market ShareForecast by Application (2025-2030)



### I would like to order

Product name: Global Commercial Fitness Equipment Belt Drive Market Growth 2024-2030

Product link: https://marketpublishers.com/r/GA67BCAA6450EN.html

Price: US\$ 3,660.00 (Single User License / Electronic Delivery)

If you want to order Corporate License or Hard Copy, please, contact our Customer

Service:

info@marketpublishers.com

# **Payment**

To pay by Credit Card (Visa, MasterCard, American Express, PayPal), please, click button on product page <a href="https://marketpublishers.com/r/GA67BCAA6450EN.html">https://marketpublishers.com/r/GA67BCAA6450EN.html</a>

To pay by Wire Transfer, please, fill in your contact details in the form below:

First name:	
Last name:	
Email:	
Company:	
Address:	
City:	
Zip code:	
Country:	
Tel:	
Fax:	
Your message:	
	**All fields are required
	Custumer signature

Please, note that by ordering from marketpublishers.com you are agreeing to our Terms & Conditions at <a href="https://marketpublishers.com/docs/terms.html">https://marketpublishers.com/docs/terms.html</a>

To place an order via fax simply print this form, fill in the information below and fax the completed form to +44 20 7900 3970